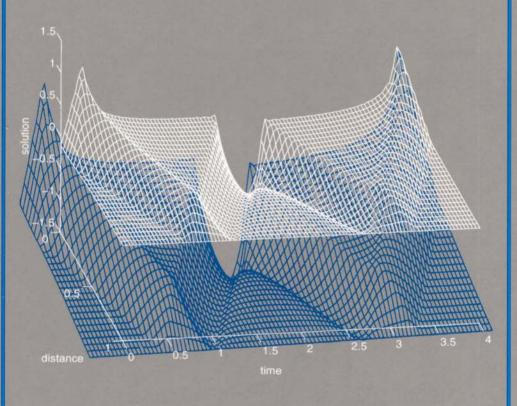
ADVANCED ENGINEERING MATHEMATICS



Dean G. Duffy

ADVANCED ENGINEERING MATHEMATICS

Dean G. Duffy



CRC Press

Boca Raton Boston New York Washington London

Library of Congress Cataloging-in-Publication Data

```
Duffy Dean G.
```

Advanced engineering mathematics / Dean G. Duffy.

p. cm.

Includes bibliographical references and index.

ISBN 0-8493-7854-0 (alk. paper)

1. Mathematics. I. Title.

QA37.2.D78 1997

510-dc21

for Library of Congress

97-33991

CIP

This book contains information obtained from authentic and highly regarded sources. Reprinted material is quoted with permission, and sources are indicated. A wide variety of references are listed. Reasonable efforts have been made to publish reliable data and information, but the author and the publisher cannot assume responsibility for the validity of all materials or for the consequences of their use.

Neither this book nor any part may be reproduced or transmitted in any form or by any means, electronic or mechanical, including photocopying, microfilming, and recording, or by any information storage or retrieval system, without prior permission in writing from the publisher.

The consent of CRC Press LLC does not extend to copying for general distribution, for promotion, for creating new works, or for resale. Specific permission must be obtained in writing from CRC Press LLC for such copying.

Direct all inquiries to CRC Press LLC, 2000 Corporate Blvd., N.W., Boca Raton, Florida 33431.

Trademark Notice: Product or corporate names may be trademarks or registered trademarks, and are used only for identification and explanation, without intent to infringe.

© 1998 by CRC Press LLC

No claim to original U.S. Government works
International Standard Book Number 0-8493-7854-0
Library of Congress Card Number 97-33991
Printed in the United States of America 1 2 3 4 5 6 7 8 9 0
Printed on acid-free paper

Introduction

This book grew out of a two-semester course given to sophomore and junior engineering majors at the U.S. Naval Academy. These students had just completed three semesters of traditional calculus and a fourth semester of ordinary differential equations. Consequently, it was assumed that they understood single and multivariable calculus, the calculus of single-variable, vector-valued functions, and how to solve a constant coefficient, ordinary differential equation.

The first five chapters were taught to system and electrical engineers because they needed transform methods to solve ordinary differential and difference equations. The last six chapters served mechanical, aeronautical, and other engineering majors. These students focused on the general topics of boundary-value problems, linear algebra, and vector calculus.

The book has been designed so that the instructor may inject his own personality into the course. For example, the instructor who enjoys the more theoretical aspects may dwell on them during his lecture with the confidence that the mechanics of how to solve the problems are completely treated in the text. Those who enjoy working problems may choose from a wealth of problems and topics. References are given to original sources and classic expositions so that the theoretically inclined may deepen their understanding of a given subject.

Overall this book consists of two parts. The first half involves advanced topics in single variable calculus, either with real or complex variables, while the second portion involves advanced topics in multi-

variable calculus. Unlike most engineering mathematics books, we begin with complex variables because they provide powerful techniques in understanding and computing Fourier, Laplace, and z-transforms.

Chapter 1 starts by reviewing complex numbers; in particular, we find all of the roots of a complex number, $z^{1/n}$, where n is an integer and z is a complex number. This naturally leads to complex algebra and complex functions. Finally, we define the derivative of a complex function.

The remaining portion of Chapter 1 is devoted to contour integration on the complex plane. First, we compute contour integrals by straightforward line integration. Focusing on closed contours, we introduce the Cauchy-Goursat theorem, Cauchy's integral theorem, and Cauchy's residue theorem to greatly facilitate the evaluation of these integrals. This analysis includes the classification of singularities. Although Chapter 1 is not necessary for most of this book, some sections or portions of some sections (2.5, 2.6, 3.1–3.6, 4.5, 4.10, 5.1, 5.3–5.5, 6.1, 6.5, 7.5–7.6, 8.4, 8.7, 9.4, 9.6, 11.6) require this material and must therefore be excluded when encountered. If the students have had elementary complex arithmetic (Section 1.1), the affected sections drop to 3.4, 3.6, 4.10, 5.3, 5.5, 7.5, 8.4, and 9.6.

Chapter 2 lays the foundation for transform methods and the solution of partial differential equations. We begin by deriving the classic Fourier series and working out some interesting problems. Next we investigate the properties of Fourier series, including Gibbs phenomena, and whether we can differentiate or integrate a Fourier series. Then we reexpress the classic Fourier series in alternative forms. Finally we use Fourier series to solve ordinary differential equations with periodic forcing. As a postscript we apply Fourier series to situations where there is a finite number of data values.

In Chapter 3 we introduce the Fourier transform. We compute some Fourier transforms and find their inverse by partial fractions and contour integration. Furthermore, we explore various properties of this transform, including convolution. Finally, we find the particular solution of an ordinary differential equation using Fourier transforms.

Chapter 4 presents Laplace transforms. This chapter includes finding a Laplace transform from its definition and using various theorems. We find the inverse by partial fractions, convolution, and contour integration. With these tools, the student can then solve an ordinary differential equation with initial conditions and a piece-wise continuous forcing. We also include systems of ordinary differential equations. Finally, we examine the importance of the transfer function, impulse response, and step response.

With the rise of digital technology and its associated difference equations, a version of the Laplace transform, the z-transform, was de-

veloped. In Chapter 5 we find a z-transform from its definition or by using various theorems. We also illustrate how to compute the inverse by long division, partial fractions, and contour integration. Finally, we use z-transforms to solve difference equations, especially with respect to the stability of the system.

Chapter 6 is a transitional chapter. We expand the concept of Fourier series so that it includes solutions to the Sturm-Liouville problem and show how any piece-wise continuous function can be reexpressed in terms of an expansion of these solutions. In particular, we focus on expansions that involve Bessel functions and Legendre polynomials.

Chapter 7, 8, and 9 deal with solutions to the wave, heat, and Laplace's equations, respectively. They serve as prototypes of much wider classes of partial differential equations. Of course, considerable attention is given to the technique of separation of variables. However, additional methods such as Laplace and Fourier transforms and integral representations are also included. Finally, we include a section on the numerical solution of each of these equations.

Chapter 10 is devoted to vector calculus. In this book we focus on the use of the del operator. This includes such topics as line integrals, surface integrals, the divergence theorem, and Stokes' theorem.

Finally, in Chapter 11 we present some topics from linear algebra. From this vast field of mathematics we study the solution of systems of linear equations because this subject is of greatest interest to engineers. Consequently, we shall cover such topics as matrices, determinants, and Cramer's rule. For the solution of systems of ordinary differential equations we discuss the classic eigenvalue problem.

This book contains a wealth of examples. Furthermore, in addition to the standard rote problems, I have sought to include many problems from the scientific and engineering literature. I have formulated many of the more complicated problems or computations as multistep projects. These problems may be given outside of class to deepen the students' understanding of a particular topic.

The answers to the odd problems are given in the back of the book while the worked solutions to all of the problems are available from the publisher. It is hoped that by including problems from the open literature some of the academic staleness that often pervades college texts will be removed.

Acknowledgments

I would like to thank the many midshipmen and cadets who have taken engineering mathematics from me. They have been willing or unwilling guinea pigs in testing out many of the ideas and problems in this book.

Special thanks goes to Dr. Mike Marcozzi for his many useful and often humorous suggestions for improving this book. The three-dimensional plots were done on MATLAB. Finally, I would like to express my appreciation to all those authors and publishers who allowed me the use of their material from the scientific and engineering literature.

Dedicated to the Brigade of Midshipmen and the Corps of Cadets

Contents

Acknowledgments	
Introduction	
1 Complex Variables	1
1.1 Complex Numbers	1
1.2 Finding Roots	6
1.3 The Derivative in the Complex Plane: The Cauchy-Riemann Equations	g
1.4 Line Integrals	20
1.5 Cauchy-Goursat Theorem	26
1.6 Cauchy's Integral Formula	30
1.7 Taylor and Laurent Expansions and Singularities	33
1.8 Theory of Residues	40
1.9 Evaluation of Real Definite Integrals	46
2 Fourier Series	51
2.1 Fourier Series	51

2.2	Properties of Fourier Series	66
2.3	Half-Range Expansions	75
2.4	Fourier Series with Phase Angles	81
2.5	Complex Fourier Series	84
2.6	The Use of Fourier Series in the Solution of Ordinary Differential Equations	88
2.7	Finite Fourier Series	97
3 The l	Fourier Transform	113
3.1	Fourier Transform	113
3.2	Fourier Transforms Containing the Delta Function	121
3.3	Properties of Fourier Transforms	124
3.4	Inversion of Fourier Transforms	137
3.5	Convolution	150
3.6	Solution of Ordinary Differential Equations by Fourier Transforms	153
4 The l	Laplace Transform	161
4.1	Definition and Elementary Properties	161
4.2	Heaviside Step and Dirac Delta Functions	169
4.3	Some Useful Theorems	175
4.4	The Laplace Transform of a Periodic Function	183
4.5	Inversion by Partial Fractions: Heaviside's Expansion Theorem	186
4.6	Convolution	195
4.7	Integral Equations	199
4.8	Solution of Linear Differential Equations with Constant Coefficients	203
4.9	Transfer Functions, Green's Function, and Indicial Admittance	216
4.10	Inversion by Contour Integration	222

5 The Z-Transform	231
5.1 The Relationship of the Z-Transform to the Laplace Transform	e 232
5.2 Some Useful Properties	239
5.3 Inverse Z-Transforms	247
5.4 Solution of Difference Equations	257
5.5 Stability of Discrete-Time Systems	263
6 The Sturm-Liouville Problem	269
6.1 Eigenvalues and Eigenfunctions	269
6.2 Orthogonality of Eigenfunctions	282
6.3 Expansion in Series of Eigenfunctions	285
6.4 A Singular Sturm-Liouville Problem: Legendre's Equation	289
6.5 Another Singular Sturm-Liouville Problem: Bessel's Equation	306
7 The Wave Equation	325
7.1 The Vibrating String	325
7.2 Initial Conditions: Cauchy Problem	328
7.3 Separation of Variables	329
7.4 D'Alembert's Formula	350
7.5 The Laplace Transform Method	357
7.6 Numerical Solution of the Wave Equation	378
8 The Heat Equation	389
8.1 Derivation of the Heat Equation	390
8.2 Initial and Boundary Conditions	391
8.3 Separation of Variables	393
8.4 The Laplace Transform Method	426
8.5 The Fourier Transform Method	443
8.6 The Superposition Integral	448
8.7 Numerical Solution of the Heat Equation	458

9 Laplace's Equation	465
9.1 Derivation of Laplace's Equation	466
9.2 Boundary Conditions	468
9.3 Separation of Variables	469
9.4 The Solution of Laplace's Equation on the Upper Half-Plane	492
9.5 Poisson's Equation on a Rectangle	495
9.6 The Laplace Transform Method	499
9.7 Numerical Solution of Laplace's Equation	502
10 Vector Analysis	507
10.1 Review	507
10.2 Divergence and Curl	515
10.3 Line Integrals	520
10.4 The Potential Function	525
10.5 Surface Integrals	527
10.6 Green's Lemma	536
10.7 Stokes' Theorem	541
10.8 Divergence Theorem	549
11 Linear Algebra	559
11.1 Fundamentals of Linear Algebra	559
11.2 Determinants	567
11.3 Cramer's Rule	573
11.4 Row Echelon Form and Gaussian Elimination	575
11.5 Eigenvalues and Eigenvectors	585
11.6 Systems of Linear Differential Equations	593
Answers to the Odd-Numbered Problems	
Index	627

Chapter 1 Complex Variables

The theory of complex variables was originally developed by mathematicians as an aid in understanding functions. Functions of a complex variable enjoy many powerful properties that their real counterparts do not. That is *not* why we will study them. For us they provide the keys for the complete mastery of transform methods and differential equations.

In this chapter all of our work points to one objective: integration on the complex plane by the method of residues. For this reason we will minimize discussions of limits and continuity which play such an important role in conventional complex variables in favor of the computational aspects. We begin by introducing some simple facts about complex variables. Then we progress to differential and integral calculus on the complex plane.

1.1 COMPLEX NUMBERS

A complex number is any number of the form a+bi, where a and b are real and $i=\sqrt{-1}$. We denote any member of a set of complex numbers by the complex variable z=x+iy. The real part of z, usually denoted by Re(z), is x while the imaginary part of z, Im(z), is y. The complex conjugate, \overline{z} or z^* , of the complex number a+bi is a-bi.

Complex numbers obey the fundamental rules of algebra. Thus, two complex numbers a + bi and c + di are equal if and only if a = c and b = d. Just as real numbers have the fundamental operations of addition, subtraction, multiplication, and division, so too do complex numbers. These operations are defined:

Addition

$$(a+bi) + (c+di) = (a+c) + (b+d)i$$
 (1.1.1)

Subtraction

$$(a+bi)-(c+di)=(a-c)+(b-d)i$$
 (1.1.2)

Multiplication

$$(a+bi)(c+di) = ac+bci+adi+i^2bd = (ac-bd)+(ad+bc)i$$
 (1.1.3)

Division

$$\frac{a+bi}{c+di} = \frac{a+bi}{c+di} \frac{c-di}{c-di} = \frac{ac-adi+bci-bdi^2}{c^2+d^2} = \frac{ac+bd+(bc-ad)i}{c^2+d^2}.$$
(1.1.4)

The absolute value or modulus of a complex number a + bi, written |a + bi|, equals $\sqrt{a^2 + b^2}$. Additional properties include:

$$|z_1 z_2 z_3 \cdots z_n| = |z_1||z_2||z_3| \cdots |z_n|$$
 (1.1.5)

$$|z_1/z_2| = |z_1|/|z_2|$$
 if $z_2 \neq 0$ (1.1.6)

$$|z_1 + z_2 + z_3 + \dots + z_n| \le |z_1| + |z_2| + |z_3| + \dots + |z_n|$$
 (1.1.7)

and

$$|z_1 + z_2| \ge |z_1| - |z_2|. \tag{1.1.8}$$

The use of inequalities with complex variables has meaning only when they involve absolute values.

It is often useful to plot the complex number x+iy as a point (x, y) in the xy plane, now called the *complex plane*. Figure 1.1.1 illustrates this representation.

This geometrical interpretation of a complex number suggests an alternative method of expressing a complex number: the polar form. From the polar representation of x and y,

$$x = r\cos(\theta)$$
 and $y = r\sin(\theta)$, (1.1.9)

where $r = \sqrt{x^2 + y^2}$ is the modulus, amplitude, or absolute value of z and θ is the argument or phase, we have that

$$z = x + iy = r[\cos(\theta) + i\sin(\theta)]. \tag{1.1.10}$$

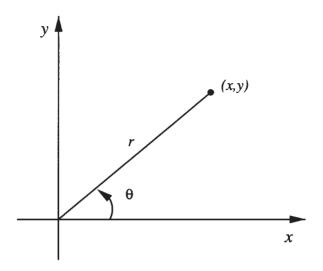


Figure 1.1.1: The complex plane.

However, from the Taylor expansion of the exponential in the real case,

$$e^{i\theta} = \sum_{k=0}^{\infty} \frac{(\theta i)^k}{k!}.$$
 (1.1.11)

Expanding (1.1.11),

$$e^{i\theta} = 1 - \frac{\theta^2}{2!} + \frac{\theta^4}{4!} - \frac{\theta^6}{6!} + \dots + i\left(\theta - \frac{\theta^3}{3!} + \frac{\theta^5}{5!} - \frac{\theta^7}{7!} + \dots\right)$$
 (1.1.12)
= $\cos(\theta) + i\sin(\theta)$. (1.1.13)

Equation (1.1.13) is *Euler's formula*. Consequently, we may express (1.1.10) as

$$z = re^{i\theta}, (1.1.14)$$

which is the polar form of a complex number. Furthermore, because

$$z^n = r^n e^{in\theta} \tag{1.1.15}$$

by the law of exponents,

$$z^{n} = r^{n} [\cos(n\theta) + i\sin(n\theta)]. \tag{1.1.16}$$

Equation (1.1.16) is De Moivre's theorem.

• Example 1.1.1

Let us simplify the following complex number:

$$\frac{3-2i}{-1+i} = \frac{3-2i}{-1+i} \times \frac{-1-i}{-1-i} = \frac{-3-3i+2i+2i^2}{1+1} = \frac{-5-i}{2} = -\frac{5}{2} - \frac{i}{2}.$$
(1.1.17)

• Example 1.1.2

Let us reexpress the complex number $-\sqrt{6} - i\sqrt{2}$ in polar form. From (1.1.9) $r = \sqrt{6+2}$ and $\theta = \tan^{-1}(b/a) = \tan^{-1}(1/\sqrt{3}) = \pi/6$ or $7\pi/6$. Because $-\sqrt{6} - i\sqrt{2}$ lies in the third quadrant of the complex plane, $\theta = 7\pi/6$ and

$$-\sqrt{6} - i\sqrt{2} = 2\sqrt{2}e^{7\pi i/6}. (1.1.18)$$

Note that (1.1.18) is not a unique representation because $\pm 2n\pi$ may be added to $7\pi/6$ and we still have the same complex number since

$$e^{i(\theta \pm 2n\pi)} = \cos(\theta \pm 2n\pi) + i\sin(\theta \pm 2n\pi) = \cos(\theta) + i\sin(\theta) = e^{i\theta}.$$
(1.1.19)

For uniqueness we will often choose n=0 and define this choice as the principal branch. Other branches correspond to different values of n.

• Example 1.1.3

Find the curve described by the equation $|z - z_0| = a$. From the definition of the absolute value,

$$\sqrt{(x-x_0)^2 + (y-y_0)^2} = a \tag{1.1.20}$$

or

$$(x - x_0)^2 + (y - y_0)^2 = a^2.$$
 (1.1.21)

Equation (1.1.21), and hence $|z - z_0| = a$, describes a circle of radius a with its center located at (x_0, y_0) . Later on, we shall use equations such as this to describe curves in the complex plane.

• Example 1.1.4

As an example in manipulating complex numbers, let us show that

$$\left| \frac{a+bi}{b+ai} \right| = 1. \tag{1.1.22}$$

We begin by simplifying

$$\frac{a+bi}{b+ai} = \frac{a+bi}{b+ai} \times \frac{b-ai}{b-ai} = \frac{2ab}{a^2+b^2} + \frac{b^2-a^2}{a^2+b^2}i.$$
 (1.1.23)

Therefore,

$$\left|\frac{a+bi}{b+ai}\right| = \sqrt{\frac{4a^2b^2}{(a^2+b^2)^2} + \frac{b^4 - 2a^2b^2 + a^4}{(a^2+b^2)^2}} = \sqrt{\frac{a^4 + 2a^2b^2 + b^4}{(a^2+b^2)^2}} = 1.$$
(1.1.24)

Problems

Simplify the following complex numbers. Represent the solution in the Cartesian form a + bi:

1.
$$\frac{5i}{2+i}$$

$$2. \quad \frac{5+5i}{3-4i} + \frac{20}{4+3i}$$

$$3. \quad \frac{1+2i}{3-4i} + \frac{2-i}{5i}$$

4.
$$(1-i)^4$$

5.
$$i(1-i\sqrt{3})(\sqrt{3}+i)$$

Represent the following complex numbers in polar form:

6.
$$-i$$

$$7. -4$$

8.
$$2 + 2\sqrt{3}i$$

9.
$$-5 + 5i$$

10.
$$2-2i$$

11.
$$-1 + \sqrt{3}i$$

- 12. By the law of exponents, $e^{i(\alpha+\beta)} = e^{i\alpha}e^{i\beta}$. Use Euler's formula to obtain expressions for $\cos(\alpha+\beta)$ and $\sin(\alpha+\beta)$ in terms of sines and cosines of α and β .
- 13. Using the property that $\sum_{n=0}^{N} q^n = (1 q^{N+1})/(1 q)$ and the geometric series $\sum_{n=0}^{N} e^{int}$, obtain the following sums of trigonometric functions:

$$\sum_{n=0}^{N} \cos(nt) = \cos\left(\frac{Nt}{2}\right) \frac{\sin[(N+1)t/2]}{\sin(t/2)}$$

and

$$\sum_{n=1}^{N} \sin(nt) = \sin\left(\frac{Nt}{2}\right) \frac{\sin[(N+1)t/2]}{\sin(t/2)}.$$

These results are often called Lagrange's trigonometric identities.

14. (a) Using the property that $\sum_{n=0}^{\infty} q^n = 1/(1-q)$, if |q| < 1, and the geometric series $\sum_{n=0}^{\infty} \epsilon^n e^{int}$, $|\epsilon| < 1$, show that

$$\sum_{n=0}^{\infty} \epsilon^n \cos(nt) = \frac{1 - \epsilon \, \cos(t)}{1 + \epsilon^2 - 2\epsilon \, \cos(t)}$$

and

$$\sum_{n=1}^{\infty} \epsilon^n \sin(nt) = \frac{\epsilon \sin(t)}{1 + \epsilon^2 - 2\epsilon \cos(t)}.$$

(b) Let $\epsilon = e^{-a}$, where a > 0. Show that

$$2\sum_{n=1}^{\infty} e^{-na}\sin(nt) = \frac{\sin(t)}{\cosh(a) - \cos(t)}.$$

1.2 FINDING ROOTS

The concept of finding roots of a number, which is rather straightforward in the case of real numbers, becomes more difficult in the case of complex numbers. By finding the *roots* of a complex number, we wish to find all the solutions w of the equation $w^n = z$, where n is a positive integer for a given z.

We begin by writing z in the polar form:

$$z = re^{i\varphi} \tag{1.2.1}$$

while we write

$$w = Re^{i\Phi} \tag{1.2.2}$$

for the unknown. Consequently,

$$w^n = R^n e^{in\Phi} = r e^{i\varphi} = z. ag{1.2.3}$$

We satisfy (1.2.3) if

$$R^n = r$$
 and $n\Phi = \varphi + 2k\pi$, $k = 0, \pm 1, \pm 2, \dots$, (1.2.4)

because the addition of any multiple of 2π to the argument is also a solution. Thus, $R = r^{1/n}$, where R is the uniquely determined real positive root, and

$$\Phi_k = \frac{\varphi}{n} + \frac{2\pi k}{n}, \qquad k = 0, \pm 1, \pm 2, \dots$$
(1.2.5)

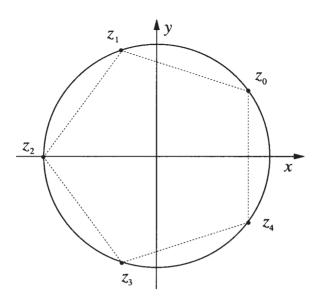


Figure 1.2.1: The zeros of $z^5 = -32$.

Because $w_k = w_{k \pm n}$, it is sufficient to take k = 0, 1, 2, ..., n - 1. Therefore, there are exactly n solutions:

$$w_k = Re^{\Phi_k i} = r^{1/n} \exp \left[i \left(\frac{\varphi}{n} + \frac{2\pi k}{n} \right) \right] \tag{1.2.6}$$

with k = 0, 1, 2, ..., n - 1. They are the *n* roots of *z*. Geometrically we can locate these w_k 's on a circle, centered at the point (0,0), with radius *R* and separated from each other by $2\pi/n$ radians. These roots also form the vertices of a regular polygon of *n* sides inscribed inside of a circle of radius *R*. (See Example 1.2.1.)

In summary, the method for finding the n roots of a complex number z_0 is as follows. First, write z_0 in its polar form: $z_0 = re^{i\varphi}$. Then multiply the polar form by $e^{2i\pi k}$. Using the law of exponents, take the 1/n power of both sides of the equation. Finally, using Euler's formula, evaluate the roots for $k = 0, 1, \ldots, n-1$.

• Example 1.2.1

Let us find all of the values of z for which $z^5 = -32$ and locate these values on the complex plane.

Because

$$-32 = 32e^{\pi i} = 2^5 e^{\pi i}, (1.2.7)$$

$$z_k = 2 \exp\left(\frac{\pi i}{5} + \frac{2\pi i k}{5}\right), \qquad k = 0, 1, 2, 3, 4,$$
 (1.2.8)

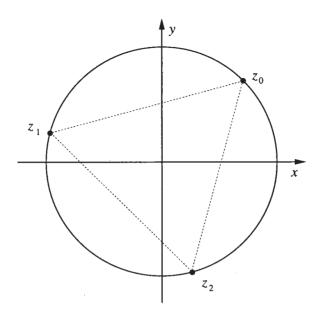


Figure 1.2.2: The zeros of $z^3 = -1 + i$.

or

$$z_0 = 2 \exp\left(\frac{\pi i}{5}\right) = 2\left[\cos\left(\frac{\pi}{5}\right) + i\sin\left(\frac{\pi}{5}\right)\right],$$
 (1.2.9)

$$z_1 = 2 \exp\left(\frac{3\pi i}{5}\right) = 2\left[\cos\left(\frac{3\pi}{5}\right) + i\sin\left(\frac{3\pi}{5}\right)\right],$$
 (1.2.10)

$$z_2 = 2\exp(\pi i) = -2, \tag{1.2.11}$$

$$z_3 = 2 \exp\left(\frac{7\pi i}{5}\right) = 2\left[\cos\left(\frac{7\pi}{5}\right) + i\sin\left(\frac{7\pi}{5}\right)\right]$$
 (1.2.12)

and

$$z_4 = 2 \exp\left(\frac{9\pi i}{5}\right) = 2\left[\cos\left(\frac{9\pi}{5}\right) + i\sin\left(\frac{9\pi}{5}\right)\right].$$
 (1.2.13)

Figure 1.2.1 shows the location of these roots in the complex plane.

• Example 1.2.2

Let us find the cube roots of -1 + i and locate them graphically.

Because $-1 + i = \sqrt{2} \exp(3\pi i/4)$,

$$z_k = 2^{1/6} \exp\left(\frac{\pi i}{4} + \frac{2i\pi k}{3}\right), \qquad k = 0, 1, 2,$$
 (1.2.14)

or

$$z_0 = 2^{1/6} \exp\left(\frac{\pi i}{4}\right) = 2^{1/6} \left[\cos\left(\frac{\pi}{4}\right) + i\sin\left(\frac{\pi}{4}\right)\right], \qquad (1.2.15)$$

$$z_1 = 2^{1/6} \exp\left(\frac{11\pi i}{12}\right) = 2^{1/6} \left[\cos\left(\frac{11\pi}{12}\right) + i\sin\left(\frac{11\pi}{12}\right)\right]$$
 (1.2.16)

and

$$z_2 = 2^{1/6} \exp\left(\frac{19\pi i}{12}\right) = 2^{1/6} \left[\cos\left(\frac{19\pi}{12}\right) + i\sin\left(\frac{19\pi}{12}\right)\right].$$
 (1.2.17)

Figure 1.2.2 gives the location of these zeros on the complex plane.

Problems

Extract all of the possible roots of the following complex numbers:

1.
$$8^{1/6}$$

2.
$$(-1)^{1/3}$$

3.
$$(-i)^{1/3}$$

4.
$$(-27i)^{1/6}$$

- 5. Find algebraic expressions for the square roots of a bi, where a > 0 and b > 0.
- 6. Find all of the roots for the algebraic equation $z^4 3iz^2 2 = 0$.
- 7. Find all of the roots for the algebraic equation $z^4 + 6iz^2 + 16 = 0$.

1.3 THE DERIVATIVE IN THE COMPLEX PLANE: THE CAUCHY-RIEMANN EQUATIONS

In the previous two sections, we have done complex arithmetic. We are now ready to introduce the concept of function as it applies to complex variables.

We have already introduced the complex variable z = x + iy, where x and y are variable. We now define another complex variable w = u + iv so that for each value of z there corresponds a value of w = f(z). From all of the possible complex functions that we might invent, we will focus on those functions where for each z there is one, and only one, value of w. These functions are single-valued. They differ from functions such

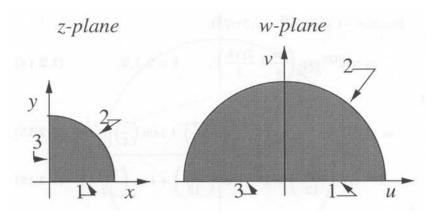


Figure 1.3.1: The complex function $w = z^2$.

as the square root, logarithm, and inverse sine and cosine, where there are multiple answers for each z. These multivalued functions do arise in various problems. However, they are beyond the scope of this book and we shall always assume that we are dealing with single-valued functions.

A popular method for representing a complex function involves drawing some closed domain in the z-plane and then showing the corresponding domain in the w-plane. This procedure is called mapping and the z-plane illustrates the domain of the function while the w-plane illustrates its image or range. Figure 1.3.1 shows the z-plane and w-plane for $w=z^2$; a pie-shaped wedge in the z-plane maps into a semicircle on the w-plane.

• Example 1.3.1

Given the complex function $w = e^{-z^2}$, let us find the corresponding u(x, y) and v(x, y).

From Euler's formula,

$$w = e^{-z^2} = e^{-(x+iy)^2} = e^{y^2 - x^2} e^{-2ixy} = e^{y^2 - x^2} [\cos(2xy) - i\sin(2xy)].$$
(1.3.1)

Therefore, by inspection,

$$u(x,y) = e^{y^2 - x^2} \cos(2xy)$$
 and $v(x,y) = -e^{y^2 - x^2} \sin(2xy)$. (1.3.2)

Note that there is no i in the expression for v(x, y). The function w = f(z) is single-valued because for each distinct value of z, there is an unique value of u(x, y) and v(x, y).

• Example 1.3.2

As counterpoint, let us show that $w = \sqrt{z}$ is a multivalued function.

We begin by writing $z=re^{i\theta+2\pi ik}$, where $r=\sqrt{x^2+y^2}$ and $\theta=\tan^{-1}(y/x)$. Then,

$$w_k = \sqrt{r}e^{i\theta/2 + \pi ik}, \qquad k = 0, 1,$$
 (1.3.3)

or

$$w_0 = \sqrt{r} \left[\cos(\theta/2) + i \sin(\theta/2) \right]$$
 and $w_1 = -w_0$. (1.3.4)

Therefore,

$$u_0(x, y) = \sqrt{r}\cos(\theta/2), \qquad v_0(x, y) = \sqrt{r}\sin(\theta/2)$$
 (1.3.5)

and

$$u_1(x,y) = -\sqrt{r}\cos(\theta/2), \qquad v_1(x,y) = -\sqrt{r}\sin(\theta/2).$$
 (1.3.6)

Each solution w_0 or w_1 is a branch of the multivalued function \sqrt{z} . We can make \sqrt{z} single-valued by restricting ourselves to a single branch, say w_0 . In that case, the Re(w) > 0 if we restrict $-\pi < \theta < \pi$. Although this is not the only choice that we could have made, it is a popular one. For example, most digital computers use this definition in their complex square root function. The point here is our ability to make a multivalued function single-valued by defining a particular branch.

Although the requirement that a complex function be single-valued is important, it is still too general and would cover all functions of two real variables. To have a useful theory, we must introduce additional constraints. Because an important property associated with most functions is the ability to take their derivative, let us examine the derivative in the complex plane.

Following the definition of a derivative for a single real variable, the derivative of a complex function w = f(z) is defined as

$$\frac{dw}{dz} = \lim_{\Delta z \to 0} \frac{\Delta w}{\Delta z} = \lim_{\Delta z \to 0} \frac{f(z + \Delta z) - f(z)}{\Delta z}.$$
 (1.3.7)

A function of a complex variable that has a derivative at every point within a region of the complex plane is said to be analytic (or regular or holomorphic) over that region. If the function is analytic everywhere in the complex plane, it is entire.

Because the derivative is defined as a limit and limits are well behaved with respect to elementary algebraic operations, the following operations carry over from elementary calculus:

$$\frac{d}{dz}\left[cf(z)\right] = cf'(z), \qquad c \text{ a constant}$$
 (1.3.8)

$$\frac{d}{dz}\left[f(z)\pm g(z)\right] = f'(z)\pm g'(z) \tag{1.3.9}$$

$$\frac{d}{dz}\left[f(z)g(z)\right] = f'(z)g(z) + f(z)g'(z) \tag{1.3.10}$$

$$\frac{d}{dz} \left[\frac{f(z)}{g(z)} \right] = \frac{g(z)f'(z) - g'(z)f(z)}{g^2(z)} \tag{1.3.11}$$

$$\frac{d}{dz}\Big\{f[g(z)]\Big\}=f'[g(z)]g'(z),$$
 the chain rule. (1.3.12)

Another important property that carries over from real variables is l'Hôspital rule: Let f(z) and g(z) be analytic at z_0 , where f(z) has a zero¹ of order m and g(z) has a zero of order n. Then, if m > n,

$$\lim_{z \to z_0} \frac{f(z)}{g(z)} = 0; \tag{1.3.13}$$

if m = n,

$$\lim_{z \to z_0} \frac{f(z)}{g(z)} = \frac{f^{(m)}(z_0)}{g^{(m)}(z_0)}$$
(1.3.14)

and if m < n,

$$\lim_{z \to z_0} \frac{f(z)}{g(z)} = \infty. \tag{1.3.15}$$

• Example 1.3.3

Let us evaluate $\lim_{z\to i}(z^{10}+1)/(z^6+1)$. From l'Hôspital rule,

$$\lim_{z \to i} \frac{z^{10} + 1}{z^6 + 1} = \lim_{z \to i} \frac{10z^9}{6z^5} = \frac{5}{3} \lim_{z \to i} z^4 = \frac{5}{3}.$$
 (1.3.16)

So far we have introduced the derivative and some of its properties. But how do we actually know whether a function is analytic or how do we compute its derivative? At this point we must develop some relationships involving the known quantities u(x, y) and v(x, y).

We begin by returning to the definition of the derivative. Because $\Delta z = \Delta x + i \Delta y$, there is an infinite number of different ways of approaching the limit $\Delta z \to 0$. Uniqueness of that limit requires that (1.3.7) must be independent of the manner in which Δz approaches zero. A simple

An analytic function f(z) has a zero of order m at z_0 if and only if $f(z_0) = f'(z_0) = \cdots = f^{(m-1)}(z_0) = 0$ and $f^{(m)}(z_0) \neq 0$.



Figure 1.3.2: Although educated as an engineer, Augustin-Louis Cauchy (1789–1857) would become a mathematician's mathematician, publishing 789 papers and 7 books in the fields of pure and applied mathematics. His greatest writings established the discipline of mathematical analysis as he refined the notions of limit, continuity, function, and convergence. It was this work on analysis that led him to develop complex function theory via the concept of residues. (Portrait courtesy of the Archives de l'Académie des sciences, Paris.)

example is to take Δz in the x-direction so that $\Delta z = \Delta x$; another is to take Δz in the y-direction so that $\Delta z = i\Delta y$. These examples yield

$$\frac{dw}{dz} = \lim_{\Delta z \to 0} \frac{\Delta w}{\Delta z} = \lim_{\Delta x \to 0} \frac{\Delta u + i\Delta v}{\Delta x} = \frac{\partial u}{\partial x} + i\frac{\partial v}{\partial x}$$
(1.3.17)

and

$$\frac{dw}{dz} = \lim_{\Delta z \to 0} \frac{\Delta w}{\Delta z} = \lim_{\Delta y \to 0} \frac{\Delta u + i\Delta v}{i\Delta y} = \frac{\partial v}{\partial y} - i\frac{\partial u}{\partial y}.$$
 (1.3.18)




Figure 1.3.3: Despite his short life, (Georg Friedrich) Bernhard Riemann's (1826–1866) mathematical work contained many imaginative and profound concepts. It was in his doctoral thesis on complex function theory (1851) that he introduced the Cauchy-Riemann differential equations. Riemann's later work dealt with the definition of the integral and the foundations of geometry and non-Euclidean (elliptic) geometry. (Portrait courtesy of Photo AKG, London.)

In both cases we are approaching zero from the positive side. For the limit to be unique and independent of path, (1.3.17) must equal (1.3.18), or

$$\frac{\partial u}{\partial x} = \frac{\partial v}{\partial y}$$
 and $\frac{\partial u}{\partial y} = -\frac{\partial v}{\partial x}$. (1.3.19)

These equations which u and v must both satisfy are the Cauchy-Riemann equations. They are necessary but not sufficient to ensure that a function is differentiable. The following example will illustrate this.

• Example 1.3.4

Consider the complex function

$$w = \begin{cases} z^5/|z|^4, & z \neq 0 \\ 0, & z = 0. \end{cases}$$
 (1.3.20)

The derivative at z = 0 is given by

$$\frac{dw}{dz} = \lim_{\Delta z \to 0} \frac{(\Delta z)^5 / |\Delta z|^4 - 0}{\Delta z} = \lim_{\Delta z \to 0} \frac{(\Delta z)^4}{|\Delta z|^4},\tag{1.3.21}$$

provided that this limit exists. However, this limit does not exist because, in general, the numerator depends upon the path used to approach zero. For example, if $\Delta z = re^{\pi i/4}$ with $r \to 0$, dw/dz = -1. On the other hand, if $\Delta z = re^{\pi i/2}$ with $r \to 0$, dw/dz = 1.

Are the Cauchy-Riemann equations satisfied in this case? To check this, we first compute

$$u_x(0,0) = \lim_{\Delta x \to 0} \left(\frac{\Delta x}{|\Delta x|} \right)^4 = 1,$$
 (1.3.22)

$$v_y(0,0) = \lim_{\Delta y \to 0} \left(\frac{i\Delta y}{|\Delta y|}\right)^4 = 1, \qquad (1.3.23)$$

$$u_y(0,0) = \lim_{\Delta y \to 0} \operatorname{Re} \left[\frac{(i\Delta y)^5}{\Delta y |\Delta y|^4} \right] = 0$$
 (1.3.24)

and

$$v_x(0,0) = \lim_{\Delta x \to 0} \operatorname{Im} \left[\left(\frac{\Delta x}{|\Delta x|} \right)^4 \right] = 0.$$
 (1.3.25)

Hence, the Cauchy-Riemann equations are satisfied at the origin. Thus, even though the derivative is not uniquely defined, (1.3.21) happens to have the same value for paths taken along the coordinate axes so that the Cauchy-Riemann equations are satisfied.

In summary, if a function is differentiable at a point, the Cauchy-Riemann equations hold. Similarly, if the Cauchy-Riemann equations are not satisfied at a point, then the function is not differentiable at that point. This is one of the important uses of the Cauchy-Riemann equations: the location of nonanalytic points. Isolated nonanalytic points

of an otherwise analytic function are called *isolated singularities*. Functions that contain isolated singularities are called *meromorphic*.

The Cauchy-Riemann condition can be modified so that it is a sufficient condition for the derivative to exist. Let us require that u_x , u_y , v_x , and v_y be continuous in some region surrounding a point z_0 and satisfy the Cauchy-Riemann conditions there. Then

$$f(z) - f(z_0) = [u(z) - u(z_0)] + i[v(z) - v(z_0)]$$

$$= [u_x(z_0)(x - x_0) + u_y(z_0)(y - y_0)$$

$$+ \epsilon_1(x - x_0) + \epsilon_2(y - y_0)]$$

$$+ i[v_x(z_0)(x - x_0) + v_y(z_0)(y - y_0)$$

$$+ \epsilon_3(x - x_0) + \epsilon_4(y - y_0)]$$

$$= [u_x(z_0) + iv_x(z_0)](z - z_0)$$

$$+ (\epsilon_1 + i\epsilon_3)(x - x_0) + (\epsilon_2 + i\epsilon_4)(y - y_0),$$
(1.3.28)

where we have used the Cauchy-Riemann equations and $\epsilon_1, \epsilon_2, \epsilon_3, \epsilon_4 \to 0$ as $\Delta x, \Delta y \to 0$. Hence,

$$f'(z_0) = \lim_{\Delta z \to 0} \frac{f(z) - f(z_0)}{\Delta z} = u_x(z_0) + iv_x(z_0), \tag{1.3.29}$$

because $|\Delta x| \leq |\Delta z|$ and $|\Delta y| \leq |\Delta z|$. Using (1.3.29) and the Cauchy-Riemann equations, we can obtain the derivative from any of the following formulas:

$$\frac{dw}{dz} = \frac{\partial u}{\partial x} + i \frac{\partial v}{\partial x} = \frac{\partial v}{\partial y} - i \frac{\partial u}{\partial y}$$
 (1.3.30)

and

$$\frac{dw}{dz} = \frac{\partial v}{\partial y} + i \frac{\partial v}{\partial x} = \frac{\partial u}{\partial x} - i \frac{\partial u}{\partial y}.$$
 (1.3.31)

Furthermore, $f'(z_0)$ is continuous because the partial derivatives are.

• Example 1.3.5

Let us show that sin(z) is an entire function.

$$w = \sin(z) \tag{1.3.32}$$

$$u + iv = \sin(x + iy) = \sin(x)\cos(iy) + \cos(x)\sin(iy)$$
 (1.3.33)

$$= \sin(x)\cosh(y) + i\cos(x)\sinh(y), \tag{1.3.34}$$

because

$$\cos(iy) = \frac{1}{2} \left[e^{i(iy)} + e^{-i(iy)} \right] = \frac{1}{2} \left[e^y + e^{-y} \right] = \cosh(y) \tag{1.3.35}$$

and

$$\sin(iy) = \frac{1}{2i} \left[e^{i(iy)} - e^{-i(iy)} \right] = -\frac{1}{2i} \left[e^y - e^{-y} \right] = i \sinh(y) \quad (1.3.36)$$

so that

$$u(x,y) = \sin(x)\cosh(y) \quad \text{and} \quad v(x,y) = \cos(x)\sinh(y). \tag{1.3.37}$$

Differentiating both u(x, y) and v(x, y) with respect to x and y, we have that

$$\frac{\partial u}{\partial x} = \cos(x)\cosh(y)$$
 $\frac{\partial u}{\partial y} = \sin(x)\sinh(y)$ (1.3.38)

$$\frac{\partial v}{\partial x} = -\sin(x)\sinh(y)$$
 $\frac{\partial v}{\partial y} = \cos(x)\cosh(y)$ (1.3.39)

and u(x, y) and v(x, y) satisfy the Cauchy-Riemann equations for all values of x and y. Furthermore, u_x , u_y , v_x , and v_y are continuous for all x and y. Therefore, the function $w = \sin(z)$ is an entire function.

• Example 1.3.6

Consider the function w = 1/z. Then

$$w = u + iv = \frac{1}{x + iy} = \frac{x}{x^2 + y^2} - \frac{iy}{x^2 + y^2}.$$
 (1.3.40)

Therefore,

$$u(x,y) = \frac{x}{x^2 + y^2}$$
 and $v(x,y) = -\frac{y}{x^2 + y^2}$. (1.3.41)

Now

$$\frac{\partial u}{\partial x} = \frac{(x^2 + y^2) - 2x^2}{(x^2 + y^2)^2} = \frac{y^2 - x^2}{(x^2 + y^2)^2},\tag{1.3.42}$$

$$\frac{\partial v}{\partial y} = -\frac{(x^2 + y^2) - 2y^2}{(x^2 + y^2)^2} = \frac{y^2 - x^2}{(x^2 + y^2)^2} = \frac{\partial u}{\partial x},$$
 (1.3.43)

$$\frac{\partial v}{\partial x} = -\frac{0 - 2xy}{(x^2 + y^2)^2} = \frac{2xy}{(x^2 + y^2)^2}$$
 (1.3.44)

and

$$\frac{\partial u}{\partial y} = \frac{0 - 2xy}{(x^2 + y^2)^2} = -\frac{2xy}{(x^2 + y^2)^2} = -\frac{\partial v}{\partial x}.$$
 (1.3.45)

The function is analytic at all points except the origin because the function itself ceases to exist when both x and y are zero and the modulus of w becomes infinite.

• Example 1.3.7

Let us find the derivative of sin(z). Using (1.3.30) and (1.3.34),

$$\frac{d}{dz}\left[\sin(z)\right] = \frac{\partial u}{\partial x} + i\frac{\partial v}{\partial x} \tag{1.3.46}$$

$$= \cos(x)\cosh(y) - i\sin(x)\sinh(y) \qquad (1.3.47)$$

$$= \cos(x + iy) = \cos(z). \tag{1.3.48}$$

Similarly,

$$\frac{d}{dz}\left(\frac{1}{z}\right) = \frac{y^2 - x^2}{(x^2 + y^2)^2} + \frac{2ixy}{(x^2 + y^2)^2}$$
(1.3.49)

$$= -\frac{1}{(x+iy)^2} = -\frac{1}{z^2}. (1.3.50)$$

The results in the above examples are identical to those for z real. As we showed earlier, the fundamental rules of elementary calculus apply to complex differentiation. Consequently, it is usually simpler to apply those rules to find the derivative rather than breaking f(z) down into its real and imaginary parts, applying either (1.3.30) or (1.3.31), and then putting everything back together.

An additional property of analytic functions follows by cross differentiating the Cauchy-Riemann equations or

$$\frac{\partial^2 u}{\partial x^2} = \frac{\partial^2 v}{\partial x \partial y} = -\frac{\partial^2 u}{\partial y^2} \quad \text{or} \quad \frac{\partial^2 u}{\partial x^2} + \frac{\partial^2 u}{\partial y^2} = 0 \tag{1.3.51}$$

and

$$\frac{\partial^2 v}{\partial x^2} = -\frac{\partial^2 u}{\partial x \partial y} = -\frac{\partial^2 v}{\partial y^2} \quad \text{or} \quad \frac{\partial^2 v}{\partial x^2} + \frac{\partial^2 v}{\partial y^2} = 0. \tag{1.3.52}$$

Any function that has continuous partial derivatives of second order and satisfies Laplace's equation (1.3.51) or (1.3.52) is called a *harmonic function*. Because both u(x,y) and v(x,y) satisfy Laplace's equation if f(z) = u + iv is analytic, u(x,y) and v(x,y) are called *conjugate harmonic functions*.

• Example 1.3.8

Given that $u(x,y) = e^{-x}[x\sin(y) - y\cos(y)]$, let us show that u is harmonic and find a conjugate harmonic function v(x,y) such that f(z) = u + iv is analytic.

Because

$$\frac{\partial^2 u}{\partial x^2} = -2e^{-x}\sin(y) + xe^{-x}\sin(y) - ye^{-x}\cos(y)$$
 (1.3.53)

and

$$\frac{\partial^2 u}{\partial y^2} = -xe^{-x}\sin(y) + 2e^{-x}\sin(y) + ye^{-x}\cos(y),$$
 (1.3.54)

it follows that $u_{xx} + u_{yy} = 0$. Therefore, u(x, y) is harmonic. From the Cauchy-Riemann equations,

$$\frac{\partial v}{\partial y} = \frac{\partial u}{\partial x} = e^{-x}\sin(y) - xe^{-x}\sin(y) + ye^{-x}\cos(y)$$
 (1.3.55)

and

$$\frac{\partial v}{\partial x} = -\frac{\partial u}{\partial y} = e^{-x}\cos(y) - xe^{-x}\cos(y) - ye^{-x}\sin(y). \tag{1.3.56}$$

Integrating (1.3.55) with respect to y,

$$v(x,y) = ye^{-x}\sin(y) + xe^{-x}\cos(y) + g(x).$$
 (1.3.57)

Using (1.3.56),

$$v_x = -ye^{-x}\sin(y) - xe^{-x}\cos(y) + e^{-x}\cos(y) + g'(x)$$

= $e^{-x}\cos(y) - xe^{-x}\cos(y) - ye^{-x}\sin(x)$. (1.3.58)

Therefore, g'(x) = 0 or g(x) = constant. Consequently,

$$v(x, y) = e^{-x} [y \sin(y) + x \cos(y)] + \text{constant.}$$
 (1.3.59)

Hence, for our real harmonic function u(x, y), there are infinitely many harmonic conjugates v(x, y) which differ from each other by an additive constant.

Problems

Show that the following functions are entire:

1.
$$f(z) = iz + 2$$

2. $f(z) = e^{-z}$
3. $f(z) = z^3$
4. $f(z) = \cosh(z)$

Find the derivative of the following functions:

5.
$$f(z) = (1+z^2)^{3/2}$$
 6. $f(z) = (z+2z^{1/2})^{1/3}$

7.
$$f(z) = (1+4i)z^2 - 3z - 2$$
 8. $f(z) = (2z-i)/(z+2i)$

9.
$$f(z) = (iz - 1)^{-3}$$

Evaluate the following limits:

10.
$$\lim_{z \to i} \frac{z^2 - 2iz - 1}{z^4 + 2z^2 + 1}$$
 11. $\lim_{z \to 0} \frac{z - \sin(z)}{z^3}$

12. Show that the function $f(z) = z^*$ is nowhere differentiable.

For each of the following u(x, y), show that it is harmonic and then find a corresponding v(x, y) such that f(z) = u + iv is analytic.

13.
$$u(x,y) = x^2 - y^2$$
14.
$$u(x,y) = x^4 - 6x^2y^2 + y^4 + x$$
15.
$$u(x,y) = x\cos(x)e^{-y} - y\sin(x)e^{-y}$$
16.
$$u(x,y) = (x^2 - y^2)\cos(y)e^x - 2xy\sin(y)e^x$$

1.4 LINE INTEGRALS

So far, we discussed complex numbers, complex functions, and complex differentiation. We are now ready for integration.

Just as we have integrals involving real variables, we can define an integral that involves complex variables. Because the z-plane is two-dimensional there is clearly greater freedom in what we mean by a complex integral. For example, we might ask whether the integral of some function between points A and B depends upon the curve along which

we integrate. (In general it does.) Consequently, an important ingredient in any complex integration is the *contour* that we follow during the integration.

The result of a line integral is a complex number or expression. Unlike its counterpart in real variables, there is no physical interpretation for this quantity, such as area under a curve. Generally, integration in the complex plane is an intermediate process with a physically realizable quantity occurring only after we take its real or imaginary part. For example, in potential fluid flow, the lift and drag are found by taking the real and imaginary part of a complex integral, respectively.

How do we compute $\int_C f(z) dz$? Let us deal with the definition; we will illustrate the actual method by examples.

A popular method for evaluating complex line integrals consists of breaking everything up into real and imaginary parts. This reduces the integral to line integrals of real-valued functions which we know how to handle. Thus, we write f(z) = u(x, y) + iv(x, y) as usual, and because z = x + iy, formally dz = dx + i dy. Therefore,

$$\int_{C} f(z) dz = \int_{C} [u(x, y) + iv(x, y)][dx + i dy]$$

$$= \int_{C} u(x, y) dx - v(x, y) dy + i \int_{C} v(x, y) dx + u(x, y) dy.$$
(1.4.2)

The exact method used to evaluate (1.4.2) depends upon the exact path specified.

From the definition of the line integral, we have the following self-evident properties:

$$\int_{C} f(z) dz = -\int_{C'} f(z) dz, \qquad (1.4.3)$$

where C' is the contour C taken in the opposite direction of C and

$$\int_{C_1+C_2} f(z) dz = \int_{C_1} f(z) dz + \int_{C_2} f(z) dz.$$
 (1.4.4)

• Example 1.4.1

Let us evaluate $\int_C z^* dz$ from z=0 to z=4+2i along two different contours. The first consists of the parametric equation $z=t^2+it$. The second consists of two "dog legs": the first leg runs along the imaginary

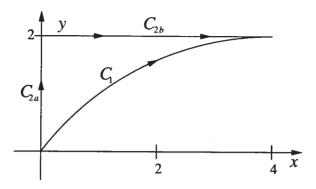


Figure 1.4.1: Contour used in Example 1.4.1.

axis from z = 0 to z = 2i and then along a line parallel to the x-axis from z = 2i to z = 4 + 2i. See Figure 1.4.1.

For the first case, the points z = 0 and z = 4 + 2i on C_1 correspond to t = 0 and t = 2, respectively. Then the line integral equals

$$\int_{C_1} z^* dz = \int_0^2 (t^2 + it)^* d(t^2 + it) = \int_0^2 (2t^3 - it^2 + t) dt = 10 - \frac{8i}{3}.$$
(1.4.5)

The line integral for the second contour C_2 equals

$$\int_{C_2} z^* dz = \int_{C_{2a}} z^* dz + \int_{C_{2b}} z^* dz, \qquad (1.4.6)$$

where C_{2a} denotes the integration from z = 0 to z = 2i while C_{2b} denotes the integration from z = 2i to z = 4 + 2i. For the first integral,

$$\int_{C_{2a}} z^* dz = \int_{C_{2a}} (x - iy)(dx + i dy) = \int_0^2 y dy = 2, \qquad (1.4.7)$$

because x = 0 and dx = 0 along C_{2a} . On the other hand, along C_{2b} , y = 2 and dy = 0 so that

$$\int_{C_{2b}} z^* dz = \int_{C_{2b}} (x - iy)(dx + i dy) = \int_0^4 x dx + i \int_0^4 -2 dx = 8 - 8i.$$
(1.4.8)

Thus the value of entire C_2 contour integral equals the sum of the two parts or 10 - 8i.

The point here is that integration along two different paths has given us different results even though we integrated from z=0 to z=4+2i both times. This results foreshadows a general result that is extremely important. Because the integrand contains nonanalytic

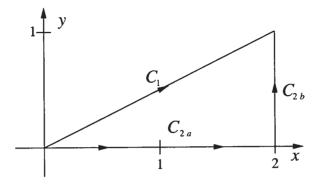


Figure 1.4.2: Contour used in Example 1.4.2.

points along and inside the region enclosed by our two curves, as shown by the Cauchy-Riemann equations, the results depend upon the path taken. Since complex integrations often involve integrands that have nonanalytic points, many line integrations depend upon the contour taken.

• Example 1.4.2

Let us integrate the *entire* function $f(z) = z^2$ along the two paths from z = 0 to z = 2 + i shown in Figure 1.4.2. For the first integration, x = 2y while along the second path we have two straight paths: z = 0 to z = 2 and z = 2 to z = 2 + i.

For the first contour integration,

$$\int_{C_1} z^2 dz = \int_0^1 (2y + iy)^2 (2 \, dy + i \, dy)$$

$$= \int_0^1 (3y^2 + 4y^2 i)(2 \, dy + i \, dy)$$

$$= \int_0^1 6y^2 \, dy + 8y^2 i \, dy + 3y^2 i \, dy - 4y^2 \, dy$$
 (1.4.11)

$$= \int_0^1 2y^2 \, dy + 11y^2 i \, dy \tag{1.4.12}$$

$$= \frac{2}{3}y^3|_0^1 + \frac{11}{3}iy^3|_0^1 = \frac{2}{3} + \frac{11i}{3}.$$
 (1.4.13)

For our second integration,

$$\int_{C_2} z^2 dz = \int_{C_{2a}} z^2 dz + \int_{C_{2b}} z^2 dz.$$
 (1.4.14)

Along C_{2a} we find that y = dy = 0 so that

$$\int_C z^2 dz = \int_0^2 x^2 dx = \frac{1}{3}x^3|_0^2 = \frac{8}{3}$$
 (1.4.15)

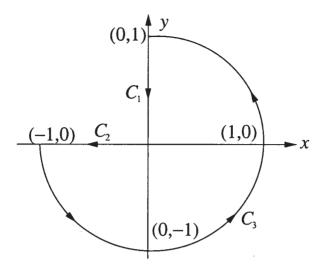


Figure 1.4.3: Contour used in Example 1.4.3.

and

$$\int_{C_{2b}} z^2 dz = \int_0^1 (2+iy)^2 i \, dy = i \left(4y + 2iy^2 - \frac{y^3}{3} \right) \Big|_0^1 = 4i - 2 - \frac{i}{3},$$
(1.4.16)

because x = 2 and dx = 0. Consequently,

$$\int_{C_2} z^2 \, dz = \frac{2}{3} + \frac{11i}{3}.\tag{1.4.17}$$

In this problem we obtained the same results from two different contours of integration. Exploring other contours, we would find that the results are always the same; the integration is path-independent. But what makes these results path-independent while the integration in Example 1.4.1 was not? Perhaps it is the fact that the integrand is analytic everywhere on the complex plane and there are no nonanalytic points. We will explore this later.

Finally, an important class of line integrals involves *closed contours*. We denote this special subclass of line integrals by placing a circle on the integral sign: \oint . Consider now the following examples:

Example 1.4.3

Let us integrate f(z) = z around the closed contour shown in Figure 1.4.3.

From Figure 1.4.3,

$$\oint_C z \, dz = \int_{C_1} z \, dz + \int_{C_2} z \, dz + \int_{C_3} z \, dz. \tag{1.4.18}$$

Now

$$\int_{C_1} z \, dz = \int_1^0 iy \, (i \, dy) = -\int_1^0 y \, dy = -\frac{y^2}{2} \Big|_1^0 = \frac{1}{2}, \quad (1.4.19)$$

$$\int_{C_2} z \, dz = \int_0^{-1} x \, dx = \left. \frac{x^2}{2} \right|_0^{-1} = \frac{1}{2}$$
 (1.4.20)

and

$$\int_{C_3} z \, dz = \int_{-\pi}^{\pi/2} e^{\theta i} i e^{\theta i} d\theta = \left. \frac{e^{2\theta i}}{2} \right|_{-\pi}^{\pi/2} = -1, \tag{1.4.21}$$

where we have used $z = e^{\theta i}$ around the portion of the unit circle. Therefore, the closed line integral equals zero.

• Example 1.4.4

Let us integrate f(z) = 1/(z-a) around any circle centered on z = a. The Cauchy-Riemann equations show that f(z) is a meromorphic function. It is analytic everywhere except at the isolated singularity z = a.

If we introduce polar coordinates by letting $z-a=re^{\theta i}$ and $dz=ire^{\theta i}d\theta,$

$$\oint_C \frac{dz}{z-a} = \int_0^{2\pi} \frac{ire^{\theta i}}{re^{\theta i}} d\theta = i \int_0^{2\pi} d\theta = 2\pi i.$$
 (1.4.22)

Note that the integrand becomes undefined at z=a. Furthermore, the answer is independent of the size of the circle. Our example suggests that when we have a closed contour integration it is the behavior of the function within the contour rather than the exact shape of the closed contour that is of importance. We will return to this point in later sections.

Problems

- 1. Evaluate $\oint_C (z^*)^2 dz$ around the circle |z| = 1 taken in the counterclockwise direction.
- 2. Evaluate $\oint_C |z|^2 dz$ around the square with vertices at (0,0), (1,0), (1,1), and (0,1) taken in the counterclockwise direction.

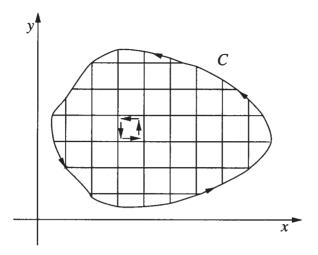


Figure 1.5.1: Diagram used in proving the Cauchy-Goursat theorem.

- 3. Evaluate $\int_C |z| dz$ along the right half of the circle |z| = 1 from z = -i to z = i.
- 4. Evaluate $\int_C e^z dz$ along the line y = x from (-1, -1) to (1, 1).
- 5. Evaluate $\int_C (z^*)^2 dz$ along the line $y = x^2$ from (0,0) to (1,1).
- 6. Evaluate $\int_C z^{-1/2} dz$, where C is (a) the upper semicircle |z|=1 and (b) the lower semicircle |z|=1. If $z=re^{\theta i}$, restrict $-\pi < \theta < \pi$. Take both contours in the counterclockwise direction.

1.5 THE CAUCHY-GOURSAT THEOREM

In the previous section we showed how to evaluate line integrations by brute-force reduction to real-valued integrals. In general, this direct approach is quite difficult and we would like to apply some of the deeper properties of complex analysis to work smarter. In the remaining portions of this chapter we will introduce several theorems that will do just that.

If we scan over the examples worked in the previous section, we see considerable differences when the function was analytic inside and on the contour and when it was not. We may formalize this anecdotal evidence into the following theorem:

Cauchy-Goursat theorem²: Let f(z) be analytic in a domain D and

² See Goursat, E., 1900: Sur la définition générale des fonctions analytiques, d'après Cauchy. *Trans. Am. Math. Soc.*, 1, 14-16.

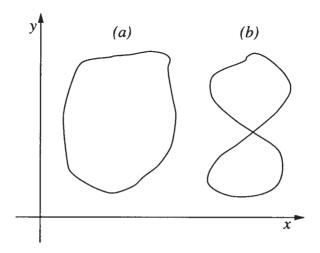


Figure 1.5.2: Examples of a (a) simply closed curve and (b) not simply closed curve.

let C be a simple Jordan curve³ inside D so that f(z) is analytic on and inside of C. Then $\oint_C f(z) dz = 0$.

Proof: Let C denote the contour around which we will integrate w = f(z). We divide the region within C into a series of infinitesimal rectangles. See Figure 1.5.1. The integration around each rectangle equals the product of the average value of w on each side and its length,

$$\left[w + \frac{\partial w}{\partial x} \frac{dx}{2}\right] dx + \left[w + \frac{\partial w}{\partial x} dx + \frac{\partial w}{\partial (iy)} \frac{d(iy)}{2}\right] d(iy)
+ \left[w + \frac{\partial w}{\partial x} \frac{dx}{2} + \frac{\partial w}{\partial (iy)} d(iy)\right] (-dx) + \left[w + \frac{\partial w}{\partial (iy)} \frac{d(iy)}{2}\right] d(-iy)
= \left(\frac{\partial w}{\partial x} - \frac{\partial w}{i\partial y}\right) (i dx dy)$$
(1.5.1)

Substituting w = u + iv into (1.5.1),

$$\frac{\partial w}{\partial x} - \frac{\partial w}{i \, \partial y} = \left(\frac{\partial u}{\partial x} - \frac{\partial v}{\partial y}\right) + i\left(\frac{\partial v}{\partial x} + \frac{\partial u}{\partial y}\right). \tag{1.5.2}$$

Because the function is analytic, the right side of (1.5.1) and (1.5.2) equals zero. Thus, the integration around each of these rectangles also equals zero.

³ A Jordan curve is a simply closed curve. It looks like a closed loop that does not cross itself. See Figure 1.5.2.

We note next that in integrating around adjoining rectangles we transverse each side in opposite directions, the net result being equivalent to integrating around the outer curve C. We therefore arrive at the result $\oint_C f(z) dz = 0$, where f(z) is analytic within and on the closed contour.

The Cauchy-Goursat theorem has several useful implications. Suppose we have a domain where f(z) is analytic. Within this domain let us evaluate a line integral from point A to B along two different contours C_1 and C_2 . Then, the integral around the closed contour formed by integrating along C_1 and then back along C_2 , only in the opposite direction, is

$$\oint_C f(z) dz = \int_{C_1} f(z) dz - \int_{C_2} f(z) dz = 0$$
 (1.5.3)

or

$$\int_{C_1} f(z) dz = \int_{C_2} f(z) dz.$$
 (1.5.4)

Because C_1 and C_2 are completely arbitrary, we have the result that if, in a domain, f(z) is analytic, the integral between any two points within the domain is *path independent*.

One obvious advantage of path independence is the ability to choose the contour so that the computations are made easier. This obvious choice immediately leads to

The principle of deformation of contours: The value of a line integral of an analytic function around any simple closed contour remains unchanged if we deform the contour in such a manner that we do not pass over a nonanalytic point.

• Example 1.5.1

Let us integrate $f(z) = z^{-1}$ around the closed contour C in the counterclockwise direction. This contour consists of a square, centered on the origin, with vertices at (1,1), (1,-1), (-1,1), and (-1,-1).

The direct integration of $\oint_C z^{-1} dz$ around the original contour is very cumbersome. However, because the integrand is analytic everywhere except at the origin, we may deform the origin contour into a circle of radius r, centered on the origin. Then, $z = re^{\theta i}$ and $dz = rie^{\theta i} d\theta$ so that

$$\oint_C \frac{dz}{z} = \int_0^{2\pi} \frac{rie^{\theta i}}{re^{\theta i}} d\theta = i \int_0^{2\pi} d\theta = 2\pi i.$$
 (1.5.5)

The point here is that no matter how bizarre the contour is, as long as it encircles the origin and is a simply closed contour, we can deform it into

a circle and we will get the same answer for the contour integral. This suggests that it is not the shape of the closed contour that makes the difference but whether we enclose any singularities [points where f(z)] becomes undefined that matters. We shall return to this idea many times in the next few sections.

Finally, suppose that we have a function f(z) such that f(z) is analytic in some domain. Furthermore, let us introduce the analytic function F(z) such that f(z) = F'(z). We would like to evaluate $\int_{z}^{b} f(z) dz$ in terms of F(z).

We begin by noting that we can represent F, f as F(z) = U + iVand f(z) = u + iv. From (1.3.30) we have that $u = U_x$ and $v = V_x$. Therefore,

$$\int_{a}^{b} f(z) dz = \int_{a}^{b} (u + iv)(dx + i dy)$$
 (1.5.6)

$$= \int_{a}^{b} U_{x} dx - V_{x} dy + i \int_{a}^{b} V_{x} dx + U_{x} dy \qquad (1.5.7)$$

$$= \int_a^b U_x \, dx + U_y \, dy + i \int_a^b V_x \, dx + V_y \, dy \qquad (1.5.8)$$

$$= \int_{a}^{b} dU + i \int_{a}^{b} dV = F(b) - F(a)$$
 (1.5.9)

or

$$\int_{a}^{b} f(z) dz = F(b) - F(a). \tag{1.5.10}$$

Equation (1.5.10) is the complex variable form of the fundamental theorem of calculus. Thus, if we can find the antiderivative of a function f(z) that is analytic within a specific region, we can evaluate the integral by evaluating the antiderivative at the endpoints for any curves within that region.

Example 1.5.2

Let us evaluate $\int_0^{\pi i} z \sin(z^2) dz$. The integrand $f(z) = z \sin(z^2)$ is an entire function and has the antiderivative $-\frac{1}{2}\cos(z^2)$. Therefore,

$$\int_0^{\pi i} z \sin(z^2) dz = -\frac{1}{2} \cos(z^2) \Big|_0^{\pi i}$$
 (1.5.11)

$$= \frac{1}{2} [\cos(0) - \cos(-\pi^2)]$$
 (1.5.12)

$$= \frac{1}{2}[1 - \cos(\pi^2)]. \tag{1.5.13}$$

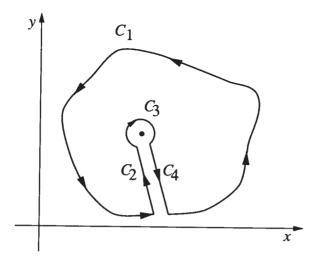


Figure 1.6.1: Diagram used to prove Cauchy's integral formula.

Problems

For the following integrals, show that they are path independent and determine the value of the integral:

1.
$$\int_{1-\pi i}^{2+3\pi i} e^{-2z} dz$$
2.
$$\int_{0}^{2\pi} [e^{z} - \cos(z)] dz$$
3.
$$\int_{0}^{\pi} \sin^{2}(z) dz$$
4.
$$\int_{i}^{2i} (z+1) dz$$

1.6 CAUCHY'S INTEGRAL FORMULA

In the previous section, our examples suggested that the presence of a singularity within a contour really determines the value of a closed contour integral. Continuing with this idea, let us consider a class of closed contour integrals that explicitly contain a single singularity within the contour, namely $\oint_C g(z) dz$, where $g(z) = f(z)/(z-z_0)$ and f(z) is analytic within and on the contour C. We have closed the contour in the positive sense where the enclosed area lies to your left as you move along the contour.

We begin by examining a closed contour integral where the closed contour consists of the C_1 , C_2 , C_3 , and C_4 as shown in Figure 1.6.1. The gap or cut between C_2 and C_4 is very small. Because g(z) is analytic within and on the closed integral, we have that

$$\int_{C_1} \frac{f(z)}{z - z_0} dz + \int_{C_2} \frac{f(z)}{z - z_0} dz + \int_{C_3} \frac{f(z)}{z - z_0} dz + \int_{C_4} \frac{f(z)}{z - z_0} dz = 0.$$
(1.6.1)

It can be shown that the contribution to the integral from the path C_2 going into the singularity will cancel the contribution from the path C_4 going away from the singularity as the gap between them vanishes. Because f(z) is analytic at z_0 , we can approximate its value on C_3 by $f(z) = f(z_0) + \delta(z)$, where δ is a small quantity. Substituting into (1.6.1),

$$\oint_{C_1} \frac{f(z)}{z - z_0} dz = -f(z_0) \int_{C_3} \frac{1}{z - z_0} dz - \int_{C_3} \frac{\delta(z)}{z - z_0} dz.$$
 (1.6.2)

Consequently, as the gap between C_2 and C_4 vanishes, the contour C_1 becomes the closed contour C so that (1.6.2) may be written

$$\oint_C \frac{f(z)}{z - z_0} dz = 2\pi i f(z_0) + i \int_0^{2\pi} \delta d\theta, \qquad (1.6.3)$$

where we have set $z - z_0 = \epsilon e^{\theta i}$ and $dz = i\epsilon e^{\theta i}d\theta$.

Let M denote the value of the integral on the right side of (1.6.3) and Δ equal the greatest value of the modulus of δ along the circle. Then

$$|M| < \int_0^{2\pi} |\delta| d\theta \le \int_0^{2\pi} \Delta d\theta = 2\pi \Delta. \tag{1.6.4}$$

As the radius of the circle diminishes to zero, Δ also diminishes to zero. Therefore, |M|, which is positive, becomes less than any finite quantity, however small, and M itself equals zero. Thus, we have that

$$f(z_0) = \frac{1}{2\pi i} \oint_C \frac{f(z)}{z - z_0} dz.$$
 (1.6.5)

This equation is Cauchy's integral formula. By taking n derivatives of (1.6.5), we can extend Cauchy's integral formula⁴ to

$$f^{(n)}(z_0) = \frac{n!}{2\pi i} \oint_C \frac{f(z)}{(z - z_0)^{n+1}} dz$$
 (1.6.6)

⁴ See Carrier, G. F., Krook, M., and Pearson, C. E., 1966: Functions of a Complex Variable: Theory and Technique, McGraw-Hill, New York, pp. 39-40 for the proof.

for $n = 1, 2, 3, \ldots$ For computing integrals, it is convenient to rewrite (1.6.6) as

$$\oint_C \frac{f(z)}{(z-z_0)^{n+1}} dz = \frac{2\pi i}{n!} f^{(n)}(z_0). \tag{1.6.7}$$

• Example 1.6.1

Let us find the value of the integral

$$\oint_C \frac{\cos(\pi z)}{(z-1)(z-2)} dz,\tag{1.6.8}$$

where C is the circle |z| = 5. Using partial fractions,

$$\frac{1}{(z-1)(z-2)} = \frac{1}{z-2} - \frac{1}{z-1}$$
 (1.6.9)

and

$$\oint_C \frac{\cos(\pi z)}{(z-1)(z-2)} dz = \oint_C \frac{\cos(\pi z)}{z-2} dz - \oint_C \frac{\cos(\pi z)}{z-1} dz.$$
 (1.6.10)

By Cauchy's integral formula with $z_0 = 2$ and $z_0 = 1$,

$$\oint_C \frac{\cos(\pi z)}{z - 2} dz = 2\pi i \cos(2\pi) = 2\pi i \tag{1.6.11}$$

and

$$\oint_C \frac{\cos(\pi z)}{z - 1} dz = 2\pi i \cos(\pi) = -2\pi i, \qquad (1.6.12)$$

because $z_0 = 1$ and $z_0 = 2$ lie inside C and $\cos(\pi z)$ is analytic there. Thus the required integral has the value

$$\oint_C \frac{\cos(\pi z)}{(z-1)(z-2)} dz = 4\pi i.$$
 (1.6.13)

• Example 1.6.2

Let us use Cauchy's integral formula to evaluate

$$I = \oint_{|z|=2} \frac{e^z}{(z-1)^2(z-3)} dz.$$
 (1.6.14)

We need to convert (1.6.14) into the form (1.6.7). To do this, we rewrite (1.6.14) as

$$\oint_{|z|=2} \frac{e^z}{(z-1)^2(z-3)} dz = \oint_{|z|=2} \frac{e^z/(z-3)}{(z-1)^2} dz.$$
 (1.6.15)

Therefore, $f(z) = e^z/(z-3)$, n=1 and $z_0=1$. The function f(z) is analytic within the closed contour because the point $z_0=3$ lies outside of the contour. Applying Cauchy's integral formula,

$$\oint_{|z|=2} \frac{e^z}{(z-1)^2(z-3)} dz = \frac{2\pi i}{1!} \frac{d}{dz} \left(\frac{e^z}{z-3} \right) \Big|_{z=1}$$

$$= 2\pi i \left[\frac{e^z}{z-3} - \frac{e^z}{(z-3)^2} \right] \Big|_{z=1}$$

$$= -\frac{3\pi i e}{2}.$$
(1.6.16)

Problems

Use Cauchy's integral formula to evaluate the following integrals. Assume all of the contours are in the positive sense.

1.
$$\oint_{|z|=1} \frac{\sin^{6}(z)}{z - \pi/6} dz$$
2.
$$\oint_{|z|=1} \frac{\sin^{6}(z)}{(z - \pi/6)^{3}} dz$$
3.
$$\oint_{|z|=1} \frac{1}{z(z^{2} + 4)} dz$$
4.
$$\oint_{|z|=1} \frac{\tan(z)}{z} dz$$
5.
$$\oint_{|z-1|=1/2} \frac{1}{(z-1)(z-2)} dz$$
6.
$$\oint_{|z|=5} \frac{\exp(z^{2})}{z^{3}} dz$$
7.
$$\oint_{|z-1|=1} \frac{z^{2} + 1}{z^{2} - 1} dz$$
8.
$$\oint_{|z|=2} \frac{z^{2}}{(z-1)^{4}} dz$$
9.
$$\oint_{|z|=2} \frac{z^{3}}{(z+i)^{3}} dz$$
10.
$$\oint_{|z|=1} \frac{\cos(z)}{z^{2n+1}} dz$$

1.7 TAYLOR AND LAURENT EXPANSIONS AND SINGULARITIES

In the previous section we showed what a crucial role singularities play in complex integration. Before we can find the most general way of computing a closed complex integral, our understanding of singularities must deepen. For this, we employ power series.

One reason why power series are so important is their ability to provide locally a general representation of a function even when its arguments are complex. For example, when we were introduced to trigonometric functions in high school, it was in the context of a right triangle and a real angle. However, when the argument becomes complex this geometrical description disappears and power series provide a formalism for defining the trigonometric functions, regardless of the nature of the argument.

Let us begin our analysis by considering the complex function f(z) which is analytic everywhere on the boundary and the interior of a circle whose center is at $z=z_0$. Then, if z denotes any point within the circle, we have from Cauchy's integral formula that

$$f(z) = \frac{1}{2\pi i} \oint_C \frac{f(\zeta)}{\zeta - z} d\zeta = \frac{1}{2\pi i} \oint_C \frac{f(\zeta)}{\zeta - z_0} \left[\frac{1}{1 - (z - z_0)/(\zeta - z_0)} \right] d\zeta,$$
(1.7.1)

where C denotes the closed contour. Expanding the bracketed term as a geometric series, we find that

$$f(z) = \frac{1}{2\pi i} \left[\oint_C \frac{f(\zeta)}{\zeta - z_0} d\zeta + (z - z_0) \oint_C \frac{f(\zeta)}{(\zeta - z_0)^2} d\zeta + \cdots + (z - z_0)^n \oint_C \frac{f(\zeta)}{(\zeta - z_0)^{n+1}} d\zeta + \cdots \right].$$
 (1.7.2)

Applying Cauchy's integral formula to each integral in (1.7.2), we finally obtain

$$f(z) = f(z_0) + \frac{(z - z_0)}{1!} f'(z_0) + \dots + \frac{(z - z_0)^n}{n!} f^{(n)}(z_0) + \dots$$
 (1.7.3)

or the familiar formula for a Taylor expansion. Consequently, we can expand any analytic function into a Taylor series. Interestingly, the radius of convergence⁵ of this series may be shown to be the distance between z_0 and the nearest nonanalytic point of f(z).

• Example 1.7.1

Let us find the expansion of $f(z) = \sin(z)$ about the point $z_0 = 0$. Because f(z) is an entire function, we can construct a Taylor expansion anywhere on the complex plane. For $z_0 = 0$,

$$f(z) = f(0) + \frac{1}{1!}f'(0)z + \frac{1}{2!}f''(0)z^2 + \frac{1}{3!}f'''(0)z^3 + \cdots$$
 (1.7.4)

Because f(0) = 0, f'(0) = 1, f''(0) = 0, f'''(0) = -1 and so forth,

$$f(z) = z - \frac{z^3}{3!} + \frac{z^5}{5!} - \frac{z^7}{7!} + \cdots$$
 (1.7.5)

Because $\sin(z)$ is an entire function, the radius of convergence is $|z-0| < \infty$, i.e., all z.

⁵ A positive number h such that the series diverges for $|z - z_0| > h$ but converges absolutely for $|z - z_0| < h$.

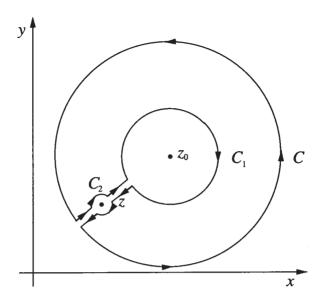


Figure 1.7.1: Contour used in deriving the Laurent expansion.

• Example 1.7.2

Let us find the expansion of f(z) = 1/(1-z) about the point $z_0 = 0$. From the formula for a Taylor expansion,

$$f(z) = f(0) + \frac{1}{1!}f'(0)z + \frac{1}{2!}f''(0)z^2 + \frac{1}{3!}f'''(0)z^3 + \cdots$$
 (1.7.6)

Because $f^{(n)}(0) = n!$, we find that

$$f(z) = 1 + z + z^2 + z^3 + z^4 + \dots = \frac{1}{1 - z}.$$
 (1.7.7)

Equation (1.7.7) is the familiar result for a geometric series. Because the only nonanalytic point is at z = 1, the radius of convergence is |z - 0| < 1, the unit circle centered at z = 0.

Consider now the situation where we draw two concentric circles about some arbitrary point z_0 ; we denote the outer circle by C while we denote the inner circle by C_1 . See Figure 1.7.1. Let us assume that f(z) is analytic inside the annulus between the two circles. Outside of this area, the function may or may not be analytic. Within the annulus we pick a point z and construct a small circle around it, denoting the circle by C_2 . As the gap or cut in the annulus becomes infinitesimally small, the line integrals that connect the circle C_2 to C_1 and C sum to zero, leaving

$$\oint_C \frac{f(\zeta)}{\zeta - z} d\zeta = \oint_{C_1} \frac{f(\zeta)}{\zeta - z} d\zeta + \oint_{C_2} \frac{f(\zeta)}{\zeta - z} d\zeta.$$
 (1.7.8)

Because $f(\zeta)$ is analytic everywhere within C_2 ,

$$2\pi i f(z) = \oint_{C_2} \frac{f(\zeta)}{\zeta - z} d\zeta. \tag{1.7.9}$$

Using the relationship:

$$\oint_{C_1} \frac{f(\zeta)}{\zeta - z} d\zeta = -\oint_{C_1} \frac{f(\zeta)}{z - \zeta} d\zeta, \qquad (1.7.10)$$

(1.7.8) becomes

$$f(z) = \frac{1}{2\pi i} \oint_C \frac{f(\zeta)}{\zeta - z} d\zeta + \frac{1}{2\pi i} \oint_{C_1} \frac{f(\zeta)}{z - \zeta} d\zeta. \tag{1.7.11}$$

Now,

$$\frac{1}{\zeta - z} = \frac{1}{\zeta - z_0 - z + z_0} = \frac{1}{\zeta - z_0} \frac{1}{1 - (z - z_0)/(\zeta - z_0)}$$

$$= \frac{1}{\zeta - z_0} \left[1 + \left(\frac{z - z_0}{\zeta - z_0} \right) + \left(\frac{z - z_0}{\zeta - z_0} \right)^2 + \dots + \left(\frac{z - z_0}{\zeta - z_0} \right)^n + \dots \right],$$
(1.7.13)

where $|z - z_0|/|\zeta - z_0| < 1$ and

$$\frac{1}{z-\zeta} = \frac{1}{z-z_0-\zeta+z_0} = \frac{1}{z-z_0} \frac{1}{1-(\zeta-z_0)/(z-z_0)}$$

$$= \frac{1}{z-z_0} \left[1 + \left(\frac{\zeta-z_0}{z-z_0}\right) + \left(\frac{\zeta-z_0}{z-z_0}\right)^2 + \dots + \left(\frac{\zeta-z_0}{z-z_0}\right)^n + \dots \right],$$
(1.7.15)

where $|\zeta - z_0|/|z - z_0| < 1$. Upon substituting these expressions into (1.7.11),

$$f(z) = \left[\frac{1}{2\pi i} \oint_C \frac{f(\zeta)}{\zeta - z_0} d\zeta + \frac{z - z_0}{2\pi i} \oint_C \frac{f(\zeta)}{(\zeta - z_0)^2} d\zeta + \cdots \right.$$

$$+ \frac{(z - z_0)^n}{2\pi i} \oint_C \frac{f(\zeta)}{(\zeta - z_0)^{n+1}} d\zeta + \cdots \right]$$

$$+ \left[\frac{1}{z - z_0} \frac{1}{2\pi i} \oint_{C_1} f(\zeta) d\zeta + \frac{1}{(z - z_0)^2} \frac{1}{2\pi i} \oint_{C_1} f(\zeta) (\zeta - z_0) d\zeta + \cdots \right.$$

$$+ \frac{1}{(z - z_0)^n} \frac{1}{2\pi i} \oint_{C_1} f(\zeta) (\zeta - z_0)^{n-1} d\zeta + \cdots \right]$$
(1.7.16)

or

$$f(z) = \frac{a_1}{z - z_0} + \frac{a_2}{(z - z_0)^2} + \dots + \frac{a_n}{(z - z_0)^n} + \dots + b_0 + b_1(z - z_0) + \dots + b_n(z - z_0)^n + \dots$$
 (1.7.17)

Equation (1.7.17) is a Laurent expansion.⁶ If f(z) is analytic at z_0 , then $a_1 = a_2 = \cdots = a_n = \cdots = 0$ and the Laurent expansion reduces to a Taylor expansion. If z_0 is a singularity of f(z), then the Laurent expansion will include both positive and negative powers. The coefficient of the $(z-z_0)^{-1}$ term, a_1 , is the residue, for reasons that will appear in the next section.

Unlike the Taylor series, there is no straightforward method for obtaining a Laurent series. For the remaining portions of this section we will illustrate their construction. These techniques include replacing a function by its appropriate power series, the use of geometric series to expand the denominator, and the use of algebraic tricks to assist in applying the first two method.

• Example 1.7.3

Laurent expansions provide a formalism for the classification of singularities of a function. *Isolated singularities* fall into three types; they are

• Essential Singularity: Consider the function $f(z) = \cos(1/z)$. Using the expansion for cosine,

$$\cos\left(\frac{1}{z}\right) = 1 - \frac{1}{2!z^2} + \frac{1}{4!z^4} - \frac{1}{6!z^6} + \cdots$$
 (1.7.18)

for $0 < |z| < \infty$. Note that this series never truncates in the inverse powers of z. Essential singularities have Laurent expansions which have an infinite number of inverse powers of $z - z_0$. The value of the residue for this essential singularity at z = 0 is zero.

• Removable Singularity: Consider the function $f(z) = \sin(z)/z$. This function has a singularity at z = 0. Upon applying the expansion for sine,

$$\frac{\sin(z)}{z} = \frac{1}{z} \left(z - \frac{z^3}{3!} + \frac{z^5}{5!} - \frac{z^7}{7!} + \frac{z^9}{9!} - \dots \right)$$
 (1.7.19)

$$=1-\frac{z^2}{3!}+\frac{z^4}{5!}-\frac{z^6}{7!}+\frac{z^8}{9!}-\dots$$
 (1.7.20)

⁶ See Laurent, M., 1843: Extension du théorème de M. Cauchy relatif à la convergence du développement d'une fonction suivant les puissances ascendantes de la variable x. C. R. l'Acad. Sci., 17, 938-942.

for all z, if the division is permissible. We have made f(z) analytic by defining it by (1.7.20) and, in the process, removed the singularity. The residue for a removable singularity always equals zero.

• Pole of order n: Consider the function

$$f(z) = \frac{1}{(z-1)^3(z+1)}. (1.7.21)$$

This function has two singularities: one at z = 1 and the other at z = -1. We shall only consider the case z = 1. After a little algebra,

$$f(z) = \frac{1}{(z-1)^3} \frac{1}{2 + (z-1)}$$
 (1.7.22)

$$=\frac{1}{2}\frac{1}{(z-1)^3}\frac{1}{1+(z-1)/2}$$
 (1.7.23)

$$=\frac{1}{2}\frac{1}{(z-1)^3}\left[1-\frac{z-1}{2}+\frac{(z-1)^2}{4}-\frac{(z-1)^3}{8}+\cdots\right] \quad (1.7.24)$$

$$= \frac{1}{2(z-1)^3} - \frac{1}{4(z-1)^2} + \frac{1}{8(z-1)} - \frac{1}{16} + \cdots$$
 (1.7.25)

for 0 < |z-1| < 2. Because the largest inverse (negative) power is three, the singularity at z = 1 is a third-order pole; the value of the residue is 1/8. Generally, we refer to a first-order pole as a *simple* pole.

• Example 1.7.4

Let us find the Laurent expansion for

$$f(z) = \frac{z}{(z-1)(z-3)}$$
 (1.7.26)

about the point z = 1.

We begin by rewriting f(z) as

$$f(z) = \frac{1 + (z - 1)}{(z - 1)[-2 + (z - 1)]}$$
(1.7.27)

$$= -\frac{1}{2} \frac{1 + (z - 1)}{(z - 1)[1 - \frac{1}{2}(z - 1)]}$$
 (1.7.28)

$$= -\frac{1}{2} \frac{1 + (z - 1)}{(z - 1)} \left[1 + \frac{1}{2}(z - 1) + \frac{1}{4}(z - 1)^2 + \cdots\right]$$
 (1.7.29)

$$= -\frac{1}{2} \frac{1}{z-1} - \frac{3}{4} - \frac{3}{8} (z-1) - \frac{3}{16} (z-1)^2 - \dots$$
 (1.7.30)

provided 0 < |z-1| < 2. Therefore we have a simple pole at z = 1 and the value of the residue is -1/2. A similar procedure would yield the Laurent expansion about z = 3.

For complicated complex functions, it is very difficult to determine the nature of the singularities by finding the complete Laurent expansion and we must try another method. We shall call it "a poor man's Laurent expansion". The idea behind this method is the fact that we generally need only the first few terms of the Laurent expansion to discover its nature. Consequently, we compute these terms through the application of power series where we retain only the leading terms. Consider the following example.

• Example 1.7.5

Let us discover the nature of the singularity at z = 0 of the function

$$f(z) = \frac{e^{tz}}{z \sinh(az)},\tag{1.7.31}$$

where a and t are real.

We begin by replacing the exponential and hyperbolic sine by their Taylor expansion about z=0. Then

$$f(z) = \frac{1 + tz + t^2 z^2 / 2 + \dots}{z(az - a^3 z^3 / 6 + \dots)}.$$
 (1.7.32)

Factoring out az in the denominator,

$$f(z) = \frac{1 + tz + t^2 z^2 / 2 + \dots}{az^2 (1 - a^2 z^2 / 6 + \dots)}.$$
 (1.7.33)

Within the parentheses all of the terms except the leading one are small. Therefore, by long division, we formally have that

$$f(z) = \frac{1}{az^2} (1 + tz + t^2 z^2 / 2 + \dots) (1 + a^2 z^2 / 6 + \dots) \quad (1.7.34)$$

$$= \frac{1}{az^2} (1 + tz + t^2 z^2 / 2 + a^2 z^2 / 6 + \dots) \quad (1.7.35)$$

$$= \frac{1}{az^2} + \frac{t}{az} + \frac{3t^2 + a^2}{6a} + \cdots$$
 (1.7.36)

Thus, we have a second-order pole at z = 0 and the residue equals t/a.

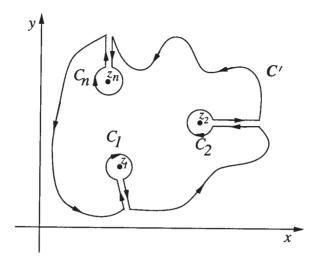


Figure 1.8.1: Contour used in deriving the residue theorem.

Problems

- 1. Find the Taylor expansion of $f(z) = (1-z)^{-2}$ about the point z = 0.
- 2. Find the Taylor expansion of $f(z) = (z-1)e^z$ about the point z = 1. [Hint: Don't find the expansion by taking derivatives.]

By constructing a Laurent expansion, describe the type of singularity and give the residue at z_0 for each of the following functions:

3.
$$f(z) = z^{10}e^{-1/z}$$
; $z_0 = 0$ 4. $f(z) = z^{-3}\sin^2(z)$; $z_0 = 0$
5. $f(z) = \frac{\cosh(z) - 1}{z^2}$; $z_0 = 0$ 6. $f(z) = \frac{z}{(z+2)^2}$; $z_0 = -2$
7. $f(z) = \frac{e^z + 1}{e^{-z} - 1}$; $z_0 = 0$ 8. $f(z) = \frac{e^{iz}}{z^2 + b^2}$; $z_0 = bi$
9. $f(z) = \frac{1}{z(z-2)}$; $z_0 = 2$ 10. $f(z) = \frac{\exp(z^2)}{z^4}$; $z_0 = 0$

1.8 THEORY OF RESIDUES

Having shown that around any singularity we may construct a Laurent expansion, we now use this result in the integration of closed complex integrals. Consider a closed contour in which the function f(z) has a number of isolated singularities. As we did in the case of Cauchy's integral formula, we introduce a new contour C' which excludes all of the singularities because they are isolated. See Figure 1.8.1. Therefore,

$$\oint_C f(z) dz - \oint_{C_1} f(z) dz - \dots - \oint_{C_n} f(z) dz = \oint_{C'} f(z) dz = 0.$$
 (1.8.1)

Consider now the *m*th integral, where $1 \le m \le n$. Constructing a Laurent expansion for the function f(z) at the isolated singularity $z = z_m$, this integral equals

$$\oint_{C_m} f(z) dz = \sum_{k=1}^{\infty} a_k \oint_{C_m} \frac{1}{(z - z_m)^k} dz + \sum_{k=0}^{\infty} b_k \oint_{C_m} (z - z_m)^k dz.$$
(1.8.2)

Because $(z-z_m)^k$ is an entire function if $k \geq 0$, the integrals equal zero for each term in the second summation. We use Cauchy's integral formula to evaluate the remaining terms. The analytic function in the numerator is 1. Because $d^{k-1}(1)/dz^{k-1}=0$ if k>1, all of the terms vanish except for k=1. In that case, the integral equals $2\pi ia_1$, where a_1 is the value of the residue for that particular singularity. Applying this approach to each of the singularities, we obtain

Cauchy's residue theorem⁷: If f(z) is analytic inside and on a closed contour C (taken in the positive sense) except at points $z_1, z_2, ..., z_n$ where f(z) has singularities, then

$$\oint_C f(z) dz = 2\pi i \sum_{j=1}^n \text{Res}[f(z); z_j],$$
(1.8.3)

where $\text{Res}[f(z); z_j]$ denotes the residue of the jth isolated singularity of f(z) located at $z = z_j$.

Example 1.8.1

Let us compute $\oint_{|z|=2} z^2/(z+1) dz$ by the residue theorem, assuming that we take the contour in the positive sense.

Because the contour is a circle of radius 2, centered on the origin, the singularity at z = -1 lies within the contour. If the singularity were

⁷ See Mitrinović, D. S. and Kečkić, J. D., 1984: The Cauchy Method of Residues: Theory and Applications, D. Reidel Publishing, Boston. Section 10.3 gives the historical development of the residue theorem.

not inside the contour, then the integrand would have been analytic inside and on the contour C. In this case, the answer would then be zero by the Cauchy-Goursat theorem.

Returning to the original problem, we construct the Laurent expansion for the integrand around the point z=1 by noting that

$$\frac{z^2}{z+1} = \frac{[(z+1)-1]^2}{z+1} = \frac{1}{z+1} - 2 + (z+1).$$
 (1.8.4)

The singularity at z = -1 is a simple pole and by inspection the value of the residue equals 1. Therefore,

$$\oint_{|z|=2} \frac{z^2}{z+1} \, dz = 2\pi i. \tag{1.8.5}$$

As it presently stands, it would appear that we must always construct a Laurent expansion for each singularity if we wish to use the residue theorem. This becomes increasingly difficult as the structure of the integrand becomes more complicated. In the following paragraphs we will show several techniques that avoid this problem in practice.

We begin by noting that many functions that we will encounter consist of the ratio of two polynomials, i.e., rational functions: f(z) = g(z)/h(z). Generally, we can write h(z) as $(z-z_1)^{m_1}(z-z_2)^{m_2}\cdots$. Here we have assumed that we have divided out any common factors between g(z) and h(z) so that g(z) does not vanish at z_1, z_2, \ldots . Clearly z_1, z_2, \ldots , are singularities of f(z). Further analysis shows that the nature of the singularities are a pole of order m_1 at $z=z_1$, a pole of order m_2 at $z=z_2$, and so forth.

Having found the nature and location of the singularity, we compute the residue as follows. Suppose we have a pole of order n. Then we know that its Laurent expansion is

$$f(z) = \frac{a_n}{(z - z_0)^n} + \frac{a_{n-1}}{(z - z_0)^{n-1}} + \dots + b_0 + b_1(z - z_0) + \dots$$
 (1.8.6)

Multiplying both sides of (1.8.6) by $(z - z_0)^n$,

$$F(z) = (z - z_0)^n f(z)$$

$$= a_n + a_{n-1}(z - z_0) + \dots + b_0(z - z_0)^n + b_1(z - z_0)^{n+1} + \dots$$
(1.8.7)

Because F(z) is analytic at $z = z_0$, it has the Taylor expansion

$$F(z) = F(z_0) + F'(z_0)(z - z_0) + \dots + \frac{F^{(n-1)}(z_0)}{(n-1)!}(z - z_0)^{n-1} + \dots$$
 (1.8.8)

Matching powers of $z - z_0$ in (1.8.7) and (1.8.8), the residue equals

Res
$$[f(z); z_0] = a_1 = \frac{F^{(n-1)}(z_0)}{(n-1)!}$$
. (1.8.9)

Substituting in $F(z) = (z - z_0)^n f(z)$, we can compute the residue of a pole of order n by

Res
$$[f(z); z_j] = \frac{1}{(n-1)!} \lim_{z \to z_j} \frac{d^{n-1}}{dz^{n-1}} [(z-z_j)^n f(z)].$$

(1.8.10)

For a simple pole (1.8.10) simplifies to

$$\operatorname{Res}[f(z); z_j] = \lim_{z \to z_j} (z - z_j) f(z).$$

(1.8.11)

Quite often, f(z) = p(z)/q(z). From l'Hôspital's rule, it follows that

$$\operatorname{Res}[f(z); z_j] = \frac{p(z_j)}{q'(z_j)}.$$

(1.8.12)

Remember that these formulas work only for finite-order poles. For an essential singularity we must compute the residue from its Laurent expansion; however, essential singularities are very rare in applications.

Example 1.8.2

Let us evaluate

$$\oint_C \frac{e^{iz}}{z^2 + a^2} \, dz, \tag{1.8.13}$$

where C is any contour that includes both $z = \pm ai$ and is in the positive sense.

From Cauchy's residue theorem,

$$\oint_C \frac{e^{iz}}{z^2 + a^2} dz = 2\pi i \left[\text{Res} \left(\frac{e^{iz}}{z^2 + a^2}; ai \right) + \text{Res} \left(\frac{e^{iz}}{z^2 + a^2}; -ai \right) \right]. \tag{1.8.14}$$

The singularities at $z = \pm ai$ are simple poles. The corresponding residues are

Res
$$\left(\frac{e^{iz}}{z^2 + a^2}; ai\right) = \lim_{z \to ai} (z - ai) \frac{e^{iz}}{(z - ai)(z + ai)} = \frac{e^{-a}}{2ia}$$
 (1.8.15)

and

$$\operatorname{Res}\left(\frac{e^{iz}}{z^2 + a^2}; -ai\right) = \lim_{z \to -ai} (z + ai) \frac{e^{iz}}{(z - ai)(z + ai)} = -\frac{e^a}{2ia}.$$
(1.8.16)

Consequently,

$$\oint_C \frac{e^{iz}}{z^2 + a^2} dz = -\frac{2\pi}{2a} \left(e^a - e^{-a} \right) = -\frac{2\pi}{a} \sinh(a). \tag{1.8.17}$$

• Example 1.8.3

Let us evaluate

$$\frac{1}{2\pi i} \oint_C \frac{e^{tz}}{z^2(z^2 + 2z + 2)} \, dz,\tag{1.8.18}$$

where C includes all of the singularities and is in the positive sense.

The integrand has a second-order pole at z=0 and two simple poles at $z=-1\pm i$ which are the roots of $z^2+2z+2=0$. Therefore, the residue at z=0 is

Res
$$\left[\frac{e^{tz}}{z^2(z^2+2z+2)}; 0\right] = \lim_{z \to 0} \frac{1}{1!} \frac{d}{dz} \left\{ (z-0)^2 \left[\frac{e^{tz}}{z^2(z^2+2z+2)} \right] \right\}$$

$$= \lim_{z \to 0} \left[\frac{te^{tz}}{z^2+2z+2} - \frac{(2z+2)e^{tz}}{(z^2+2z+2)^2} \right] = \frac{t-1}{2}.$$
(1.8.20)

The residue at z = -1 + i is

$$\operatorname{Res}\left[\frac{e^{tz}}{z^{2}(z^{2}+2z+2)};-1+i\right] = \lim_{z \to -1+i} [z - (-1+i)] \frac{e^{tz}}{z^{2}(z^{2}+2z+2)}$$

$$= \left(\lim_{z \to -1+i} \frac{e^{tz}}{z^{2}}\right) \left(\lim_{z \to -1+i} \frac{z+1-i}{z^{2}+2z+2}\right)$$

$$= \frac{\exp[(-1+i)t]}{2i(-1+i)^{2}} = \frac{\exp[(-1+i)t]}{4}.$$
(1.8.23)

Similarly, the residue at z = -1 - i is

$$\operatorname{Res}\left[\frac{e^{tz}}{z^{2}(z^{2}+2z+2)};-1-i\right] = \lim_{z \to -1-i} [z-(-1-i)] \frac{e^{tz}}{z^{2}(z^{2}+2z+2)}$$

$$= \left(\lim_{z \to -1-i} \frac{e^{tz}}{z^{2}}\right) \left(\lim_{z \to -1-i} \frac{z+1+i}{z^{2}+2z+2}\right)$$

$$= \frac{\exp[(-1-i)t]}{2i(-1-i)^{2}} = \frac{\exp[(-1-i)t]}{4}.$$
(1.8.26)

Then by the residue theorem,

$$\frac{1}{2\pi i} \oint_C \frac{e^{tz}}{z^2(z^2 + 2z + 2)} dz = \operatorname{Res} \left[\frac{e^{tz}}{z^2(z^2 + 2z + 2)}; 0 \right]
+ \operatorname{Res} \left[\frac{e^{tz}}{z^2(z^2 + 2z + 2)}; -1 + i \right]
+ \operatorname{Res} \left[\frac{e^{tz}}{z^2(z^2 + 2z + 2)}; -1 - i \right] (1.8.27)
= \frac{t - 1}{2} + \frac{\exp[(-1 + i)t]}{4} + \frac{\exp[(-1 - i)t]}{4}
= \frac{1}{2} [t - 1 + e^{-t} \cos(t)]. (1.8.29)$$

Problems

Assuming that all of the following closed contours are in the positive sense, use the residue theorem to evaluate the following integrals:

1.
$$\oint_{|z|=1} \frac{z+1}{z^4 - 2z^3} dz$$
2.
$$\oint_{|z|=1} \frac{(z+4)^3}{z^4 + 5z^3 + 6z^2} dz$$
3.
$$\oint_{|z|=1} \frac{1}{1 - e^z} dz$$
4.
$$\oint_{|z|=2} \frac{z^2 - 4}{(z-1)^4} dz$$
5.
$$\oint_{|z|=2} \frac{z^3}{z^4 - 1} dz$$
6.
$$\oint_{|z|=1} z^n e^{2/z} dz, \quad n > 0$$
7.
$$\oint_{|z|=1} e^{1/z} \cos(1/z) dz$$
8.
$$\oint_{|z|=2} \frac{2 + 4 \cos(\pi z)}{z(z-1)^2} dz$$

1.9 EVALUATION OF REAL DEFINITE INTEGRALS

One of the important applications of the theory of residues consists in the evaluation of certain types of real definite integrals. Similar techniques apply when the integrand contains a sine or cosine. See Section 3.4.

• Example 1.9.1

Let us evaluate the integral

$$\int_0^\infty \frac{dx}{x^2 + 1} = \frac{1}{2} \int_{-\infty}^\infty \frac{dx}{x^2 + 1}.$$
 (1.9.1)

This integration occurs along the real axis. In terms of complex variables we can rewrite (1.9.1) as

$$\int_0^\infty \frac{dx}{x^2 + 1} = \frac{1}{2} \int_{C_1} \frac{dz}{z^2 + 1},\tag{1.9.2}$$

where the contour C_1 is the line Im(z) = 0. However, the use of the residue theorem requires an integration along a closed contour. Let us choose the one pictured in Figure 1.9.1. Then

$$\oint_C \frac{dz}{z^2 + 1} = \int_{C_1} \frac{dz}{z^2 + 1} + \int_{C_2} \frac{dz}{z^2 + 1},$$
 (1.9.3)

where C denotes the complete closed contour and C_2 denotes the integration path along a semicircle at infinity. Clearly we want the second integral on the right side of (1.9.3) to vanish; otherwise, our choice of the contour C_2 is poor. Because $z = Re^{\theta i}$ and $dz = iRe^{\theta i}d\theta$,

$$\left| \int_{C_2} \frac{dz}{z^2 + 1} \right| = \left| \int_0^{\pi} \frac{iR \exp(\theta i) d\theta}{1 + R^2 \exp(2\theta i)} \right| \le \int_0^{\pi} \frac{R d\theta}{R^2 - 1}, \tag{1.9.4}$$

which tends to zero as $R \to \infty$. On the other hand, the residue theorem gives

$$\oint_C \frac{dz}{z^2 + 1} = 2\pi i \operatorname{Res}\left(\frac{1}{z^2 + 1}; i\right) = 2\pi i \lim_{z \to i} \frac{z - i}{z^2 + 1} = 2\pi i \times \frac{1}{2i} = \pi.$$
(1.9.5)

Therefore,

$$\int_0^\infty \frac{dx}{x^2 + 1} = \frac{\pi}{2}.\tag{1.9.6}$$

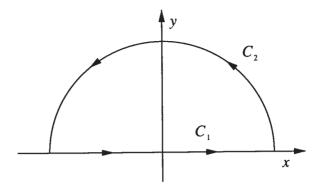


Figure 1.9.1: Contour used in evaluating the integral (1.9.1).

Note that we only evaluated the residue in the upper half-plane because it is the only one inside the contour.

This example illustrates the basic concepts of evaluating definite integrals by the residue theorem. We introduce a closed contour that includes the real axis and an additional contour. We must then evaluate the integral along this additional contour as well as the closed contour integral. If we have properly chosen our closed contour, this additional integral will vanish. For certain classes of general integrals, we shall now show that this additional contour is a circular arc at infinity.

Theorem: If, on a circular arc C_R with a radius R and center at the origin, $zf(z) \to 0$ uniformly with $|z| \in C_R$ and as $R \to \infty$, then

$$\lim_{R \to \infty} \int_{C_R} f(z) \, dz = 0. \tag{1.9.7}$$

This follows from the fact that if $|zf(z)| \leq M_R$, then $|f(z)| \leq M_R/R$. Because the length of C_R is αR , where α is the subtended angle,

$$\left| \int_{C_R} f(z) \, dz \right| \le \frac{M_R}{R} \, \alpha R = \alpha M_R \to 0, \tag{1.9.8}$$

because
$$M_R \to 0$$
 as $R \to \infty$.

• Example 1.9.2

A simple illustration of this theorem is the integral

$$\int_{-\infty}^{\infty} \frac{dx}{x^2 + x + 1} = \int_{C_1} \frac{dz}{z^2 + z + 1}.$$
 (1.9.9)

A quick check shows that $z/(z^2+z+1)$ tends to zero uniformly as $R \to \infty$. Therefore, if we use the contour pictured in Figure 1.9.1,

$$\int_{-\infty}^{\infty} \frac{dx}{x^2 + x + 1} = \oint_C \frac{dz}{z^2 + z + 1} = 2\pi i \operatorname{Res} \left(\frac{1}{z^2 + z + 1}; -\frac{1}{2} + \frac{\sqrt{3}}{2}i \right)$$
(1.9.10)

$$=2\pi i \lim_{z \to -\frac{1}{2} + \frac{\sqrt{3}}{2}i} \left(\frac{1}{2z+1}\right) = \frac{2\pi}{\sqrt{3}}.$$
 (1.9.11)

• Example 1.9.3

Let us evaluate

$$\int_0^\infty \frac{dx}{x^6 + 1}.$$
 (1.9.12)

In place of an infinite semicircle in the upper half-plane, consider the following integral

$$\oint_C \frac{dz}{z^6 + 1}, \tag{1.9.13}$$

where we show the closed contour in Figure 1.9.2. We chose this contour for two reasons. First, we only have to evaluate one residue rather than the three enclosed in a traditional upper half-plane contour. Second, the contour integral along C_3 simplifies to a particularly simple and useful form.

Because the only enclosed singularity lies at $z = e^{\pi i/6}$,

$$\oint_C \frac{dz}{z^6 + 1} = 2\pi i \operatorname{Res}\left(\frac{1}{z^6 + 1}; e^{\pi i/6}\right) = 2\pi i \lim_{z \to e^{\pi i/6}} \frac{z - e^{\pi i/6}}{z^6 + 1} \quad (1.9.14)$$

$$= 2\pi i \lim_{z \to e^{\pi i/6}} \frac{1}{6z^5} = -\frac{\pi i}{3} e^{\pi i/6}. \quad (1.9.15)$$

Let us now evaluate (1.9.12) along each of the legs of the contour:

$$\int_{C_1} \frac{dz}{z^6 + 1} = \int_0^\infty \frac{dx}{x^6 + 1},\tag{1.9.16}$$

$$\int_{C_3} \frac{dz}{z^6 + 1} = 0, \tag{1.9.17}$$

because of (1.9.7) and

$$\int_{C_3} \frac{dz}{z^6 + 1} = \int_{\infty}^0 \frac{e^{\pi i/3} dr}{r^6 + 1} = -e^{\pi i/3} \int_0^{\infty} \frac{dx}{x^6 + 1},$$
 (1.9.18)

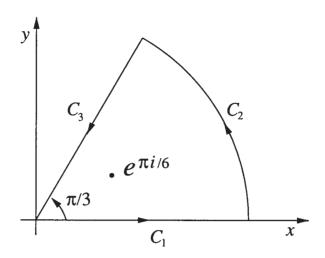


Figure 1.9.2: Contour used in evaluating the integral (1.9.13).

since $z = re^{\pi i/3}$.

Substituting into (1.9.15),

$$\left(1 - e^{\pi i/3}\right) \int_0^\infty \frac{dx}{x^6 + 1} = -\frac{\pi i}{3} e^{\pi i/6} \tag{1.9.19}$$

or

$$\int_0^\infty \frac{dx}{x^6 + 1} = \frac{\pi i}{6} \frac{2ie^{\pi i/6}}{e^{\pi i/6} \left(e^{\pi i/6} - e^{-\pi i/6}\right)} = \frac{\pi}{6\sin(\pi/6)} = \frac{\pi}{3}. \quad (1.9.20)$$

Problems

Use the residue theorem to verify the following integral:

1.
$$\int_{0}^{\infty} \frac{dx}{x^{4} + 1} = \frac{\pi\sqrt{2}}{4}$$
2.
$$\int_{-\infty}^{\infty} \frac{dx}{(x^{2} + 4x + 5)^{2}} = \frac{\pi}{2}$$
3.
$$\int_{-\infty}^{\infty} \frac{x \, dx}{(x^{2} + 1)(x^{2} + 2x + 2)} = -\frac{\pi}{5}$$
4.
$$\int_{0}^{\infty} \frac{x^{2}}{x^{6} + 1} \, dx = \frac{\pi}{6}$$

$$\int_0^\infty \frac{dx}{(x^2+1)^2} = \frac{\pi}{4}$$

6.
$$\int_0^\infty \frac{dx}{(x^2+1)(x^2+4)^2} = \frac{5\pi}{288}$$

7.

$$\int_0^\infty \frac{t^2}{(t^2+1)[t^2(a/h+1)+(a/h-1)]} dt = \frac{\pi}{4} \left[1 - \sqrt{\frac{1-h/a}{1+h/a}} \right],$$

where h/a < 1.

8. During an electromagnetic calculation, Strutt⁸ needed to prove that

$$\pi \frac{\sinh(\sigma x)}{\cosh(\sigma \pi)} = 2\sigma \sum_{n=0}^{\infty} \frac{\cos\left[\left(n + \frac{1}{2}\right)(x - \pi)\right]}{\sigma^2 + \left(n + \frac{1}{2}\right)^2}, \qquad |x| \le \pi$$

Verify his proof.

Step 1: Using the residue theorem, show that

$$\frac{1}{2\pi i} \oint_{C_N} \pi \frac{\sinh(xz)}{\cosh(\pi z)} \frac{dz}{z - \sigma} = \pi \frac{\sinh(\sigma x)}{\cosh(\sigma \pi)} - \sum_{n=-N-1}^{N} \frac{(-1)^n \sin\left[\left(n + \frac{1}{2}\right)x\right]}{\sigma - i\left(n + \frac{1}{2}\right)},$$

where C_N is a circular contour that includes the poles $z = \sigma$ and $z_n = \pm i \left(n + \frac{1}{2}\right)$, n = 0, 1, 2, ..., N.

Step 2: Show that in the limit of $N \to \infty$, the contour integral vanishes. [Hint: Examine the behavior of $z \sinh(xz)/[(z-\sigma)\cosh(\pi z)]$ as $|z| \to \infty$. Use (1.9.7) where C_R is the circular contour.]

Step 3: Break the infinite series in Step 1 into two parts and simplify.

In the next chapter we shall show how we can obtain the same series by direct integration.

⁸ Strutt, M. J. O., 1934: Berechnung des hochfrequenten Feldes einer Kreiszylinderspule in einer konzentrischen leitenden Schirmhülle mit ebenen Deckeln. *Hochfrequenztechn. Elecktroak.*, 43, 121–123.

Chapter 2 Fourier Series

Fourier series arose during the eighteenth century as a formal solution to the classic wave equation. Later on, it was used to describe physical processes in which events recur in a regular pattern. For example, a musical note usually consists of a simple note, called the fundamental, and a series of auxiliary vibrations, called overtones. Fourier's theorem provides the mathematical language which allows us to precisely describe this complex structure.

2.1 FOURIER SERIES

One of the crowning glories1 of nineteenth century mathematics

¹ "Fourier's Theorem ... is not only one of the most beautiful results of modern analysis, but may be said to furnish an indispensable instrument in the treatment of nearly every recondite question in modern physics. To mention only sonorous vibrations, the propagation of electric signals along a telegraph wire, and the conduction of heat by the earth's crust, as subjects in their generality intractable without it, is to give but a feeble idea of its importance." (Quote taken from Thomson, W. and Tait, P. G., 1879: Treatise on Natural Philosophy, Part I, Cambridge University Press, Cambridge, Section 75.)

was the discovery that the infinite series

$$f(t) = \frac{a_0}{2} + \sum_{n=1}^{\infty} a_n \cos\left(\frac{n\pi t}{L}\right) + b_n \sin\left(\frac{n\pi t}{L}\right)$$
 (2.1.1)

can represent a function f(t) under certain general conditions. This series, called a Fourier series, converges to the value of the function f(t) at every point in the interval [-L, L] with the possible exceptions of the points at any discontinuities and the endpoints of the interval. Because each term has a period of 2L, the sum of the series also has the same period. The fundamental of the periodic function f(t) is the n=1 term while the harmonics are the remaining terms whose frequencies are integer multiples of the fundamental.

We must now find some easy method for computing the a_n 's and b_n 's for a given function f(t). As a first attempt, we integrate (2.1.1) term by term² from -L to L. On the right side, all of the integrals multiplied by a_n and b_n vanish because the average of $\cos(n\pi t/L)$ and $\sin(n\pi t/L)$ is zero. Therefore, we are left with

$$a_0 = \frac{1}{L} \int_{-L}^{L} f(t) dt.$$
 (2.1.2)

Consequently a_0 is twice the mean value of f(t) over one period.

We next multiply each side of (2.1.1) by $\cos(m\pi t/L)$, where m is a fixed integer. Integrating from -L to L,

$$\int_{-L}^{L} f(t) \cos\left(\frac{m\pi t}{L}\right) dt = \frac{a_0}{2} \int_{-L}^{L} \cos\left(\frac{m\pi t}{L}\right) dt + \sum_{n=1}^{\infty} a_n \int_{-L}^{L} \cos\left(\frac{n\pi t}{L}\right) \cos\left(\frac{m\pi t}{L}\right) dt + \sum_{n=1}^{\infty} b_n \int_{-L}^{L} \sin\left(\frac{n\pi t}{L}\right) \cos\left(\frac{m\pi t}{L}\right) dt.$$
 (2.1.3)

The a_0 and b_n terms vanish by direct integration. Finally all of the a_n

² We assume that the integration of the series can be carried out term by term. This is sometimes difficult to justify but we do it anyway.

Fourier Series 53

integrals vanish when $n \neq m$. Consequently, (2.1.3) simplifies to

$$a_n = \frac{1}{L} \int_{-L}^{L} f(t) \cos\left(\frac{n\pi t}{L}\right) dt,$$
 (2.1.4)

because $\int_{-L}^{L} \cos^2(n\pi t/L) dt = L$. Finally, by multiplying both sides of (2.1.1) by $\sin(m\pi t/L)$ (*m* is again a fixed integer) and integrating from -L to L,

$$b_n = \frac{1}{L} \int_{-L}^{L} f(t) \sin\left(\frac{n\pi t}{L}\right) dt.$$
 (2.1.5)

Although (2.1.2), (2.1.4), and (2.1.5) give us a_0 , a_n , and b_n for periodic functions over the interval [-L, L], in certain situations it is convenient to use the interval $[\tau, \tau + 2L]$, where τ is any real number. In that case, (2.1.1) still gives the Fourier series of f(t) and

$$a_{0} = \frac{1}{L} \int_{\tau}^{\tau+2L} f(t) dt,$$

$$a_{n} = \frac{1}{L} \int_{\tau}^{\tau+2L} f(t) \cos\left(\frac{n\pi t}{L}\right) dt,$$

$$b_{n} = \frac{1}{L} \int_{\tau}^{\tau+2L} f(t) \sin\left(\frac{n\pi t}{L}\right) dt.$$
(2.1.6)

These results follow when we recall that the function f(t) is a periodic function that extends from minus infinity to plus infinity. The results must remain unchanged, therefore, when we shift from the interval [-L, L] to the new interval $[\tau, \tau + 2L]$.

We now ask the question: what types of functions have Fourier series? Secondly, if a function is discontinuous at a point, what value will the Fourier series give? Dirichlet^{3,4} answered these questions in the first half of the nineteenth century. He showed that if any arbitrary function is finite over one period and has a finite number of maxima and minima, then the Fourier series converges. If f(t) is discontinuous at the point t and has two different values at $f(t^-)$ and $f(t^+)$, where t^+ and t^- are points infinitesimally to the right and left of t, the Fourier series converges to the mean value of $[f(t^+) + f(t^-)]/2$. Because Dirichlet's conditions are very mild, it is very rare that a convergent Fourier series does not exist for a function that appears in an engineering or scientific problem.

• Example 2.1.1

Let us find the Fourier series for the function

$$f(t) = \begin{cases} 0, & -\pi < t \le 0 \\ t, & 0 \le t < \pi. \end{cases}$$
 (2.1.7)

We compute the Fourier coefficients a_n and b_n using (2.1.6) by letting $L = \pi$ and $\tau = -\pi$. We then find that

$$a_0 = \frac{1}{\pi} \int_{-\pi}^{\pi} f(t) dt = \frac{1}{\pi} \int_{0}^{\pi} t dt = \frac{\pi}{2},$$
 (2.1.8)

$$a_n = \frac{1}{\pi} \int_0^{\pi} t \cos(nt) dt = \frac{1}{\pi} \left[\frac{t \sin(nt)}{n} + \frac{\cos(nt)}{n^2} \right]_0^{\pi}$$
 (2.1.9)
= $\frac{\cos(n\pi) - 1}{n^2 \pi} = \frac{(-1)^n - 1}{n^2 \pi}$ (2.1.10)

because $cos(n\pi) = (-1)^n$ and

$$b_n = \frac{1}{\pi} \int_0^{\pi} t \sin(nt) dt = \frac{1}{\pi} \left[\frac{-t \cos(nt)}{n} + \frac{\sin(nt)}{n^2} \right]_0^{\pi} (2.1.11)$$
$$= -\frac{\cos(n\pi)}{n} = \frac{(-1)^{n+1}}{n} (2.1.12)$$

³ Dirichlet, P. G. L., 1829: Sur la convergence des séries trigonométriques qui servent à représenter une fonction arbitraire entre des limites données. *J. reine angew. Math.*, 4, 157-169.

⁴ Dirichlet, P. G. L., 1837: Sur l'usage des intégrales définies dans la sommation des séries finies ou infinies. *J. reine angew. Math.*, 17, 57-67.

Fourier Series 55



Figure 2.1.1: A product of the French Revolution, (Jean Baptiste) Joseph Fourier (1768–1830) held positions within the Napoleonic Empire during his early career. After Napoleon's fall from power, Fourier devoted his talents exclusively to science. Although he won the Institut de France prize in 1811 for his work on heat diffusion, criticism of its mathematical rigor and generality led him to publish the classic book Théorie analytique de la chaleur in 1823. Within this book he introduced the world to the series that bears his name. (Portrait courtesy of the Archives de l'Académie des sciences, Paris.)

for $n = 1, 2, 3, \ldots$ Thus, the Fourier series for f(t) is

$$f(t) = \frac{\pi}{4} + \sum_{n=1}^{\infty} \frac{(-1)^n - 1}{n^2 \pi} \cos(nt) + \frac{(-1)^{n+1}}{n} \sin(nt)$$
 (2.1.13)

$$=\frac{\pi}{4}-\frac{2}{\pi}\sum_{m=1}^{\infty}\frac{\cos[(2m-1)t]}{(2m-1)^2}-\sum_{n=1}^{\infty}\frac{(-1)^n}{n}\sin(nt). \quad (2.1.14)$$



Figure 2.1.2: Second to Gauss, Peter Gustav Lejeune Dirichlet (1805–1859) was Germany's leading mathematician during the first half of the nineteenth century. Initially drawn to number theory, his later studies in analysis and applied mathematics led him to consider the convergence of Fourier series. These studies eventually produced the modern concept of a function as a correspondence that associates with each real x in an interval some unique value denoted by f(x). (Taken from the frontispiece of Dirichlet, P. G. L., 1889: Werke. Druck und Verlag von Georg Reimer, Berlin, 644 pp.)

We note that at the points $t = \pm (2n-1)\pi$, where $n = 1, 2, 3, \ldots$, the function jumps from zero to π . To what value does the Fourier series converge at these points? From Dirichlet's conditions, the series converges to the average of the values of the function just to the right and left of the point of discontinuity, i.e., $(\pi + 0)/2 = \pi/2$. At the remaining points the series converges to f(t).

In Figure 2.1.3 we show how well (2.1.13) approximates the function by graphing various partial sums of (2.1.13) as we include more and more

Fourier Series 57

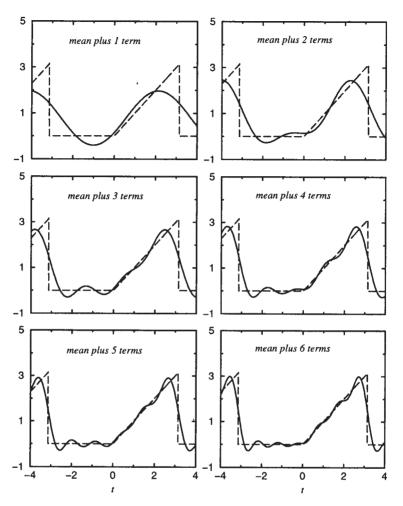


Figure 2.1.3: Partial sum of the Fourier series for (2.1.7).

terms (harmonics). As the figure shows, successive corrections are made to the mean value of the series, $\pi/2$. As each harmonic is added, the Fourier series fits the function better in the sense of least squares:

$$\int_{\tau}^{\tau+2L} [f(x) - f_N(x)]^2 dx = \text{ minimum}, \qquad (2.1.15)$$

where $f_N(x)$ is the truncated Fourier series of N terms.

• Example 2.1.2

Let us calculate the Fourier series of the function f(t) = |t| which is defined over the range $-\pi \le t \le \pi$.

From the definition of the Fourier coefficients,

$$a_0 = \frac{1}{\pi} \left[\int_{-\pi}^0 -t \, dt + \int_0^{\pi} t \, dt \right] = \frac{\pi}{2} + \frac{\pi}{2} = \pi, \tag{2.1.16}$$

$$a_n = \frac{1}{\pi} \left[\int_{-\pi}^0 -t \cos(nt) \, dt + \int_0^{\pi} t \cos(nt) \, dt \right]$$

$$nt \sin(nt) + \cos(nt) \Big|_0^0 \qquad nt \sin(nt) + \cos(nt) \Big|_{\pi}^{\pi}$$
(2.1.17)

$$= -\frac{nt\sin(nt) + \cos(nt)}{n^2\pi}\bigg|_{-\pi}^{0} + \frac{nt\sin(nt) + \cos(nt)}{n^2\pi}\bigg|_{0}^{\pi} \quad (2.1.18)$$

$$=\frac{2}{n^2\pi}[(-1)^n-1] \tag{2.1.19}$$

and

$$b_n = \frac{1}{\pi} \left[\int_{-\pi}^0 -t \sin(nt) dt + \int_0^{\pi} t \sin(nt) dt \right]$$

$$= \frac{nt \cos(nt) - \sin(nt)}{n^2 \pi} \Big|_0^0 - \frac{nt \cos(nt) - \sin(nt)}{n^2 \pi} \Big|_0^{\pi} = 0$$
 (2.1.21)

for $n = 1, 2, 3, \ldots$ Therefore,

$$|t| = \frac{\pi}{2} + \frac{2}{\pi} \sum_{n=1}^{\infty} \frac{[(-1)^n - 1]}{n^2} \cos(nt) = \frac{\pi}{2} - \frac{4}{\pi} \sum_{m=1}^{\infty} \frac{\cos[(2m-1)t]}{(2m-1)^2}$$
(2.1.22)

for $-\pi \le t \le \pi$.

In Figure 2.1.4 we show how well (2.1.22) approximates the function by graphing various partial sums of (2.1.22). As the figure shows, the Fourier series does very well even when we use very few terms. The reason for this rapid convergence is the nature of the function: it does not possess any jump discontinuities.

• Example 2.1.3

Sometimes the function f(t) is an even or odd function.⁵ Can we use this property to simplify our work? The answer is yes.

Let f(t) be an even function. Then

$$a_0 = \frac{1}{L} \int_{-L}^{L} f(t) dt = \frac{2}{L} \int_{0}^{L} f(t) dt$$
 (2.1.23)

⁵ An even function $f_e(t)$ has the property that $f_e(-t) = f_e(t)$; an odd function $f_o(t)$ has the property that $f_o(-t) = -f_o(t)$.

Fourier Series 59

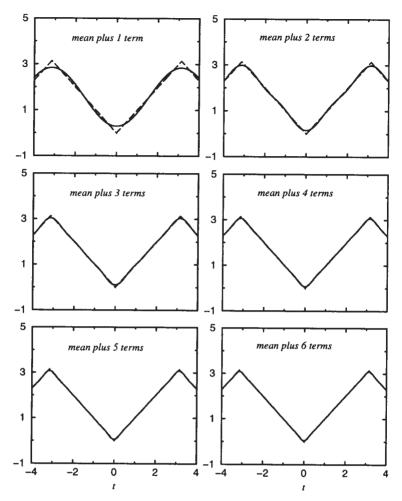


Figure 2.1.4: Partial sum of the Fourier series for f(t) = |t|.

and

$$a_n = \frac{1}{L} \int_{-L}^{L} f(t) \cos\left(\frac{n\pi t}{L}\right) dt = \frac{2}{L} \int_{0}^{L} f(t) \cos\left(\frac{n\pi t}{L}\right) dt \quad (2.1.24)$$

whereas

$$b_n = \frac{1}{L} \int_{-L}^{L} f(t) \sin\left(\frac{n\pi t}{L}\right) dt = 0.$$
 (2.1.25)

Here we have used the properties that $\int_{-L}^{L} f_e(x) dx = 2 \int_{0}^{L} f_e(x) dx$ and $\int_{-L}^{L} f_o(x) dx = 0$. Thus, if we have an even function, we merely compute a_0 and a_n via (2.1.23)–(2.1.24) and $b_n = 0$. Because the corresponding

series contains only cosine terms, it is often called a Fourier cosine series.

Similarly, if f(t) is odd, then

$$a_0 = a_n = 0$$
 and $b_n = \frac{2}{L} \int_0^L f(t) \sin\left(\frac{n\pi t}{L}\right) dt$. (2.1.26)

Thus, if we have an odd function, we merely compute b_n via (2.1.26) and $a_0 = a_n = 0$. Because corresponding series contains only sine terms, it is often called a *Fourier sine series*.

• Example 2.1.4

In the case when f(x) consists of a constant and/or trigonometric functions, it is much easier to find the corresponding Fourier series by inspection rather than by using (2.1.6). For example, let us find the Fourier series for $f(x) = \sin^2(x)$ defined over the range $-\pi \le x \le \pi$.

We begin by rewriting $f(x) = \sin^2(x)$ as $f(x) = \frac{1}{2}[1 - \cos(2x)]$. Next, we note that any function defined over the range $-\pi < x < \pi$ has the Fourier series

$$f(x) = \frac{a_0}{2} + \sum_{n=1}^{\infty} a_n \cos(nx) + b_n \sin(nx)$$

$$= \frac{a_0}{2} + a_1 \cos(x) + b_1 \sin(x) + a_2 \cos(2x) + b_2 \sin(2x) + \cdots$$
(2.1.28)

On the other hand,

$$f(x) = \frac{1}{2} - \frac{1}{2}\cos(2x)$$

$$= \frac{1}{2} + 0\cos(x) + 0\sin(x) - \frac{1}{2}\cos(2x) + 0\sin(2x) + \cdots$$
(2.1.29)
(2.1.30)

Consequently, by inspection, we can immediately write that

$$a_0 = 1, a_1 = b_1 = 0, a_2 = -\frac{1}{2}, b_2 = 0, a_n = b_n = 0, n \ge 3.$$
 (2.1.31)

Thus, instead of the usual expansion involving an infinite number of sine and cosine terms, our Fourier series contains only two terms and is simply

$$f(x) = \frac{1}{2} - \frac{1}{2}\cos(2x), \qquad -\pi \le x \le \pi.$$
 (2.1.32)

• Example 2.1.5: Quieting snow tires

An application of Fourier series to a problem in industry occurred several years ago, when drivers found that snow tires produced a loud

whine⁶ on dry pavement. Tire sounds are produced primarily by the dynamic interaction of the tread elements with the road surface.⁷ As each tread element passes through the contact patch, it contributes a pulse of acoustic energy to the total sound field radiated by the tire.

For evenly spaced treads we envision that the release of acoustic energy resembles the top of Figure 2.1.5. If we perform a Fourier analysis of this distribution, we find that

$$a_0 = \frac{1}{\pi} \left[\int_{-\pi/2 - \epsilon}^{-\pi/2 + \epsilon} 1 \, dt + \int_{\pi/2 - \epsilon}^{\pi/2 + \epsilon} 1 \, dt \right] = \frac{4\epsilon}{\pi}, \tag{2.1.33}$$

where ϵ is half of the width of the tread and

$$a_n = \frac{1}{\pi} \left[\int_{-\pi/2 - \epsilon}^{-\pi/2 + \epsilon} \cos(nt) dt + \int_{\pi/2 - \epsilon}^{\pi/2 + \epsilon} \cos(nt) dt \right] \quad (2.1.34)$$

$$= \frac{1}{n\pi} \left[\sin(nt) \Big|_{-\pi/2 - \epsilon}^{-\pi/2 + \epsilon} + \sin(nt) \Big|_{\pi/2 - \epsilon}^{\pi/2 + \epsilon} \right]$$
 (2.1.35)

$$=\frac{1}{n\pi}\bigg[\sin\Big(-\frac{n\pi}{2}+n\epsilon\Big)-\sin\Big(-\frac{n\pi}{2}-n\epsilon\Big)$$

$$+\sin\left(\frac{n\pi}{2}+n\epsilon\right)-\sin\left(\frac{n\pi}{2}-n\epsilon\right)$$
 (2.1.36)

$$= \frac{1}{n\pi} \left[2\cos\left(-\frac{n\pi}{2}\right) + 2\cos\left(\frac{n\pi}{2}\right) \right] \sin(n\epsilon) \tag{2.1.37}$$

$$= \frac{4}{n\pi} \cos\left(\frac{n\pi}{2}\right) \sin(n\epsilon). \tag{2.1.38}$$

Because f(t) is an even function, $b_n = 0$.

The question now arises of how to best illustrate our Fourier coefficients. In Section 2.4 we will show that any harmonic can be represented as a single wave $A_n \cos(n\pi t/L + \varphi_n)$ or $A_n \sin(n\pi t/L + \psi_n)$, where the amplitude $A_n = \sqrt{a_n^2 + b_n^2}$. At the bottom of Figure 2.1.5, we have plotted this amplitude, usually called the amplitude or frequency spectrum $\frac{1}{2}\sqrt{a_n^2 + b_n^2}$, as a function of n for an arbitrarily chosen $\epsilon = \pi/12$. Although the value of ϵ will affect the exact shape of the spectrum, the qualitative arguments that we will present remain unchanged. We have added the factor $\frac{1}{2}$ so that our definition of the frequency spectrum is consistent with that for a complex Fourier series stated after (2.5.15). The amplitude spectrum in Figure 2.1.5 shows that the spectrum for periodically placed tire treads has its largest amplitude at small

⁶ Information based on Varterasian, J. H., 1969: Math quiets rotating machines. SAE J., 77(10), 53.

⁷ Willett, P. R., 1975: Tire tread pattern sound generation. *Tire Sci. Tech.*, **3**, 252-266.

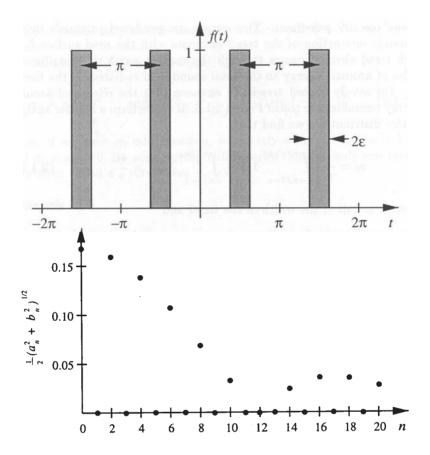


Figure 2.1.5: Temporal spacing (over two periods) and frequency spectrum of a uniformly spaced snow tire.

n. This produces one loud tone plus strong harmonic overtones because the n=1 term (the fundamental) and its overtones are the dominant terms in the Fourier series representation.

Clearly this loud, monotone whine is undesirable. How might we avoid it? Just as soldiers marching in step produce a loud uniform sound, we suspect that our uniform tread pattern is the problem. Therefore, let us now vary the interval between the treads so that the distance between any tread and its nearest neighbor is not equal. Figure 2.1.6 illustrates a simple example. Again we perform a Fourier analysis and obtain that

$$a_0 = \frac{1}{\pi} \left[\int_{-\pi/2 - \epsilon}^{-\pi/2 + \epsilon} 1 \, dt + \int_{\pi/4 - \epsilon}^{\pi/4 + \epsilon} 1 \, dt \right] = \frac{4\epsilon}{\pi}, \tag{2.1.39}$$

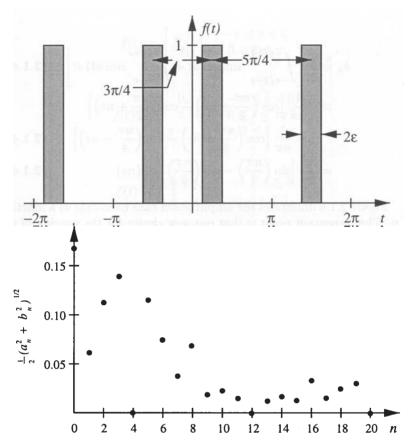


Figure 2.1.6: Temporal spacing and frequency spectrum of a nonuniformly spaced snow tire.

$$a_{n} = \frac{1}{\pi} \left[\int_{-\pi/2 - \epsilon}^{-\pi/2 + \epsilon} \cos(nt) dt + \int_{\pi/4 - \epsilon}^{\pi/4 + \epsilon} \cos(nt) dt \right]$$

$$= \frac{1}{n\pi} \sin(nt) \Big|_{-\pi/2 - \epsilon}^{-\pi/2 + \epsilon} + \frac{1}{n\pi} \sin(nt) \Big|_{\pi/4 - \epsilon}^{\pi/4 + \epsilon}$$

$$= -\frac{1}{n\pi} \left[\sin\left(\frac{n\pi}{2} - n\epsilon\right) - \sin\left(\frac{n\pi}{2} + n\epsilon\right) \right]$$

$$+ \frac{1}{n\pi} \left[\sin\left(\frac{n\pi}{4} + n\epsilon\right) - \sin\left(\frac{n\pi}{4} - n\epsilon\right) \right]$$

$$= \frac{2}{n\pi} \left[\cos\left(\frac{n\pi}{2}\right) + \cos\left(\frac{n\pi}{4}\right) \right] \sin(n\epsilon)$$

$$(2.1.42)$$

and

$$b_{n} = \frac{1}{\pi} \left[\int_{-\pi/2 - \epsilon}^{-\pi/2 + \epsilon} \sin(nt) dt + \int_{\pi/4 - \epsilon}^{\pi/4 + \epsilon} \sin(nt) dt \right]$$

$$= -\frac{1}{n\pi} \left[\cos\left(\frac{n\pi}{2} - n\epsilon\right) - \cos\left(\frac{n\pi}{2} + n\epsilon\right) \right]$$

$$-\frac{1}{n\pi} \left[\cos\left(\frac{n\pi}{4} + n\epsilon\right) - \cos\left(\frac{n\pi}{4} - n\epsilon\right) \right]$$

$$= \frac{2}{n\pi} \left[\sin\left(\frac{n\pi}{4}\right) - \sin\left(\frac{n\pi}{2}\right) \right] \sin(n\epsilon).$$
(2.1.46)

Figure 2.1.6 illustrates the amplitude of each harmonic as a function of n. The important point is that our new choice for the spacing of the treads has reduced or eliminated some of the harmonics compared to the case of equally spaced treads. On the negative side we have excited some of the harmonics that were previously absent. However, the net effect is advantageous because the treads produce less noise at more frequencies rather than a lot of noise at a few select frequencies.

If we were to extend this technique so that the treads occurred at completely random positions, then the treads would produce very little noise at many frequencies and the total noise would be comparable to that generated by other sources within the car. To find the distribution of treads with the whitest noise⁸ is a process of trial and error. Assuming a distribution, we can perform a Fourier analysis to obtain the frequency spectrum. If annoying peaks are present in the spectrum, we can then adjust the elements in the tread distribution that may contribute to the peak and analyze the revised distribution. You are finished when no peaks appear.

Problems

Find the Fourier series for the following functions. Plot various partial sums and compare them against the exact function.

1.
$$f(t) = \begin{cases} 1, & -\pi < t < 0 \\ 0, & 0 < t < \pi \end{cases}$$

2.
$$f(t) = \begin{cases} t, & -\pi < t < 0 \\ 0, & 0 < t < \pi \end{cases}$$

⁸ White noise is sound that is analogous to white light in that it is uniformly distributed throughout the complete audible sound spectrum.

$$f(t) = \begin{cases} -\pi, & -\pi < t < 0 \\ t, & 0 < t < \pi \end{cases}$$

$$f(t) = \begin{cases} 0, & -\pi \le t \le 0 \\ t, & 0 \le t \le \pi/2 \\ \pi - t, & \pi/2 \le t \le \pi \end{cases}$$

$$f(t) = \begin{cases} \frac{1}{2} + t, & -1 \le t \le 0 \\ \frac{1}{2} - t, & 0 \le t \le 1 \end{cases}$$

$$f(t) = e^{at}, \qquad -L < t < L$$

$$f(t) = \begin{cases} 0, & -\pi \le t \le 0\\ \sin(t), & 0 \le t \le \pi \end{cases}$$

$$f(t) = t + t^2, \qquad -L < t < L$$

$$f(t) = \begin{cases} t, & -\frac{1}{2} \le t \le \frac{1}{2} \\ 1 - t, & \frac{1}{2} \le t \le \frac{3}{2} \end{cases}$$

$$f(t) = \begin{cases} 0, & -\pi \le t \le -\pi/2\\ \sin(2t), & -\pi/2 \le t \le \pi/2\\ 0, & \pi/2 < t < \pi \end{cases}$$

$$f(t) = \left\{ \begin{array}{ll} 0, & -a < t < 0 \\ 2t, & 0 < t < a \end{array} \right.$$

$$f(t) = \frac{\pi - t}{2}, \qquad 0 < t < 2$$

$$f(t) = t \cos\left(\frac{\pi t}{L}\right), \qquad -L < t < L$$

14.

$$f(t) = \begin{cases} 0, & -\pi < t \le 0 \\ t^2, & 0 \le t < \pi \end{cases}$$

15.

$$f(t) = \sinh \left[a \left(\frac{\pi}{2} - |t| \right) \right], \qquad -\pi \le t \le \pi$$

2.2 PROPERTIES OF FOURIER SERIES

In the previous section we introduced the Fourier series and showed how to compute one given the function f(t). In this section we examine some particular properties of these series.

Differentiation of a Fourier series

In certain instances we only have the Fourier series representation of a function f(t). Can we find the derivative or the integral of f(t) merely by differentiating or integrating the Fourier series term by term? Is this permitted? Let us consider the case of differentiation first.

Consider a function f(t) of period 2L which has the derivative f'(t). Let us assume that we can expand f'(t) as a Fourier series. This implies that f'(t) is continuous except for a finite number of discontinuities and f(t) is continuous over an interval that starts at $t = \tau$ and ends at $t = \tau + 2L$. Then

$$f'(t) = \frac{a_0'}{2} + \sum_{n=1}^{\infty} a_n' \cos\left(\frac{n\pi t}{L}\right) + b_n' \sin\left(\frac{n\pi t}{L}\right), \qquad (2.2.1)$$

where we have denoted the Fourier coefficients of f'(t) with a prime. Computing the Fourier coefficients,

$$a_0' = \frac{1}{L} \int_{\tau}^{\tau + 2L} f'(t) dt = \frac{1}{L} [f(\tau + 2L) - f(\tau)] = 0, \qquad (2.2.2)$$

if $f(\tau + 2L) = f(\tau)$. Similarly, by integrating by parts,

$$a'_{n} = \frac{1}{L} \int_{\tau}^{\tau+2L} f'(t) \cos\left(\frac{n\pi t}{L}\right) dt$$

$$= \frac{1}{L} \left[f(t) \cos\left(\frac{n\pi t}{L}\right) \right] \Big|_{\tau}^{\tau+2L} + \frac{n\pi}{L^{2}} \int_{\tau}^{\tau+2L} f(t) \sin\left(\frac{n\pi t}{L}\right) dt$$

$$= \frac{n\pi b_{n}}{L}$$

$$(2.2.5)$$

and

$$b'_{n} = \frac{1}{L} \int_{\tau}^{\tau+2L} f'(t) \sin\left(\frac{n\pi t}{L}\right) dt$$

$$= \frac{1}{L} \left[f(t) \sin\left(\frac{n\pi t}{L}\right) \right]_{\tau}^{\tau+2L} - \frac{n\pi}{L^{2}} \int_{\tau}^{\tau+2L} f(t) \cos\left(\frac{n\pi t}{L}\right) dt$$

$$= -\frac{n\pi a_{n}}{L}.$$

$$(2.2.8)$$

Consequently, if we have a function f(t) whose derivative f'(t) is continuous except for a finite number of discontinuities and $f(\tau) = f(\tau + 2L)$, then

$$f'(t) = \sum_{n=1}^{\infty} \frac{n\pi}{L} \left[b_n \cos\left(\frac{n\pi t}{L}\right) - a_n \sin\left(\frac{n\pi t}{L}\right) \right]. \tag{2.2.9}$$

That is, the derivative of f(t) is given by a term-by-term differentiation of the Fourier series of f(t).

• Example 2.2.1

The Fourier series for the function

$$f(t) = \begin{cases} 0, & -\pi \le t \le 0 \\ t, & 0 \le t \le \pi/2 \\ \pi - t, & \pi/2 \le t \le \pi \end{cases}$$
 (2.2.10)

is

$$f(t) = \frac{\pi}{8} - \frac{1}{\pi} \sum_{n=1}^{\infty} \frac{\cos[2(2n-1)t]}{(2n-1)^2} - \frac{2}{\pi} \sum_{n=1}^{\infty} \frac{(-1)^n}{(2n-1)^2} \sin[(2n-1)t].$$
(2.1.11)

Because f(t) is continuous over the entire interval $(-\pi, \pi)$ and $f(-\pi) = f(\pi) = 0$, we can find f'(t) by taking the derivative of (2.2.11) term by term:

$$f'(t) = \frac{2}{\pi} \sum_{n=1}^{\infty} \frac{\sin[2(2n-1)t]}{2n-1} - \frac{2}{\pi} \sum_{n=1}^{\infty} \frac{(-1)^n}{2n-1} \cos[(2n-1)t]. \quad (2.2.12)$$

This is the Fourier series that we would have obtained by computing the Fourier series for

$$f'(t) = \begin{cases} 0, & -\pi < t < 0 \\ 1, & 0 < t < \pi/2 \\ -1, & \pi/2 < t < \pi. \end{cases}$$
 (2.2.13)

Integration of a Fourier series

To determine whether we can find the integral of f(t) by term-byterm integration of its Fourier series, consider a form of the antiderivative of f(t):

$$F(t) = \int_0^t \left[f(\tau) - \frac{a_0}{2} \right] d\tau.$$
 (2.2.14)

Now

$$F(t+2L) = \int_0^t \left[f(\tau) - \frac{a_0}{2} \right] d\tau + \int_t^{t+2L} \left[f(\tau) - \frac{a_0}{2} \right] d\tau \quad (2.2.15)$$

$$= F(t) + \int_{-L}^{L} \left[f(\tau) - \frac{a_0}{2} \right] d\tau \quad (2.2.16)$$

$$= F(t) + \int_{-L}^{L} f(\tau) d\tau - La_0 = F(t), \quad (2.2.17)$$

so that F(t) has a period of 2L. Consequently we may expand F(t) as the Fourier series

$$F(t) = \frac{A_0}{2} + \sum_{n=1}^{\infty} A_n \cos\left(\frac{n\pi t}{L}\right) + B_n \sin\left(\frac{n\pi t}{L}\right).$$
 (2.2.18)

For A_n ,

$$A_{n} = \frac{1}{L} \int_{-L}^{L} f(t) \cos\left(\frac{n\pi t}{L}\right) dt$$

$$= \frac{1}{L} \left[F(t) \frac{\sin(n\pi t/L)}{n\pi/L} \right]_{-L}^{L} - \frac{1}{n\pi} \int_{-L}^{L} \left[f(t) - \frac{a_{0}}{2} \right] \sin\left(\frac{n\pi t}{L}\right) dt$$

$$= -\frac{b_{n}}{n\pi/L}.$$
(2.2.20)

Similarly,

$$B_n = \frac{a_n}{n\pi/L}. (2.2.22)$$

Therefore,

$$\int_0^t f(\tau) d\tau = \frac{a_0 t}{2} + \frac{A_0}{2} + \sum_{n=1}^\infty \frac{a_n \sin(n\pi t/L) - b_n \cos(n\pi t/L)}{n\pi/L}.$$
 (2.2.23)

This is identical to a term-by-term integration of the Fourier series for f(t). Thus, we can always find the integral of f(t) by a term-by-term integration of its Fourier series.

• Example 2.2.2

The Fourier series for f(t) = t for $-\pi < t < \pi$ is

$$f(t) = -2\sum_{n=1}^{\infty} \frac{(-1)^n}{n} \sin(nt).$$
 (2.2.24)

To find the Fourier series for $f(t) = t^2$, we integrate (2.2.24) term by term and find that

$$\frac{\tau^2}{2}\bigg|_0^t = 2\sum_{n=1}^\infty \frac{(-1)^n}{n^2}\cos(nt) - 2\sum_{n=1}^\infty \frac{(-1)^n}{n^2}.$$
 (2.2.25)

But $\sum_{n=1}^{\infty} (-1)^n/n^2 = -\pi^2/12$. Substituting and multiplying by 2, we obtain the final result that

$$t^{2} = \frac{\pi^{2}}{3} + 4\sum_{n=1}^{\infty} \frac{(-1)^{n}}{n^{2}} \cos(nt).$$
 (2.2.26)

Parseval's equality

One of the fundamental quantities in engineering is power. The power content of a periodic signal f(t) of period 2L is $\int_{\tau}^{\tau+2L} f^2(t) dt/L$. This mathematical definition mirrors the power dissipation I^2R that occurs in a resistor of resistance R where I is the root mean square (RMS) of the current. We would like to compute this power content as simply as possible given the coefficients of its Fourier series.

Assume that f(t) has the Fourier series

$$f(t) = \frac{a_0}{2} + \sum_{n=1}^{\infty} a_n \cos\left(\frac{n\pi t}{L}\right) + b_n \sin\left(\frac{n\pi t}{L}\right). \tag{2.2.27}$$

Then,

$$\frac{1}{L} \int_{\tau}^{\tau+2L} f^{2}(t) dt = \frac{a_{0}}{2L} \int_{\tau}^{\tau+2L} f(t) dt
+ \sum_{n=1}^{\infty} \frac{a_{n}}{L} \int_{\tau}^{\tau+2L} f(t) \cos\left(\frac{n\pi t}{L}\right) dt
+ \sum_{n=1}^{\infty} \frac{b_{n}}{L} \int_{\tau}^{\tau+2L} f(t) \sin\left(\frac{n\pi t}{L}\right) dt \qquad (2.2.28)$$

$$= \frac{a_{0}^{2}}{2} + \sum_{n=1}^{\infty} (a_{n}^{2} + b_{n}^{2}). \qquad (2.2.29)$$

Equation (2.2.29) is Parseval's equality.⁹ It allows us to sum squares of Fourier coefficients (which we have already computed) rather than performing the integration $\int_{\tau}^{\tau+2L} f^2(t) dt$ analytically or numerically.

• Example 2.2.3

The Fourier series for $f(t) = t^2$ over the interval $[-\pi, \pi]$ is

$$t^{2} = \frac{\pi^{2}}{3} + 4 \sum_{n=1}^{\infty} \frac{(-1)^{n}}{n^{2}} \cos(nt).$$
 (2.2.30)

Then, by Parseval's equality,

$$\frac{1}{\pi} \int_{-\pi}^{\pi} t^4 dt = \frac{2t^5}{5\pi} \Big|_{0}^{\pi} = \frac{4\pi^4}{18} + 16 \sum_{n=1}^{\infty} \frac{1}{n^4}$$
 (2.2.31)

$$\left(\frac{2}{5} - \frac{4}{18}\right)\pi^4 = 16\sum_{n=1}^{\infty} \frac{1}{n^4}$$
 (2.2.32)

$$\frac{\pi^4}{90} = \sum_{n=1}^{\infty} \frac{1}{n^4}.$$
 (2.2.33)

Gibbs phenomena

In the actual application of Fourier series, we cannot sum an infinite number of terms but must be content with N terms. If we denote this partial sum of the Fourier series by $S_N(t)$, we have from the definition of the Fourier series:

$$S_N(t) = \frac{1}{2}a_0 + \sum_{n=1}^N a_n \cos(nt) + b_n \sin(nt)$$

$$= \frac{1}{2\pi} \int_0^{2\pi} f(x) dx$$
(2.2.34)

⁹ Parseval, M.-A., 1805: Mémoire sur les séries et sur l'intégration complète d'une équation aux différences partielles linéaires du second ordre, à coefficients constants. Mémoires présentés a l'Institut des sciences, lettres et arts, par divers savans, et lus dans ses assemblées: Sciences mathématiques et Physiques, 1, 638-648.

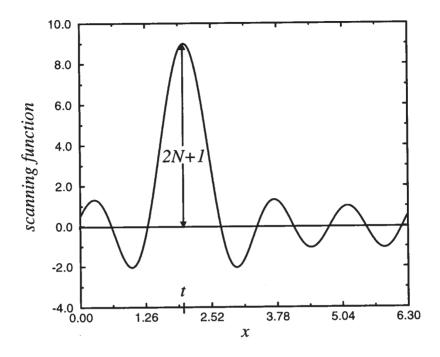


Figure 2.2.1: The scanning function over $0 \le x \le 2\pi$ for N = 5.

$$+ \frac{1}{\pi} \int_0^{2\pi} f(x) \left[\sum_{n=1}^N \cos(nt) \cos(nx) + \sin(nt) \sin(nx) \right] dx$$
(2.2.35)

$$S_N(t) = \frac{1}{\pi} \int_0^{2\pi} f(x) \left\{ \frac{1}{2} + \sum_{n=1}^N \cos[n(t-x)] \right\} dx$$
 (2.2.36)

$$= \frac{1}{2\pi} \int_0^{2\pi} f(x) \frac{\sin[(N + \frac{1}{2})(x - t)]}{\sin[\frac{1}{2}(x - t)]} dx.$$
 (2.2.37)

The quantity $\sin[(N+\frac{1}{2})(x-t)]/\sin[\frac{1}{2}(x-t)]$ is called a scanning function. Over the range $0 \le x \le 2\pi$ it has a very large peak at x=t where the amplitude equals 2N+1. See Figure 2.2.1. On either side of this peak there are oscillations which decrease rapidly with distance from the peak. Consequently, as $N\to\infty$, the scanning function becomes essentially a long narrow slit corresponding to the area under the large peak at x=t. If we neglect for the moment the small area under the minor ripples adjacent to this slit, then the integral (2.2.37) essentially equals f(t) times the area of the slit divided by 2π . If $1/2\pi$ times the area of the slit equals unity, then the value of $S_N(t) \approx f(t)$ to a good approximation for large N.

For a relatively small value of N, the scanning function deviates considerably from its ideal form, and the partial sum $S_N(t)$ only crudely approximates the given function f(t). As the partial sum includes more terms and N becomes relatively large, the form of the scanning function improves and so does the degree of approximation between $S_N(t)$ and f(t). The improvement in the scanning function is due to the large hump becoming taller and narrower. At the same time, the adjacent ripples become larger in number and hence also become narrower in the same proportion as the large hump becomes narrower.

The reason why $S_N(t)$ and f(t) will never become identical, even in the limit of $N \to \infty$, is the presence of the positive and negative side lobes near the large peak. Because

$$\frac{\sin[(N+\frac{1}{2})(x-t)]}{\sin[\frac{1}{2}(x-t)]} = 1 + 2\sum_{n=1}^{N} \cos[n(t-x)],$$
 (2.2.38)

an integration of the scanning function over the interval 0 to 2π shows that the total area under the scanning function equals 2π . However, from Figure 2.2.1 the net area contributed by the ripples is numerically negative so that the area under the large peak must exceed the value of 2π if the area of the entire function equals 2π . Although the exact value depends upon N, it is important to note that this excess does not become zero as $N \to \infty$.

Thus, the presence of these negative side lobes explains the departure of our scanning function from the idealized slit of area 2π . To illustrate this departure, consider the function:

$$f(t) = \begin{cases} 1, & 0 < t < \pi \\ -1, & \pi < t < 2\pi. \end{cases}$$
 (2.2.39)

Then,

$$S_{N}(t) = \frac{1}{2\pi} \int_{0}^{\pi} \frac{\sin[(N + \frac{1}{2})(x - t)]}{\sin[\frac{1}{2}(x - t)]} dx - \frac{1}{2\pi} \int_{\pi}^{2\pi} \frac{\sin[(N + \frac{1}{2})(x - t)]}{\sin[\frac{1}{2}(x - t)]} dx$$

$$= \frac{1}{2\pi} \int_{0}^{\pi} \left\{ \frac{\sin[(N + \frac{1}{2})(x - t)]}{\sin[\frac{1}{2}(x - t)]} dx + \frac{\sin[(N + \frac{1}{2})(x + t)]}{\sin[\frac{1}{2}(x + t)]} dx \right\}$$

$$= \frac{1}{2\pi} \int_{-t}^{\pi - t} \frac{\sin[(N + \frac{1}{2})\theta]}{\sin(\frac{1}{2}\theta)} d\theta - \frac{1}{2\pi} \int_{t}^{\pi + t} \frac{\sin[(N + \frac{1}{2})\theta]}{\sin(\frac{1}{2}\theta)} d\theta.$$
(2.2.42)

The first integral in (2.2.42) gives the contribution to $S_N(t)$ from the jump discontinuity at t=0 while the second integral gives the contribution from $t=\pi$. In Figure 2.2.2 we have plotted the numerical

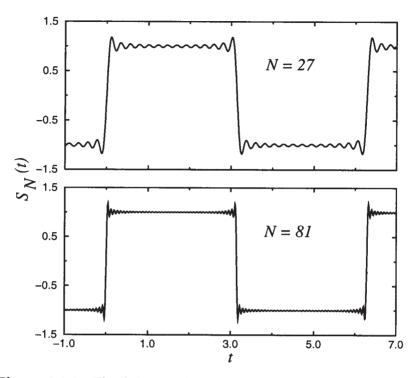


Figure 2.2.2: The finite Fourier series representation $S_N(t)$ for the function (2.2.39) for the range $-1 \le t \le 7$ for N = 27 and N = 81.

integration of (2.2.42) for N=27 and N=81. Residual discrepancies remain even for very large values of N. Indeed, even as N increases this figure changes only in that the ripples in the vicinity of the discontinuity of f(t) show a proportionally increased rate of oscillation as a function of t while their relative magnitude remains the same. As $N\to\infty$ these ripples compress into a single vertical line at the point of discontinuity. True, these oscillations occupy smaller and smaller spaces but they still remain. Thus, we can never approximate a function in the vicinity of a discontinuity by a finite Fourier series without suffering from this over- and undershooting of the series. This peculiarity of Fourier series is called the Gibbs phenomena. Of Gibbs phenomena can only be eliminated by removing the discontinuity.

¹⁰ Gibbs, J. W., 1898: Fourier's series. *Nature*, **59**, 200; Gibbs, J. W., 1899: Fourier's series. *Nature*, **59**, 606. For the historical development, see Hewitt, E. and Hewitt, R. E., 1979: The Gibbs-Wilbraham phenomenon: An episode in Fourier analysis. *Arch. Hist. Exact Sci.*, **21**, 129–160.

¹¹ For a particularly clever method for improving the convergence of

Problems

Additional Fourier series representation can be generated by differentiating or integrating known Fourier series. Work out the following two examples.

1. Given

$$\frac{\pi^2 - 2\pi x}{8} = \sum_{n=0}^{\infty} \frac{\cos[(2n+1)x]}{(2n+1)^2}, \quad 0 \le x \le \pi,$$

obtain

$$\frac{\pi^2 x - \pi x^2}{8} = \sum_{n=0}^{\infty} \frac{\sin[(2n+1)x]}{(2n+1)^3}, \qquad 0 \le x \le \pi,$$

by term-by-term integration. Could we go the other way, i.e., take the derivative of the second equation to obtain the first? Explain.

2. Given

$$\frac{\pi^2 - 3x^2}{12} = \sum_{n=1}^{\infty} (-1)^{n+1} \frac{\cos(nx)}{n^2}, \quad -\pi \le x \le \pi,$$

obtain

$$\frac{\pi^2 x - x^3}{12} = \sum_{n=1}^{\infty} (-1)^{n+1} \frac{\sin(nx)}{n^3}, \quad -\pi \le x \le \pi,$$

by term-by-term integration. Could we go the other way, i.e., take the derivative of the second equation to obtain the first? Explain.

3. (a) Show that the Fourier series for the odd function:

$$f(t) = \begin{cases} 2t + t^2, & -2 < t < 0 \\ 2t - t^2, & 0 < t < 2 \end{cases}$$

is

$$f(t) = \frac{32}{\pi^3} \sum_{n=1}^{\infty} \frac{1}{(2n-1)^3} \sin\left[\frac{(2n-1)\pi t}{2}\right].$$

a trigonometric series, see Kantorovich, L. V. and Krylov, V. I., 1964: Approximate Methods of Higher Analysis. Interscience, New York, pp. 77-88.

(b) Use Parseval's equality to show that

$$\frac{\pi^6}{960} = \sum_{n=1}^{\infty} \frac{1}{(2n-1)^6}.$$

This series converges very rapidly to $\pi^6/960$ and provides a convenient method for computing π^6 .

2.3 HALF-RANGE EXPANSIONS

In certain applications, we will find that we need a Fourier series representation for a function f(x) that applies over the interval (0, L) rather than (-L, L). Because we are completely free to define the function over the interval (-L, 0), it is simplest to have a series that consists only of sines or cosines. In this section we shall show how we can obtain these so-called half-range expansions.

Recall in Example 2.1.3 how we saw that if f(x) is an even function $[f_o(x) = 0]$, then $b_n = 0$ for all n. Similarly, if f(x) is an odd function $[f_e(x) = 0]$, then $a_0 = a_n = 0$ for all n. We now use these results to find a Fourier half-range expansion by extending the function defined over the interval (0, L) as either an even or odd function into the interval (-L, 0). If we extend f(x) as an even function, we will get a half-range cosine series; if we extend f(x) as an odd function, we obtain a half-range sine series.

It is important to remember that half-range expansions are a special case of the general Fourier series. For any f(x) we can construct either a Fourier sine or cosine series over the interval (-L, L). Both of these series will give the correct answer over the interval of (0, L). Which one we choose to use depends upon whether we wish to deal with a cosine or sine series.

• Example 2.3.1

Let us find the half-range sine expansion of

$$f(x) = 1,$$
 $0 < x < \pi.$ (2.3.1)

We begin by defining the periodic odd function

$$\tilde{f}(x) = \begin{cases} -1, & -\pi < x < 0 \\ 1, & 0 < x < \pi \end{cases}$$
 (2.3.2)

with $\tilde{f}(x+2\pi) = \tilde{f}(x)$. Because $\tilde{f}(x)$ is odd, $a_0 = a_n = 0$ and

$$b_n = \frac{2}{\pi} \int_0^{\pi} 1 \sin(nx) \, dx = -\frac{2}{n\pi} \cos(nx) \Big|_0^{\pi}$$
 (2.3.3)

$$= -\frac{2}{n\pi} \left[\cos(n\pi) - 1 \right] = -\frac{2}{n\pi} \left[(-1)^n - 1 \right]. \tag{2.3.4}$$

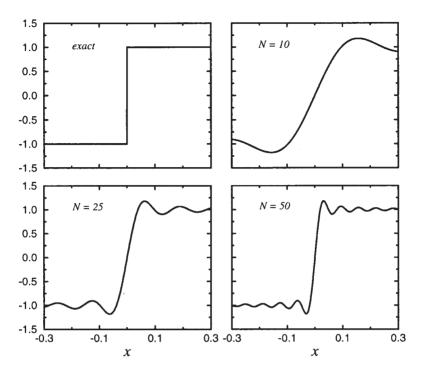


Figure 2.3.1: Partial sum of N terms in the Fourier half-range sine representation of a square wave.

The Fourier half-range sine series expansion of f(x) is therefore

$$f(x) = \frac{2}{\pi} \sum_{n=1}^{\infty} \frac{[1 - (-1)^n]}{n} \sin(nx) = \frac{4}{\pi} \sum_{m=1}^{\infty} \frac{\sin[(2m-1)x]}{2m-1}.$$
 (2.3.5)

As counterpoint, let us find the half-range cosine expansion of f(x) = 1, $0 < x < \pi$. Now, we have that $b_n = 0$,

$$a_0 = \frac{2}{\pi} \int_0^{\pi} 1 \, dx = 2 \tag{2.3.6}$$

and

$$a_n = \frac{2}{\pi} \int_0^{\pi} \cos(nx) \, dx = \frac{2}{n\pi} \sin(nx) \Big|_0^{\pi} = 0.$$
 (2.3.7)

Thus, the Fourier half-range cosine expansion equals the single term:

$$f(x) = 1,$$
 $0 < x < \pi.$ (2.3.8)

This is perfectly reasonable. To form a half-range cosine expansion we extend f(x) as an even function into the interval $(-\pi, 0)$. In this case,

we would obtain $\tilde{f}(x) = 1$ for $-\pi < x < \pi$. Finally, we note that the Fourier series of a constant is simply that constant.

In practice it is impossible to sum (2.3.5) exactly and we actually sum only the first N terms. Figure 2.3.1 illustrates f(x) when the Fourier series (2.3.5) contains N terms. As seen from the figure, the truncated series tries to achieve the infinite slope at x=0, but in the attempt, it overshoots the discontinuity by a certain amount (in this particular case, by 17.9%). This is another example of the Gibbs phenomena. Increasing the number of terms does not remove this peculiarity; it merely shifts it nearer to the discontinuity.

• Example 2.3.2: Inertial supercharging of an engine

An important aspect of designing any gasoline engine involves the motion of the fuel, air, and exhaust gas mixture through the engine. Ordinarily an engineer would consider the motion as steady flow; but in the case of a four-stroke, single-cylinder gasoline engine, the closing of the intake valve interrupts the steady flow of the gasoline-air mixture for nearly three quarters of the engine cycle. This periodic interruption sets up standing waves in the intake pipe – waves which can build up an appreciable pressure amplitude just outside the input value.

When one of the harmonics of the engine frequency equals one of the resonance frequencies of the intake pipe, then the pressure fluctuations at the valve will be large. If the intake valve closes during that portion of the cycle when the pressure is less than average, then the waves will reduce the power output. However, if the intake valve closes when the pressure is greater than atmospheric, then the waves will have a supercharging effect and will produce an increase of power. This effect is called *inertia supercharging*.

While studying this problem, Morse et al. 12 found it necessary to express the velocity of the air-gas mixture in the valve, given by

$$f(t) = \begin{cases} 0, & -\pi < \omega t < -\pi/4 \\ \pi \cos(2\omega t)/2, & -\pi/4 < \omega t < \pi/4 \\ 0, & \pi/4 < \omega t < \pi \end{cases}$$
 (2.3.9)

in terms of a Fourier expansion. The advantage of working with the Fourier series rather than the function itself lies in the ability to write the velocity as a periodic forcing function that highlights the various harmonics that might be resonant with the structure comprising the fuel line.

¹² Morse, P. M., Boden, R. H., and Schecter, H., 1938: Acoustic vibrations and internal combustion engine performance. I. Standing waves in the intake pipe system. *J. Appl. Phys.*, 9, 16–23.

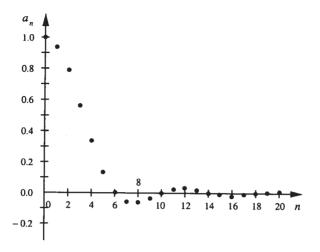


Figure 2.3.2: The spectral coefficients of the Fourier cosine series of the function (2.3.9).

Clearly f(t) is an even function and its Fourier representation will be a cosine series. In this problem $\tau = -\pi/\omega$ and $L = \pi/\omega$. Therefore,

$$a_0 = \frac{2\omega}{\pi} \int_{-\pi/4\omega}^{\pi/4\omega} \frac{\pi}{2} \cos(2\omega t) dt = \frac{1}{2} \sin(2\omega t) \Big|_{-\pi/4\omega}^{\pi/4\omega} = 1 \qquad (2.3.10)$$

and

$$a_{n} = \frac{2\omega}{\pi} \int_{-\pi/4\omega}^{\pi/4\omega} \frac{\pi}{2} \cos(2\omega t) \cos\left(\frac{n\pi t}{\pi/\omega}\right) dt$$

$$= \frac{\omega}{2} \int_{-\pi/4\omega}^{\pi/4\omega} \left\{ \cos[(n+2)\omega t] + \cos[(n-2)\omega t] \right\} dt$$

$$= \begin{cases} \frac{\sin[(n+2)\omega t]}{2(n+2)} + \frac{\sin[(n-2)\omega t]}{2(n-2)} \Big|_{-\pi/4\omega}^{\pi/4\omega}, & n \neq 2 \\ \frac{\omega t}{2} + \frac{\sin(4\omega t)}{4} \Big|_{-\pi/4\omega}^{\pi/4\omega}, & n = 2 \end{cases}$$
(2.3.11)

$$= \begin{cases} -\frac{4}{n^2 - 4} \cos\left(\frac{n\pi}{4}\right), & n \neq 2\\ \frac{\pi}{4}, & n = 2. \end{cases}$$
 (2.3.14)

Because these Fourier coefficients become small rapidly (see Figure 2.3.2), Morse et al. showed that there are only about three resonances where the acoustic properties of the intake pipe can enhance engine performance. These peaks occur when q=30c/NL=3,4, or 5, where c is the velocity of sound in the air-gas mixture, L is the effective length

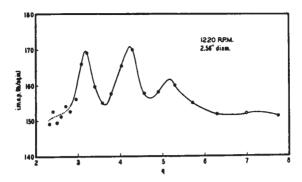


Figure 2.3.3: Experimental verification of the resonance of the n=3,4, and 5 harmonics of the Fourier representation (2.3.14) of the flow of an air-gas mixture with the intake pipe system. The parameter q is defined in the text. (From Morse, P., Boden, R. H., and Schecter, H., 1938: Acoustic vibrations and internal combustion engine performance. J. Appl. Phys., 9, 17 with permission.)

of the intake pipe, and N is the engine speed in rpm. See Figure 2.3.3. Subsequent experiments¹³ verified these results.

Such analyses are valuable to automotive engineers. Engineers are always seeking ways to optimize a system with little or no additional cost. Our analysis shows that by tuning the length of the intake pipe so that it falls on one of the resonance peaks, we could obtain higher performance from the engine with little or no extra work. Of course, the problem is that no car always performs at some optimal condition.

Problems

Find the Fourier cosine and sine series for the following functions:

1.
$$f(t) = t, \qquad 0 < t < \pi$$

2.
$$f(t) = \pi - t, \quad 0 < t < \pi$$

3.
$$f(t) = \begin{cases} t, & 0 \le t \le \frac{1}{2} \\ 1 - t, & \frac{1}{2} \le t \le 1 \end{cases}$$

¹³ Boden, R. H. and Schecter, H., 1944: Dynamics of the inlet system of a four-stroke engine. NACA Tech. Note 935.

$$f(t) = \pi^2 - t^2, \qquad 0 < t < \pi$$

$$f(t) = \begin{cases} t, & 0 \le t \le 1\\ 1, & 1 \le t < 2 \end{cases}$$

$$f(t) = \begin{cases} 0, & 0 < t < \frac{a}{3} \\ t - \frac{a}{3}, & \frac{a}{3} < t < \frac{2a}{3} \\ \frac{a}{3}, & \frac{2a}{3} < t < a \end{cases}$$

$$f(t) = \begin{cases} \frac{1}{2}, & 0 < t < \frac{a}{2} \\ 1, & \frac{a}{2} < t < a \end{cases}$$

$$f(t) = \begin{cases} \frac{2t}{a}, & 0 < t < \frac{a}{2} \\ \frac{3a - 2t}{2a}, & \frac{a}{2} < t < a \end{cases}$$

$$f(t) = \begin{cases} t, & 0 < t < \frac{a}{2} \\ \frac{a}{2}, & \frac{a}{2} < t < a \end{cases}$$

$$f(t) = \frac{a-t}{a}, \qquad 0 < t < a$$

$$f(t) = \begin{cases} 0, & 0 < t < \frac{a}{4} \\ 1, & \frac{a}{4} < t < \frac{3a}{4} \\ 0, & \frac{3a}{4} < t < a \end{cases}$$

$$f(t) = t(a-t), \qquad 0 < t < a$$

$$f(t) = e^{kt}, \qquad 0 < t < a$$

14.

$$f(t) = \begin{cases} 0, & 0 < t < \frac{a}{2} \\ 1, & \frac{a}{2} < t < a \end{cases}$$

15. The function

$$f(t) = 1 - (1+a)\frac{t}{\pi} + (a-1)\frac{t^2}{\pi^2} + (a+1)\frac{t^3}{\pi^3} - a\frac{t^4}{\pi^4}, \quad 0 < t < \pi$$

is a curve fit to the observed pressure trace of an explosion wave in the atmosphere. Because the observed transmission of atmospheric waves depends on the five-fourths power of the frequency, Reed¹⁴ had to reexpress this curve fit as a Fourier sine series before he could use the transmission law. He found that

$$f(t) = \frac{1}{\pi} \sum_{n=1}^{\infty} \frac{1}{n} \left[1 - \frac{3(a-1)}{2\pi^2 n^2} \right] \sin(2nt)$$

$$+ \frac{1}{\pi} \sum_{n=1}^{\infty} \frac{2}{2n-1} \left[1 + \frac{2(a-1)}{\pi^2 (2n-1)^2} - \frac{48a}{\pi^4 (2n-1)^4} \right] \sin[(2n-1)t].$$

Confirm his result.

2.4 FOURIER SERIES WITH PHASE ANGLES

Sometimes it is desirable to rewrite a general Fourier series as a purely cosine or purely sine series with a phase angle. Engineers often like to speak of some quantity leading or lagging another quantity. Reexpressing a Fourier series in terms of amplitude and phase provides a convenient method for determining these phase relationships.

Suppose, for example, that we have a function f(t) of period 2L, given in the interval [-L, L], whose Fourier series expansion is

$$f(t) = \frac{a_0}{2} + \sum_{n=1}^{\infty} a_n \cos\left(\frac{n\pi t}{L}\right) + b_n \sin\left(\frac{n\pi t}{L}\right). \tag{2.4.1}$$

We wish to replace (2.4.1) by the series:

$$f(t) = \frac{a_0}{2} + \sum_{n=1}^{\infty} B_n \sin\left(\frac{n\pi t}{L} + \varphi_n\right).$$
 (2.4.2)

¹⁴ From Reed, J. W., 1977: Atmospheric attenuation of explosion waves. J. Acoust. Soc. Am., 61, 39-47 with permission.

To do this we note that

$$B_n \sin\left(\frac{n\pi t}{L} + \varphi_n\right) = a_n \cos\left(\frac{n\pi t}{L}\right) + b_n \sin\left(\frac{n\pi t}{L}\right)$$

$$= B_n \sin\left(\frac{n\pi t}{L}\right) \cos(\varphi_n) + B_n \sin(\varphi_n) \cos\left(\frac{n\pi t}{L}\right).$$
(2.4.4)

We equate coefficients of $\sin(n\pi t/L)$ and $\cos(n\pi t/L)$ on both sides and obtain

$$a_n = B_n \sin(\varphi_n)$$
 and $b_n = B_n \cos(\varphi_n)$. (2.4.5)

Hence, upon squaring and adding,

$$B_n = \sqrt{a_n^2 + b_n^2}, (2.4.6)$$

while taking the ratio gives

$$\varphi_n = \tan^{-1}(a_n/b_n). \tag{2.4.7}$$

Similarly we could rewrite (2.4.1) as

$$f(t) = \frac{a_0}{2} + \sum_{n=1}^{\infty} A_n \cos\left(\frac{n\pi t}{L} + \varphi_n\right), \qquad (2.4.8)$$

where

$$A_n = \sqrt{a_n^2 + b_n^2}$$
 and $\varphi_n = \tan^{-1}(-b_n/a_n)$ (2.4.9)

and

$$a_n = A_n \cos(\varphi_n)$$
 and $b_n = -A_n \sin(\varphi_n)$. (2.4.10)

In both cases, we must be careful in computing φ_n because there are two possible values of φ_n which satisfy (2.4.7) or (2.4.9). These φ_n 's must give the correct a_n and b_n using either (2.4.5) or (2.4.10).

• Example 2.4.1

The Fourier series for $f(t) = e^t$ over the interval -L < t < L is

$$f(t) = \frac{\sinh(aL)}{aL} + 2\sinh(aL) \sum_{n=1}^{\infty} \frac{aL(-1)^n}{a^2L^2 + n^2\pi^2} \cos\left(\frac{n\pi t}{L}\right) - 2\sinh(aL) \sum_{n=1}^{\infty} \frac{n\pi(-1)^n}{a^2L^2 + n^2\pi^2} \sin\left(\frac{n\pi t}{L}\right). \quad (2.4.11)$$

Let us rewrite (2.4.11) as a Fourier series with a phase angle. Regardless of whether we want the new series to contain $\cos(n\pi t/L + \varphi_n)$ or $\sin(n\pi t/L + \varphi_n)$, the amplitude A_n or B_n is the same in both series:

$$A_n = B_n = \sqrt{a_n^2 + b_n^2} = \frac{2\sinh(aL)}{\sqrt{a^2L^2 + n^2\pi^2}}.$$
 (2.4.12)

If we want our Fourier series to read

$$f(t) = \frac{\sinh(aL)}{aL} + 2\sinh(aL) \sum_{n=1}^{\infty} \frac{\cos(n\pi t/L + \varphi_n)}{\sqrt{a^2L^2 + n^2\pi^2}},$$
 (2.4.13)

then

$$\varphi_n = \tan^{-1}\left(-\frac{b_n}{a_n}\right) = \tan^{-1}\left(\frac{n\pi}{aL}\right),$$
(2.4.14)

where φ_n lies in the first quadrant if n is even and in the third quadrant if n is odd. This ensures that the sign from the $(-1)^n$ is correct.

On the other hand, if we prefer

$$f(t) = \frac{\sinh(aL)}{aL} + 2\sinh(aL) \sum_{n=1}^{\infty} \frac{\sin(n\pi t/L + \varphi_n)}{\sqrt{a^2L^2 + n^2\pi^2}},$$
 (2.4.15)

then

$$\varphi_n = \tan^{-1}\left(\frac{a_n}{b_n}\right) = -\tan^{-1}\left(\frac{aL}{n\pi}\right),$$
(2.4.16)

where φ_n lies in the fourth quadrant if n is odd and in the second quadrant if n is even.

Problems

Write the following Fourier series in both the cosine and sine phase angle form:

1.

$$f(t) = \frac{1}{2} + \frac{2}{\pi} \sum_{n=1}^{\infty} \frac{\sin[(2n-1)\pi t]}{2n-1}$$

2.

$$f(t) = \frac{3}{2} + \frac{2}{\pi} \sum_{n=1}^{\infty} \frac{(-1)^n}{2n-1} \cos\left[\frac{(2n-1)\pi t}{2}\right]$$

3.

$$f(t) = -2\sum_{n=1}^{\infty} \frac{(-1)^n}{n} \sin(nt)$$

4.

$$f(t) = \frac{\pi}{2} - \frac{4}{\pi} \sum_{n=1}^{\infty} \frac{\cos[(2n-1)t]}{(2n-1)^2}$$

2.5 COMPLEX FOURIER SERIES

So far in our discussion, we have expressed Fourier series in terms of sines and cosines. We are now ready to reexpress a Fourier series as a series of complex exponentials. There are two reasons for this. First, in certain engineering and scientific applications of Fourier series, the expansion of a function in terms of complex exponentials results in coefficients of considerable simplicity and clarity. Secondly, these complex Fourier series point the way to the development of the Fourier transform in the next chapter.

We begin by introducing the variable

$$\omega_n = \frac{n\pi}{L},\tag{2.5.1}$$

where $n = 0, \pm 1, \pm 2, \ldots$ Using Euler's formula we can replace the sine and cosine in the Fourier series by exponentials and find that

$$f(t) = \frac{a_0}{2} + \sum_{n=1}^{\infty} \frac{a_n}{2} \left(e^{i\omega_n t} + e^{-i\omega_n t} \right) + \frac{b_n}{2i} \left(e^{i\omega_n t} - e^{-i\omega_n t} \right)$$
 (2.5.2)

$$= \frac{a_0}{2} + \sum_{n=1}^{\infty} \left(\frac{a_n}{2} - \frac{b_n i}{2} \right) e^{i\omega_n t} + \left(\frac{a_n}{2} + \frac{b_n i}{2} \right) e^{-i\omega_n t}. \quad (2.5.3)$$

If we define c_n as

$$c_n = \frac{1}{2}(a_n - ib_n),$$
 (2.5.4)

then

$$c_n = \frac{1}{2}(a_n - ib_n) = \frac{1}{2L} \int_{\tau}^{\tau + 2L} f(t) [\cos(\omega_n t) - i\sin(\omega_n t)] dt \qquad (2.5.5)$$

$$= \frac{1}{2L} \int_{\tau}^{\tau + 2L} f(t)e^{-i\omega_n t} dt.$$
 (2.5.6)

Similarly, the complex conjugate of c_n , c_n^* , equals

$$c_n^* = \frac{1}{2}(a_n + ib_n) = \frac{1}{2L} \int_{\tau}^{\tau + 2L} f(t)e^{i\omega_n t}dt.$$
 (2.5.7)

To simplify (2.5.3) we note that

$$\omega_{-n} = \frac{(-n)\pi}{L} = -\frac{n\pi}{L} = -\omega_n, \tag{2.5.8}$$

which yields the result that

$$c_{-n} = \frac{1}{2L} \int_{\tau}^{\tau+2L} f(t)e^{-i\omega_{-n}t}dt = \frac{1}{2L} \int_{\tau}^{\tau+2L} f(t)e^{i\omega_{n}t}dt = c_{n}^{*} \quad (2.5.9)$$

so that we can write (2.5.3) as

$$f(t) = \frac{a_0}{2} + \sum_{n=1}^{\infty} c_n e^{i\omega_n t} + c_n^* e^{-i\omega_n t} = \frac{a_0}{2} + \sum_{n=1}^{\infty} c_n e^{i\omega_n t} + c_{-n} e^{-i\omega_n t}.$$
(2.5.10)

Letting n = -m in the second summation on the right side of (2.5.10),

$$\sum_{n=1}^{\infty} c_{-n} e^{-i\omega_n t} = \sum_{m=-1}^{-\infty} c_m e^{-i\omega_{-m} t} = \sum_{m=-\infty}^{-1} c_m e^{i\omega_m t} = \sum_{n=-\infty}^{-1} c_n e^{i\omega_n t},$$
(2.5.11)

where we have introduced m = n into the last summation in (2.5.11). Therefore,

$$f(t) = \frac{a_0}{2} + \sum_{n=1}^{\infty} c_n e^{i\omega_n t} + \sum_{n=-\infty}^{-1} c_n e^{i\omega_n t}.$$
 (2.5.12)

On the other hand,

$$\frac{a_0}{2} = \frac{1}{2L} \int_{\tau}^{\tau + 2L} f(t) dt = c_0 = c_0 e^{i\omega_0 t}, \qquad (2.5.13)$$

because $\omega_0 = 0\pi/L = 0$. Thus, our final result is

$$f(t) = \sum_{n=-\infty}^{\infty} c_n e^{i\omega_n t},$$
 (2.5.14)

where

$$c_n = \frac{1}{2L} \int_{\tau}^{\tau + 2L} f(t)e^{-i\omega_n t} dt$$
 (2.5.15)

and $n = 0, \pm 1, \pm 2, \ldots$ Note that even though c_n is generally complex, the summation (2.5.14) always gives a real-valued function f(t).

Just as we can represent the function f(t) graphically by a plot of t against f(t), we can plot c_n as a function of n, commonly called the frequency spectrum. Because c_n is generally complex, it is necessary to make two plots. Typically the plotted quantities are the amplitude spectra $|c_n|$ and the phase spectra φ_n , where φ_n is the phase of c_n . However, we could just as well plot the real and imaginary parts of c_n . Because n is an integer, these plots consist merely of a series of vertical lines representing the ordinates of the quantity $|c_n|$ or φ_n for each n. For this reason we refer to these plots as the line spectra.

Because $2c_n = a_n - ib_n$, the c_n 's for an even function will be purely real; the c_n 's for an odd function are purely imaginary. It is important to note that we lose the advantage of even and odd functions in the sense that we cannot just integrate over the interval 0 to L and then double the result. In the present case we have a line integral of a complex function along the real axis.

• Example 2.5.1

Let us find the complex Fourier series for

$$f(t) = \begin{cases} 1, & 0 < t < \pi \\ -1, & -\pi < t < 0, \end{cases}$$
 (2.5.16)

which has the periodicity $f(t + 2\pi) = f(t)$.

With $L = \pi$ and $\tau = -\pi$, $\omega_n = n\pi/L = n$. Therefore,

$$c_n = \frac{1}{2\pi} \int_{-\pi}^{0} (-1)e^{-int} dt + \frac{1}{2\pi} \int_{0}^{\pi} (1)e^{-int} dt \qquad (2.5.17)$$

$$= \frac{1}{2n\pi i} e^{-int} \Big|_{-\pi}^{0} - \frac{1}{2n\pi i} e^{-int} \Big|_{0}^{\pi}$$
 (2.5.18)

$$= -\frac{i}{2n\pi} \left(1 - e^{n\pi i} \right) + \frac{i}{2n\pi} \left(e^{-n\pi i} - 1 \right), \qquad (2.5.19)$$

if $n \neq 0$. Because $e^{n\pi i} = \cos(n\pi) + i\sin(n\pi) = (-1)^n$ and $e^{-n\pi i} = \cos(-n\pi) + i\sin(-n\pi) = (-1)^n$, then

$$c_n = -\frac{i}{n\pi} [1 - (-1)^n] = \begin{cases} 0, & n \text{ even} \\ -\frac{2i}{n\pi}, & n \text{ odd} \end{cases}$$
 (2.5.20)

with

$$f(t) = \sum_{n = -\infty}^{\infty} c_n e^{int}.$$
 (2.5.21)

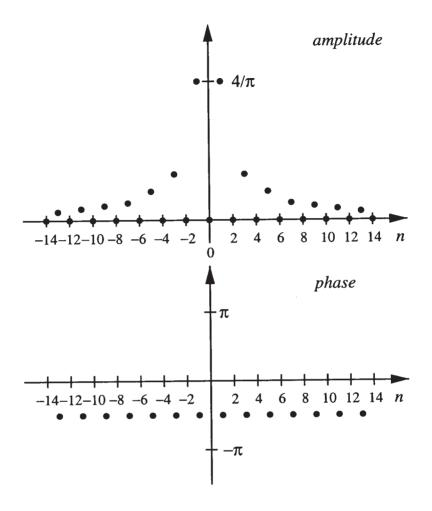


Figure 2.5.1: Amplitude and phase spectra for the function (2.5.16).

In this particular problem we must treat the case n=0 specially because (2.5.18) is undefined for n=0. In that case,

$$c_0 = \frac{1}{2\pi} \int_{-\pi}^{0} (-1) dt + \frac{1}{2\pi} \int_{0}^{\pi} (1) dt = \frac{1}{2\pi} (-t) \Big|_{-\pi}^{0} + \frac{1}{2\pi} (t) \Big|_{0}^{\pi} = 0.$$
(2.5.22)

Because $c_0 = 0$, we can write the expansion:

$$f(t) = -\frac{2i}{\pi} \sum_{m=-\infty}^{\infty} \frac{e^{(2m-1)it}}{2m-1},$$
 (2.5.23)

because we can write all odd integers as 2m-1, where $m=0,\pm 1,\pm 2$,

 $\pm 3, \ldots$ In Figure 2.5.1 we present the amplitude and phase spectra for the function (2.5.16).

Problems

Find the complex Fourier series for the following functions:

1.
$$f(t) = |t|, -\pi < t < \pi$$

2.
$$f(t) = e^t$$
, $0 < t < 2$

3.
$$f(t) = t$$
, $0 < t < 2$

4.
$$f(t) = t^2$$
, $-\pi \le t \le \pi$

5.
$$f(t) = \begin{cases} 0, & -\pi/2 < t < 0 \\ 1, & 0 < t < \pi/2 \end{cases}$$

6.
$$f(t) = t$$
, $-1 < t < 1$

2.6 THE USE OF FOURIER SERIES IN THE SOLUTION OF ORDINARY DIFFERENTIAL EQUATIONS

An important application of Fourier series is the solution of ordinary differential equations. Structural engineers especially use this technique because the occupants of buildings and bridges often subject these structures to forcings that are periodic in nature.¹⁵

• Example 2.6.1

Let us find the general solution to the ordinary differential equation

$$y'' + 9y = f(t), (2.6.1)$$

where the forcing is

$$f(t) = |t|, \quad -\pi \le t \le \pi, \quad f(t + 2\pi) = f(t).$$
 (2.6.2)

This equation represents an oscillator forced by a driver whose displacement is the saw-tooth function.

We begin by replacing the function f(t) by its Fourier series representation because the forcing function is periodic. The advantage of expressing f(t) as a Fourier series is its validity for any time t. The alternative would have been to construct a solution over each interval $n\pi < t < (n+1)\pi$ and then piece together the final solution assuming that the solution and its first derivative is continuous at each junction

¹⁵ Timoshenko, S. P., 1943: Theory of suspension bridges. Part II. J. Franklin Inst., 235, 327-349; Inglis, C. E., 1934: A Mathematical Treatise on Vibrations in Railway Bridges, Cambridge University Press, Cambridge.

 $t = n\pi$. Because the function is an even function, all of the sine terms vanish and the Fourier series is

$$|t| = \frac{\pi}{2} - \frac{4}{\pi} \sum_{n=1}^{\infty} \frac{\cos[(2n-1)t]}{(2n-1)^2}.$$
 (2.6.3)

Next, we note that the general solution consists of the complementary solution, which equals

$$y_H(t) = A\cos(3t) + B\sin(3t),$$
 (2.6.4)

and the particular solution $y_p(t)$ which satisfies the differential equation

$$y_p'' + 9y_p = \frac{\pi}{2} - \frac{4}{\pi} \sum_{n=1}^{\infty} \frac{\cos[(2n-1)t]}{(2n-1)^2}.$$
 (2.6.5)

To determine this particular solution, we write (2.6.5) as

$$y_p'' + 9y_p = \frac{\pi}{2} - \frac{4}{\pi}\cos(t) - \frac{4}{9\pi}\cos(3t) - \frac{4}{25\pi}\cos(5t) - \cdots$$
 (2.6.6)

By the method of undetermined coefficients, we would have guessed the particular solution:

$$y_p(t) = \frac{a_0}{2} + a_1 \cos(t) + b_1 \sin(t) + a_2 \cos(3t) + b_2 \sin(3t) + \cdots$$
 (2.6.7)

or

$$y_p(t) = \frac{1}{2}a_0 + \sum_{n=1}^{\infty} a_n \cos[(2n-1)t] + b_n \sin[(2n-1)t].$$
 (2.6.8)

Because

$$y_p''(t) = \sum_{n=1}^{\infty} -(2n-1)^2 \{a_n \cos[(2n-1)t] + b_n \sin[(2n-1)t]\}, \quad (2.6.9)$$

$$\sum_{n=1}^{\infty} -(2n-1)^2 \{ a_n \cos[(2n-1)t] + b_n \sin[(2n-1)t] \}$$

$$+ \frac{9}{2} a_0 + 9 \sum_{n=1}^{\infty} a_n \cos[(2n-1)t] + b_n \sin[(2n-1)t]$$

$$= \frac{\pi}{2} - \frac{4}{\pi} \sum_{n=1}^{\infty} \frac{\cos[(2n-1)t]}{(2n-1)^2}$$
(2.6.10)

or

$$\frac{9}{2}a_0 - \frac{\pi}{2} + \sum_{n=1}^{\infty} \left\{ [9 - (2n-1)^2]a_n + \frac{4}{\pi(2n-1)^2} \right\} \cos[(2n-1)t] + \sum_{n=1}^{\infty} [9 - (2n-1)^2]b_n \sin[(2n-1)t] = 0.$$
 (2.6.11)

Because (2.6.11) must hold true for any time, each harmonic must vanish separately:

$$a_0 = \frac{\pi}{9}, \qquad a_n = -\frac{4}{\pi (2n-1)^2 [9 - (2n-1)^2]}$$
 (2.6.12)

and $b_n = 0$. All of the a_n 's are finite except for n = 2, where a_2 becomes undefined. The coefficient a_2 is undefined because the harmonic $\cos(3t)$ in the forcing function is resonating with the natural mode of the system.

Let us review our analysis to date. We found that each harmonic in the forcing function yields a corresponding harmonic in the particular solution (2.6.8). The only difficulty arises with the harmonic n=2. Although our particular solution is not correct because it contains $\cos(3t)$, we suspect that if we remove that term then the remaining harmonic solutions are correct. The problem is linear, and difficulties with one harmonic term should not affect other harmonics. But how shall we deal with the $\cos(3t)$ term in the forcing function? Let us denote the particular solution for that harmonic by Y(t) and modify our particular solution as follows:

$$y_p(t) = \frac{1}{2}a_0 + a_1\cos(t) + Y(t) + a_3\cos(5t) + \cdots$$
 (2.6.13)

Substituting this solution into the differential equation and simplifying, everything cancels except

$$Y'' + 9Y = -\frac{4}{9\pi}\cos(3t). \tag{2.6.14}$$

The solution of this equation by the method of undetermined coefficients is

$$Y(t) = -\frac{2}{27\pi}t\sin(3t). \tag{2.6.15}$$

This term, called a secular term, is the most important one in the solution. While the other terms merely represent simple oscillatory motion, the term $t \sin(3t)$ grows linearly with time and eventually becomes the dominant term in the series. Consequently, the general solution equals the complementary plus the particular solution:

$$y(t) = A\cos(3t) + B\sin(3t) + \frac{\pi}{18} - \frac{2}{27\pi}t\sin(3t) - \frac{4}{\pi}\sum_{\substack{n=1\\n\neq 2}}^{\infty} \frac{\cos[(2n-1)t]}{(2n-1)^2[9-(2n-1)^2]}.$$
 (2.6.16)

• Example 2.6.2

Let us redo the previous problem only using complex Fourier series. That is, let us find the general solution to the ordinary differential equation

$$y'' + 9y = \frac{\pi}{2} - \frac{2}{\pi} \sum_{n = -\infty}^{\infty} \frac{e^{i(2n-1)t}}{(2n-1)^2}.$$
 (2.6.17)

From the method of undetermined coefficients we guess the particular solution for (2.6.17) to be

$$y_p(t) = c_0 + \sum_{n=-\infty}^{\infty} c_n e^{i(2n-1)t}.$$
 (2.6.18)

Then

$$y_p''(t) = \sum_{n=-\infty}^{\infty} -(2n-1)^2 c_n e^{i(2n-1)t}.$$
 (2.6.19)

Substituting (2.6.18) and (2.6.19) into (2.6.17),

$$9c_0 + \sum_{n=-\infty}^{\infty} \left[9 - (2n-1)^2\right] c_n e^{i(2n-1)t} = \frac{\pi}{2} - \frac{2}{\pi} \sum_{n=-\infty}^{\infty} \frac{e^{i(2n-1)t}}{(2n-1)^2}. \quad (2.6.20)$$

Because (2.6.20) must be true for any t,

$$c_0 = \frac{\pi}{18}$$
 and $c_n = \frac{2}{\pi (2n-1)^2 [(2n-1)^2 - 9]}$. (2.6.21)

Therefore,

$$y_p(t) = \frac{\pi}{18} + \frac{2}{\pi} \sum_{n=-\infty}^{\infty} \frac{e^{i(2n-1)t}}{(2n-1)^2[(2n-1)^2 - 9]} e^{i(2n-1)t}.$$
 (2.6.22)

However, there is a problem when n = -1 and n = 2. Therefore, we modify (2.6.22) to read

$$y_p(t) = \frac{\pi}{18} + c_2 t e^{3it} + c_{-1} t e^{-3it} + \frac{2}{\pi} \sum_{\substack{n = -\infty \\ n \neq -1, 2}}^{\infty} \frac{e^{i(2n-1)t}}{(2n-1)^2 [(2n-1)^2 - 9]} e^{i(2n-1)t}.$$
 (2.6.23)

Substituting (2.6.23) into (2.6.17) and simplifying,

$$c_2 = -\frac{1}{27\pi i}$$
 and $c_{-1} = -\frac{1}{27\pi i}$. (2.6.24)

The general solution is then

$$y_p(t) = Ae^{3it} + Be^{-3it} + \frac{\pi}{18} - \frac{te^{3it}}{27\pi i} + \frac{te^{-3it}}{27\pi i} + \frac{1}{27\pi i}$$

The first two terms on the right side of (2.6.25) represent the complementary solution. Although (2.6.25) is equivalent to (2.6.16), we have all of the advantages of dealing with exponentials rather than sines and cosines. These advantages include ease of differentiation and integration, and writing the series in terms of amplitude and phase.

• Example 2.6.3: Temperature within a spinning satellite

In the design of artificial satellites, it is important to determine the temperature distribution on the spacecraft's surface. An interesting special case is the temperature fluctuation in the skin due to the spinning of the vehicle. If the craft is thin-walled so that there is no radial dependence, Hrycak¹⁶ showed that he could approximate the nondimensional temperature field at the equator of the rotating satellite by

$$\frac{d^2T}{d\eta^2} + b\frac{dT}{d\eta} - c\left(T - \frac{3}{4}\right) = -\frac{\pi c}{4} \frac{F(\eta) + \beta/4}{1 + \pi\beta/4},\tag{2.6.26}$$

where

$$b = 4\pi^2 r^2 f/a, \qquad c = \frac{16\pi S}{\gamma T_{\infty}} \left(1 + \frac{\pi \beta}{4} \right),$$
 (2.6.27)

$$F(\eta) = \begin{cases} \cos(2\pi\eta), & 0 < \eta < \frac{1}{4} \\ 0, & \frac{1}{4} < \eta < \frac{3}{4} \\ \cos(2\pi\eta), & \frac{3}{4} < \eta < 1, \end{cases}$$
 (2.6.28)

$$T_{\infty} = \left(\frac{S}{\pi\sigma\epsilon}\right)^{1/4} \left(\frac{1+\pi\beta/4}{1+\beta}\right)^{1/4}, \qquad (2.6.29)$$

a is the thermal diffusivity of the shell, f is the rate of spin, r is the radius of the spacecraft, S is the net direct solar heating, β is the ratio of the emissivity of the interior shell to the emissivity of the exterior surface, ϵ is the overall emissivity of the exterior surface, γ is the satellite's skin conductance, and σ is the Stefan-Boltzmann constant. The independent variable η is the longitude along the equator with the effect of rotation

¹⁶ Hrycak, P., 1963: Temperature distribution in a spinning spherical space vehicle. AIAA J., 1, 96-99.

subtracted out $(2\pi\eta = \varphi - 2\pi ft)$. The reference temperature T_{∞} equals the temperature that the spacecraft would have if it spun with infinite angular speed so that the solar heating would be uniform around the craft. We have nondimensionalized the temperature with respect to T_{∞} .

We begin our analysis by introducing the new variables

$$y = T - \frac{3}{4} - \frac{\pi \beta}{16 + 4\pi \beta}, \quad \nu_0 = \frac{2\pi^2 r^2 f}{a\rho_0}, \quad A_0 = -\frac{\pi \rho^2}{4 + \pi \beta}$$
 (2.6.30)

and $\rho_0^2 = c$ so that

$$\frac{d^2y}{dn^2} + 2\rho_0\nu_0\frac{dy}{dn} - \rho_0^2y = A_0F(\eta). \tag{2.6.31}$$

Next, we expand $F(\eta)$ as a Fourier series because it is a periodic function of period 1. Because it is an even function,

$$f(\eta) = \frac{1}{2}a_0 + \sum_{n=1}^{\infty} a_n \cos(2n\pi\eta), \qquad (2.6.32)$$

where

$$a_0 = \frac{1}{1/2} \int_0^{1/4} \cos(2\pi x) \, dx + \frac{1}{1/2} \int_{3/4}^1 \cos(2\pi x) \, dx = \frac{2}{\pi}, \quad (2.6.33)$$

$$a_1 = \frac{1}{1/2} \int_0^{1/4} \cos^2(2\pi x) \, dx + \frac{1}{1/2} \int_{3/4}^1 \cos^2(2\pi x) \, dx = \frac{1}{2} \quad (2.6.34)$$

and

$$a_n = \frac{1}{1/2} \int_0^{1/4} \cos(2\pi x) \cos(2n\pi x) dx + \frac{1}{1/2} \int_{3/4}^1 \cos(2\pi x) \cos(2n\pi x) dx$$
(2.6.35)

$$= -\frac{2(-1)^n}{\pi(n^2 - 1)}\cos\left(\frac{n\pi}{2}\right),\tag{2.6.36}$$

if $n \geq 2$. Therefore,

$$f(\eta) = \frac{1}{\pi} + \frac{1}{2}\cos(2\pi\eta) - \frac{2}{\pi}\sum_{n=1}^{\infty} \frac{(-1)^n}{4n^2 - 1}\cos(4n\pi\eta).$$
 (2.6.37)

From the method of undetermined coefficients, the particular solution is

$$y_p(\eta) = \frac{1}{2}a_0 + a_1\cos(2\pi\eta) + b_1\sin(2\pi\eta) + \sum_{n=1}^{\infty} a_{2n}\cos(4n\pi\eta) + b_{2n}\sin(4n\pi\eta), \qquad (2.6.38)$$

which yields

$$y_p'(\eta) = -2\pi a_1 \sin(2\pi\eta) + 2\pi b_1 \cos(2\pi\eta) + \sum_{n=1}^{\infty} [-4n\pi a_{2n} \sin(4n\pi\eta) + 4n\pi b_{2n} \cos(4n\pi\eta)]$$
 (2.6.39)

and

$$y_p''(\eta) = -4\pi^2 a_1 \cos(2\pi\eta) - 4\pi^2 b_1 \sin(2\pi\eta)$$

$$+ \sum_{n=1}^{\infty} [-16n^2\pi^2 a_{2n} \cos(4n\pi\eta) - 16n^2\pi^2 b_{2n} \sin(4n\pi\eta)]. \quad (2.6.40)$$

Substituting into (2.6.31),

$$-\frac{1}{2}\rho_0^2 a_0 - \frac{A_0}{\pi} + \left(-4\pi^2 a_1 + 4\pi\rho_0\nu_0 b_1 - \rho_0^2 a_1 - \frac{A_0}{2}\right)\cos(2\pi\eta)$$

$$+ \left(-4\pi^2 b_1 - 4\pi\rho_0\nu_0 a_1 - \rho_0^2 b_1\right)\sin(2\pi\eta)$$

$$+ \sum_{n=1}^{\infty} \left[-16n^2\pi^2 a_{2n} + 8n\pi\rho_0\nu_0 b_{2n} - \rho_0^2 a_{2n} + \frac{2A_0(-1)^n}{\pi(4n^2 - 1)}\right]\cos(4n\pi\eta)$$

$$+ \sum_{n=1}^{\infty} \left(-16n^2\pi^2 b_{2n} - 8n\pi\rho_0\nu_0 a_{2n} - \rho_0^2 b_{2n}\right)\sin(4n\pi\eta) = 0. \quad (2.6.41)$$

In order to satisfy (2.6.41) for any η , we set

$$a_0 = -\frac{2A_0}{\pi \rho_0^2},\tag{2.6.42}$$

$$-(4\pi^2 + \rho_0^2)a_1 + 4\pi\rho_0\nu_0b_1 = \frac{A_0}{2},$$
 (2.6.43)

$$4\pi\rho_0\nu_0a_1 + (4\pi^2 + \rho_0^2)b_1 = 0, (2.6.44)$$

$$(16n^2\pi^2 + \rho_0^2)a_{2n} - 8n\pi\rho_0\nu_0b_{2n} = \frac{2A_0(-1)^n}{\pi(4n^2 - 1)}$$
 (2.6.45)

and

$$8n\pi\rho_0\nu_0a_{2n} + (16n^2\pi^2 + \rho_0^2)b_{2n} = 0 {(2.6.46)}$$

or

$$[16\pi^2\rho_0^2\nu_0^2 + (4\pi^2 + \rho_0^2)^2]a_1 = -\frac{(4\pi^2 + \rho_0^2)A_0}{2},$$
 (2.6.47)

$$[16\pi^2\rho_0^2\nu_0^2 + (4\pi^2 + \rho_0^2)^2]b_1 = 2\pi\rho_0\nu_0 A_0, \qquad (2.6.48)$$

$$[64n^2\pi^2\rho_0^2\nu_0^2 + (16n^2\pi^2 + \rho_0^2)^2]a_{2n} = \frac{2A_0(-1)^n(16n^2\pi^2 + \rho_0^2)}{\pi(4n^2 - 1)} (2.6.49)$$

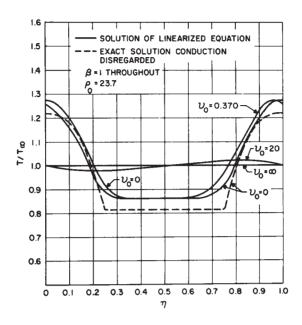


Figure 2.6.1: Temperature distribution along the equator of a spinning spherical satellite. (From Hrycak, P., 1963: Temperature distribution in a spinning spherical space vehicle. AIAA J., 1, 97. ©1963 AIAA, reprinted with permission.)

and

$$[64n^2\pi^2\rho_0^2\nu_0^2 + (16n^2\pi^2 + \rho_0^2)^2]b_{2n} = -\frac{16(-1)^n\rho_0\nu_0nA_0}{4n^2 - 1}.$$
 (2.6.50)

Substituting for a_0 , a_1 , b_1 , a_{2n} , and b_{2n} , the particular solution is

$$y(\eta) = -\frac{A_0}{\pi \rho_0^2} - \frac{(4\pi^2 + \rho_0^2)A_0 \cos(2\pi\eta)}{2[(4\pi^2 + \rho_0^2)^2 + 16\pi^2 \rho_0^2 \nu_0^2]} + \frac{2\pi\rho_0\nu_0A_0 \sin(2\pi\eta)}{(4\pi^2 + \rho_0^2)^2 + 16\pi^2 \rho_0^2 \nu_0^2}$$

$$+ \frac{2A_0}{\pi} \sum_{n=1}^{\infty} \frac{(-1)^n (16n^2\pi^2 + \rho_0^2) \cos(2n\pi\eta)}{(4n^2 - 1)[64n^2\pi^2 \rho_0^2 \nu_0^2 + (16n^2\pi^2 + \rho_0^2)^2]}$$

$$- 16\rho_0\nu_0A_0 \sum_{n=1}^{\infty} \frac{(-1)^n n \sin(2n\pi\eta)}{(4n^2 - 1)[64n^2\pi^2 \rho_0^2 \nu_0^2 + (16n^2\pi^2 + \rho_0^2)^2]} . (2.6.51)$$

In Figure 2.6.1 we reproduce a figure from Hrycak's paper showing the variation of the nondimensional temperature as a function of η for the spinning rate ν_0 . The other parameters are typical of a satellite with aluminum skin and fully covered with glass-protected solar cells.

As a check on the solution, we show the temperature field (the dashed line) of a nonrotating satellite where we neglect the effects of conduction and only radiation occurs. The difference between the $\nu_0 = 0$ solid and dashed lines arises primarily due to the *linearization* of the nonlinear radiation boundary condition during the derivation of the governing equations.

Problems

Solve the following ordinary differential equations by Fourier series if the forcing is by the periodic function

$$f(t) = \begin{cases} 1, & 0 < t < \pi \\ 0, & \pi < t < 2\pi \end{cases}$$

and $f(t) = f(t + 2\pi)$:

1.
$$y'' - y = f(t)$$
, 2. $y'' + y = f(t)$, 3. $y'' - 3y' + 2y = f(t)$.

Solve the following ordinary differential equations by complex Fourier series if the forcing is by the periodic function

$$f(t) = |t|, \qquad -\pi < t < \pi,$$

and $f(t) = f(t + 2\pi)$:

4.
$$y'' - y = f(t)$$
, 5. $y'' + 4y = f(t)$.

6. An object radiating into its nocturnal surrounding has a temperature y(t) governed by the equation¹⁷:

$$\frac{dy}{dt} + ay = A_0 + \sum_{n=1}^{\infty} A_n \cos(n\omega t) + B_n \sin(n\omega t),$$

where the constant a is the heat loss coefficient and the Fourier series describes the temporal variation of the atmospheric air temperature and the effective sky temperature. If $y(0) = T_0$, find y(t).

7. The equation that governs the charge q on the capacitor of an LRC electrical circuit is

$$q'' + 2\alpha q' + \omega^2 q = \omega^2 E,$$

¹⁷ Reprinted from *Solar Energy*, **28**, Sodha, M. S., Transient radiative cooling, 541, ©1982, with the kind permission from Elsevier Science Ltd, The Boulevard, Langford Lane, Kidlington, OX5 1GB, UK.

Fourier Series 97

where $\alpha = R/2L$, $\omega^2 = 1/LC$, R denotes resistance, C denotes capacitance, L denotes the inductance, and E is the electromotive force driving the circuit. If E is given by

$$E = \sum_{n=-\infty}^{\infty} \varphi_n e^{in\omega_0 t},$$

find q(t).

2.7 FINITE FOURIER SERIES

In many applications we must construct a Fourier series from values given by data or a graph. Unlike the situation for an analytic formula where we have an infinite number of data points and, consequently, an infinite number of terms in the Fourier series, the Fourier series contains a finite number of sine and cosines. This number is controlled by the number of data points; there must be at least two points (one for the crest, the other for the trough) to resolve the highest harmonic.

Assuming that these series are useful, the next question is how do we find the Fourier coefficients? We could compute them by numerically integrating (2.1.6). However, the results would suffer from the truncation errors that afflict all numerical schemes. On the other hand, we can avoid this problem if we again employ the orthogonality properties of sines and cosines, now in their discrete form. Just as in the case of conventional Fourier series, we can use these properties to derive formulas for computing the Fourier coefficients. These results will be exact except for roundoff errors.

We begin our analysis by deriving some preliminary results. Let us define $x_m = mP/(2N)$. Then, if k is an integer,

$$\sum_{m=0}^{2N-1} \exp\left(\frac{2\pi i k x_m}{P}\right) = \sum_{m=0}^{2N-1} \exp\left(\frac{k m \pi i}{N}\right) = \sum_{m=0}^{2N-1} r^m \quad (2.7.1)$$

$$= \begin{cases} \frac{1-r^{2N}}{1-r} = 0, & r \neq 1\\ 2N, & r = 1 \end{cases}$$
(2.7.2)

because $r^{2N} = \exp(2\pi ki) = 1$ if $r \neq 1$. If r = 1, then the sum consists of 2N terms, each of which equals one. The condition r = 1 corresponds to $k = 0, \pm 2N, \pm 4N, \ldots$ Taking the real and imaginary part of (2.7.2),

$$\sum_{m=0}^{2N-1} \cos\left(\frac{2\pi k x_m}{P}\right) = \begin{cases} 0, & k \neq 0, \pm 2N, \pm 4N, \dots \\ 2N, & k = 0, \pm 2N, \pm 4N, \dots \end{cases}$$
 (2.7.3)

and

$$\sum_{m=0}^{2N-1} \sin\left(\frac{2\pi k x_m}{P}\right) = 0 \tag{2.7.4}$$

for all k.

Consider now the following sum:

$$\sum_{m=0}^{2N-1} \cos\left(\frac{2\pi k x_m}{P}\right) \cos\left(\frac{2\pi j x_m}{P}\right)$$

$$= \frac{1}{2} \sum_{m=0}^{2N-1} \left\{ \cos\left[\frac{2\pi (k+j) x_m}{P}\right] + \cos\left[\frac{2\pi (k-j) x_m}{P}\right] \right\}$$
(2.7.5)
$$= \begin{cases} 0, & |k-j| \text{ and } |k+m| \neq 0, 2N, 4N, \dots \\ N, & |k-j| \text{ or } |k+m| \neq 0, 2N, 4N, \dots \\ 2N, & |k-j| \text{ and } |k+m| = 0, 2N, 4N, \dots \end{cases}$$

Let us simplify the right side of (2.7.6) by restricting ourselves to k+j lying between 0 to 2N. This is permissible because of the periodic nature of (2.7.5). If k+j=0, k=j=0; if k+j=2N, k=j=N. In either case, k-j=0 and the right side of (2.7.6) equals 2N. Consider now the case $k \neq j$. Then $k+j \neq 0$ or 2N and $k-j \neq 0$ or 2N. The right side of (2.7.6) must equal 0. Finally, if $k=j\neq 0$ or N, then $k+j\neq 0$ or 2N but k-j=0 and the right side of (2.7.6) equals N. In summary,

$$\sum_{m=0}^{2N-1} \cos\left(\frac{2\pi k x_m}{P}\right) \cos\left(\frac{2\pi j x_m}{P}\right) = \begin{cases} 0, & k \neq j \\ N, & k = j \neq 0, N \\ 2N, & k = j = 0, N. \end{cases}$$
(2.7.7)

In a similar manner,

$$\sum_{m=0}^{2N-1} \cos\left(\frac{2\pi k x_m}{P}\right) \sin\left(\frac{2\pi j x_m}{P}\right) = 0$$
 (2.7.8)

for all k and j and

$$\sum_{m=0}^{2N-1} \sin\left(\frac{2\pi k x_m}{P}\right) \sin\left(\frac{2\pi j x_m}{P}\right) = \begin{cases} 0, & k \neq j \\ N, & k = j \neq 0, N \\ 0, & k = j = 0, N. \end{cases}$$
(2.7.9)

Armed with (2.7.7)–(2.7.9) we are ready to find the coefficients A_n and B_n of the finite Fourier series,

$$f(x) = \frac{A_0}{2} + \sum_{k=1}^{N-1} \left[A_k \cos\left(\frac{2\pi kx}{P}\right) + B_k \sin\left(\frac{2\pi kx}{P}\right) \right] + \frac{A_N}{2} \cos\left(\frac{2\pi Nx}{P}\right), \tag{2.7.10}$$

where we have 2N data points and we now define P as the period of the function.

To find A_k we proceed as before and multiply (2.7.10) by $\cos(2\pi jx/P)$ (j may take on values from 0 to N) and sum from 0 to 2N-1. At the point $x=x_m$,

$$\sum_{m=0}^{2N-1} f(x_m) \cos\left(\frac{2\pi j}{P} x_m\right) = \frac{A_0}{2} \sum_{m=0}^{2N-1} \cos\left(\frac{2\pi j}{P} x_m\right) + \sum_{k=1}^{N-1} A_k \sum_{m=0}^{2N-1} \cos\left(\frac{2\pi k}{P} x_m\right) \cos\left(\frac{2\pi j}{P} x_m\right) + \sum_{k=1}^{N-1} B_k \sum_{m=0}^{2N-1} \sin\left(\frac{2\pi k}{P} x_m\right) \cos\left(\frac{2\pi j}{P} x_m\right) + \frac{A_N}{2} \sum_{m=0}^{2N-1} \cos\left(\frac{2\pi N}{P} x_m\right) \cos\left(\frac{2\pi j}{P} x_m\right).$$
(2.7.11)

If $j \neq 0$ or N, then the first summation on the right side vanishes by (2.7.3), the third by (2.7.9), and the fourth by (2.7.7). The second summation does *not* vanish if k = j and equals N. Similar considerations lead to the formulas for the calculation of A_k and B_k :

$$A_k = \frac{1}{N} \sum_{m=0}^{2N-1} f(x_m) \cos\left(\frac{2\pi k}{P} x_m\right), \qquad k = 0, 1, 2, \dots, N \quad (2.7.12)$$

and

$$B_k = \frac{1}{N} \sum_{m=0}^{2N-1} f(x_m) \sin\left(\frac{2\pi k}{P} x_m\right), \qquad k = 1, 2, \dots, N-1. \quad (2.7.13)$$

If there are 2N+1 data points and $f(x_0)=f(x_{2N})$, then (2.7.12)–(2.7.13) is still valid and we need only consider the first 2N points. If $f(x_0) \neq f(x_{2N})$, we can still use our formulas if we require that the endpoints have the value of $[f(x_0)+f(x_{2N})]/2$. In this case the formulas for the coefficients A_k and B_k are

$$A_k = \frac{1}{N} \left[\frac{f(x_0) + f(x_{2N})}{2} + \sum_{m=1}^{2N-1} f(x_m) \cos \left(\frac{2\pi k}{P} x_m \right) \right], \quad (2.7.14)$$

where k = 0, 1, 2, ..., N and

$$B_k = \frac{1}{N} \sum_{m=1}^{2N-1} f(x_m) \sin\left(\frac{2\pi k}{P} x_m\right), \qquad (2.7.15)$$

the Low-Water Datum of 568.8 ft) on the 15th Day of Each Month During 1977.

mo n depth mo n depth mo n depth

Table 2.7.1: The Depth of Water in the Harbor at Buffalo, NY (Minus

mo	n	depth	mo	n	depth	mo	n	depth
Jan	1	1.61	May	5	3.16	Sep	9	2.42
Feb	2	1.57	Jun	6	2.95	Oct	10	2.95
\mathbf{Mar}	3	2.01	\mathbf{Jul}	7	3.10	Nov	11	2.74
Apr	4	2.68	$\mathbf{A}\mathbf{u}\mathbf{g}$	8	2.90	Dec	12	2.63

where k = 1, 2, ..., N - 1.

It is important to note that 2N data points yield 2N Fourier coefficients A_k and B_k . Consequently our sampling frequency will always limit the amount of information, whether in the form of data points or Fourier coefficients. It might be argued that from the Fourier series representation of f(t) we could find the value of f(t) for any given t, which is more than we can do with the data alone. This is not true. Although we can calculate a value for f(t) at any t using the finite Fourier series, we simply do not know whether those values are correct or not. They are simply those given by a finite Fourier series which fit the given data points. Despite this, the Fourier analysis of finite data sets yields valuable physical insights into the processes governing many physical systems.

• Example 2.7.1: Water depth at Buffalo, NY

Each entry ¹⁸ in Table 2.7.1 gives the observed depth of water at Buffalo, NY (minus the low-water datum of 568.6 ft) on the 15th of the corresponding month during 1977. Assuming that the water level is a periodic function of 1 year, and that we took the observations at equal intervals, we want to construct a finite Fourier series from these data. This corresponds to computing the Fourier coefficients $A_0, A_1, \ldots, A_6, B_1, \ldots, B_5$, which give the mean level and harmonic fluctuations of the depth of water, the harmonics having the periods 12 months, 6 months, 4 months, and so forth.

In this problem, P equals 12 months, N = P/2 = 6 and $x_m = mP/(2N) = m(12 \text{ mo})/12 = m$ mo. That is, there should be a data

¹⁸ National Ocean Survey, 1977: Great Lakes Water Level, 1977, Daily and Monthly Average Water Surface Elevations, National Oceanic and Atmospheric Administration, Rockville, MD.

Fourier Series 101

point for each month. From (2.7.12) and (2.7.13),

$$A_k = \frac{1}{6} \sum_{m=0}^{11} f(x_m) \cos\left(\frac{mk\pi}{6}\right), \quad k = 0, 1, 2, 3, 4, 5, 6$$
 (2.7.16)

and

$$B_k = \frac{1}{6} \sum_{m=0}^{11} f(x_m) \sin\left(\frac{mk\pi}{6}\right), \quad k = 1, 2, 3, 4, 5.$$
 (2.7.17)

Substituting the data into (2.7.16)-(2.7.17) yields

```
A_0 = twice the mean level
                                                         = +5.120 \text{ ft}
A_1 = harmonic component with a period of
                                                    mo = -0.566 \text{ ft}
                                                12
                                                    mo = -0.128 \text{ ft}
B_1 = \text{harmonic component with a period of}
                                                12
                                                    mo = -0.177 \text{ ft}
A_2 = harmonic component with a period of
                                                 6
                                                   mo = -0.372 \text{ ft}
B_2 = harmonic component with a period of
                                                 6
                                                    mo = -0.110 \text{ ft}
A_3 = harmonic component with a period of
B_3 = harmonic component with a period of
                                                 4
                                                    mo = -0.123 \text{ ft}
                                                    mo = +0.025 ft
A_4 = harmonic component with a period of
                                                 3
B_4 = harmonic component with a period of
                                                     mo = +0.052 \text{ ft}
                                                 3
A_5 = harmonic component with a period of
                                                    mo = -0.079 \text{ ft}
B_5 = harmonic component with a period of 2.4
                                                    mo = -0.131 \text{ ft}
                                                     mo = -0.107 \text{ ft}
A_6 = harmonic component with a period of
```

Figure 2.7.1 is a plot of our results using (2.7.10). Note that when we include all of the harmonic terms, the finite Fourier series fits the data points exactly. The values given by the series at points between the data points may be right or they may not. To illustrate this, we also plotted the values for the first of each month. Sometimes the values given by the Fourier series and these intermediate data points are quite different.

Let us now examine our results in terms of various physical processes. In the long run the depth of water in the harbor at Buffalo, NY depends upon the three-way balance between precipitation, evaporation, and inflow-outflow of any rivers. Because the inflow and outflow of the rivers depends strongly upon precipitation, and evaporation is of secondary importance, the water level should correlate with the precipitation rate. It is well known that more precipitation falls during the warmer months rather than the colder months. The large amplitude of the Fourier coefficient A_1 and B_1 , corresponding to the annual cycle (k = 1), reflects this.

Another important term in the harmonic analysis corresponds to the semiannual cycle (k = 2). During the winter months around Lake

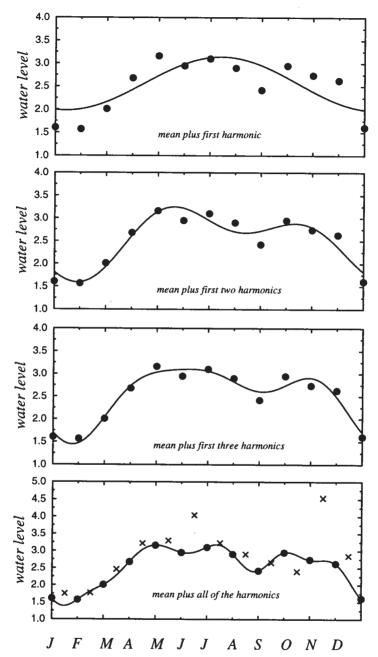


Figure 2.7.1: Partial sums of the finite Fourier series for the depth of water in the harbor of Buffalo, NY during 1977. Circles indicate observations on the 15th of the month; crosses are observations on the first.

Fourier Series 103

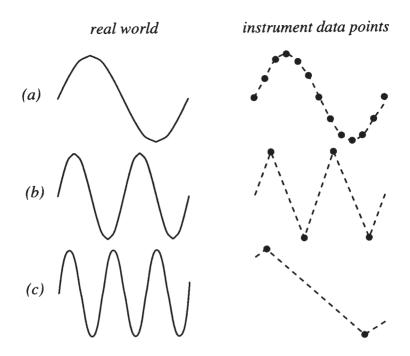


Figure 2.7.2: The effect of sampling in the representation of periodic functions.

Ontario, precipitation falls as snow. Therefore, the inflow from rivers is greatly reduced. When spring comes, the snow and ice melt and a jump in the water level occurs. Because the second harmonic gives periodic variations associated with seasonal variations, this harmonic is absolutely necessary if we want to get the correct answer while the higher harmonics do not represent any specific physical process.

• Example 2.7.2: Aliasing

In the previous example, we could only resolve phenomena with a period of 2 months or greater although we had data for each of the 12 months. This is an example of *Nyquist's sampling criteria*¹⁹: At least two samples are required to resolve the highest frequency in a periodically sampled record.

Figure 2.7.2 will help explain this phenomenon. In case (a) we have quite a few data points over one cycle. Consequently our picture, constructed from data, is fairly good. In case (b), we have only taken samples at the ridges and troughs of the wave. Although our picture

Nyquist, H., 1928: Certain topics in telegraph transmission theory. AIEE Trans., 47, 617-644.

of the real phenomenon is poor, at least we know that there is a wave. From this picture we see that even if we are lucky enough to take our observations at the ridges and troughs of a wave, we need at least two data points per cycle (one for the ridge, the other for the trough) to resolve the highest-frequency wave.

In case (c) we have made a big mistake. We have taken a wave of frequency N Hz and misrepresented it as a wave of frequency N/2 Hz. This mispresentation of a high-frequency wave by a lower-frequency wave is called *aliasing*. It arises because we are sampling a continuous signal at equal intervals. By comparing cases (b) and (c), we see that there is a cutoff between aliased and nonaliased frequencies. This frequency is called the Nyquist or folding frequency. It corresponds to the highest frequency resolved by our finite Fourier analysis.

Because most periodic functions require an infinite number of harmonics for their representation, aliasing of signals is a common problem. Thus the question is not "can I avoid aliasing?" but "can I live with it?" Quite often, we can construct our experiments to say yes. An example where aliasing is unavoidable occurs in a Western at the movies when we see the rapidly rotating spokes of the stagecoach's wheel. A movie is a sampling of continuous motion where we present the data as a succession of pictures. Consequently, a film aliases the high rate of revolution of the stagecoach's wheel in such a manner so that it appears to be stationary or rotating very slowly.

• Example 2.7.3: Spectrum of the Chesapeake Bay

For our final example we will perform a Fourier analysis of hourly sea-level measurements taken at the mouth of the Chesapeake Bay during the 2000 days from 9 April 1985 to 29 June 1990. Figure 2.7.3 shows 200 days of this record, starting from 1 July 1985. As this figure shows, the measurements contain a wide range of oscillations. In particular, note the large peak near day 90 which corresponds to the passage of hurricane Gloria during the early hours of 27 September 1985.

Utilizing the entire 2000 days, we have plotted the amplitude of the Fourier coefficients as a function of period in Figure 2.7.4. We see a general rise of the amplitude as the period increases. Especially noteworthy are the sharp peaks near periods of 12 and 24 hours. The largest peak is at 12.417 hours and corresponds to the semidiurnal tide. Thus, our Fourier analysis has shown that the dominant oscillations at the mouth of the Chesapeake Bay are the tides. A similar situation occurs in Baltimore harbor. Furthermore, with this spectral information we could predict high and low tides very accurately.

Although the tides are of great interest to many, they are a nuisance to others because they mask other physical processes that might be occurring. For that reason we would like to remove them from the tidal

Fourier Series 105

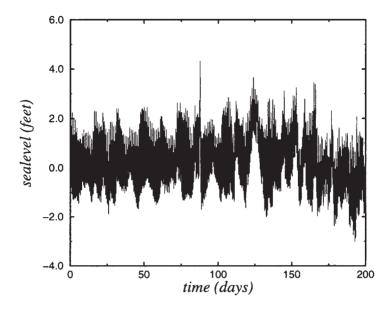


Figure 2.7.3: The sea elevation at the mouth of the Chesapeake Bay from its average depth as a function of time after 1 July 1985.

gauge history and see what is left. One way would be to zero out the Fourier coefficients corresponding to the tidal components and then plot the resulting Fourier series. Another method is to replace each hourly report with an average of hourly reports that occurred 24 hours ahead and behind of a particular report. We will construct this average in such a manner that waves with periods of the tides sum to zero. Such a filter is a popular method for eliminating unwanted waves from a record. Filters play an important role in the analysis of data. We have plotted the filtered sea level data in Figure 2.7.5. Note that summertime (0–50 days) produces little variation in the sea level compared to wintertime (100–150 days) when intense coastal storms occur.

Problems

Find the finite Fourier series for the following pieces of data:

1.
$$x(0) = 0$$
, $x(1) = 1$, $x(2) = 2$, $x(3) = 3$ and $N = 2$.

2.
$$x(0) = 1$$
, $x(1) = 1$, $x(2) = -1$, $x(3) = -1$ and $x = 1$.

²⁰ See Godin, G., 1972: *The Analysis of Tides*, University of Toronto Press, Toronto, Section 2.1.

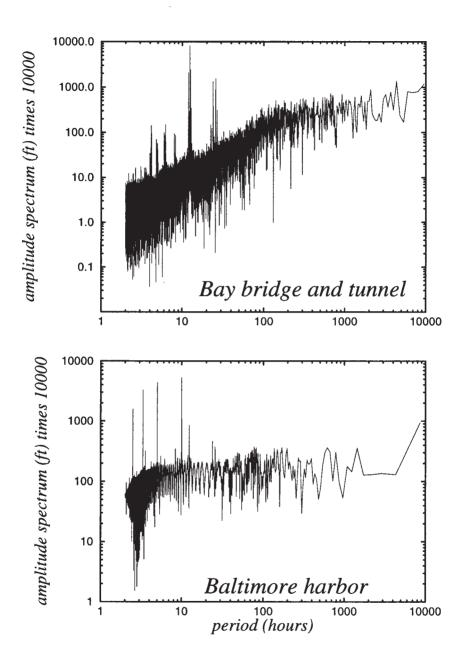


Figure 2.7.4: The amplitude of the Fourier coefficients for the sea elevation at the Chesapeake Bay bridge and tunnel (top) and Baltimore harbor (bottom) as a function of period.

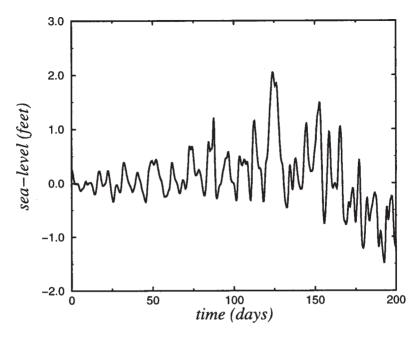


Figure 2.7.5: Same as Figure 2.7.3 but with the tides removed.

Project: Spectrum of the Earth's Orography

Table 2.7.3 gives the orographic height of the earth's surface used in an atmospheric general circulation model (GCM) at a resolution of 2.5° longitude along the latitude belts of 28°S, 36°N, and 66°N. In this project you will find the spectrum of this orographic field along the various latitude belts.

Step 1: Write code to read in the data and find A_n and B_n . Although you could code (2.7.12)-(2.7.13), no one does Fourier analysis that way any more. They use a fast Fourier transform (FFT) that is available as a system's routine on their computer or use one that is given in various computer books. Among these routines deal with finite Fourier series in its complex form. The only way that you can be confident of your results is to first create a data set with a known Fourier series, for example:

$$f(x) = 5 + \cos\left(\frac{2\pi x}{2N}\right) + 3\sin\left(\frac{2\pi x}{2N}\right) + 6\cos\left(\frac{6\pi x}{2N}\right),\,$$

²¹ For example, Press, W. H., Flannery, B. P., Teukolsky, S. A., and Vetterling, W. T., 1986: *Numerical Recipes: The Art of Scientific Computing*, Cambridge University Press, New York, chap. 12.

Table 2.7.2:	The Fouri	er Coefficien	ts Generated b	y the IMSL Sub-
routine FFTR	F with N :	= 8 for the 7	Test Case Given	n in Step 1 of the
Project.				

x	f(x)	Fourier coefficient	Value of Fourier coefficient
0.00000	12.00000	$2NA_0$	80.00001
1.00000	9.36803	NA_1	8.00001
2.00000	3.58579	$-NB_1$	-24.00000
3.00000	2.61104	NA_2	0.00000
4.00000	8.00000	$-NB_2$	0.00001
5.00000	12.93223	NA_3	48.00000
6.00000	10.65685	$-NB_3$	0.00001
7.00000	2.92807	NA_4	-0.00001
8.00000	-2.00000	$-NB_4$	0.00000
9.00000	0.63197	NA_5	0.00000
10.00000	6.41421	$-NB_5$	0.00000
11.00000	7.38895	NA_6	0.00000
12.00000	2.00000	$-NB_6$	0.00000
13.00000	-2.93223	NA_7	-0.00001
14.00000	-0.65685	$-NB_7$	0.00000
15.00000	7.07193	$2NA_8$	0.00001

and then find the Fourier coefficients given by the subroutine. In Table 2.7.3 we show the results from using the IMSL routine FFTRF. From these results, you see that the Fourier coefficients given by the subroutine are multiplied by N and the B_n s are of opposite sign.

Step 2: Construct several spectra by using every data point, every other data point, etc. How do the magnitudes of the Fourier coefficient change? You might like to read about *leakage* from a book on harmonic analysis.²²

Step 3: Compare and contrast the spectra from the various latitude belts. How do the magnitudes of the Fourier coefficients decrease with n? Why are there these differences?

Step 4: You may have noted that some of the heights are negative, even in the middle of the ocean! Take the original data (for any latitude belt) and zero out all of the negative heights. Find the spectra for this

²² For example, Bloomfield, P., 1976: Fourier Analysis of Time Series: An Introduction, John Wiley & Sons, New York.

Fourier Series 109

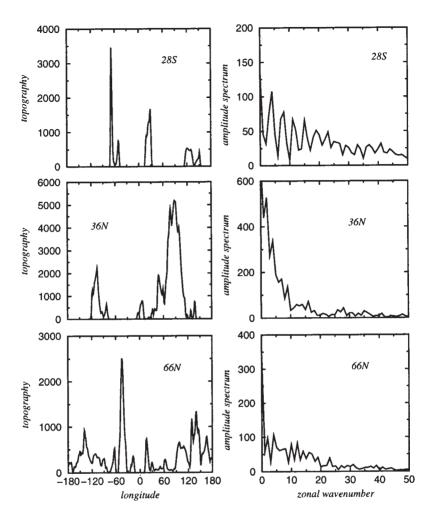


Figure 2.7.6: The orography of the earth and its spectrum in meters along three latitude belts.

new data set. How has the spectra changed? Is there a reason why the negative heights were introduced?

Table 2.7.3: Orographic Heights (in m) Along Three Latitude Belts.

Longitude	28°S	36°N	66° N	Longitude	28°S .	36°N	66° N
-180.0	4.	3.	2532.	-82.5	36.	4047.	737.
-177.5	1.	-2.	1665.	-80.0	-64.	3938.	185.
-175.0	1.	2.	1432.	-77.5	138.	1669.	71.
-172.5	1.	-3.	1213.	-75.0	-363.	236.	160.
-170.0	1.	1.	501.	-72.5	4692.	31.	823.
-167.5	1.	-3.	367.	-70.0	19317.	-8.	1830.
-165.0	1.	1.	963.	-67.5	21681.	0.	3000.
-162.5	0.	0.	1814.	-65.0	9222.	-2.	3668.
-160.0	-1.	6.	2562.	-62.5	1949.	-2.	2147.
-157.5	0.	1.	3150.	-60.0	774.	0.	3 91.
-155.0	0.	3.	4008.	-57.5	955.	5.	-77.
-152.5	1.	-2.	4980.	-55.0	2268.	6.	601.
-150.0	-1.	4.	6011.	-52.5	4636.	-1.	3266.
-147.5	6.	-1.	6273.	-50.0	4621.	2.	9128.
-145.0	14.	3.	5928.	-47.5	1300.	-4.	17808.
-142.5	6.	-1.	6509.	-45.0	- 91.	1.	22960.
-140.0	-2.	6.	7865.	-42.5	57.	-1 .	20559.
-137.5	0.	3.	7752.	-40.0	-25.	4.	14296.
-135.0	-2.	5 .	6817.	-37.5	13.	-1.	9783.
-132.5	1.	-2.	6272.	-35.0	-10.	6.	5969.
-130.0	-2.	0.	5582.	-32.5	8.	2.	1972.
-127.5	0.	5.	4412.	-30.0	-4.	22.	640.
-125.0	-2.	423.	3206.	-27.5	6.	33.	379.
-122.5	1.	3688.	2653.	-25.0	-2.	39.	286.
-120.0	-3.	10919.	2702.	-22.5	3.	2.	981.
-117.5	2.	16148.	3062.	-20.0	-3.	11.	1971.
-115.0	-3.	17624.	3344.	-17.5	1.	-6.	2576.
-112.5	7.	18132.	3444.	-15.0	-1.	19.	1692.
-110.0	12.	19511.	3262.	-12.5	0.	-18.	357.
-107.5	9.	22619.	3001.	-10.0	-1.	490.	-21.
-105.0	-5.	20273.	2931.	-7.5	0.	2164.	-5.
-102.5	3.	12914.	2633.	-5.0	1.	4728.	-10.
-100.0	-5.	7434.	1933.	-2.5	0.	5347.	0.
-97.5	6.	4311.	1473.	0.0	4.	2667.	-6.
-95.0	-8.	2933.	1689.	2.5	-5.	1213.	-1.
-92.5	8.	2404.	2318.	5.0	7.	1612.	-31.
-90.0	-12.	1721.	2285.	7.5	-13.	1744.	-58.
-87.5	18.	1681.	1561.	10.0	28.	1153.	381.
-85.0	- 23.	2666.	1199.	12.5	107.	838.	2472.

Table 2.7.3, contd.: Orographic Heights (in m) Along Three Latitude Belts.

Longitude	28°S	36°N	66°N	Longitude	28°S	36° N	66° N
15.0	2208.	1313.	5263.	97.5	0.	35538.	6222.
17.5	6566.	862.	5646.	100.0	-2.	31985.	5523.
20.0	9091.	1509.	3672.	102.5	0.	23246.	4823.
22.5	10690.	2483.	1628.	105.0	-4.	17363.	4689.
25.0	12715.	1697.	889.	107.5	2.	14315.	4698.
27.5	14583.	3377.	1366.	110.0	-17.	12639.	4674.
30.0	11351.	7682.	1857.	112.5	302.	10543.	4435.
32.5	3370.	9663.	1534.	115.0	1874.	4967.	3646.
35.0	15.	10197.	993.	117.5	4005.	1119.	2655.
37.5	49.	10792.	863.	120.0	4989.	696.	2065.
40.0	-31.	11322.	756.	122.5	4887.	475.	1583.
42.5	20.	13321.	620.	125.0	4445.	1631.	3072.
45.0	-17.	15414.	626.	127.5	4362.	2933.	7290.
47.5	-19.	12873.	836.	130.0	4368.	1329.	8541.
50.0	-18.	6114.	1029.	132.5	3485.	88.	7078.
52.5	6.	2962.	946.	135.0	1921.	598.	7322.
55.0	-2.	4913.	828.	137.5	670.	1983.	9445.
57.5	3.	6600.	1247.	140.0	666.	2511.	10692.
60.0	-3.	4885.	2091.	142.5	1275.	866.	9280.
62.5	2.	3380.	2276.	145.0	1865.	13.	8372.
65.0	-1.	5842.	1870.	147.5	2452.	11.	6624.
67.5	2.	12106.	1215.	150.0	3160.	- 4.	3617.
70.0	0.	23032.	680.	152.5	2676.	- 1.	2717.
72.5	2.	35376.	531.	155.0	697.	0.	3474.
75.0	-1.	36415.	539.	157.5	-67.	-3.	4337.
77.5	1.	26544.	579.	160.0	25.	3.	4824.
80.0	0.	19363.	554.		-12.	- 1.	5525.
82.5	1.	17915.	632.	165.0	10.	4.	6323.
85.0	-2.	22260.	791.	167.5	-5.	-2.	5899.
87.5	- 1.	30442.	1455.		0.	1.	4330.
90.0	-3.	33601.	3194.		0.	-4 .	3338.
92.5	-1.	30873.	4878.		4.	3.	3408.
95.0	0.	31865.	5903.	177.5	3.	-1.	3407.



Chapter 3

The Fourier Transform

In the previous chapter we showed how we could expand a periodic function in terms of an infinite sum of sines and cosines. However, most functions encountered in engineering are aperiodic. As we shall see, the extension of Fourier series to these functions leads to the Fourier transform.

3.1 FOURIER TRANSFORMS

The Fourier transform is the natural extension of Fourier series to a function f(t) of infinite period. To show this, consider a periodic function f(t) of period 2T that satisfies the so-called Dirichlet's conditions. If the integral $\int_a^b |f(t)| \, dt$ exists, this function has the complex Fourier series:

$$f(t) = \sum_{n=-\infty}^{\infty} c_n e^{in\pi t/T},$$
 (3.1.1)

¹ A function f(t) satisfies Dirichlet's conditions in the interval (a, b) if (1) it is bounded in (a, b), and (2) it has at most a finite number of discontinuities and a finite number of maxima and minima in the interval (a, b).

where

$$c_n = \frac{1}{2T} \int_{-T}^{T} f(t)e^{-in\pi t/T} dt.$$
 (3.1.2)

Equation (3.1.1) applies only if f(t) is continuous at t; if f(t) suffers from a jump discontinuity at t, then the left side of (3.1.1) equals $\frac{1}{2}[f(t^+) + f(t^-)]$, where $f(t^+) = \lim_{x \to t^+} f(x)$ and $f(t^-) = \lim_{x \to t^-} f(x)$. Substituting (3.1.2) into (3.1.1),

$$f(t) = \frac{1}{2T} \sum_{n=-\infty}^{\infty} e^{in\pi t/T} \int_{-T}^{T} f(x)e^{-in\pi x/T} dx.$$
 (3.1.3)

Let us now introduce the notation $\omega_n = n\pi/T$ so that $\Delta\omega_n = \omega_{n+1} - \omega_n = \pi/T$. Then,

$$f(t) = \frac{1}{2\pi} \sum_{n=-\infty}^{\infty} F(\omega_n) e^{i\omega_n t} \Delta \omega_n, \qquad (3.1.4)$$

where

$$F(\omega_n) = \int_{-T}^{T} f(x)e^{-i\omega_n x} dx.$$
 (3.1.5)

As $T \to \infty$, ω_n approaches a continuous variable ω and $\Delta \omega_n$ may be interpreted as the infinitesimal $d\omega$. Therefore, ignoring any possible difficulties.²

$$f(t) = \frac{1}{2\pi} \int_{-\infty}^{\infty} F(\omega) e^{i\omega t} d\omega$$
 (3.1.6)

and

$$F(\omega) = \int_{-\infty}^{\infty} f(t)e^{-i\omega t}dt.$$
 (3.1.7)

² For a rigorous derivation, see Titchmarsh, E. C., 1948: *Introduction* to the Theory of Fourier Integrals, Clarendon Press, Oxford, chap. 1.

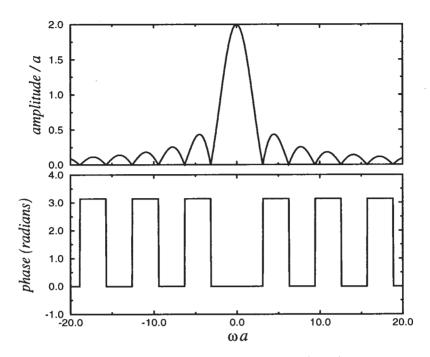


Figure 3.1.1: Graph of the Fourier transform for (3.1.9).

Equation (3.1.7) is the Fourier transform of f(t) while (3.1.6) is the inverse Fourier transform which converts a Fourier transform back to f(t). Alternatively, we may combine (3.1.6)-(3.1.7) to yield the equivalent real form:

$$f(t) = \frac{1}{\pi} \int_0^\infty \left\{ \int_{-\infty}^\infty f(x) \cos[\omega(t-x)] dx \right\} d\omega.$$
 (3.1.8)

Hamming³ has suggested the following analog in understanding the Fourier transform. Let us imagine that f(t) is a light beam. Then the Fourier transform, like a glass prism, breaks up the function into its component frequencies ω , each of intensity $F(\omega)$. In optics, the various frequencies are called colors; by analogy the Fourier transform gives us the color spectrum of a function. On the other hand, the inverse Fourier transform blends a function's spectrum to give back the original function.

Most signals encountered in practice have Fourier transforms because they are absolutely integrable since they are bounded and of finite duration. However, there are some notable exceptions. Examples include the trigonometric functions sine and cosine.

³ Hamming, R. W., 1977: *Digital Filters*, Prentice-Hall, Englewood Cliffs, NJ, p. 136.

• Example 3.1.1

Let us find the Fourier transform for

$$f(t) = \begin{cases} 1, & |t| < a \\ 0, & |t| > a. \end{cases}$$
 (3.1.9)

From the definition of the Fourier transform,

$$F(\omega) = \int_{-\infty}^{-a} 0 e^{-i\omega t} dt + \int_{-a}^{a} 1 e^{-i\omega t} dt + \int_{a}^{\infty} 0 e^{-i\omega t} dt \quad (3.1.10)$$
$$= \frac{e^{\omega ai} - e^{-\omega ai}}{\omega i} = \frac{2\sin(\omega a)}{\omega} = 2a\operatorname{sinc}(\omega a), \quad (3.1.11)$$

where sinc(x) = sin(x)/x is the sinc function.

Although this particular example does not show it, the Fourier transform is, in general, a complex function. The most common method of displaying it is to plot its amplitude and phase on two separate graphs for all values of ω . See Figure 3.1.1. Of these two quantities, the amplitude is by far the more popular one and is given the special name of frequency spectrum.

From the definition of the inverse Fourier transform,

$$f(t) = \frac{1}{\pi} \int_{-\infty}^{\infty} \frac{\sin(\omega a)}{\omega} e^{i\omega t} d\omega = \begin{cases} 1, & |t| < a \\ 0, & |t| > a. \end{cases}$$
 (3.1.12)

An important question is what value does f(t) converge to in the limit as $t \to a$ and $t \to -a$? Because Fourier transforms are an extension of Fourier series, the behavior at a jump is the same as that for a Fourier series. For that reason, $f(a) = \frac{1}{2}[f(a^+) + f(a^-)] = \frac{1}{2}$ and $f(-a) = \frac{1}{2}[f(-a^+) + f(-a^-)] = \frac{1}{2}$.

• Example 3.1.2: Dirac delta function

Of the many functions that have a Fourier transform, a particularly important one is the *(Dirac) delta function*.⁴ For example, in Section 3.6 we will use it to solve differential equations. We define it as the inverse of the Fourier transform $F(\omega) = 1$. Therefore,

$$\delta(t) = \frac{1}{2\pi} \int_{-\infty}^{\infty} e^{i\omega t} d\omega.$$
 (3.1.13)

⁴ Dirac, P. A. M., 1947: The Principles of Quantum Mechanics, Clarendon Press, Oxford, Section 15.

Table 3.1.1: The Fourier Transforms of Some Commonly Encountered Functions. The Heaviside Step Function H(t) Is Defined by (3.2.16).

	$\mathbf{f(t)},\; \mathbf{t} <\infty$	$\mathbf{F}(\omega)$
1.	$e^{-at}H(t), a>0$	$\frac{1}{a+\omega i}$
2.	$e^{at}H(-t), a>0$	$\frac{1}{a-\omega i}$
3.	$te^{-at}H(t), a>0$	$\frac{1}{(a+\omega i)^2}$
4.	$te^{at}H(-t), a>0$	$\frac{-1}{(a-\omega i)^2}$
5.	$t^n e^{-at} H(t)$, Re(a) > 0, $n = 1, 2,$	$\frac{n!}{(a+\omega i)^{n+1}}$
6.	$e^{-a t }, a > 0$	$\frac{2a}{\omega^2 + a^2}$
7.	$te^{-a t }, a>0$	$\frac{-4a\omega i}{(\omega^2+a^2)^2}$
8.	$\frac{1}{1+a^2t^2}$	$\frac{\pi}{ a }e^{- \omega/a }$
9.	$\frac{\cos(at)}{1+t^2}$	$\frac{\pi}{2} \left(e^{- \omega - a } + e^{- \omega + a } \right)$
10.	$\frac{\sin(at)}{1+t^2}$	$\frac{\pi}{2i} \left(e^{- \omega - a } - e^{- \omega + a } \right)$
11.	$\begin{cases} 1, & t < a \\ 0, & t > a \end{cases}$	$rac{2\sin(\omega a)}{\omega}$
12.	$\frac{\sin(at)}{at}$	$\begin{cases} \pi/a, & \omega < a \\ 0, & \omega > a \end{cases}$

To give some insight into the nature of the delta function, consider another band-limited transform:

$$F_{\Omega}(\omega) = \begin{cases} 1, & |\omega| < \Omega \\ 0, & |\omega| > \Omega, \end{cases}$$
 (3.1.14)

where Ω is real and positive. Then,

$$f_{\Omega}(t) = \frac{1}{2\pi} \int_{-\Omega}^{\Omega} e^{i\omega t} d\omega = \frac{\Omega}{\pi} \frac{\sin(\Omega t)}{\Omega t}.$$
 (3.1.15)

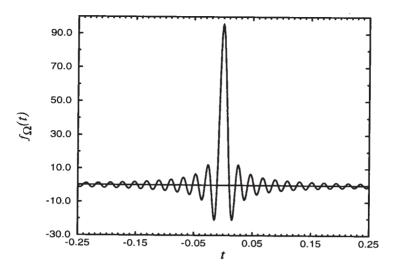


Figure 3.1.2: Graph of the function given in (3.1.15) for $\Omega = 300$.

Figure 3.1.2 illustrates $f_{\Omega}(t)$ for a large value of Ω . We observe that as $\Omega \to \infty$, $f_{\Omega}(t)$ becomes very large near t=0 as well as very narrow. On the other hand, $f_{\Omega}(t)$ rapidly approaches zero as |t| increases. Therefore, we may consider the delta function as the limit:

$$\delta(t) = \lim_{\Omega \to \infty} \frac{\sin(\Omega t)}{\pi t}$$
 (3.1.16)

or

$$\delta(t) = \begin{cases} \infty, & t = 0 \\ 0, & t \neq 0. \end{cases}$$
 (3.1.17)

Because the Fourier transform of the delta function equals one,

$$\int_{-\infty}^{\infty} \delta(t)e^{-i\omega t}dt = 1.$$
 (3.1.18)

Since (3.1.18) must hold for any ω , we take $\omega = 0$ and find that

$$\int_{-\infty}^{\infty} \delta(t) dt = 1. \tag{3.1.19}$$

Thus, the area under the delta function equals unity. Taking (3.1.17) into account, we can also write (3.1.19) as

$$\int_{-a}^{b} \delta(t) dt = 1, \qquad a, b > 0.$$
 (3.1.20)

Finally,

$$\int_{a}^{b} f(t)\delta(t-t_0) dt = f(t_0), \tag{3.1.21}$$

if $a < t_0 < b$. This follows from the law of the mean of integrals.

We may also use several other functions with equal validity to represent the delta function. These include the limiting case of the following rectangular or triangular distributions:

$$\delta(t) = \lim_{\epsilon \to 0} \begin{cases} \frac{1}{\epsilon}, & |t| < \frac{\epsilon}{2} \\ 0, & |t| > \frac{\epsilon}{2} \end{cases}$$
 (3.1.22)

or

$$\delta(t) = \lim_{\epsilon \to 0} \begin{cases} \frac{1}{\epsilon} \left(1 - \frac{|t|}{\epsilon} \right), & |t| < \epsilon \\ 0, & |t| > \epsilon \end{cases}$$
 (3.1.23)

and the Gaussian function:

$$\delta(t) = \lim_{\epsilon \to 0} \frac{\exp(-\pi t^2/\epsilon)}{\sqrt{\epsilon}}.$$
 (3.1.24)

Note that the delta function is an even function.

Problems

1. Show that the Fourier transform of

$$f(t) = e^{-a|t|}, \qquad a > 0,$$

is

$$F(\omega) = \frac{2a}{\omega^2 + a^2}.$$

Now plot the amplitude and phase spectra for this transform.

2. Show that the Fourier transform of

$$f(t) = te^{-a|t|}, \qquad a > 0,$$

is

$$F(\omega) = -\frac{4a\omega i}{(\omega^2 + a^2)^2}.$$

Now plot the amplitude and phase spectra for this transform.

3. Show that the Fourier transform of

$$f(t) = \begin{cases} e^{2t}, & t < 0\\ e^{-t}, & t > 0 \end{cases}$$

is

$$F(\omega) = \frac{3}{(2 - i\omega)(1 + i\omega)}.$$

Now plot the amplitude and phase spectra for this transform.

4. Show that the Fourier transform of

$$f(t) = \begin{cases} e^{-(1+i)t}, & t > 0 \\ -e^{(1-i)t}, & t < 0 \end{cases}$$

is

$$F(\omega) = \frac{-2i(\omega+1)}{(\omega+1)^2+1}.$$

Now plot the amplitude and phase spectra for this transform.

5. Show that the Fourier transform of

$$f(t) = \begin{cases} \cos(at), & |t| < 1\\ 0, & |t| > 1 \end{cases}$$

is

$$F(\omega) = \frac{\sin(\omega - a)}{\omega - a} + \frac{\sin(\omega + a)}{\omega + a}.$$

Now plot the amplitude and phase spectra for this transform.

6. Show that the Fourier transform of

$$f(t) = \begin{cases} \sin(t), & 0 \le t < 1 \\ 0, & \text{otherwise} \end{cases}$$

is

$$F(\omega) = -\frac{1}{2} \left[\frac{1 - \cos(\omega - 1)}{\omega - 1} + \frac{\cos(\omega + 1) - 1}{\omega + 1} \right]$$
$$-\frac{i}{2} \left[\frac{\sin(\omega - 1)}{\omega - 1} - \frac{\sin(\omega + 1)}{\omega + 1} \right].$$

Now plot the amplitude and phase spectra for this transform.

7. Show that the Fourier transform of

$$f(t) = \begin{cases} 1 - t/\tau, & 0 \le t < 2\tau \\ 0, & \text{otherwise} \end{cases}$$

is

$$F(\omega) = \frac{2e^{-i\omega t}}{i\omega} \left[\frac{\sin(\omega \tau)}{\omega \tau} - \cos(\omega \tau) \right]$$

Now plot the amplitude and phase spectra for this transform.

8. The integral representation⁵ of the modified Bessel function $K_{\nu}(\)$ is

$$K_{\nu}\left(a|\omega|\right) = \frac{\Gamma\left(\nu + \frac{1}{2}\right)(2a)^{\nu}}{|\omega|^{\nu}\Gamma\left(\frac{1}{2}\right)} \int_{0}^{\infty} \frac{\cos(\omega t)}{(t^{2} + a^{2})^{\nu + 1/2}} dt,$$

where $\Gamma($) is the gamma function, $\nu \geq 0$ and a > 0. Use this relationship to show that

$$\mathcal{F}\left[\frac{1}{(t^2+a^2)^{\nu+1/2}}\right] = \frac{2|\omega|^{\nu}\Gamma\left(\frac{1}{2}\right)K_{\nu}\left(a|\omega|\right)}{\Gamma\left(\nu+\frac{1}{2}\right)\left(2a\right)^{\nu}}.$$

9. Show that the Fourier transform of a constant K is $2\pi\delta(\omega)K$.

3.2 FOURIER TRANSFORMS CONTAINING THE DELTA FUNCTION

In the previous section we stressed the fact that such simple functions as cosine and sine are not absolutely integrable. Does this mean that these functions do not possess a Fourier transform? In this section we shall show that certain functions can still have a Fourier transform even though we cannot compute them directly.

The reason why we can find the Fourier transform of certain functions that are not absolutely integrable lies with the introduction of the delta function because

$$\int_{-\infty}^{\infty} \delta(\omega - \omega_0) e^{it\omega} d\omega = e^{i\omega_0 t}$$
 (3.2.1)

for all t. Thus, the inverse of the Fourier transform $\delta(\omega - \omega_0)$ is the complex exponential $e^{i\omega_0 t}/2\pi$ or

$$\mathcal{F}\left(e^{i\omega_0 t}\right) = 2\pi\delta(\omega - \omega_0). \tag{3.2.2}$$

This yields immediately the result that

$$\mathcal{F}(1) = 2\pi\delta(\omega), \tag{3.2.3}$$

if we set $\omega_0 = 0$. Thus, the Fourier transform of 1 is an impulse at $\omega = 0$ with weight 2π . Because the Fourier transform equals zero for all $\omega \neq 0$, f(t) = 1 does not contain a nonzero frequency and is consequently a DC signal.

⁵ Watson, G. N., 1966: A Treatise on the Theory of Bessel Functions, Cambridge University Press, Cambridge, p. 185.

Another set of transforms arises from Euler's formula because we have that

$$\mathcal{F}[\sin(\omega_0 t)] = \frac{1}{2i} \left[\mathcal{F} \left(e^{i\omega_0 t} \right) - \mathcal{F} \left(e^{-i\omega_0 t} \right) \right] \tag{3.2.4}$$

$$= \frac{\pi}{i} \left[\delta(\omega - \omega_0) - \delta(\omega + \omega_0) \right] \tag{3.2.5}$$

$$= -\pi i \delta(\omega - \omega_0) + \pi i \delta(\omega + \omega_0) \tag{3.2.6}$$

and

$$\mathcal{F}[\cos(\omega_0 t)] = \frac{1}{2} \left[\mathcal{F} \left(e^{i\omega_0 t} \right) + \mathcal{F} \left(e^{-i\omega_0 t} \right) \right]$$
(3.2.7)

$$= \pi \left[\delta(\omega - \omega_0) + \delta(\omega + \omega_0) \right]. \tag{3.2.8}$$

Note that although the amplitude spectra of $\sin(\omega_0 t)$ and $\cos(\omega_0 t)$ are the same, their phase spectra are different.

Let us consider the Fourier transform of any arbitrary periodic function. Recall that any such function f(t) with period 2L can be rewritten as the complex Fourier series:

$$f(t) = \sum_{n = -\infty}^{\infty} c_n e^{in\omega_0 t}, \qquad (3.2.9)$$

where $\omega_0 = \pi/L$. The Fourier transform of f(t) is

$$F(\omega) = \mathcal{F}[f(t)] = \sum_{n=-\infty}^{\infty} 2\pi c_n \delta(\omega - n\omega_0). \tag{3.2.10}$$

Therefore, the Fourier transform of any arbitrary periodic function is a sequence of impulses with weight $2\pi c_n$ located at $\omega = n\omega_0$ with $n = 0, \pm 1, \pm 2, \ldots$ Thus, the Fourier series and transform of a periodic function are closely related.

• Example 3.2.1: Fourier transform of the sign function

Consider the sign function

$$\operatorname{sgn}(t) = \begin{cases} 1, & t > 0 \\ 0, & t = 0 \\ -1, & t < 0. \end{cases}$$
 (3.2.11)

The function is not absolutely integrable. However, let us approximate it by $e^{-\epsilon|t|}\operatorname{sgn}(t)$, where ϵ is a small positive number. This new function is absolutely integrable and we have that

$$\mathcal{F}[\operatorname{sgn}(t)] = \lim_{\epsilon \to 0} \left[-\int_{-\infty}^{0} e^{\epsilon t} e^{-i\omega t} dt + \int_{0}^{\infty} e^{-\epsilon t} e^{-i\omega t} dt \right] \quad (3.2.12)$$

$$= \lim_{\epsilon \to 0} \left(\frac{-1}{\epsilon - i\omega} + \frac{1}{\epsilon + i\omega} \right). \tag{3.2.13}$$

If $\omega \neq 0$, (3.2.13) equals $2/i\omega$. If $\omega = 0$, (3.2.13) equals 0 because

$$\lim_{\epsilon \to 0} \left(\frac{-1}{\epsilon} + \frac{1}{\epsilon} \right) = 0. \tag{3.2.14}$$

Thus, we conclude that

$$\mathcal{F}[\operatorname{sgn}(t)] = \begin{cases} 2/i\omega, & \omega \neq 0 \\ 0, & \omega = 0. \end{cases}$$
 (3.2.15)

• Example 3.2.2: Fourier transform of the step function

An important function in transform methods is the (Heaviside) step function:

$$H(t) = \begin{cases} 1, & t > 0 \\ 0, & t < 0. \end{cases}$$
 (3.2.16)

In terms of the sign function it can be written

$$H(t) = \frac{1}{2} + \frac{1}{2} \operatorname{sgn}(t).$$
 (3.2.17)

Because the Fourier transforms of 1 and $\operatorname{sgn}(t)$ are $2\pi\delta(\omega)$ and $2/i\omega$, respectively, we have that

$$\mathcal{F}[H(t)] = \pi \delta(\omega) + \frac{1}{i\omega}.$$
 (3.2.18)

These transforms are used in engineering but the presence of the delta function requires extra care to ensure their proper use.

Problems

1. Verify that

$$\mathcal{F}[\sin(\omega_0 t)H(t)] = \frac{\omega_0}{\omega_0^2 - \omega^2} + \frac{\pi i}{2} [\delta(\omega + \omega_0) - \delta(\omega - \omega_0)].$$

2. Verify that

$$\mathcal{F}[\cos(\omega_0 t)H(t)] = \frac{i\omega}{\omega_0^2 - \omega^2} + \frac{\pi}{2}[\delta(\omega + \omega_0) + \delta(\omega - \omega_0)].$$

3.3 PROPERTIES OF FOURIER TRANSFORMS

In principle we can compute any Fourier transform from the definition. However, it is far more efficient to derive some simple relationships that relate transforms to each other. This is the purpose of this section.

Linearity

If f(t) and g(t) are functions with Fourier transforms $F(\omega)$ and $G(\omega)$, respectively, then

$$\mathcal{F}[c_1 f(t) + c_2 g(t)] = c_1 F(\omega) + c_2 G(\omega), \tag{3.3.1}$$

where c_1 and c_2 are (real or complex) constants.

This result follows from the integral definition:

$$\mathcal{F}[c_1 f(t) + c_2 g(t)] = \int_{-\infty}^{\infty} [c_1 f(t) + c_2 g(t)] e^{-i\omega t} dt$$

$$= c_1 \int_{-\infty}^{\infty} f(t) e^{-i\omega t} dt + c_2 \int_{-\infty}^{\infty} g(t) e^{-i\omega t} dt$$
 (3.3.3)
$$= c_1 F(\omega) + c_2 G(\omega).$$
 (3.3.4)

Time shifting

If f(t) is a function with a Fourier transform $F(\omega)$, then $\mathcal{F}[f(t-\tau)] = e^{-i\omega\tau}F(\omega)$.

This follows from the definition of the Fourier transform:

$$\mathcal{F}[f(t-\tau)] = \int_{-\infty}^{\infty} f(t-\tau)e^{-i\omega t}dt = \int_{-\infty}^{\infty} f(x)e^{-i\omega(x+\tau)}dx \quad (3.3.5)$$
$$= e^{-i\omega\tau} \int_{-\infty}^{\infty} f(x)e^{-i\omega x}dx = e^{-i\omega\tau}F(\omega). \quad (3.3.6)$$

• Example 3.3.1

The Fourier transform of $f(t) = \cos(at)H(t)$ is $F(\omega) = i\omega/(a^2 - \omega^2) + \pi[\delta(\omega + a) + \delta(\omega - a)]/2$. Therefore,

$$\mathcal{F}\{\cos[a(t-k)]H(t-k)\} = e^{-ik\omega}\mathcal{F}[\cos(at)H(t)]$$
 (3.3.7)

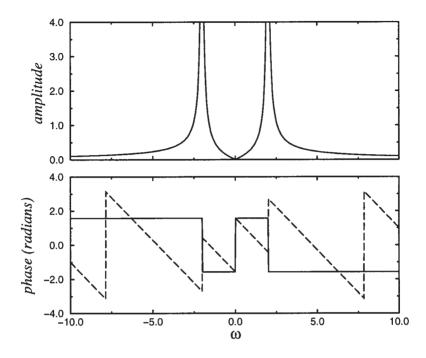


Figure 3.3.1: The amplitude and phase spectra of the Fourier transform for $\cos(2t)H(t)$ (solid line) and $\cos[2(t-1)]H(t-1)$ (dashed line). The amplitude becomes infinite at $\omega = \pm 2$.

or

$$\mathcal{F}\{\cos[a(t-k)]H(t-k)\} = \frac{i\omega e^{-ik\omega}}{a^2 - \omega^2} + \frac{\pi}{2}e^{-ik\omega}[\delta(\omega+a) + \delta(\omega-a)].$$
(3.3.8)

In Figure 3.3.1 we present the amplitude and phase spectra for $\cos(2t)$ H(t) (the solid line) while the dashed line gives these spectra for $\cos[2(t-1)]H(t-1)$. This figure shows that the amplitude spectra are identical (why?) while the phase spectra are considerably different.

Scaling factor

Let f(t) be a function with a Fourier transform $F(\omega)$ and k be a real, nonzero constant. Then $\mathcal{F}[f(kt)] = F(\omega/k)/|k|$.

From the definition of the Fourier transform:

$$\mathcal{F}[f(kt)] = \int_{-\infty}^{\infty} f(kt)e^{-i\omega t}dt = \frac{1}{|k|} \int_{-\infty}^{\infty} f(x)e^{-i(\omega/k)x}dx = \frac{1}{|k|} F\left(\frac{\omega}{k}\right). \tag{3.3.9}$$

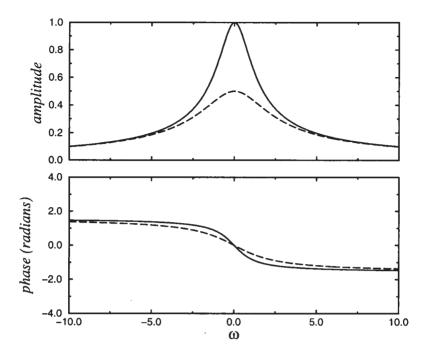


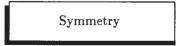
Figure 3.3.2: The amplitude and phase spectra of the Fourier transform for $e^{-t}H(t)$ (solid line) and $e^{-2t}H(t)$ (dashed line).

• Example 3.3.2

The Fourier transform of $f(t) = e^{-t}H(t)$ is $F(\omega) = 1/(1 + \omega i)$. Therefore, the Fourier transform for $f(at) = e^{-at}H(t)$, a > 0, is

$$\mathcal{F}[f(at)] = \left(\frac{1}{a}\right) \left(\frac{1}{1 + i\omega/a}\right) = \frac{1}{a + \omega i}.$$
 (3.3.10)

In Figure 3.3.2 we present the amplitude and phase spectra for $e^{-t}H(t)$ (solid line) while the dashed line gives these spectra for $e^{-2t}H(t)$. This figure shows that the amplitude spectra has decreased by a factor of two for $e^{-2t}H(t)$ compared to $e^{-t}H(t)$ while the differences in the phase are smaller.



If the function f(t) has the Fourier transform $F(\omega)$, then $\mathcal{F}[F(t)] = 2\pi f(-\omega)$.

From the definition of the inverse Fourier transform,

$$f(t) = \frac{1}{2\pi} \int_{-\infty}^{\infty} F(\omega) e^{i\omega t} d\omega = \frac{1}{2\pi} \int_{-\infty}^{\infty} F(x) e^{ixt} dx.$$
 (3.3.11)

Then

$$2\pi f(-\omega) = \int_{-\infty}^{\infty} F(x)e^{-i\omega x}dx = \int_{-\infty}^{\infty} F(t)e^{-i\omega t}dt = \mathcal{F}[F(t)].$$
(3.3.12)

• Example 3.3.3

The Fourier transform of $1/(1+t^2)$ is $\pi e^{-|\omega|}$. Therefore,

$$\mathcal{F}\left(\pi e^{-|t|}\right) = \frac{2\pi}{1+\omega^2} \tag{3.3.13}$$

or

$$\mathcal{F}\left(e^{-|t|}\right) = \frac{2}{1+\omega^2}.\tag{3.3.14}$$

Derivatives of functions

Let $f^{(k)}(t), k = 0, 1, 2, \ldots, n-1$, be continuous and $f^{(n)}(t)$ be piecewise continuous. Let $|f^{(k)}(t)| \leq Ke^{-bt}, b > 0, 0 \leq t < \infty; |f^{(k)}(t)| \leq Me^{at}, a > 0, -\infty < t \leq 0, k = 0, 1, \ldots, n$. Then, $\mathcal{F}[f^{(n)}(t)] = (i\omega)^n F(\omega)$. We begin by noting that if the transform $\mathcal{F}[f'(t)]$ exists, then

$$\mathcal{F}[f'(t)] = \int_{-\infty}^{\infty} f'(t)e^{-i\omega t}dt$$
 (3.3.15)

$$= \int_{-\infty}^{\infty} f'(t)e^{\omega_i t} [\cos(\omega_r t) - i\sin(\omega_r t)] dt$$
 (3.3.16)

$$= (-\omega_i + i\omega_r) \int_{-\infty}^{\infty} f(t)e^{\omega_i t} [\cos(\omega_r t) - i\sin(\omega_r t)] dt \quad (3.3.17)$$

$$= i\omega \int_{-\infty}^{\infty} f(t)e^{-i\omega t}dt = i\omega F(\omega). \tag{3.3.18}$$

Finally,

$$\mathcal{F}[f^{(n)}(t)] = i\omega \mathcal{F}[f^{(n-1)}(t)] = (i\omega)^2 \mathcal{F}[f^{(n-2)}(t)] = \dots = (i\omega)^n F(\omega).$$
(3.3.19)

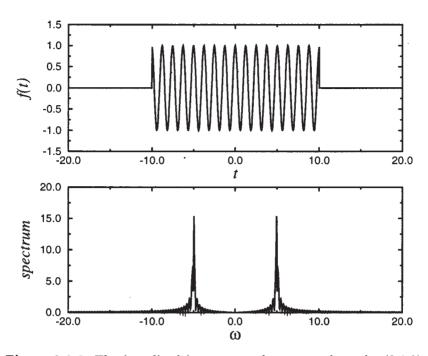


Figure 3.3.3: The (amplitude) spectrum of a rectangular pulse (3.1.9) with a half width a = 10 that has been modulated with $\cos(5t)$.

• Example 3.3.4

The Fourier transform of $f(t)=1/(1+t^2)$ is $F(\omega)=\pi e^{-|\omega|}$. Therefore,

$$\mathcal{F}\left[-\frac{2t}{(1+t^2)^2}\right] = i\omega\pi e^{-|\omega|} \tag{3.3.20}$$

or

$$\mathcal{F}\left[\frac{t}{(1+t^2)^2}\right] = -\frac{i\omega\pi}{2}e^{-|\omega|}.$$
 (3.3.21)

Modulation

In communications a popular method of transmitting information is by amplitude modulation (AM). In this process some signal is carried according to the expression $f(t)e^{i\omega_0t}$, where ω_0 is the carrier frequency and f(t) is some arbitrary function of time whose amplitude spectrum peaks at some frequency that is usually small compared to ω_0 . We now

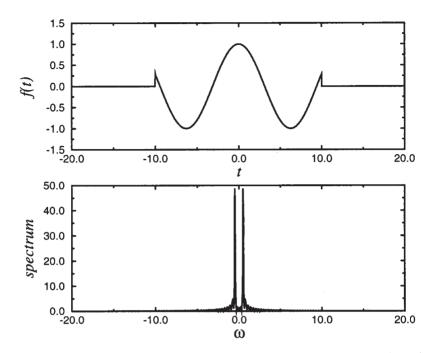


Figure 3.3.4: The (amplitude) spectrum of a rectangular pulse (3.1.9) with a half width a = 10 that has been modulated with $\cos(t/2)$.

want to show that the Fourier transform of $f(t)e^{i\omega_0 t}$ is $F(\omega - \omega_0)$, where $F(\omega)$ is the Fourier transform of f(t).

We begin by using the definition of the Fourier transform:

$$\mathcal{F}[f(t)e^{i\omega_0 t}] = \int_{-\infty}^{\infty} f(t)e^{i\omega_0 t}e^{-i\omega t}dt = \int_{-\infty}^{\infty} f(t)e^{-i(\omega-\omega_0)t}dt \quad (3.3.22)$$
$$= F(\omega-\omega_0). \quad (3.3.23)$$

Therefore, if we have the spectrum of a particular function f(t), then the Fourier transform of the modulated function $f(t)e^{i\omega_0t}$ is the same as that for f(t) except that it is now centered on the frequency ω_0 rather than on the zero frequency.

• Example 3.3.5

Let us determine the Fourier transform of a square pulse modulated by a cosine wave as shown in Figures 3.3.3 and 3.3.4. Because $\cos(\omega_0 t) = \frac{1}{2} [e^{i\omega_0 t} + e^{-i\omega_0 t}]$ and the Fourier transform of a square pulse is $F(\omega) = 2\sin(\omega a)/\omega$,

$$\mathcal{F}[f(t)\cos(\omega_0 t)] = \frac{\sin[(\omega - \omega_0)a]}{\omega - \omega_0} + \frac{\sin[(\omega + \omega_0)a]}{\omega + \omega_0}.$$
 (3.3.24)

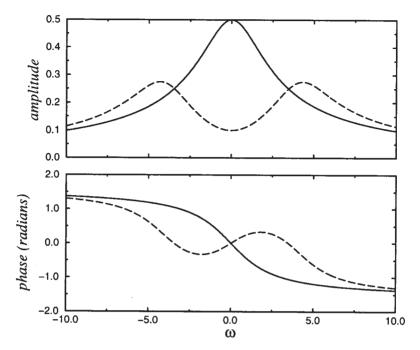


Figure 3.3.5: The amplitude and phase spectra of the Fourier transform for $e^{-2t}H(t)$ (solid line) and $e^{-2t}\cos(4t)H(t)$ (dashed line).

Therefore, the Fourier transform of the modulated pulse equals one half of the sum of the pulse centered on ω_0 and the other that of the pulse centered on $-\omega_0$. See Figures 3.3.3 and 3.3.4.

In many practical situations, $\omega_0 \gg \pi/a$. In this case we may consider that the two terms are completely independent from each other and the contribution from the peak at $\omega = \omega_0$ has a negligible effect on the peak at $\omega = -\omega_0$.

Example 3.3.6

The Fourier transform of $f(t)=e^{-bt}H(t)$ is $F(\omega)=1/(b+i\omega)$. Therefore,

$$\mathcal{F}[e^{-bt}\cos(at)H(t)] = \frac{1}{2}\mathcal{F}\left(e^{iat}e^{-bt} + e^{-iat}e^{-bt}\right)$$

$$= \frac{1}{2}\left(\frac{1}{b+i\omega'}\Big|_{\omega'=\omega=a} + \frac{1}{b+i\omega'}\Big|_{\omega'=\omega=a}\right)$$
(3.3.25)

$$\mathcal{F}[e^{-bt}\cos(at)H(t)] = \frac{1}{2} \left[\frac{1}{(b+i\omega) - ai} + \frac{1}{(b+i\omega) + ai} \right]$$
 (3.3.27)

$$=\frac{b+i\omega}{(b+i\omega)^2+a^2}. (3.3.28)$$

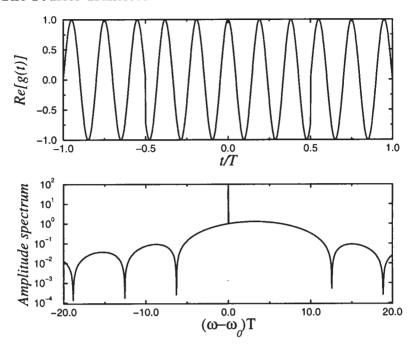


Figure 3.3.6: The (amplitude) spectrum $|G(\omega)|/T$ of a frequency-modulated signal (shown top) using the parameters $\omega_1 T = 2\pi$ and $\omega_0 T = 10\pi$. The transform becomes undefined at $\omega = \omega_0$.

We have illustrated this result using $e^{-2t}H(t)$ and $e^{-2t}\cos(4t)H(t)$ in Figure 3.3.5.

• Example 3.3.7: Frequency modulation

In contrast to amplitude modulation, frequency modulation (FM) transmits information by instantaneous variations of the carrier frequency. It may be expressed mathematically as $\exp\left[i\int_{-\infty}^t f(\tau)\,d\tau + iC\right]e^{i\omega_0t}$, where C is a constant. To illustrate this concept, let us find the Fourier transform of a simple frequency modulation:

$$f(t) = \begin{cases} \omega_1, & |t| < T/2 \\ 0, & |t| > T/2 \end{cases}$$
 (3.3.29)

and $C = -\omega_1 T/2$. In this case, the signal in the time domain is

$$g(t) = \exp\left[i\int_{-\infty}^{t} f(\tau) d\tau + iC\right] e^{i\omega_0 t}$$
 (3.3.30)

$$= \begin{cases} e^{-i\omega_1 T/2} e^{i\omega_0 t}, & t < -T/2 \\ e^{i\omega_1 t} e^{i\omega_0 t}, & -T/2 < t < T/2 \\ e^{i\omega_1 T/2} e^{i\omega_0 t}, & t > T/2. \end{cases}$$
(3.3.31)

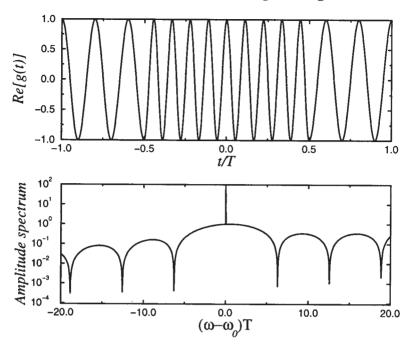


Figure 3.3.7: The (amplitude) spectrum $|G(\omega)|/T$ of a frequency-modulated signal (shown top) using the parameters $\omega_1 T = 8\pi$ and $\omega_0 T = 10\pi$. The transform becomes undefined at $\omega = \omega_0$.

We have illustrated this signal in Figures 3.3.6 and 3.3.7.

The Fourier transform of the signal $G(\omega)$ equals

$$G(\omega) = e^{-i\omega_1 T/2} \int_{-\infty}^{-T/2} e^{i(\omega_0 - \omega)t} dt + \int_{-T/2}^{T/2} e^{i(\omega_0 + \omega_1 - \omega)t} dt + e^{i\omega_1 T/2} \int_{T/2}^{\infty} e^{i(\omega_0 - \omega)t} dt$$

$$= e^{-i\omega_1 T/2} \int_{-\infty}^{0} e^{i(\omega_0 - \omega)t} dt + e^{i\omega_1 T/2} \int_{0}^{\infty} e^{i(\omega_0 - \omega)t} dt + e^{-i\omega_1 T/2} \int_{0}^{\infty} e^{i(\omega_0 - \omega)t} dt + \int_{-T/2}^{T/2} e^{i(\omega_0 + \omega_1 - \omega)t} dt + e^{-i\omega_1 T/2} \int_{0}^{T/2} e^{i(\omega_0 - \omega)t} dt + \int_{-T/2}^{T/2} e^{i(\omega_0 - \omega)t} dt.$$

$$(3.3.33)$$

Applying the fact that

$$\int_0^\infty e^{\pm i\alpha t} dt = \pi \delta(\alpha) \pm \frac{i}{\alpha}, \qquad (3.3.34)$$

$$G(\omega) = \pi \delta(\omega - \omega_0) \left[e^{i\omega_1 T/2} + e^{-i\omega_1 T/2} \right]$$

$$+ \frac{\left[e^{i(\omega_0 + \omega_1 - \omega)T/2} - e^{-i(\omega_0 + \omega_1 - \omega)T/2} \right]}{i(\omega_0 + \omega_1 - \omega)}$$

$$- \frac{\left[e^{i(\omega_0 + \omega_1 - \omega)T/2} - e^{-i(\omega_0 + \omega_1 - \omega)T/2} \right]}{i(\omega_0 - \omega)}$$

$$= 2\pi \delta(\omega - \omega_0) \cos(\omega_1 T/2) + \frac{2\omega_1 \sin[(\omega - \omega_0 - \omega_1)T/2]}{(\omega - \omega_0)(\omega - \omega_0 - \omega_1)}.$$
 (3.3.36)

In Figures 3.3.6 and 3.3.7 we have illustrated the amplitude spectrum for various parameters. In general, the transform is not symmetric, with an increasing number of humped curves as $\omega_1 T$ increases.

Parseval's equality

In applying Fourier methods to practical problems we may encounter a situation where we are interested in computing the energy of a system. Energy is usually expressed by the integral $\int_{-\infty}^{\infty} |f(t)|^2 dt$. Can we compute this integral if we only have the Fourier transform of $F(\omega)$?

From the definition of the inverse Fourier transform

$$f(t) = \frac{1}{2\pi} \int_{-\infty}^{\infty} F(\omega) e^{i\omega t} d\omega, \qquad (3.3.37)$$

we have that

$$\int_{-\infty}^{\infty} |f(t)|^2 dt = \frac{1}{2\pi} \int_{-\infty}^{\infty} f(t) \left[\int_{-\infty}^{\infty} F(\omega) e^{i\omega t} d\omega \right] dt.$$
 (3.3.38)

Interchanging the order of integration on the right side of (3.3.38),

$$\int_{-\infty}^{\infty} |f(t)|^2 dt = \frac{1}{2\pi} \int_{-\infty}^{\infty} F(\omega) \left[\int_{-\infty}^{\infty} f(t) e^{i\omega t} dt \right] d\omega.$$
 (3.3.39)

However,

$$F^*(\omega) = \int_{-\infty}^{\infty} f(t)e^{i\omega t}dt.$$
 (3.3.40)

Therefore,

$$\int_{-\infty}^{\infty} |f(t)|^2 dt = \frac{1}{2\pi} \int_{-\infty}^{\infty} |F(\omega)|^2 d\omega.$$
 (3.3.41)

This is Parseval's equality⁶ as it applies to Fourier transforms. The quantity $|F(\omega)|^2$ is called the power spectrum.

• Example 3.3.8

In Example 3.1.1, we showed that the Fourier transform for a unit rectangular pulse between -a < t < a is $2\sin(\omega a)/\omega$. Therefore, by Parseval's equality,

$$\frac{2}{\pi} \int_{-\infty}^{\infty} \frac{\sin^2(\omega a)}{\omega^2} \, d\omega = \int_{-a}^{a} 1^2 \, dt = 2a \tag{3.3.42}$$

or

$$\int_{-\infty}^{\infty} \frac{\sin^2(\omega a)}{\omega^2} d\omega = \pi a. \tag{3.3.43}$$

Poisson's summation formula

If f(x) is integrable over $(-\infty, \infty)$, there exists a relationship between the function and its Fourier transform, commonly called *Poisson's summation formula*.⁷

We begin by inventing a periodic function g(x) defined by

$$g(x) = \sum_{k=-\infty}^{\infty} f(x + 2\pi k).$$
 (3.3.44)

Because g(x) is a periodic function of 2π , it can be represented by the complex Fourier series:

$$g(x) = \sum_{n=-\infty}^{\infty} c_n e^{inx}$$
 (3.3.45)

or

$$g(0) = \sum_{k=-\infty}^{\infty} f(2\pi k) = \sum_{n=-\infty}^{\infty} c_n.$$
 (3.3.46)

⁶ Apparently first derived by Rayleigh, J. W., 1889: On the character of the complete radiation at a given temperature. *Philos. Mag.*, Ser. 5, 27, 460-469.

⁷ Poisson, S. D., 1823: Suite du mémoire sur les intégrales définies et sur la sommation des séries. *J. École Polytech.*, **19**, 404–509. See page 451.

Computing c_n , we find that

$$c_{n} = \frac{1}{2\pi} \int_{-\pi}^{\pi} g(x)e^{-inx} dx = \frac{1}{2\pi} \int_{-\pi}^{\pi} \sum_{k=-\infty}^{\infty} f(x+2k\pi)e^{-inx} dx$$

$$= \frac{1}{2\pi} \sum_{k=-\infty}^{\infty} \int_{-\pi}^{\pi} f(x+2k\pi)e^{-inx} dx = \frac{1}{2\pi} \int_{-\infty}^{\infty} f(x)e^{-inx} dx$$

$$= \frac{F(n)}{2\pi},$$
(3.3.48)

where $F(\omega)$ is the Fourier transform of f(x). Substituting (3.3.49) into (3.3.46), we obtain

$$\sum_{k=-\infty}^{\infty} f(2\pi k) = \frac{1}{2\pi} \sum_{n=-\infty}^{\infty} F(n)$$
 (3.3.50)

or

$$\sum_{k=-\infty}^{\infty} f(\alpha k) = \frac{1}{\alpha} \sum_{n=-\infty}^{\infty} F\left(\frac{2\pi n}{\alpha}\right).$$
 (3.3.51)

• Example 3.3.9

One of the popular uses of Poisson's summation formula is the evaluation of infinite series. For example, let $f(x) = 1/(a^2 + x^2)$ with a real and nonzero. Then, $F(\omega) = \pi e^{-|a\omega|}/|a|$ and

$$\sum_{k=-\infty}^{\infty} \frac{1}{a^2 + (2\pi k)^2} = \frac{1}{2} \sum_{n=-\infty}^{\infty} \frac{1}{|a|} e^{-|an|} = \frac{1}{2|a|} \left(1 + 2 \sum_{n=1}^{\infty} e^{-|a|n} \right)$$

$$= \frac{1}{2|a|} \left(-1 + \frac{2}{1 - e^{-|a|}} \right) = \frac{1}{2|a|} \coth\left(\frac{|a|}{2}\right).$$
(3.3.53)

Problems

- 1. Find the Fourier transform of $1/(1+a^2t^2)$, where a is real, given that $\mathcal{F}[1/(1+t^2)] = \pi e^{-|\omega|}$.
- 2. Find the Fourier transform of $\cos(at)/(1+t^2)$, where a is real, given that $\mathcal{F}[1/(1+t^2)] = \pi e^{-|\omega|}$.
- 3. Use the fact that $\mathcal{F}[e^{-at}H(t)]=1/(a+i\omega)$ with a>0 and Parseval's equality to show that

$$\int_{-\infty}^{\infty} \frac{dx}{x^2 + a^2} = \frac{\pi}{a}.$$

4. Use the fact that $\mathcal{F}[1/(1+t^2)]=\pi e^{-|\omega|}$ and Parseval's equality to show that

$$\int_{-\infty}^{\infty} \frac{dx}{(x^2+1)^2} = \frac{\pi}{2}.$$

5. Use the function $f(t)=e^{-at}\sin(bt)H(t)$ with a>0 and Parseval's equality to show that

$$2\int_0^\infty \frac{dx}{(x^2 + a^2 - b^2)^2 + 4a^2b^2} = \int_{-\infty}^\infty \frac{dx}{(x^2 + a^2 - b^2)^2 + 4a^2b^2}$$
$$= \frac{\pi}{2a(a^2 + b^2)}.$$

6. Using the modulation property and $\mathcal{F}[e^{-bt}H(t)]=1/(b+i\omega)$, show that

$$\mathcal{F}\left[e^{-bt}\sin(at)H(t)\right] = \frac{a}{(b+i\omega)^2 + a^2}.$$

Plot and compare the amplitude and phase spectra for $e^{-t}H(t)$ and $e^{-t}\sin(2t) H(t)$.

7. Use Poisson's summation formula to prove that

$$\sum_{n=-\infty}^{\infty} e^{-ianT} = \frac{2\pi}{T} \sum_{n=-\infty}^{\infty} \delta\left(\frac{2\pi n}{T} - a\right),\,$$

where $\delta($) is the Dirac delta function.

3.4 INVERSION OF FOURIER TRANSFORMS

Having focused on the Fourier transform in the previous sections, we consider in detail the inverse Fourier transform in this section. Recall that the improper integral (3.1.6) defines the inverse. Consequently one method of inversion is direct integration.

• Example 3.4.1

Let us find the inverse of $F(\omega) = \pi e^{-|\omega|}$. From the definition of the inverse Fourier transform.

$$f(t) = \frac{1}{2\pi} \int_{-\infty}^{\infty} \pi e^{-|\omega|} e^{i\omega t} d\omega$$
 (3.4.1)

$$= \frac{1}{2} \int_{-\infty}^{0} e^{(1+it)\omega} d\omega + \frac{1}{2} \int_{0}^{\infty} e^{(-1+it)\omega} d\omega$$
 (3.4.2)

$$= \frac{1}{2} \left[\frac{e^{(1+it)\omega}}{1+it} \Big|_{-\infty}^{0} + \frac{e^{(-1+it)\omega}}{-1+it} \Big|_{0}^{\infty} \right]$$
 (3.4.3)

$$=\frac{1}{2}\left[\frac{1}{1+it} - \frac{1}{-1+it}\right] = \frac{1}{1+t^2}.$$
 (3.4.4)

Another method for inverting Fourier transforms is rewriting the Fourier transform using partial fractions so that we can use transform tables. The following example illustrates this technique.

• Example 3.4.2

Let us invert the transform

$$F(\omega) = \frac{1}{(1 + i\omega)(1 - 2i\omega)^2}.$$
 (3.4.5)

We begin by rewriting (3.4.5) as

$$F(\omega) = \frac{1}{9} \left[\frac{1}{1 + i\omega} + \frac{2}{1 - 2i\omega} + \frac{6}{(1 - 2i\omega)^2} \right]$$
 (3.4.6)

$$= \frac{1}{9(1+i\omega)} + \frac{1}{\frac{1}{2}-i\omega} + \frac{1}{6(\frac{1}{2}-i\omega)^2}.$$
 (3.4.7)

Using Table 3.1.1, we invert (3.4.7) term by term and find that

$$f(t) = \frac{1}{9}e^{-t}H(t) + \frac{1}{9}e^{t/2}H(-t) - \frac{1}{6}te^{t/2}H(-t).$$
 (3.4.8)

Although we may find the inverse by direct integration or partial fractions, in many instances the Fourier transform does not lend itself to these techniques. On the other hand, if we view the inverse Fourier transform as a line integral along the real axis in the complex ω -plane, then perhaps some of the techniques that we developed in Chapter 1 might be applicable to this problem. To this end, we rewrite the inversion integral (3.1.6) as

$$f(t) = \frac{1}{2\pi} \int_{-\infty}^{\infty} F(\omega) e^{it\omega} d\omega = \frac{1}{2\pi} \oint_{C} F(z) e^{itz} dz - \frac{1}{2\pi} \int_{C_{R}} F(z) e^{itz} dz,$$
(3.4.9)

where C denotes a closed contour consisting of the entire real axis plus a new contour C_R that joins the point $(\infty,0)$ to $(-\infty,0)$. There are countless possibilities for C_R . For example, it could be the loop $(\infty,0)$ to (∞,R) to $(-\infty,R)$ to $(-\infty,0)$ with R>0. However, any choice of C_R must be such that we can compute $\int_{C_R} F(z)e^{itz}\,dz$. When we take that constraint into account, the number of acceptable contours decrease to just a few. The best is given by $Jordan's\ lemma$:

Jordan's lemma: Suppose that, on a circular arc C_R with radius R and center at the origin, $f(z) \to 0$ uniformly as $R \to \infty$. Then

(1)
$$\lim_{R \to \infty} \int_{C_R} f(z)e^{imz} dz = 0, \qquad (m > 0) \qquad (3.4.10)$$

if C_R lies in the first and/or second quadrant;

(2)
$$\lim_{R \to \infty} \int_{C_R} f(z) e^{-imz} dz = 0, \qquad (m > 0) \qquad (3.4.11)$$

if C_R lies in the third and/or fourth quadrant;

(3)
$$\lim_{R \to \infty} \int_{C_R} f(z)e^{mz} dz = 0, \qquad (m > 0) \qquad (3.4.12)$$

if C_R lies in the second and/or third quadrant; and

(4)
$$\lim_{R \to \infty} \int_{C_R} f(z)e^{-mz} dz = 0, \qquad (m > 0) \qquad (3.4.13)$$

if C_R lies in the first and/or fourth quadrant.

⁸ Jordan, C., 1894: Cours D'Analyse de l'École Polytechnique. Vol. 2, Gauthier-Villars, Paris, pp. 285-286. See also Whittaker, E. T. and Watson, G. N., 1963: A Course of Modern Analysis, Cambridge University Press, Cambridge, p. 115.

Technically, only (1) is actually Jordan's lemma while the remaining points are variations.

Proof: We shall prove the first part; the remaining portions follow by analog. We begin by noting that

$$|I_R| = \left| \int_{C_R} f(z) e^{imz} dz \right| \le \int_{C_R} |f(z)| \left| e^{imz} \right| |dz|.$$
 (3.4.14)

Now

$$|dz| = R d\theta, \quad |f(z)| \le M_R,$$
 (3.4.15)

$$\left|e^{imz}\right| = \left|\exp(imRe^{\theta i})\right| = \left|\exp\{imR[\cos(\theta) + i\sin(\theta)]\}\right| = e^{-mR\sin(\theta)}.$$
(3.4.16)

Therefore,

$$|I_R| \le RM_R \int_{\theta_0}^{\theta_1} \exp[-mR\sin(\theta)] d\theta, \qquad (3.4.17)$$

where $0 \le \theta_0 < \theta_1 \le \pi$. Because the integrand is positive, the right side of (3.4.17) is largest if we take $\theta_0 = 0$ and $\theta_1 = \pi$. Then

$$|I_R| \le RM_R \int_0^{\pi} e^{-mR\sin(\theta)} d\theta = 2RM_R \int_0^{\pi/2} e^{-mR\sin(\theta)} d\theta.$$
 (3.4.18)

We cannot evaluate the integrals in (3.4.18) as they stand. However, because $\sin(\theta) \ge 2\theta/\pi$ if $0 \le \theta \le \pi/2$, we can bound the value of the integral by

$$|I_R| \le 2RM_R \int_0^{\pi/2} e^{-2mR\theta/\pi} d\theta = \frac{\pi}{m} M_R \left(1 - e^{-mR}\right).$$
 (3.4.19)

If
$$m > 0$$
, $|I_R|$ tends to zero with M_R as $R \to \infty$.

Consider now the following inversions of Fourier transforms:

• Example 3.4.3

For our first example we find the inverse for

$$F(\omega) = \frac{1}{\omega^2 - 2ib\omega - a^2 - b^2}.$$
 (3.4.20)

From the inversion integral,

$$f(t) = \frac{1}{2\pi} \int_{-\infty}^{\infty} \frac{e^{it\omega}}{\omega^2 - 2ib\omega - a^2 - b^2} d\omega$$
 (3.4.21)

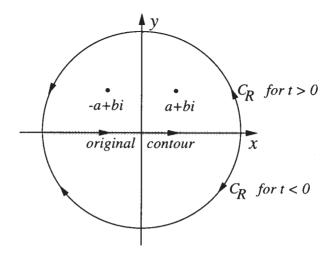


Figure 3.4.1: Contour used to find the inverse of the Fourier transform (3.4.20). The contour C consists of the line integral along the real axis plus C_R .

or

$$f(t) = \frac{1}{2\pi} \oint_C \frac{e^{itz}}{z^2 - 2ibz - a^2 - b^2} dz - \frac{1}{2\pi} \int_{C_R} \frac{e^{itz}}{z^2 - 2ibz - a^2 - b^2} dz,$$
(3.4.22)

where C denotes a closed contour consisting of the entire real axis plus C_R . Because $f(z) = 1/(z^2 - 2ibz - a^2 - b^2)$ tends to zero uniformly as $|z| \to \infty$ and m = t, the second integral in (3.4.22) will vanish by Jordan's lemma if C_R is a semicircle of infinite radius in the upper half of the z-plane when t > 0 and a semicircle in the lower half of the z-plane when t < 0.

Next we must find the location and nature of the singularities. They are located at

$$z^2 - 2ibz - a^2 - b^2 = 0 (3.4.23)$$

or

$$z = \pm a + bi. \tag{3.4.24}$$

Therefore we can rewrite (3.4.22) as

$$f(t) = \frac{1}{2\pi} \oint_C \frac{e^{itz}}{(z - a - bi)(z + a - bi)} dz.$$
 (3.4.25)

Thus, all of the singularities are simple poles.

Consider now t > 0. As stated earlier, we close the line integral with an infinite semicircle in the upper half-plane. See Figure 3.4.1.

Inside this closed contour there are two singularities: $z = \pm a + bi$. For these poles,

Res
$$\left(\frac{e^{itz}}{z^2 - 2ibz - a^2 - b^2}; a + bi\right)$$

$$= \lim_{z \to a + bi} (z - a - bi) \frac{e^{itz}}{(z - a - bi)(z + a - bi)}$$

$$= \frac{e^{iat}e^{-bt}}{2a} = \frac{1}{2a}e^{-bt}[\cos(at) + i\sin(at)],$$
(3.4.27)

where we have used Euler's formula to eliminate e^{iat} . Similarly,

$$\operatorname{Res}\left(\frac{e^{itz}}{z^2 - 2ibz - a^2 - b^2}; -a + bi\right) = -\frac{1}{2a}e^{-bt}[\cos(at) - i\sin(at)].$$
(3.4.28)

Consequently the inverse Fourier transform follows from (3.4.25) after applying the residue theorem and equals

$$f(t) = -\frac{1}{2a}e^{-bt}\sin(at)$$
 (3.4.29)

for t > 0.

For t < 0 the semicircle is in the lower half-plane because the contribution from the semicircle vanishes as $R \to \infty$. Because there are no singularities within the closed contour, f(t) = 0. Therefore, we can write in general that

$$f(t) = -\frac{1}{2a}e^{-bt}\sin(at)H(t). \tag{3.4.30}$$

• Example 3.4.4

Let us find the inverse of the Fourier transform

$$F(\omega) = \frac{e^{-\omega i}}{\omega^2 + a^2},$$
 (3.4.31)

where a is real and positive.

From the inversion integral,

$$f(t) = \frac{1}{2\pi} \int_{-\infty}^{\infty} \frac{e^{i(t-1)\omega}}{\omega^2 + a^2} d\omega$$
 (3.4.32)

$$=\frac{1}{2\pi}\oint_C \frac{e^{i(t-1)z}}{z^2+a^2}dz-\frac{1}{2\pi}\int_{C_R} \frac{e^{i(t-1)z}}{z^2+a^2}dz,\qquad (3.4.33)$$

where C denotes a closed contour consisting of the entire real axis plus C_R . The contour C_R is determined by Jordan's lemma because $1/(z^2 + a^2) \to 0$ uniformly as $|z| \to \infty$. Since m = t - 1, the semicircle C_R of infinite radius lies in the upper half-plane if t > 1 and in the lower half-plane if t < 1. Thus, if t > 1,

$$f(t) = \frac{1}{2\pi} (2\pi i) \operatorname{Res} \left[\frac{e^{i(t-1)z}}{z^2 + a^2}; ai \right] = \frac{e^{-a(t-1)}}{2a}, \tag{3.4.34}$$

whereas for t < 1,

$$f(t) = \frac{1}{2\pi} (-2\pi i) \operatorname{Res} \left[\frac{e^{i(t-1)z}}{z^2 + a^2}; -ai \right] = \frac{e^{a(t-1)}}{2a}.$$
 (3.4.35)

The minus sign in front of the $2\pi i$ arises from the negative sense of the contour. We may write the inverse as the single expression:

$$f(t) = \frac{1}{2a}e^{-a|t-1|}. (3.4.36)$$

• Example 3.4.5

Let us evaluate the integral

$$\int_{-\infty}^{\infty} \frac{\cos(kx)}{x^2 + a^2} dx, \qquad (3.4.37)$$

where a, k > 0.

We begin by noting that

$$\int_{-\infty}^{\infty} \frac{\cos(kx)}{x^2 + a^2} dx = \operatorname{Re} \left(\int_{-\infty}^{\infty} \frac{e^{ikx}}{x^2 + a^2} dx \right) = \operatorname{Re} \left(\oint_{C_1} \frac{e^{ikz}}{z^2 + a^2} dz \right),$$
(3.4.38)

where C_1 denotes a line integral along the real axis from $-\infty$ to ∞ . A quick check shows that the integrand of the right side of (3.4.38) satisfies Jordan's lemma. Therefore,

$$\int_{-\infty}^{\infty} \frac{e^{ikx}}{x^2 + a^2} dx = \oint_C \frac{e^{ikz}}{z^2 + a^2} dz = 2\pi i \operatorname{Res}\left(\frac{e^{ikz}}{z^2 + a^2}; ai\right)$$
 (3.4.39)

$$= 2\pi i \lim_{z \to ai} \frac{(z - ai)e^{ikz}}{z^2 + a^2} = \frac{\pi}{a}e^{-ka},$$
 (3.4.40)

where C denotes the closed infinite semicircle in the upper half-plane. Taking the real and imaginary parts of (3.4.40),

$$\int_{-\infty}^{\infty} \frac{\cos(kx)}{x^2 + a^2} dx = \frac{\pi}{a} e^{-ka}$$
 (3.4.41)

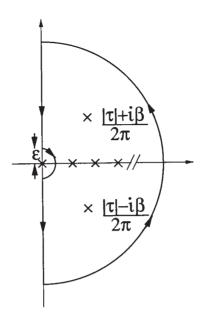


Figure 3.4.2: Contour used in Example 3.4.6.

and

$$\int_{-\infty}^{\infty} \frac{\sin(kx)}{x^2 + a^2} dx = 0.$$
 (3.4.42)

• Example 3.4.6

So far we have used only the first two points of Jordan's lemma. In this example⁹ we illustrate how the remaining two points may be applied.

Consider the contour integral

$$\oint_C \cot(\pi z) \left[\frac{e^{-cz}}{(\tau + 2\pi z)^2 + \beta^2} + \frac{e^{-cz}}{(\tau - 2\pi z)^2 + \beta^2} \right] dz,$$

where c>0 and β,τ are real. Let us evaluate this contour integral where the contour is shown in Figure 3.4.2.

⁹ Reprinted from Int. J. Heat Mass Transfer, 15, Hsieh, T. C., and R. Greif, Theoretical determination of the absorption coefficient and the total band absorptance including a specific application to carbon monoxide, 1477–1487, ©1972, with kind permission from Elsevier Science Ltd., The Boulevard, Langford Lane, Kidlington OX5 1GB, UK.

(3.4.47)

From the residue theorem,

$$\oint_{C} \cot(\pi z) \left[\frac{e^{-cz}}{(\tau + 2\pi z)^{2} + \beta^{2}} + \frac{e^{-cz}}{(\tau - 2\pi z)^{2} + \beta^{2}} \right] dz$$

$$= 2\pi i \sum_{n=1}^{\infty} \operatorname{Res} \left\{ \cot(\pi z) \left[\frac{e^{-cz}}{(\tau + 2\pi z)^{2} + \beta^{2}} + \frac{e^{-cz}}{(\tau - 2\pi z)^{2} + \beta^{2}} \right]; n \right\}$$

$$+ 2\pi i \operatorname{Res} \left\{ \cot(\pi z) \left[\frac{e^{-cz}}{(\tau + 2\pi z)^{2} + \beta^{2}} + \frac{e^{-cz}}{(\tau - 2\pi z)^{2} + \beta^{2}} \right]; \frac{|\tau| + \beta i}{2\pi} \right\}$$

$$+ 2\pi i \operatorname{Res} \left\{ \cot(\pi z) \left[\frac{e^{-cz}}{(\tau + 2\pi z)^{2} + \beta^{2}} + \frac{e^{-cz}}{(\tau - 2\pi z)^{2} + \beta^{2}} \right]; \frac{|\tau| - \beta i}{2\pi} \right\}.$$

$$(3.4.43)$$

Now

$$\operatorname{Res} \left\{ \cot(\pi z) \left[\frac{e^{-cz}}{(\tau + 2\pi z)^2 + \beta^2} + \frac{e^{-cz}}{(\tau - 2\pi z)^2 + \beta^2} \right]; n \right\}$$

$$= \lim_{z \to n} \frac{(z - n)\cos(\pi z)}{\sin(\pi z)} \lim_{z \to n} \left[\frac{e^{-cz}}{(\tau + 2\pi z)^2 + \beta^2} + \frac{e^{-cz}}{(\tau - 2\pi z)^2 + \beta^2} \right]$$

$$= \frac{1}{\pi} \left[\frac{e^{-nc}}{(\tau + 2n\pi)^2 + \beta^2} + \frac{e^{-nc}}{(\tau - 2n\pi)^2 + \beta^2} \right], \qquad (3.4.44)$$

$$\operatorname{Res} \left\{ \cot(\pi z) \left[\frac{e^{-cz}}{(\tau + 2\pi z)^2 + \beta^2} + \frac{e^{-cz}}{(\tau - 2\pi z)^2 + \beta^2} \right]; \frac{|\tau| + \beta i}{2\pi} \right\}$$

$$= \lim_{z \to (|\tau| + \beta i)/2\pi} \frac{\cot(\pi z)}{4\pi^2}$$

$$\times \left[\frac{(z - |\tau| - \beta i)e^{-cz}}{(z + \tau/2\pi)^2 + \beta^2/4\pi^2} + \frac{(z - |\tau| - \beta i)e^{-cz}}{(z - \tau/2\pi)^2 + \beta^2/4\pi^2} \right] \qquad (3.4.46)$$

$$= \frac{\cot(|\tau|/2 + \beta i/2) \exp(-c|\tau|/2\pi)[\cos(c\beta/2\pi) - i\sin(c\beta/2\pi)]}{4\pi\beta i}$$

and

$$\operatorname{Res} \left\{ \cot(\pi z) \left[\frac{e^{-cz}}{(\tau + 2\pi z)^2 + \beta^2} + \frac{e^{-cz}}{(\tau - 2\pi z)^2 + \beta^2} \right]; \frac{|\tau| - \beta i}{2\pi} \right\}$$

$$= \lim_{z \to (|\tau| - \beta i)/2\pi} \frac{\cot(\pi z)}{4\pi^2}$$

$$\times \left[\frac{(z - |\tau| + \beta i)e^{-cz}}{(z + \tau/2\pi)^2 + \beta^2/4\pi^2} + \frac{(z - |\tau| + \beta i)e^{-cz}}{(z - \tau/2\pi)^2 + \beta^2/4\pi^2} \right]$$

$$= \frac{\cot(|\tau|/2 - \beta i/2) \exp(-c|\tau|/2\pi)[\cos(c\beta/2\pi) + i\sin(c\beta/2\pi)]}{-4\pi\beta i} .$$
(3.4.49)

Therefore,

$$\oint_{C} \cot(\pi z) \left[\frac{e^{-cz}}{(\tau + 2\pi z)^{2} + \beta^{2}} + \frac{e^{-cz}}{(\tau - 2\pi z)^{2} + \beta^{2}} \right] dz$$

$$= 2i \sum_{n=1}^{\infty} \left[\frac{e^{-nc}}{(\tau + 2n\pi)^{2} + \beta^{2}} + \frac{e^{-nc}}{(\tau - 2n\pi)^{2} + \beta^{2}} \right]$$

$$+ \frac{i}{2\beta} \frac{e^{i|\tau|} + e^{\beta}}{e^{i|\tau|} - e^{\beta}} e^{-c|\tau|/2\pi} \left[\cos(c\beta/2\pi) - i\sin(c\beta/2\pi) \right]$$

$$- \frac{i}{2\beta} \frac{e^{i|\tau|} + e^{-\beta}}{e^{i|\tau|} - e^{-\beta}} e^{-c|\tau|/2\pi} \left[\cos(c\beta/2\pi) + i\sin(c\beta/2\pi) \right]$$

$$= 2i \sum_{n=1}^{\infty} \left[\frac{e^{-nc}}{(\tau + 2n\pi)^{2} + \beta^{2}} + \frac{e^{-nc}}{(\tau - 2n\pi)^{2} + \beta^{2}} \right]$$

$$- \frac{i}{\beta} \frac{\sinh(\beta) \cos(c\beta/2\pi) + \sin(|\tau|) \sin(c\beta/2\pi)}{\cosh(\beta) - \cos(\tau)} e^{-c|\tau|/2\pi}, \quad (3.4.51)$$

where $\cot(\alpha) = i(e^{2i\alpha} + 1)/(e^{2i\alpha} - 1)$ and we have made extensive use of Euler's formula.

Let us now evaluate the contour integral by direct integration. The contribution from the integration along the semicircle at infinity vanishes according to Jordan's lemma. Indeed that is why this particular contour was chosen. Therefore,

$$\oint_{C} \cot(\pi z) \left[\frac{e^{-cz}}{(\tau + 2\pi z)^{2} + \beta^{2}} + \frac{e^{-cz}}{(\tau - 2\pi z)^{2} + \beta^{2}} \right] dz$$

$$= \int_{i\infty}^{i\epsilon} \cot(\pi z) \left[\frac{e^{-cz}}{(\tau + 2\pi z)^{2} + \beta^{2}} + \frac{e^{-cz}}{(\tau - 2\pi z)^{2} + \beta^{2}} \right] dz$$

$$+ \int_{C_{\epsilon}} \cot(\pi z) \left[\frac{e^{-cz}}{(\tau + 2\pi z)^{2} + \beta^{2}} + \frac{e^{-cz}}{(\tau - 2\pi z)^{2} + \beta^{2}} \right] dz$$

$$+ \int_{-i\epsilon}^{-i\infty} \cot(\pi z) \left[\frac{e^{-cz}}{(\tau + 2\pi z)^{2} + \beta^{2}} + \frac{e^{-cz}}{(\tau - 2\pi z)^{2} + \beta^{2}} \right] dz.$$
(3.4.52)

Now, because z = iy,

$$\int_{i\infty}^{i\epsilon} \cot(\pi z) \left[\frac{e^{-cz}}{(\tau + 2\pi z)^2 + \beta^2} + \frac{e^{-cz}}{(\tau - 2\pi z)^2 + \beta^2} \right] dz$$

$$= \int_{\infty}^{\epsilon} \coth(\pi y) \left[\frac{e^{-icy}}{(\tau + 2\pi iy)^2 + \beta^2} + \frac{e^{-icy}}{(\tau - 2\pi iy)^2 + \beta^2} \right] dy$$

$$= -2 \int_{\infty}^{\infty} \frac{\coth(\pi y)(\tau^2 + \beta^2 - 4\pi^2 y^2)e^{-icy}}{(\tau^2 + \beta^2 - 4\pi^2 y^2)^2 + 16\pi^2 \tau^2 y^2} dy, \qquad (3.4.54)$$

$$\int_{-i\epsilon}^{-i\infty} \cot(\pi z) \left[\frac{e^{-cz}}{(\tau + 2\pi z)^2 + \beta^2} + \frac{e^{-cz}}{(\tau - 2\pi z)^2 + \beta^2} \right] dz$$

$$= \int_{-\epsilon}^{-\infty} \coth(\pi y) \left[\frac{e^{-icy}}{(\tau + 2\pi i y)^2 + \beta^2} + \frac{e^{-icy}}{(\tau - 2\pi i y)^2 + \beta^2} \right] dy$$
(3.4.55)

$$=2\int_{\epsilon}^{\infty} \frac{\coth(\pi y)(\tau^2 + \beta^2 - 4\pi^2 y^2)e^{i\epsilon y}}{(\tau^2 + \beta^2 - 4\pi^2 y^2)^2 + 16\pi^2 \tau^2 y^2} dy$$
 (3.4.56)

and

$$\int_{C_{\epsilon}} \cot(\pi z) \left[\frac{e^{-cz}}{(\tau + 2\pi z)^2 + \beta^2} + \frac{e^{-cz}}{(\tau - 2\pi z)^2 + \beta^2} \right] dz$$

$$= \int_{\pi/2}^{-\pi/2} \left[\frac{1}{\pi \epsilon e^{\theta i}} - \frac{\pi \epsilon e^{\theta i}}{3} - \cdots \right] \epsilon i e^{\theta i} d\theta$$

$$\times \left[\frac{\exp(-c\epsilon e^{\theta i})}{(\tau + 2\pi \epsilon e^{\theta i})^2 + \beta^2} + \frac{\exp(-c\epsilon e^{\theta i})}{(\tau - 2\pi \epsilon e^{\theta i})^2 + \beta^2} \right] . (3.4.57)$$

In the limit of $\epsilon \to 0$,

$$\oint_{C} \cot(\pi z) \left[\frac{e^{-cz}}{(\tau + 2\pi z)^{2} + \beta^{2}} + \frac{e^{-cz}}{(\tau - 2\pi z)^{2} + \beta^{2}} \right] dz$$

$$= 4i \int_{0}^{\infty} \frac{\coth(\pi y)(\tau^{2} + \beta^{2} - 4\pi^{2}y^{2})\sin(cy)}{(\tau^{2} + \beta^{2} - 4\pi^{2}y^{2})^{2} + 16\pi^{2}\tau^{2}y^{2}} dy - \frac{2i}{\tau^{2} + \beta^{2}} (3.4.58)$$

$$= 2i \sum_{n=1}^{\infty} \left[\frac{e^{-nc}}{(\tau + 2n\pi)^{2} + \beta^{2}} + \frac{e^{-nc}}{(\tau - 2n\pi)^{2} + \beta^{2}} \right]$$

$$- \frac{i}{\beta} \frac{\sinh(\beta)\cos(c\beta/2\pi) + \sin(|\tau|)\sin(c\beta/2\pi)}{\cosh(\beta) - \cos(\tau)} e^{-c|\tau|/2\pi} (3.4.59)$$

or

$$4 \int_{0}^{\infty} \frac{\coth(\pi y)(\tau^{2} + \beta^{2} - 4\pi^{2}y^{2})\sin(cy)}{(\tau^{2} + \beta^{2} - 4\pi^{2}y^{2})^{2} + 16\pi^{2}\tau^{2}y^{2}} dy$$

$$= 2 \sum_{n=1}^{\infty} \left[\frac{e^{-nc}}{(\tau + 2n\pi)^{2} + \beta^{2}} + \frac{e^{-nc}}{(\tau - 2n\pi)^{2} + \beta^{2}} \right]$$

$$- \frac{1}{\beta} \frac{\sinh(\beta)\cos(c\beta/2\pi) + \sin(|\tau|)\sin(c\beta/2\pi)}{\cosh(\beta) - \cos(\tau)} e^{-c|\tau|/2\pi}$$

$$+ \frac{2}{\tau^{2} + \beta^{2}}.$$
(3.4.60)

If we let $y = x/2\pi$,

$$\frac{\beta}{\pi} \int_0^\infty \frac{\coth(x/2)(\tau^2 + \beta^2 - x^2)\sin(cx/2\pi)}{(\tau^2 + \beta^2 - x^2)^2 + 4\tau^2 x^2} dx$$

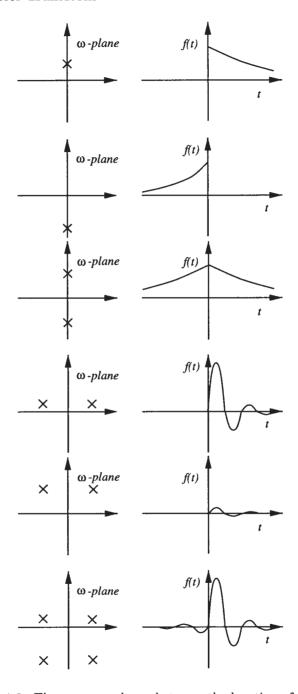


Figure 3.4.3: The correspondence between the location of the simple poles of the Fourier transform $F(\omega)$ and the behavior of f(t).

$$= 2\beta \sum_{n=1}^{\infty} \left[\frac{e^{-nc}}{(\tau + 2n\pi)^2 + \beta^2} + \frac{e^{-nc}}{(\tau - 2n\pi)^2 + \beta^2} \right] - \frac{\sinh(\beta)\cos(c\beta/2\pi) + \sin(|\tau|)\sin(c\beta/2\pi)}{\cosh(\beta) - \cos(\tau)} e^{-c|\tau|/2\pi} + \frac{2\beta}{\tau^2 + \beta^2}.$$
 (3.4.61)

• Example 3.4.7

An additional benefit of understanding inversion by the residue method is the ability to qualitatively anticipate the inverse by knowing the location of the poles of $F(\omega)$. This intuition is important because many engineering analyses discuss stability and performance entirely in terms of the properties of the system's Fourier transform. In Figure 3.4.3 we have graphed the location of the poles of $F(\omega)$ and the corresponding f(t). The student should go through the mental exercise of connecting the two pictures.

Problems

1. Use direct integration to find the inverse of the Fourier transform

$$F(\omega) = \frac{i\omega\pi}{2}e^{-|\omega|}.$$

Use partial fractions to invert the following Fourier transforms:

$$2. \quad \frac{1}{(1+i\omega)(1+2i\omega)}$$

3.
$$\frac{1}{(1+i\omega)(1-i\omega)}$$
5.
$$\frac{1}{(1+i\omega)(1+2i\omega)^2}$$

4.
$$\frac{i\omega}{(1+i\omega)(1+2i\omega)}$$

$$5. \quad \frac{1}{(1+i\omega)(1+2i\omega)^2}$$

By taking the appropriate closed contour, find the inverse of the following Fourier transform by contour integration. The parameter a is real and positive.

$$6. \quad \frac{1}{\omega^2 + a^2}$$

7.
$$\frac{\omega}{\omega^2 + a^2}$$

8.
$$\frac{\omega}{(\omega^2 + a^2)^2}$$

$$9. \quad \frac{\omega^2}{(\omega^2 + a^2)^2}$$

$$10. \quad \frac{1}{\omega^2 - 3i\omega - 3}$$

11.
$$\frac{1}{(\omega - ia)^{2n+2}}$$

12.
$$\frac{\omega^2}{(\omega^2 - 1)^2 + 4a^2\omega^2}$$

13.
$$\frac{3}{(2-\omega i)(1+\omega i)}$$

14. Find the inverse of $F(\omega) = \cos(\omega)/(\omega^2 + a^2)$, a > 0, by first rewriting the transform as

$$F(\omega) = \frac{e^{i\omega}}{2(\omega^2 + a^2)} + \frac{e^{-i\omega}}{2(\omega^2 + a^2)}$$

and then using the residue theorem on each term.

15. As we shall show shortly, Fourier transforms can be used to solve differential equations. During the solution of the heat equation, Taitel et al.¹⁰ had to invert the Fourier transform

$$F(\omega) = \frac{\cosh(y\sqrt{\omega^2 + 1})}{\sqrt{\omega^2 + 1} \sinh(y\sqrt{\omega^2 + 1}/2)},$$

where y and p are real. Show that they should have found

$$f(t) = \frac{e^{-|t|}}{p} + \frac{2}{p} \sum_{n=1}^{\infty} \frac{(-1)^n}{\sqrt{1 + 4n^2 \pi^2/p^2}} \cos\left(\frac{2n\pi y}{p}\right) e^{-\sqrt{1 + 4n^2 \pi^2/p^2}} |t|.$$

In this case, our time variable t was their spatial variable $x - \xi$.

16. Find the inverse of the Fourier transform

$$F(\omega) = \left[\cos\left\{\frac{\omega L}{\beta[1 + i\gamma \operatorname{sgn}(\omega)]}\right\}\right]^{-1},\,$$

where L, β , and γ are real and positive and $\operatorname{sgn}(z) = 1$ if $\operatorname{Re}(z) > 0$ and -1 if $\operatorname{Re}(z) < 0$.

Use the residue theorem to verify the following integrals:

17.

$$\int_{-\infty}^{\infty} \frac{\sin(x)}{x^2 + 4x + 5} \, dx = -\frac{\pi}{e} \sin(2)$$

18.

$$\int_0^\infty \frac{\cos(x)}{(x^2+1)^2} \, dx = \frac{\pi}{2e}$$

¹⁰ Reprinted from *Int. J. Heat Mass Transfer*, **16**, Taitel, Y., M. Bentwich and A. Tamir, Effects of upstream and downstream boundary conditions on heat (mass) transfer with axial diffusion, 359–369, ©1973, with kind permission from Elsevier Science Ltd., The Boulevard, Langford Lane, Kidlington OX5 1GB, UK.

19.

$$\int_{-\infty}^{\infty} \frac{x \sin(ax)}{x^2 + 4} dx = \pi e^{-2a}, \qquad a > 0$$

20. The concept of forced convection is normally associated with heat streaming through a duct or past an obstacle. Bentwich¹¹ wanted to show a similar transport can exist when convection results from a wave traveling through an essentially stagnant fluid. In the process of computing the amount of heating he had to prove the following identity:

$$\int_{-\infty}^{\infty} \frac{\cosh(hx) - 1}{x \sinh(hx)} \cos(ax) dx = \ln[\coth(|a|\pi/h)], \qquad h > 0.$$

Confirm his result.

3.5 CONVOLUTION

The most important property of Fourier transforms is convolution. We shall use it extensively in the solution of differential equations and the design of filters because it yields in time or space the effect of multiplying two transforms together.

The convolution operation is

$$f(t) * g(t) = \int_{-\infty}^{\infty} f(x)g(t-x) \, dx = \int_{-\infty}^{\infty} f(t-x)g(x) \, dx. \quad (3.5.1)$$

Then,

$$\begin{split} \mathcal{F}[f(t)*g(t)] &= \int_{-\infty}^{\infty} f(x) e^{-i\omega x} \left[\int_{-\infty}^{\infty} g(t-x) e^{-i\omega(t-x)} dt \right] dx \\ &= \int_{-\infty}^{\infty} f(x) G(\omega) e^{-i\omega x} dx = F(\omega) G(\omega). \end{split} \tag{3.5.2}$$

Thus, the Fourier transform of the convolution of two functions equals the product of the Fourier transforms of each of the functions.

• Example 3.5.1

Verify the convolution theorem using the functions f(t) = H(t + a) - H(t - a) and $g(t) = e^{-t}H(t)$, where a > 0.

Reprinted from Int. J. Heat Mass Transfer, 9, Bentwich, M., Convection enforced by surface and tidal waves, 663–670, ©1966, with kind permission from Elsevier Science Ltd., The Boulevard, Langford Lane, Kidlington OX5 1GB, UK.

The convolution of f(t) with g(t) is

$$f(t) * g(t) = \int_{-\infty}^{\infty} e^{-(t-x)} H(t-x) \left[H(x+a) - H(x-a) \right] dx$$
(3.5.4)

$$= e^{-t} \int_{-a}^{a} e^{x} H(t-x) dx.$$
 (3.5.5)

If t < -a, then the integrand of (3.5.5) is always zero and f(t)*g(t) = 0. If t > a,

$$f(t) * g(t) = e^{-t} \int_{-a}^{a} e^{x} dx = e^{-(t-a)} - e^{-(t+a)}.$$
 (3.5.6)

Finally, for -a < t < a,

$$f(t) * g(t) = e^{-t} \int_{-a}^{t} e^{x} dx = 1 - e^{-(t+a)}.$$
 (3.5.7)

In summary,

$$f(t) * g(t) = \begin{cases} 0, & t < -a \\ 1 - e^{-(t+a)}, & -a < t < a \\ e^{-(t-a)} - e^{-(t+a)}, & t > a. \end{cases}$$
 (3.5.8)

The Fourier transform of f(t) * g(t) is

$$\mathcal{F}[f(t) * g(t)] = \int_{-a}^{a} \left[1 - e^{-(t+a)} \right] e^{-i\omega t} dt + \int_{a}^{\infty} \left[e^{-(t-a)} - e^{-(t+a)} \right] e^{-i\omega t} dt$$
 (3.5.9)

$$=\frac{2\sin(\omega a)}{\omega} - \frac{2i\sin(\omega a)}{1+\omega i}$$
 (3.5.10)

$$=\frac{2\sin(\omega a)}{\omega}\left(\frac{1}{1+\omega i}\right)=F(\omega)G(\omega) \qquad (3.5.11)$$

and the convolution theorem is true for this special case.

• Example 3.5.2

Let us consider the convolution of $f(t) = f_{+}(t)H(t)$ with $g(t) = g_{+}H(t)$. Note that both of the functions are nonzero only for t > 0.

From the definition of convolution,

$$f(t) * g(t) = \int_{-\infty}^{\infty} f_{+}(t-x)H(t-x)g_{+}(x)H(x) dx \quad (3.5.12)$$
$$= \int_{0}^{\infty} f_{+}(t-x)H(t-x)g_{+}(x) dx. \quad (3.5.13)$$

For t < 0, the integrand is always zero and f(t) * g(t) = 0. For t > 0,

$$f(t) * g(t) = \int_0^t f_+(t - x)g_+(x) dx.$$
 (3.5.14)

Therefore, in general,

$$f(t) * g(t) = \left[\int_0^t f_+(t-x)g_+(x) \, dx \right] H(t). \tag{3.5.15}$$

This is the definition of convolution that we will use for Laplace transforms where all of the functions equal zero for t < 0.

Problems

1. Show that

$$e^{-t}H(t) * e^{-t}H(t) = te^{-t}H(t).$$

2. Show that

$$e^{-t}H(t) * e^{t}H(-t) = \frac{1}{2}e^{-|t|}.$$

3. Show that

$$e^{-t}H(t) * e^{-2t}H(t) = (e^{-t} - e^{-2t})H(t).$$

4. Show that

$$e^{t}H(-t) * [H(t) - H(t-2)] = \begin{cases} e^{t} - e^{t-2}, & t < 0\\ 1 - e^{t-2}, & 0 < t < 2\\ 0, & t > 2. \end{cases}$$

5. Show that

$$[H(t) - H(t-2)] * [H(t) - H(t-2)] = \begin{cases} 0, & t < 0 \\ t, & 0 < t < 2 \\ 4 - t, & 2 < t < 4 \\ 0, & t > 4. \end{cases}$$

6. Show that

$$e^{-|t|} * e^{-|t|} = (1 + |t|)e^{-|t|}.$$

7. Prove that the convolution of two Dirac delta functions is a Dirac delta function.

3.6 SOLUTION OF ORDINARY DIFFERENTIAL EQUATIONS BY FOURIER TRANSFORMS

As with Laplace transforms, we may use Fourier transforms to solve ordinary differential equations. However, this method gives only the particular solution and we must find the complementary solution separately.

Consider the differential equations

$$y' + y = \frac{1}{2}e^{-|t|}, \quad -\infty < t < \infty.$$
 (3.6.1)

Taking the Fourier transform of both sides of (3.6.1),

$$i\omega Y(\omega) + Y(\omega) = \frac{1}{\omega^2 + 1},$$
 (3.6.2)

where we have used the derivative rule (3.3.19) to obtain the transform of y' and $Y(\omega) = \mathcal{F}[y(t)]$. Therefore,

$$Y(\omega) = \frac{1}{(\omega^2 + 1)(1 + \omega i)}.$$
 (3.6.3)

Applying the inversion integral to (3.6.3),

$$y(t) = \frac{1}{2\pi} \int_{-\infty}^{\infty} \frac{e^{it\omega}}{(\omega^2 + 1)(1 + \omega i)} d\omega.$$
 (3.6.4)

We evaluate (3.6.4) by contour integration. For t > 0 we close the line integral with an infinite semicircle in the upper half of the ω -plane. The integration along this arc equals zero by Jordan's lemma. Within this closed contour we have a second-order pole at z = i. Therefore,

Res
$$\left[\frac{e^{itz}}{(z^2+1)(1+zi)};i\right] = \lim_{z \to i} \frac{d}{dz} \left[(z-i)^2 \frac{e^{itz}}{i(z-i)^2(z+i)} \right]$$
(3.6.5)
= $\frac{te^{-t}}{2i} + \frac{e^{-t}}{4i}$ (3.6.6)

and

$$y(t) = \frac{1}{2\pi} (2\pi i) \left[\frac{te^{-t}}{2i} + \frac{e^{-t}}{4i} \right] = \frac{e^{-t}}{4} (2t+1).$$
 (3.6.7)

For t < 0, we again close the line integral with an infinite semicircle but this time it is in the lower half of the ω -plane. The contribution from the line integral along the arc vanishes by Jordan's lemma. Within the contour, we have a simple pole at z = -i. Therefore,

Res
$$\left[\frac{e^{itz}}{(z^2+1)(1+zi)}; -i\right] = \lim_{z \to -i} (z+i) \frac{e^{itz}}{i(z+i)(z-i)^2} = -\frac{e^t}{4i}$$
(3.6.8)

and

$$y(t) = \frac{1}{2\pi}(-2\pi i)\left(-\frac{e^t}{4i}\right) = \frac{e^t}{4}.$$
 (3.6.9)

The minus sign in front of the $2\pi i$ results from the contour being taken in the negative sense. Using the step function, we can combine (3.6.7) and (3.6.9) into the single expression

$$y(t) = \frac{1}{4}e^{-|t|} + \frac{1}{2}te^{-t}H(t). \tag{3.6.10}$$

Note that we have only found the particular or forced solution to (3.6.1). The most general solution therefore requires that we add the complementary solution Ae^{-t} , yielding

$$y(t) = Ae^{-t} + \frac{1}{4}e^{-|t|} + \frac{1}{2}te^{-t}H(t).$$
 (3.6.11)

The arbitrary constant A would be determined by the initial condition which we have not specified.

Consider now a more general problem of

$$y' + y = f(t), \quad -\infty < t < \infty,$$
 (3.6.12)

where we assume that f(t) has the Fourier transform $F(\omega)$. Then the Fourier-transformed solution to (3.6.12) is

$$Y(\omega) = \frac{1}{1 + \omega i} F(\omega) = G(\omega) F(\omega)$$
 (3.6.13)

or

$$y(t) = g(t) * f(t),$$
 (3.6.14)

where $g(t) = \mathcal{F}^{-1}[1/(1+\omega i)] = e^{-t}H(t)$. Thus, we can obtain our solution in one of two ways. First, we can take the Fourier transform of f(t), multiply this transform by $G(\omega)$, and finally compute the inverse. The second method requires a convolution of f(t) with g(t). Which method is easiest depends upon f(t) and g(t).

The function g(t) may also be viewed as the particular solution of (3.6.12) resulting from the forcing function $\delta(t)$, the Dirac delta function, because $\mathcal{F}[\delta(t)] = 1$. Traditionally this forced solution g(t) is called the

Green's function and $G(\omega)$ is called the frequency response or steady-state transfer function of our system. Engineers often extensively study the frequency response in their analysis rather than the Green's function because the frequency response is easier to obtain experimentally and the output from a linear system is just the product of two transforms [see (3.6.13)] rather than an integration.

In summary, we may use Fourier transforms to find particular solutions to differential equations. The complete solution consists of this particular solution plus any homogeneous solution that we need to satisfy the initial conditions. Convolution of the Green's function with the forcing function also gives the particular solution.

• Example 3.6.1: Spectrum of a damped harmonic oscillator

Second-order differential equations are ubiquitous in engineering. In electrical engineering many electrical circuits are governed by second-order, linear ordinary differential equations. In mechanical engineering they arise during the application of Newton's second law. For example, in mechanics the damped oscillations of a mass m attached to a spring with a spring constant k and damped with a velocity dependent resistance is govern by the equation

$$my'' + cy' + ky = f(t),$$
 (3.6.15)

where y(t) denotes the displacement of the oscillator from its equilibrium position, c denotes the damping coefficient and f(t) denotes the forcing.

Assuming that both f(t) and y(t) have Fourier transforms, let us analyze this system by finding its frequency response. We begin our analysis by solving for the Green's function g(t) which is given by

$$mg'' + cg' + kg = \delta(t),$$
 (3.6.16)

because the Green's function is the response of a system to a delta function forcing. Taking the Fourier transform of both sides of (3.6.16), the frequency response is

$$G(\omega) = \frac{1}{k + ic\omega - m\omega^2} = \frac{1/m}{\omega_0^2 + ic\omega/m - \omega^2},$$
 (3.6.17)

where $\omega_0^2=k/m$ is the natural frequency of the system. The most useful quantity to plot is the frequency response or

$$|G(\omega)| = \frac{\omega_0^2}{k\sqrt{(\omega^2 - \omega_0^2)^2 + \omega^2 \omega_0^2(c^2/km)}}$$
 (3.6.18)

$$=\frac{1}{k\sqrt{[(\omega/\omega_0)^2-1]^2+(c^2/km)(\omega/\omega_0)^2}}.$$
 (3.6.19)

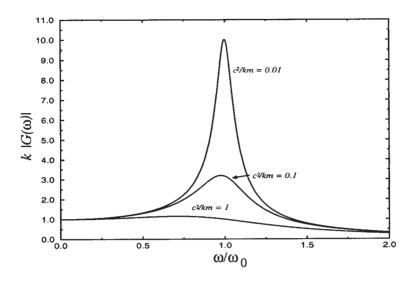


Figure 3.6.1: The variation of the frequency response for a damped harmonic oscillator as a function of driving frequency ω . See the text for the definition of the parameters.

In Figure 3.6.1 we have plotted with frequence response for different c^2/km 's. Note that as the damping becomes larger, the sharp peak at $\omega = \omega_0$ essentially vanishes. As $c^2/km \to 0$, we obtain a very finely tuned response curve.

Let us now find the Green's function. From the definition of the inverse Fourier transform,

$$mg(t) = -\frac{1}{2\pi} \int_{-\infty}^{\infty} \frac{e^{i\omega t}}{\omega^2 - ic\omega/m - \omega_0^2} d\omega \qquad (3.6.20)$$

$$= -\frac{1}{2\pi} \int_{-\infty}^{\infty} \frac{e^{i\omega t}}{(\omega - \omega_1)(\omega - \omega_2)} d\omega, \qquad (3.6.21)$$

where

$$\omega_{1,2}=\pm\sqrt{\omega_0^2-\gamma^2}+\gamma i \hspace{1.5cm} (3.6.22)$$

and $\gamma = c/2m > 0$. We can evaluate (3.6.21) by residues. Clearly the poles always lie in the upper half of the ω -plane. Thus, if t < 0 in (3.6.21) we can close the line integration along the real axis with a semicircle of infinite radius in the lower half of the ω -plane by Jordan's lemma. Because the integrand is analytic within the closed contour, g(t) = 0 for t < 0. This is simply the causality condition, 12 the impulse

¹² The principle stating that an event cannot precede its cause.

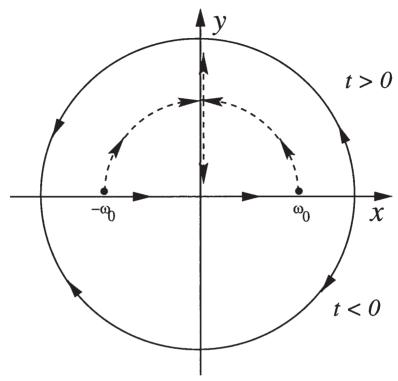


Figure 3.6.2: The migration of the poles of the frequency response of a damped harmonic oscillator as a function of γ .

forcing being the cause of the excitation. Clearly, causality is closely connected with the analyticity of the frequency response in the lower half of the ω -plane.

If t > 0, we close the line integration along the real axis with a semicircle of infinite radius in the upper half of the ω -plane and obtain

$$mg(t) = 2\pi i \left(-\frac{1}{2\pi}\right) \left\{ \operatorname{Res} \left[\frac{e^{izt}}{(z-\omega_1)(z-\omega_2)}; \omega_1 \right] + \operatorname{Res} \left[\frac{e^{izt}}{(z-\omega_1)(z-\omega_2)}; \omega_2 \right] \right\}$$
(3.6.23)
$$= \frac{-i}{\omega_1 - \omega_2} \left(e^{i\omega_1 t} - e^{i\omega_2 t} \right)$$
(3.6.24)
$$= \frac{e^{-\gamma t} \sin\left(t\sqrt{\omega_0^2 - \gamma^2} \right)}{\sqrt{(z^2 - z^2)^2}} H(t).$$
(3.6.25)

Let us now examine the damped harmonic oscillator by describing the migration of the poles $\omega_{1,2}$ in the complex ω -plane as γ increase from 0 to ∞ . See Figure 3.6.2. For $\gamma \ll \omega_0$ (weak damping), the poles $\omega_{1,2}$ are very near to the real axis, above the points $\pm \omega_0$, respectively. This corresponds to the narrow resonance band discussed earlier and we have an underdamped harmonic oscillator. As γ increases from 0 to ω_0 , the poles approach the positive imaginary axis, moving along a semicircle of radius ω_0 centered at the origin. They coalesce at the point $i\omega_0$ for $\gamma=\omega_0$, yielding repeated roots, and we have a critically damped oscillator. For $\gamma>\omega_0$, the poles move in opposite directions along the positive imaginary axis; one of them approaches the origin, while the other tends to $i\infty$ as $\gamma\to\infty$. The solution then has two purely decaying, overdamped solutions.

During the early 1950s, a similar diagram was invented by Evans¹³ where the movement of closed-loop poles is plotted for all values of a system parameter, usually the gain. This root-locus method is very popular in system control theory for two reasons. First, the investigator can easily determine the contribution of a particular closed-loop pole to the transient response. Second, he may determine the manner in which open-loop poles or zeros should be introduced or their location modified so that he will achieve a desired performance characteristic for his system.

• Example 3.6.2: Low frequency filter

Consider the ordinary differential equation

$$Ry' + \frac{1}{C}y = f(t),$$
 (3.6.26)

where R and C are real, positive constants. If y(t) denotes current, then (3.6.26) would be the equation that gives the voltage across a capacitor in a RC circuit. Let us find the frequency response and Green's function for this system.

We begin by writing (3.6.26) as

$$Rg' + \frac{1}{C}g = \delta(t),$$
 (3.6.27)

where g(t) denotes the Green's function. If the Fourier transform of g(t) is $G(\omega)$, the frequency response $G(\omega)$ is given by

$$i\omega RG(\omega) + \frac{G(\omega)}{C} = 1$$
 (3.6.28)

¹³ Evans, W. R., 1948: Graphical analysis of control systems. *Trans. AIEE*, **67**, 547–551; Evans, W. R., 1954: *Control-System Dynamics*, McGraw-Hill, New York.

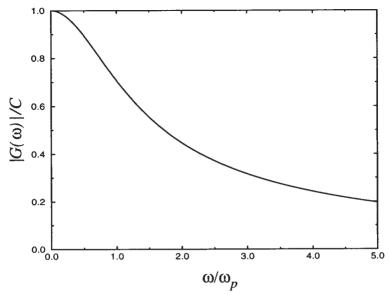


Figure 3.6.3: The variation of the frequency response (3.6.30) as a function of driving frequency ω . See the text for the definition of the parameters.

or

$$G(\omega) = \frac{1}{i\omega R + 1/C} = \frac{C}{1 + i\omega RC}$$
 (3.6.29)

and

$$|G(\omega)| = \frac{C}{\sqrt{1 + \omega^2 R^2 C^2}} = \frac{C}{\sqrt{1 + \omega^2 / \omega_p^2}},$$
 (3.6.30)

where $\omega_p = 1/(RC)$ is an intrinsic constant of the system. In Figure 3.6.3 we have plotted $|G(\omega)|$ as a function of ω . From this figure, we see that the response is largest for small ω and decreases as ω increases.

This is an example of a low frequency filter because relatively more signal passes through at lower frequencies than at higher frequencies. To understand this, let us drive the system with a forcing function that has the Fourier transform $F(\omega)$. The response of the system will be $G(\omega)F(\omega)$. Thus, that portion of the forcing function's spectrum at the lower frequencies will be relatively unaffected because $|G(\omega)|$ is near unity. However, at higher frequencies where $|G(\omega)|$ is smaller, the magnitude of the output will be greatly reduced.

Problems

Find the particular solutions for the following differential equations:

1.
$$y'' + 3y' + 2y = e^{-t}H(t)$$
 2. $y'' + 4y' + 4y = \frac{1}{2}e^{-|t|}$

3. $y'' - 4y' + 4y = e^{-t}H(t)$ 4. $y^{iv} - \lambda^4 y = \delta(x)$, where λ has a positive real part and a negative imaginary part.

Chapter 4 The Laplace Transform

The previous chapter introduced the concept of the Fourier integral. If the function is nonzero only when t>0, a similar transform, the $Laplace\ transform,^1$ exists. It is particularly useful in solving initial-value problems involving linear, constant coefficient, ordinary and partial differential equations. The present chapter develops the general properties and techniques of Laplace transforms.

4 1 DEFINITION AND ELEMENTARY PROPERTIES

Consider a function f(t) such that f(t) = 0 for t < 0. Then the Laplace integral

$$\mathcal{L}[f(t)] = F(s) = \int_0^\infty f(t)e^{-st}dt$$
 (4.1.1)

¹ The standard reference for Laplace transforms is Doetsch, G., 1950: Handbuch der Laplace-Transformation. Band 1. Theorie der Laplace-Transformation, Birkhäuser Verlag, 581 pp.; Doetsch, G., 1955: Handbuch der Laplace-Transformation. Band 2. Anwendungen der Laplace-Transformation. 1. Abteilung, Birkhäuser Verlag, 433 pp.; Doetsch, G., 1956: Handbuch der Laplace-Transformation. Band 3. Anwendungen der Laplace-Transformation. 2. Abteilung, Birkhäuser Verlag, 298 pp.

defines the Laplace transform of f(t), which we shall write $\mathcal{L}[f(t)]$ or F(s). The Laplace transform converts a function of t into a function of the transform variable s.

Not all functions have a Laplace transform because the integral (4.1.1) may fail to exist. For example, the function may have infinite discontinuities. For this reason, $f(t) = \tan(t)$ does not have a Laplace transform. We may avoid this difficulty by requiring that f(t) be piecewise continuous. That is, we can divide a finite range into a finite number of intervals in such a manner that f(t) is continuous inside each interval and approaches finite values as we approach either end of any interval from the interior.

Another unacceptable function is f(t) = 1/t because the integral (4.1.1) fails to exist. This leads to the requirement that the product $t^n|f(t)|$ is bounded near t=0 for some number n<1.

Finally |f(t)| cannot grow too rapidly or it could overwhelm the e^{-st} term. To express this, we introduce the concept of functions of exponential order. By exponential order we mean that there exists some constants, M and k, for which

$$|f(t)| \le Me^{kt} \tag{4.1.2}$$

for all t > 0. Then, the Laplace transform of f(t) exists if s, or just the real part of s, is greater than k.

In summary, the Laplace transform of f(t) exists, for sufficiently large s, provided f(t) satisfies the following conditions:

- f(t) = 0 for t < 0,
- f(t) is continuous or piece-wise continuous in every interval,
- $t^n |f(t)| < \infty$ as $t \to 0$ for some number n, where n < 1,
- $e^{-s_0t}|f(t)| < \infty$ as $t \to \infty$, for some number s_0 . The quantity s_0 is called the *abscissa of convergence*.

• Example 4.1.1

Let us find the Laplace transform of 1, e^{at} , $\sin(at)$, $\cos(at)$, and t^n from the definition of the Laplace transform. From (4.1.1), direct integration yields:

$$\mathcal{L}(1) = \int_0^\infty e^{-st} dt = -\frac{e^{-st}}{s} \Big|_0^\infty = \frac{1}{s}, \qquad s > 0,$$
 (4.1.3)

$$\mathcal{L}(e^{at}) = \int_0^\infty e^{at} e^{-st} dt = \int_0^\infty e^{-(s-a)t} dt$$
 (4.1.4)

$$= -\frac{e^{-(s-a)t}}{s-a}\bigg|_0^\infty = \frac{1}{s-a}, \qquad s > a, \tag{4.1.5}$$

$$\mathcal{L}[\sin(at)] = \int_0^\infty \sin(at)e^{-st}dt = -\frac{e^{-st}}{s^2 + a^2}[s\sin(at) + a\cos(at)]\Big|_0^\infty$$

$$= \frac{a}{s^2 + a^2}, \qquad s > 0,$$
(4.1.6)

$$\mathcal{L}[\cos(at)] = \int_0^\infty \cos(at)e^{-st}dt = \frac{e^{-st}}{s^2 + a^2}[-s\cos(at) + a\sin(at)]\Big|_0^\infty$$

$$= \frac{s}{s^2 + a^2}, \qquad s > 0$$
(4.1.8)

and

$$\mathcal{L}(t^n) = \int_0^\infty t^n e^{-st} dt = n! e^{-st} \sum_{m=0}^n \frac{t^{n-m}}{(n-m)! s^{m+1}} \bigg|_0^\infty = \frac{n!}{s^{n+1}}, \quad s > 0,$$
(4.1.10)

where n is a positive integer.

The Laplace transform inherits two important properties from its integral definition. First, the transform of a sum equals the sum of the transforms:

$$\mathcal{L}[c_1 f(t) + c_2 g(t)] = c_1 \mathcal{L}[f(t)] + c_2 \mathcal{L}[g(t)].$$
 (4.1.11)

This linearity property holds with complex numbers and functions as well.

• Example 4.1.2

Success with Laplace transforms often rests with the ability to manipulate a given transform into a form which you can invert by inspection. Consider the following examples.

Given $F(s) = 4/s^3$, then

$$F(s) = 2 \times \frac{2}{s^3}$$
 and $f(t) = 2t^2$ (4.1.12)

from (4.1.10).

 Table 4.1.1: The Laplace Transforms of Some Commonly Encountered

 Functions.

	$f(t), t \geq 0$	$\mathbf{F}(\mathbf{s})$
1.	1	$\frac{1}{s}$
2.	e^{-at}	$\frac{1}{s+a}$
3.	$\frac{1}{a}\left(1-e^{-at}\right)$	$\frac{1}{s(s+a)}$
4.	$\frac{1}{a-b}(e^{-bt}-e^{-at})$	$\frac{1}{(s+a)(s+b)}$
5.	$\frac{1}{b-a}(be^{-bt}-ae^{-at})$	$\frac{s}{(s+a)(s+b)}$
6.	$\sin(at)$	$\frac{a}{s^2+a^2}$
7.	$\cos(at)$	$\frac{s}{s^2 + a^2}$
8.	$\sinh(at)$	$\frac{a}{s^2-a^2}$
9.	$\cosh(at)$	$\frac{s}{s^2 - a^2}$
10.	$t\sin(at)$	$\frac{2as}{(s^2+a^2)^2}$
11.	$1-\cos(at)$	$\frac{a^2}{s(s^2+a^2)}$
12.	$at - \sin(at)$	$\frac{a^3}{s^2(s^2+a^2)}$
13.	$t\cos(at)$	$\frac{s^2 - a^2}{(s^2 + a^2)^2}$
14.	$\sin(at) - at\cos(at)$	$\frac{2a^3}{(s^2 + a^2)^2}$
15.	$t\sinh(at)$	$\frac{2as}{(s^2-a^2)^2}$
16.	$t\cosh(at)$	$\frac{s^2 + a^2}{(s^2 - a^2)^2}$
17.	$at \cosh(at) - \sinh(at)$	$\frac{2a^3}{(s^2-a^2)^2}$

Table 4.1.1 (contd.): The Laplace Transforms of Some Commonly Encountered Functions.

	$\mathbf{f}(\mathbf{t}), \ \mathbf{t} \geq 0$	$\mathbf{F}(\mathbf{s})$
18.	$e^{-bt}\sin(at)$	$\frac{a}{(s+b)^2 + a^2}$
19.	$e^{-bt}\cos(at)$	$\frac{s+b}{(s+b)^2+a^2}$
20.	$(1+a^2t^2)\sin(at)-\cos(at)$	$\frac{8a^3s^2}{(s^2+a^2)^3}$
21.	$\sin(at)\cosh(at) - \cos(at)\sinh(at)$	$\frac{4a^3}{s^4 + 4a^4}$
22.	$\sin(at)\sinh(at)$	$\frac{2a^2s}{s^4 + 4a^4}$
23.	$\sinh(at)-\sin(at)$	$\frac{2a^3}{s^4 - a^4}$
24.	$\cosh(at) - \cos(at)$	$\frac{2a^2s}{s^4 - a^4}$
2 5.	$\frac{a\sin(at) - b\sin(bt)}{a^2 - b^2}, a^2 \neq b^2$	$\frac{s^2}{(s^2+a^2)(s^2+b^2)}$
26.	$\frac{b\sin(at) - a\sin(bt)}{ab(b^2 - a^2)}, a^2 \neq b^2$	$\frac{1}{(s^2+a^2)(s^2+b^2)}$
27.	$\frac{\cos(at) - \cos(bt)}{b^2 - a^2}, a^2 \neq b^2$	$\frac{s}{(s^2+a^2)(s^2+b^2)}$
28.	$t^n, n \ge 0$	$\frac{n!}{s^{n+1}}$
29.	$\frac{t^{n-1}e^{-at}}{(n-1)!}, n > 0$	$\frac{1}{(s+a)^n}$
30.	$\frac{(n-1)-at}{(n-1)!}t^{n-2}e^{-at}, n > 1$	$\frac{s}{(s+a)^n}$
31.	$t^n e^{-at}, n \ge 0$	$\frac{n!}{(s+a)^{n+1}}$
32.	$\frac{2^n t^{n-(1/2)}}{1 \cdot 3 \cdot 5 \cdots (2n-1)\sqrt{\pi}}, n \ge 1$	$s^{-[n+(1/2)]}$
33.	$J_0(at)$	$\frac{1}{\sqrt{s^2 + a^2}}$

Table 4.1.1 (contd.): The Laplace Transforms of Some Commonly Encountered Functions.

	$\mathbf{f(t)}, \mathbf{t} \geq 0$	$\mathbf{F}(\mathbf{s})$
34.	$I_0(at)$	$\frac{1}{\sqrt{s^2-a^2}}$
35.	$rac{1}{\sqrt{a}} \ \mathrm{erf}(\sqrt{at})$	$\frac{1}{s\sqrt{s+a}}$
36.	$\frac{1}{\sqrt{\pi t}}e^{-at} + \sqrt{a} \operatorname{erf}(\sqrt{at})$	$\frac{\sqrt{s+a}}{s}$
37.	$\frac{1}{\sqrt{\pi t}} - ae^{a^2t} \operatorname{erfc}(a\sqrt{t})$	$\frac{1}{a+\sqrt{s}}$
38.	$e^{at} { m erfc}(\sqrt{at})$	$\frac{1}{s + \sqrt{as}}$
39.	$\frac{1}{2\sqrt{\pi t^3}}\left(e^{bt}-e^{at}\right)$	$\sqrt{s-a} - \sqrt{s-b}$
40.	$\frac{1}{\sqrt{\pi t}} + ae^{a^2t} \operatorname{erf}(a\sqrt{t})$	$\frac{\sqrt{s}}{s-a^2}$
41.	$\frac{1}{\sqrt{\pi t}}e^{at}(1+2at)$	$\frac{s}{(s-a)\sqrt{s-a}}$
42.	$\frac{1}{a}e^{a^2t}\mathrm{erf}(a\sqrt{t})$	$\frac{1}{(s-a^2)\sqrt{s}}$
43.	$\sqrt{\frac{a}{\pi t^3}}e^{-a/t}, a > 0$	$e^{-2\sqrt{as}}$
44.	$\frac{1}{\sqrt{\pi t}}e^{-a/t}, a \ge 0$	$\frac{1}{\sqrt{s}}e^{-2\sqrt{as}}$
45.	$ ext{erfc}\left(\sqrt{rac{a}{t}} ight)$, $a\geq 0$	$\frac{1}{s}e^{-2\sqrt{as}}$
46.	$2\sqrt{rac{t}{\pi}}\exp\left(-rac{a^2}{4t} ight) - a \operatorname{erfc}\!\left(rac{a}{2\sqrt{t}} ight), a\geq 0$	$\frac{e^{-a\sqrt{s}}}{s\sqrt{s}}$
47.	$-e^{b^2t+ab}\mathrm{erfc}\Big(b\sqrt{t}+\frac{a}{2\sqrt{t}}\Big)+\ \mathrm{erfc}\Big(\frac{a}{2\sqrt{t}}\Big),a\geq0$	$\frac{be^{-a\sqrt{s}}}{s(b+\sqrt{s})}$
48.	$e^{ab}e^{b^2t}\mathrm{erfc}\left(b\sqrt{t}+rac{a}{2\sqrt{t}} ight),a\geq 0$	$\frac{e^{-a\sqrt{s}}}{\sqrt{s}\left(b+\sqrt{s}\right)}$

Notes: Error function: $\operatorname{erf}(x) = \frac{2}{\pi} \int_0^x e^{-y^2} dy$

Complementary error function: $\operatorname{erfc}(x) = 1 - \operatorname{erf}(x)$

Given

$$F(s) = \frac{s+2}{s^2+1} = \frac{s}{s^2+1} + \frac{2}{s^2+1},$$
 (4.1.13)

then

$$f(t) = \cos(t) + 2\sin(t)$$
 (4.1.14)

by (4.1.7), (4.1.9), and (4.1.11).

Because

$$F(s) = \frac{1}{s(s-1)} = \frac{1}{s-1} - \frac{1}{s}$$
 (4.1.15)

by partial fractions, then

$$f(t) = e^t - 1 (4.1.16)$$

by (4.1.3), (4.1.5), and (4.1.11).

The second important property deals with derivatives. Suppose f(t) is continuous and has a piece-wise continuous derivative f'(t). Then

$$\mathcal{L}[f'(t)] = \int_0^\infty f'(t)e^{-st}dt = e^{-st}f(t)\big|_0^\infty + s\int_0^\infty f(t)e^{-st}dt \quad \textbf{(4.1.17)}$$

by integration by parts. If f(t) is of exponential order, $e^{-st}f(t)$ tends to zero as $t \to \infty$, for large enough s, so that

$$\mathcal{L}[f'(t)] = sF(s) - f(0). \tag{4.1.18}$$

Similarly, if f(t) and f'(t) are continuous, f''(t) is piece-wise continuous, and all three functions are of exponential order, then

$$\mathcal{L}[f''(t)] = s\mathcal{L}[f'(t)] - f'(0) = s^2 F(s) - sf(0) - f'(0). \tag{4.1.19}$$

In general,

$$\mathcal{L}[f^{(n)}(t)] = s^n F(s) - s^{n-1} f(0) - \dots - s f^{(n-2)}(0) - f^{(n-1)}(0)$$
 (4.1.20)

on the assumption that f(t) and its first n-1 derivatives are continuous, $f^{(n)}(t)$ is piece-wise continuous, and all are of exponential order so that the Laplace transform exists.

The converse of (4.1.20) is also of some importance. If

$$u(t) = \int_0^t f(\tau) \, d\tau, \tag{4.1.21}$$

then

$$\mathcal{L}[u(t)] = \int_0^\infty e^{-st} \left[\int_0^t f(\tau) \, d\tau \right] dt \tag{4.1.22}$$

$$= - \left. \frac{e^{-st}}{s} \int_0^t f(\tau) \, d\tau \right|_0^\infty + \frac{1}{s} \int_0^\infty f(t) e^{-st} dt \qquad (4.1.23)$$

and

$$\mathcal{L}\left[\int_0^t f(\tau) d\tau\right] = \frac{F(s)}{s},\tag{4.1.24}$$

where u(0) = 0.

Problems

Using the definition of the Laplace transform, find the Laplace transform of the following function:

1.
$$f(t) = \cosh(at)$$

$$2. f(t) = \cos^2(at)$$

3.
$$f(t) = (t+1)^2$$

4.
$$f(t) = (t+1)e^{-at}$$

5.
$$f(t) = \begin{cases} e^t, & 0 < t < 2 \\ 0, & t > 2 \end{cases}$$
 6. $f(t) = \begin{cases} \sin(t), & 0 < t < \pi \\ 0, & t > \pi \end{cases}$

6.
$$f(t) = \begin{cases} \sin(t), & 0 < t < \pi \\ 0, & t > \pi \end{cases}$$

Using your knowledge of the transform for 1, e^{at} , $\sin(at)$, $\cos(at)$, and t^n , find the Laplace transform of

7.
$$f(t) = 2\sin(t) - \cos(2t) + \cos(3) - t$$

8.
$$f(t) = t - 2 + e^{-5t} - \sin(5t) + \cos(2)$$
.

Find the inverse of the following transforms:

9.
$$F(s) = 1/(s+3)$$

10.
$$F(s) = 1/s^4$$

11.
$$F(s) = 1/(s^2 + 9)$$
 12. $F(s) = (2s + 3)/(s^2 + 9)$

13.
$$F(s) = 2/(s^2 + 1) - 15/s^3 + 2/(s + 1) - 6s/(s^2 + 4)$$

14.
$$F(s) = 3/s + 15/s^3 + (s+5)/(s^2+1) - 6/(s-2)$$
.

- 15. Verify the derivative rule for Laplace transforms using the function $f(t) = \sin(at)$.
- 16. Show that $\mathcal{L}[f(at)] = F(s/a)/a$, where $F(s) = \mathcal{L}[f(t)]$.
- 17. Using the trigonometric identity $\sin^2(x) = [1 \cos(2x)]/2$, find the Laplace transform of $f(t) = \sin^2[\pi t/(2T)]$.

4.2 THE HEAVISIDE STEP AND DIRAC DELTA FUNCTIONS

Change can occur abruptly. We throw a switch and electricity suddenly flows. In this section we introduce two functions, the Heaviside step and Dirac delta, that will give us the ability to construct complicated discontinuous functions to express these changes.

Heaviside step function

We define the Heaviside step function as

$$H(t-a) = \begin{cases} 1, & t > a \\ 0, & t < a, \end{cases}$$
 (4.2.1)

where $a \geq 0$. From this definition,

$$\mathcal{L}[H(t-a)] = \int_{a}^{\infty} e^{-st} dt = \frac{e^{-as}}{s}, \qquad s > 0.$$
 (4.2.2)

Note that this transform is identical to that for f(t) = 1 if a = 0. This should not surprise us. As pointed out earlier, the function f(t) is zero for all t < 0 by definition. Thus, when dealing with Laplace transforms f(t) = 1 and H(t) are identical. Generally we will take 1 rather than H(t) as the inverse of 1/s.

The Heaviside step function is essentially a bookkeeping device that gives us the ability to "switch on" and "switch off" a given function. For example, if we want a function f(t) to become nonzero at time t=a, we represent this process by the product f(t)H(t-a). On the other hand, if we only want the function to be "turned on" when a < t < b, the desired expression is then f(t)[H(t-a)-H(t-b)]. For t < a, both step




Figure 4.2.1: Largely a self-educated man, Oliver Heaviside (1850–1925) lived the life of a recluse. It was during his studies of the implications of Maxwell's theory of electricity and magnetism that he reinvented Laplace transforms. Initially rejected, it would require the work of Bromwich to justify its use. (Portrait courtesy of the Institution of Electrical Engineers, London.)

functions in the brackets have the value of zero. For a < t < b, the first step function has the value of unity and the second step function has the value of zero, so that we have f(t). For t > b, both step functions equal unity so that their difference is zero.

• Example 4.2.1

Quite often we need to express the graphical representation of a function by a mathematical equation. We can conveniently do this through the use of step functions in a two-step procedure. The following example illustrates this procedure.

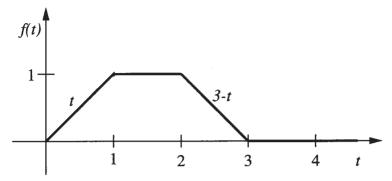


Figure 4.2.2: Graphical representation of (4.2.5).

Consider Figure 4.2.2. We would like to express this graph in terms of Heaviside step functions. We begin by introducing step functions at each point where there is a kink (discontinuity in the first derivative) or jump in the graph – in the present case at t=0, t=1, t=2, and t=3. Thus,

$$f(t) = a_0(t)H(t) + a_1(t)H(t-1) + a_2(t)H(t-2) + a_3(t)H(t-3), (4.2.3)$$

where the coefficients $a_0(t)$, $a_1(t)$,... are yet to be determined. Proceeding from left to right in Figure 4.2.2, the coefficient of each step function equals the mathematical expression that we want after the kink or jump minus the expression before the kink or jump. Thus, in the present example,

$$f(t) = (t-0)H(t) + (1-t)H(t-1) + [(3-t)-1]H(t-2) + [0-(3-t)]H(t-3)$$

$$(4.2.4)$$

or

$$f(t) = tH(t) - (t-1)H(t-1) - (t-2)H(t-2) + (t-3)H(t-3).$$
 (4.2.5)

We can easily find the Laplace transform of (4.2.5) by the "second shifting" theorem introduced in the next section.

Example 4.2.2

Laplace transforms are particularly useful in solving initial-value problems involving linear, constant coefficient, ordinary differential equations where the nonhomogeneous term is discontinuous. As we shall show in the next section, we must first rewrite the nonhomogeneous term using the Heaviside step function before we can use Laplace transforms. For example, given the nonhomogeneous ordinary differential equation:

$$y'' + 3y' + 2y = \begin{cases} t, & 0 < t < 1 \\ 0, & t > 1, \end{cases}$$
 (4.2.6)

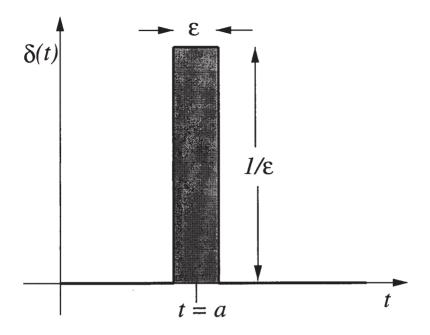


Figure 4.2.3: The Dirac delta function.

we can rewrite the right side of (4.2.6) as

$$y'' + 3y' + 2y = t - tH(t - 1)$$
(4.2.7)

$$= t - (t-1)H(t-1) - H(t-1).$$
 (4.2.8)

In Section 4.8 we will show how to solve this type of ordinary differential equation using Laplace transforms.

Dirac delta function

The second special function is the Dirac delta function or impulse function. We define it by

$$\delta(t-a) = \begin{cases} \infty, & t=a \\ 0, & t \neq a, \end{cases} \qquad \int_0^\infty \delta(t-a) \, dt = 1, \tag{4.2.9}$$

where $a \geq 0$.

A popular way of visualizing the delta function is as a very narrow rectangular pulse:

$$\delta(t-a) = \lim_{\epsilon \to 0} \begin{cases} 1/\epsilon, & 0 < |t-a| < \epsilon/2 \\ 0, & |t-a| > \epsilon/2, \end{cases}$$
 (4.2.10)

where $\epsilon > 0$ is some small number and a > 0. This pulse has a width ϵ , height $1/\epsilon$, and centered at t = a so that its area is unity. Now as this pulse shrinks in width $(\epsilon \to 0)$, its height increases so that it remains centered at t = a and its area equals unity. If we continue this process, always keeping the area unity and the pulse symmetric about t = a, eventually we obtain an extremely narrow, very large amplitude pulse at t = a. If we proceed to the limit, where the width approaches zero and the height approaches infinity (but still with unit area), we obtain the delta function $\delta(t - a)$.

The delta function was introduced earlier during our study of Fourier transforms. So what is the difference between the delta function introduced then and the delta function now? Simply put, the delta function can now only be used on the interval $[0, \infty)$. Outside of that, we shall use it very much as we did with Fourier transforms.

Using (4.2.10), the Laplace transform of the delta function is

$$\mathcal{L}[\delta(t-a)] = \int_0^\infty \delta(t-a)e^{-st}dt = \lim_{\epsilon \to 0} \frac{1}{\epsilon} \int_{a-\epsilon/2}^{a+\epsilon/2} e^{-st}dt \qquad (4.2.11)$$

$$= \lim_{\epsilon \to 0} \frac{1}{\epsilon s} \left(e^{-as+\epsilon s/2} - e^{-as-\epsilon s/2} \right) \qquad (4.2.12)$$

$$= \lim_{\epsilon \to 0} \frac{e^{-as}}{\epsilon s} \left(1 + \frac{\epsilon s}{2} + \frac{\epsilon^2 s^2}{8} + \dots - 1 + \frac{\epsilon s}{2} - \frac{\epsilon^2 s^2}{8} + \dots \right) \qquad (4.2.13)$$

$$= e^{-as}. \qquad (4.2.14)$$

In the special case when a = 0, $\mathcal{L}[\delta(t)] = 1$, a property that we will use in Section 4.9. Note that this is exactly the result that we obtained for the Fourier transform of the delta function.

If we integrate the impulse function,

$$\int_{0}^{t} \delta(\tau - a) d\tau = \begin{cases} 0, & t < a \\ 1, & t > a, \end{cases}$$
 (4.2.15)

according to whether the impulse does or does not come within the range of integration. This integral gives a result that is precisely the definition of the Heaviside step function so that we can rewrite (4.2.15)

$$\int_0^t \delta(\tau - a) \, d\tau = H(t - a). \tag{4.2.16}$$

Consequently the delta function behaves like the derivative of the step function or

$$\frac{d}{dt}\left[H(t-a)\right] = \delta(t-a). \tag{4.2.17}$$

Because the conventional derivative does not exist at a point of discontinuity, we can only make sense of (4.2.17) if we extend the definition of the derivative. Here we have extended the definition formally, but a richer and deeper understanding arises from the theory of generalized functions.²

Problems

Sketch the following functions and express them in terms of Heaviside's step functions:

1.
$$f(t) = \begin{cases} 0, & 0 \le t \le 2 \\ t - 2, & 2 \le t < 3 \\ 0, & t > 3 \end{cases}$$

2.
$$f(t) = \begin{cases} 0, & 0 < t < a \\ 1, & a < t < 2a \\ -1, & 2a < t < 3a \\ 0, & t > 3a \end{cases}$$

Rewrite the following nonhomogeneous ordinary differential equations using Heaviside's step functions.

3.
$$y'' + 3y' + 2y = \begin{cases} 0, & 0 < t < 1 \\ 1, & t > 1 \end{cases}$$

4.
$$y'' + 4y = \begin{cases} 0, & 0 < t < 4 \\ 3, & t > 4 \end{cases}$$

5.
$$y'' + 4y' + 4y = \begin{cases} 0, & 0 < t < 2 \\ t, & t > 2 \end{cases}$$

6.
$$y'' + 3y' + 2y = \begin{cases} 0, & 0 < t < 1 \\ e^t, & t > 1 \end{cases}$$

7.
$$y'' - 3y' + 2y = \begin{cases} 0, & 0 < t < 2 \\ e^{-t}, & t > 2 \end{cases}$$

8.
$$y'' - 3y' + 2y = \begin{cases} 0, & 0 < t < 1 \\ t^2, & t > 1 \end{cases}$$

² The generalization of the definition of a function so that it can express in a mathematically correct form such idealized concepts as the density of a material point, a point charge or point dipole, the space charge of a simple or double layer, the intensity of an instantaneous source, etc.

9.
$$y'' + y = \begin{cases} \sin(t), & 0 \le t \le \pi \\ 0, & t \ge \pi \end{cases}$$

10.
$$y'' + 3y' + 2y = \begin{cases} t, & 0 \le t \le a \\ ae^{-(t-a)}, & t \ge a \end{cases}$$

4.3 SOME USEFUL THEOREMS

Although at first sight there would appear to be a bewildering number of transforms to either memorize or tabulate, there are several useful theorems which can extend the applicability of a given transform.

First shifting theorem

Consider the transform of the function $e^{-at} f(t)$, where a is any real number. Then, by definition,

$$\mathcal{L}\left[e^{-at}f(t)\right] = \int_0^\infty e^{-st}e^{-at}f(t)\,dt = \int_0^\infty e^{-(s+a)t}f(t)\,dt, \quad (4.3.1)$$

or

$$\mathcal{L}\left[e^{-at}f(t)\right] = F(s+a). \tag{4.3.2}$$

That is, if F(s) is the transform of f(t) and a is a constant, then F(s+a) is the transform of $e^{-at} f(t)$.

Example 4.3.1

Let us find the Laplace transform of $f(t) = e^{-at} \sin(bt)$. Because the Laplace transform of $\sin(bt)$ is $b/(s^2 + b^2)$,

$$\mathcal{L}\left[e^{-at}\sin(bt)\right] = \frac{b}{(s+a)^2 + b^2},$$
 (4.3.3)

where we have simply replaced s by s + a in the transform for $\sin(bt)$.

• Example 4.3.2

Let us find the inverse of the Laplace transform

$$F(s) = \frac{s+2}{s^2 + 6s + 1}. (4.3.4)$$

Rearranging terms,

$$F(s) = \frac{s+2}{s^2+6s+1} = \frac{s+2}{(s+3)^2-8}$$
 (4.3.5)

$$=\frac{s+3}{(s+3)^2-8}-\frac{1}{2\sqrt{2}}\frac{2\sqrt{2}}{(s+3)^2-8}.$$
 (4.3.6)

Immediately, from the first shifting theorem,

$$f(t) = e^{-3t} \cosh(2\sqrt{2}t) - \frac{1}{2\sqrt{2}}e^{-3t} \sinh(2\sqrt{2}t).$$
 (4.3.7)

Second shifting theorem

The second shifting theorem states that if F(s) is the transform of f(t), then $e^{-bs}F(s)$ is the transform of f(t-b)H(t-b), where b is real and positive. To show this, consider the Laplace transform of f(t-b)H(t-b). Then, from the definition,

$$\mathcal{L}[f(t-b)H(t-b)] = \int_0^\infty f(t-b)H(t-b)e^{-st}dt$$

$$= \int_b^\infty f(t-b)e^{-st}dt = \int_0^\infty e^{-bs}e^{-sx}f(x) dx$$
(4.3.9)

$$= e^{-bs} \int_0^\infty e^{-sx} f(x) \, dx \tag{4.3.10}$$

or

$$\mathcal{L}[f(t-b)H(t-b)] = e^{-bs}F(s),$$
 (4.3.11)

where we have set x = t - b. This theorem is of fundamental importance because it allows us to write down the transforms for "delayed" time functions. That is, functions which "turn on" b units after the initial time.

• Example 4.3.3

Let us find the inverse of the transform $(1 - e^{-s})/s$. Since

$$\frac{1 - e^{-s}}{s} = \frac{1}{s} - \frac{e^{-s}}{s},\tag{4.3.12}$$

$$\mathcal{L}^{-1}\left(\frac{1}{s} - \frac{e^{-s}}{s}\right) = \mathcal{L}^{-1}\left(\frac{1}{s}\right) - \mathcal{L}^{-1}\left(\frac{e^{-s}}{s}\right) = H(t) - H(t-1), \ (4.3.13)$$

because $\mathcal{L}^{-1}(1/s) = f(t) = 1$ and f(t-1) = 1.

• Example 4.3.4

Let us find the Laplace transform of $f(t) = (t^2 - 1)H(t - 1)$. We begin by noting that

$$(t^{2}-1)H(t-1) = [(t-1+1)^{2}-1]H(t-1)$$

$$= [(t-1)^{2}+2(t-1)]H(t-1)$$

$$= (t-1)^{2}H(t-1)+2(t-1)H(t-1).$$
(4.3.14)
$$= (t-1)^{2}H(t-1)+2(t-1)H(t-1).$$
(4.3.16)

A direct application of the second shifting theorem leads then to

$$\mathcal{L}[(t^2 - 1)H(t - 1)] = \frac{2e^{-s}}{s^3} + \frac{2e^{-s}}{s^2}.$$
 (4.3.17)

• Example 4.3.5

In Example 4.2.2 we discussed the use of Laplace transforms in solving ordinary differential equations. One further step along the road consists of finding $Y(s) = \mathcal{L}[y(t)]$. Now that we have the second shifting theorem, let us do this.

Continuing Example 4.2.2 with y(0) = 0 and y'(0) = 1, let us take the Laplace transform of (4.2.8). Employing the second shifting theorem and (4.1.20), we find that

$$s^{2}Y(s) - sy(0) - y'(0) + 3sY(s) - 3y(0) + 2Y(s)$$

$$= \frac{1}{s^{2}} - \frac{e^{-s}}{s^{2}} - \frac{e^{-s}}{s}.$$
(4.3.18)

Substituting in the initial conditions and solving for Y(s), we finally obtain

$$Y(s) = \frac{1}{(s+2)(s+1)} + \frac{1}{s^2(s+2)(s+1)} + \frac{e^{-s}}{s^2(s+2)(s+1)} + \frac{e^{-s}}{s(s+2)(s+1)}.$$
 (4.3.19)

Laplace transform of $t^n f(t)$

In addition to the shifting theorems, there are two other particularly useful theorems that involve the derivative and integral of the transform F(s). For example, if we write

$$F(s) = \mathcal{L}[f(t)] = \int_0^\infty f(t)e^{-st}dt$$
 (4.3.20)

and differentiate with respect to s, then

$$F'(s) = \int_0^\infty -t f(t) e^{-st} dt = -\mathcal{L}[t f(t)].$$
 (4.3.21)

In general, we have that

$$F^{(n)}(s) = (-1)^n \mathcal{L}[t^n f(t)]. \tag{4.3.22}$$

Laplace transform of f(t)/t

Consider the following integration of the Laplace transform F(s):

$$\int_{s}^{\infty} F(z) dz = \int_{s}^{\infty} \left[\int_{0}^{\infty} f(t) e^{-zt} dt \right] dz. \tag{4.3.23}$$

Upon interchanging the order of integration, we find that

$$\int_{s}^{\infty} F(z) dz = \int_{0}^{\infty} f(t) \left[\int_{s}^{\infty} e^{-zt} dz \right] dt$$
 (4.3.24)

$$= -\int_0^\infty f(t) \left. \frac{e^{-zt}}{t} \right|_{s}^\infty dt = \int_0^\infty \frac{f(t)}{t} e^{-st} dt.$$
 (4.3.25)

Therefore,

$$\int_{t}^{\infty} F(z) dz = \mathcal{L} \left[\frac{f(t)}{t} \right]. \tag{4.3.26}$$

• Example 4.3.6

Let us find the transform of $t \sin(at)$. From (4.3.21),

$$\mathcal{L}[t\sin(at)] = -\frac{d}{ds} \left\{ \mathcal{L}[\sin(at)] \right\} = -\frac{d}{ds} \left[\frac{a}{s^2 + a^2} \right] \quad (4.3.27)$$

$$=\frac{2as}{(s^2+a^2)^2}. (4.3.28)$$

• Example 4.3.7

Let us find the transform of $[1 - \cos(at)]/t$. To solve this problem, we apply (4.3.26) and find that

$$\mathcal{L}\left[\frac{1-\cos(at)}{t}\right] = \int_{s}^{\infty} \mathcal{L}[1-\cos(at)] \Big|_{s=z} dz = \int_{s}^{\infty} \left(\frac{1}{z} - \frac{z}{z^{2} + a^{2}}\right) dz$$

$$= \ln(z) - \frac{1}{2}\ln(z^{2} + a^{2}) \Big|_{s}^{\infty} = \ln\left(\frac{z}{\sqrt{z^{2} + a^{2}}}\right) \Big|_{s}^{\infty} (4.3.30)$$

$$= \ln(1) - \ln\left(\frac{s}{\sqrt{s^{2} + a^{2}}}\right) = -\ln\left(\frac{s}{\sqrt{s^{2} + a^{2}}}\right) . (4.3.31)$$

Initial-value theorem

Let f(t) and f'(t) possess Laplace transforms. Then, from the definition of the Laplace transform,

$$\int_0^\infty f'(t)e^{-st}dt = sF(s) - f(0). \tag{4.3.32}$$

Because s is a parameter in (4.3.32) and the existence of the integral is implied by the derivative rule, we can let $s \to \infty$ before we integrate. In that case, the left side of (4.3.32) vanishes to zero, which leads to

$$\lim_{s \to \infty} sF(s) = f(0). \tag{4.3.33}$$

This is the initial-value theorem.

Example 4.3.8

Let us verify the initial-value theorem using $f(t) = e^{3t}$. Because F(s) = 1/(s-3), $\lim_{s\to\infty} s/(s-3) = 1$. This agrees with f(0) = 1.

Final-value theorem

Let f(t) and f'(t) possess Laplace transforms. Then, in the limit of $s \to 0$, (4.3.32) becomes

$$\int_0^\infty f'(t) dt = \lim_{t \to \infty} \int_0^t f'(\tau) d\tau = \lim_{t \to \infty} f(t) - f(0) = \lim_{s \to 0} sF(s) - f(0).$$
(4.3.34)

Because f(0) is not a function of t or s, the quantity f(0) cancels from the (4.3.34), leaving

$$\lim_{t \to \infty} f(t) = \lim_{s \to 0} sF(s). \tag{4.3.35}$$

Equation (4.3.35) is the final-value theorem. It should be noted that this theorem assumes that $\lim_{t\to\infty} f(t)$ exists. For example, it does not apply to sinusoidal functions. Thus, we must restrict ourselves to Laplace transforms that have singularities in the left half of the s-plane unless they occur at the origin.

• Example 4.3.9

Let us verify the final-value theorem using f(t) = t. Because $F(s) = 1/s^2$, $\lim_{s\to 0} sF(s) = \lim_{s\to 0} 1/s = \infty$. The limit of f(t) as $t\to \infty$ is also undefined.

Problems

Find the Laplace transform of the following functions:

1.
$$f(t) = e^{-t}\sin(2t)$$
 2. $f(t) = e^{-2t}\cos(2t)$

3.
$$f(t) = te^t + \sin(3t)e^t + \cos(5t)e^{2t}$$

4.
$$f(t) = t^4 e^{-2t} + \sin(3t)e^t + \cos(4t)e^{2t}$$

5.
$$f(t) = t^2 e^{-t} + \sin(2t)e^t + \cos(3t)e^{-3t}$$

$$6. \quad f(t) = t^2 H(t-1)$$

7.
$$f(t) = e^{2t}H(t-3)$$
 8. $f(t) = t^2H(t-1) + e^tH(t-2)$

9.
$$f(t) = (t^2 + 2)H(t - 1) + H(t - 2)$$

10.
$$f(t) = (t+1)^2 H(t-1) + e^t H(t-2)$$

11.
$$f(t) = \begin{cases} \sin(t), & 0 \le t \le \pi \\ 0, & t > \pi \end{cases}$$

12.
$$f(t) = \begin{cases} t, & 0 \le t \le 2\\ 2, & t \ge 2 \end{cases}$$

13.
$$f(t) = te^{-3t}\sin(2t)$$

Find the inverse of the following Laplace transforms:

14.
$$F(s) = 1/(s+2)^4$$
 15. $F(s) = s/(s+2)^4$

16.
$$F(s) = s/(s^2 + 2s + 2)$$
 17. $F(s) = (s+3)/(s^2 + 2s + 2)$

18.
$$F(s) = s/(s+1)^3 + (s+1)/(s^2 + 2s + 2)$$

19.
$$F(s) = s/(s+2)^2 + (s+2)/(s^2 + 2s + 2)$$

20.
$$F(s) = s/(s+2)^3 + (s+4)/(s^2+4s+5)$$

21.
$$F(s) = e^{-3s}/(s-1)$$
 22. $F(s) = e^{-2s}/(s+1)^2$

23.
$$F(s) = se^{-s}/(s^2 + 2s + 2)$$
 24. $F(s) = e^{-4s}/(s^2 + 4s + 5)$

25.
$$F(s) = se^{-s}/(s^2+4) + e^{-3s}/(s-2)^4$$

26.
$$F(s) = e^{-s}/(s^2+4) + (s-1)e^{-3s}/s^4$$

27.
$$F(s) = (s+1)e^{-s}/(s^2+4) + e^{-3s}/s^4$$

28. Find the Laplace transform of $f(t) = te^t[H(t-1) - H(t-2)]$ by using (a) the definition of the Laplace transform, and (b) a joint application of the first and second shifting theorems.

29. Write the function

$$f(t) = \begin{cases} t, & 0 < t < a \\ 0, & t > a \end{cases}$$

in terms of Heaviside's step functions. Then find its transform using (a) the definition of the Laplace transform, and (b) the second shifting theorem.

In problems 30-33, write the function f(t) in terms of Heaviside's step functions and then find its transform using the second shifting theorem.

30.

$$f(t) = \begin{cases} t/2, & 0 \le t < 2\\ 0, & t > 2 \end{cases}$$

31.
$$f(t) = \begin{cases} t, & 0 \le t \le 1\\ 1, & 1 \le t < 2\\ 0, & t > 2 \end{cases}$$

$$f(t) = \begin{cases} t, & 0 \le t \le 2\\ 4 - t, & 2 \le t \le 4\\ 0, & t \ge 4 \end{cases}$$

$$f(t) = \begin{cases} 0, & 0 \le t \le 1\\ t - 1, & 1 \le t \le 2\\ 1, & 2 \le t < 3\\ 0, & t > 3 \end{cases}$$

Find Y(s) for the following ordinary differential equations:

34.
$$y'' + 3y' + 2y = H(t-1);$$
 $y(0) = y'(0) = 0$

35.
$$y'' + 4y = 3H(t - 4);$$
 $y(0) = 1, y'(0) = 0$

36.
$$y'' + 4y' + 4y = tH(t-2);$$
 $y(0) = 0, y'(0) = 2$

37.
$$y'' + 3y' + 2y = e^t H(t-1);$$
 $y(0) = y'(0) = 0$

38.
$$y'' - 3y' + 2y = e^{-t}H(t-2);$$
 $y(0) = 2, y'(0) = 0$

39.
$$y'' - 3y' + 2y = t^2H(t-1);$$
 $y(0) = 0, y'(0) = 5$

40.
$$y'' + y = \sin(t)[1 - H(t - \pi)];$$
 $y(0) = y'(0) = 0$

41.
$$y'' + 3y' + 2y = t + \left[ae^{-(t-a)} - t\right]H(t-a);$$
 $y(0) = y'(0) = 0.$

For each of the following functions, find its value at t=0. Then check your answer using the initial-value theorem.

42.
$$f(t) = t$$
 43. $f(t) = \cos(at)$

44.
$$f(t) = te^{-t}$$
 45. $f(t) = e^{t} \sin(3t)$

For each of the following Laplace transforms, state whether you can or cannot apply the final-value theorem. If you can, find the final value. Check your result by finding the inverse and finding the limit as $t \to \infty$.

46.
$$F(s) = \frac{1}{s-1}$$
 47. $F(s) = \frac{1}{s}$ 48. $F(s) = \frac{1}{s+1}$ 49. $F(s) = \frac{s}{s^2+1}$

50.
$$F(s) = \frac{2}{s(s^2 + 3s + 2)}$$
 51. $F(s) = \frac{2}{s(s^2 - 3s + 2)}$

4.4 THE LAPLACE TRANSFORM OF A PERIODIC FUNCTION

Periodic functions frequently occur in engineering problems and we shall now show how to calculate their transform. They possess the property that f(t+T) = f(t) for t > 0 and equal zero for t < 0, where T is the period of the function.

For convenience let us define a function x(t) which equals zero except over the interval (0,T) where it equals f(t):

$$x(t) = \begin{cases} f(t), & 0 < t < T \\ 0, & t > T. \end{cases}$$
 (4.4.1)

By definition

$$F(s) = \int_0^\infty f(t)e^{-st}dt$$

$$= \int_0^T f(t)e^{-st}dt + \int_T^{2T} f(t)e^{-st}dt + \dots + \int_{kT}^{(k+1)T} f(t)e^{-st}dt + \dots$$
(4.4.2)

Now let z = t - kT, where k = 0, 1, 2, ..., in the kth integral and F(s) becomes

$$F(s) = \int_0^T f(z)e^{-sz}dz + \int_0^T f(z+T)e^{-s(z+T)}dz + \cdots + \int_0^T f(z+kT)e^{-s(z+kT)}dz + \cdots$$
(4.4.4)

However,

$$x(z) = f(z) = f(z+T) = \dots = f(z+kT) = \dots,$$
 (4.4.5)

because the range of integration in each integral is from 0 to T. Thus, F(s) becomes

$$F(s) = \int_0^T x(z)e^{-sz}dz + e^{-sT} \int_0^T x(z)e^{-sz}dz + \cdots + e^{-ksT} \int_0^T x(z)e^{-sz}dz + \cdots$$
(4.4.6)

or

$$F(s) = (1 + e^{-sT} + e^{-2sT} + \dots + e^{-ksT} + \dots)X(s).$$
 (4.4.7)

The first term on the right side of (4.4.7) is a geometric series with common ratio e^{-sT} . If $|e^{-sT}| < 1$, then the series converges and

$$F(s) = \frac{X(s)}{1 - e^{-sT}}.$$
 (4.4.8)

• Example 4.4.1

Let us find the Laplace transform of the square wave with period T:

$$f(t) = \begin{cases} h, & 0 < t < T/2 \\ -h, & T/2 < t < T. \end{cases}$$
 (4.4.9)

By definition x(t) is

$$x(t) = \begin{cases} h, & 0 < t < T/2 \\ -h, & T/2 < t < T \\ 0, & t > T. \end{cases}$$
 (4.4.10)

Then

$$X(s) = \int_0^\infty x(t)e^{-st}dt = \int_0^{T/2} h e^{-st}dt + \int_{T/2}^T (-h) e^{-st}dt \quad (4.4.11)$$
$$= \frac{h}{s} \left(1 - 2e^{-sT/2} + e^{-sT} \right) = \frac{h}{s} \left(1 - e^{-sT/2} \right)^2 \quad (4.4.12)$$

and

$$F(s) = \frac{h(1 - e^{-sT/2})^2}{s(1 - e^{-sT})} = \frac{h(1 - e^{-sT/2})}{s(1 + e^{-sT/2})}.$$
 (4.4.13)

If we multiply numerator and denominator by $\exp(sT/4)$ and recall that $\tanh(u) = (e^u - e^{-u})/(e^u + e^{-u})$, we have that

$$F(s) = \frac{h}{s} \tanh\left(\frac{sT}{4}\right). \tag{4.4.14}$$

• Example 4.4.2

Let us find the Laplace transform of the periodic function

$$f(t) = \begin{cases} \sin(2\pi t/T), & 0 < t < T/2 \\ 0, & T/2 < t < T. \end{cases}$$
 (4.4.15)

By definition x(t) is

$$x(t) = \begin{cases} \sin(2\pi t/T), & 0 < t < T/2 \\ 0, & t > T/2. \end{cases}$$
 (4.4.16)

Then

$$X(s) = \int_0^{T/2} \sin\left(\frac{2\pi t}{T}\right) e^{-st} dt = \frac{2\pi T}{s^2 T^2 + 4\pi^2} \left(1 + e^{-sT/2}\right).$$
 (4.4.17)

Hence,

$$F(s) = \frac{X(s)}{1 - e^{-sT}} = \frac{2\pi T}{s^2 T^2 + 4\pi^2} \times \frac{1 + e^{-sT/2}}{1 - e^{-sT}}$$

$$= \frac{2\pi T}{s^2 T^2 + 4\pi^2} \times \frac{1}{1 - e^{-sT/2}}.$$
(4.4.18)

Problems

Find the Laplace transform for the following periodic functions:

1.
$$f(t) = \sin(t), \ 0 \le t \le \pi,$$
 $f(t) = f(t + \pi)$

2.
$$f(t) = \begin{cases} \sin(t), & 0 \le t \le \pi \\ 0, & \pi \le t \le 2\pi, \end{cases}$$
 $f(t) = f(t + 2\pi)$

3.
$$f(t) = \begin{cases} t, & 0 \le t < a \\ 0, & a < t \le 2a, \end{cases}$$
 $f(t) = f(t + 2a)$

$$4. \ f(t) = \left\{ \begin{array}{ll} 1, & 0 < t < a \\ 0, & a < t < 2a \\ -1, & 2a < t < 3a \\ 0, & 3a < t < 4a, \end{array} \right. \qquad f(t) = f(t+4a).$$

4.5 INVERSION BY PARTIAL FRACTIONS: HEAVISIDE'S EXPANSION THEOREM

In the previous sections, we have devoted our efforts to calculating the Laplace transform of a given function. Obviously we must have a method for going the other way. Given a transform, we must find the corresponding function. This is often a very formidable task. In the next few sections we shall present some general techniques for the inversion of a Laplace transform.

The first technique involves transforms that we can express as the ratio of two polynomials: F(s) = q(s)/p(s). We shall assume that the order of q(s) is less than p(s) and we have divided out any common factor between them. In principle we know that p(s) has n zeros, where n is the order of the p(s) polynomial. Some of the zeros may be complex, some of them may be real, and some of them may be duplicates of other zeros. In the case when p(s) has n simple zeros (nonrepeating roots), a simple method exists for inverting the transform.

We want to rewrite F(s) in the form:

$$F(s) = \frac{a_1}{s - s_1} + \frac{a_2}{s - s_2} + \dots + \frac{a_n}{s - s_n} = \frac{q(s)}{p(s)},$$
 (4.5.1)

where s_1, s_2, \ldots, s_n are the *n* simple zeros of p(s). We now multiply both sides of (4.5.1) by $s - s_1$ so that

$$\frac{(s-s_1)q(s)}{p(s)} = a_1 + \frac{(s-s_1)a_2}{s-s_2} + \dots + \frac{(s-s_1)a_n}{s-s_n}.$$
 (4.5.2)

If we set $s = s_1$, the right side of (4.5.2) becomes simply a_1 . The left side takes the form 0/0 and there are two cases. If $p(s) = (s - s_1)g(s)$, then $a_1 = q(s_1)/g(s_1)$. If we cannot explicitly factor out $s - s_1$, l'Hôspital's rule gives

$$a_1 = \lim_{s \to s_1} \frac{(s - s_1)q(s)}{p(s)} = \lim_{s \to s_1} \frac{(s - s_1)q'(s) + q(s)}{p'(s)} = \frac{q(s_1)}{p'(s_1)}. \quad (4.5.3)$$

In a similar manner, we can compute all of the a_k 's, where k = 1, 2, ..., n. Therefore,

$$\mathcal{L}^{-1}[F(s)] = \mathcal{L}^{-1}\left[\frac{q(s)}{p(s)}\right] = \mathcal{L}^{-1}\left(\frac{a_1}{s - s_1} + \frac{a_2}{s - s_2} + \dots + \frac{a_n}{s - s_n}\right)$$

$$= a_1e^{s_1t} + a_2e^{s_2t} + \dots + a_ne^{s_nt}.$$
(4.5.5)

This is Heaviside's expansion theorem, applicable when p(s) has only simple poles.

(4.5.9)

• Example 4.5.1

Let us invert the transform $s/[(s+2)(s^2+1)]$. It has three simple poles at s = -2 and $s = \pm i$. From our earlier discussion, q(s) = s, $p(s) = (s+2)(s^2+1)$, and $p'(s) = 3s^2+4s+1$. Therefore,

$$\mathcal{L}^{-1} \left[\frac{s}{(s+2)(s^2+1)} \right] = \frac{-2}{12-8+1} e^{-2t} + \frac{i}{-3+4i+1} e^{it}$$

$$+ \frac{-i}{-3-4i+1} e^{-it}$$

$$= -\frac{2}{5} e^{-2t} + \frac{i}{-2+4i} e^{it} - \frac{i}{-2-4i} e^{-it}$$

$$= -\frac{2}{5} e^{-2t} + i \frac{-2-4i}{4+16} e^{it} - i \frac{-2+4i}{4+16} e^{-it}$$

$$= -\frac{2}{5} e^{-2t} + i \frac{1}{5} \sin(t) + \frac{2}{5} \cos(t),$$

$$= -\frac{2}{5} e^{-2t} + \frac{1}{5} \sin(t) + \frac{2}{5} \cos(t),$$

$$(4.5.9)$$

where we have used $\sin(t) = \frac{1}{2i}(e^{it} - e^{-it})$ and $\cos(t) = \frac{1}{2}(e^{it} + e^{-it})$.

Example 4.5.2

Let us invert the transform 1/[(s-1)(s-2)(s-3)]. There are three simple poles at $s_1 = 1$, $s_2 = 2$, and $s_3 = 3$. In this case, the easiest method for computing a_1 , a_2 , and a_3 is

$$a_1 = \lim_{s \to 1} \frac{s-1}{(s-1)(s-2)(s-3)} = \frac{1}{2},$$
 (4.5.10)

$$a_2 = \lim_{s \to 2} \frac{s - 2}{(s - 1)(s - 2)(s - 3)} = -1 \tag{4.5.11}$$

and

$$a_3 = \lim_{s \to 3} \frac{s-3}{(s-1)(s-2)(s-3)} = \frac{1}{2}.$$
 (4.5.12)

Therefore,

$$\mathcal{L}^{-1}\left[\frac{1}{(s-1)(s-2)(s-3)}\right] = \mathcal{L}^{-1}\left[\frac{a_1}{s-1} + \frac{a_2}{s-2} + \frac{a_3}{s-3}\right]$$
$$= \frac{1}{2}e^t - e^{2t} + \frac{1}{2}e^{3t}. \tag{4.5.13}$$

Note that for inverting transforms of the form $F(s)e^{-as}$ with a > 0, you should use Heaviside's expansion theorem to first invert F(s) and then apply the second shifting theorem.

Let us now find the expansion when we have multiple roots, namely

$$F(s) = \frac{q(s)}{p(s)} = \frac{q(s)}{(s - s_1)^{m_1} (s - s_2)^{m_2} \cdots (s - s_n)^{m_n}},$$
 (4.5.14)

where the order of the denominator, $m_1 + m_2 + \cdots + m_n$, is greater than that for the numerator. Once again we have eliminated any common factor between the numerator and denominator. Now we can write F(s) as

$$F(s) = \sum_{k=1}^{n} \sum_{j=1}^{m_k} \frac{a_{kj}}{(s - s_k)^{m_k - j + 1}}.$$
 (4.5.15)

Multiplying (4.5.15) by $(s - s_k)^{m_k}$,

$$\frac{(s-s_k)^{m_k}q(s)}{p(s)} = a_{k1} + a_{k2}(s-s_k) + \dots + a_{km_k}(s-s_k)^{m_k-1} + (s-s_k)^{m_k} \left[\frac{a_{11}}{(s-s_1)^{m_1}} + \dots + \frac{a_{nm_n}}{s-s_n} \right], \quad (4.5.16)$$

where we have grouped together into the square-bracketed term all of the terms except for those with a_{kj} coefficients. Taking the limit as $s \to s_k$,

$$a_{k1} = \lim_{s \to s_k} \frac{(s - s_k)^{m_k} q(s)}{p(s)}.$$
 (4.5.17)

Let us now take the derivative of (4.5.16),

$$\frac{d}{ds} \left[\frac{(s-s_k)^{m_k} q(s)}{p(s)} \right]
= a_{k2} + 2a_{k3}(s-s_k) + \dots + (m_k-1)a_{km_k}(s-s_k)^{m_k-2}
+ \frac{d}{ds} \left\{ (s-s_k)^{m_k} \left[\frac{a_{11}}{(s-s_1)^{m_1}} + \dots + \frac{a_{nm_n}}{s-s_n} \right] \right\}.$$
(4.5.18)

Taking the limit as $s \rightarrow s_k$,

$$a_{k2} = \lim_{s \to s_k} \frac{d}{ds} \left[\frac{(s - s_k)^{m_k} q(s)}{p(s)} \right]. \tag{4.5.19}$$

In general,

$$a_{kj} = \lim_{s \to s_k} \frac{1}{(j-1)!} \frac{d^{j-1}}{ds^{j-1}} \left[\frac{(s-s_k)^{m_k} q(s)}{p(s)} \right]$$
(4.5.20)

and by direct inversion,

$$f(t) = \sum_{k=1}^{n} \sum_{j=1}^{m_k} \frac{a_{kj}}{(m_k - j)!} t^{m_k - j} e^{s_k t}.$$
 (4.5.21)

• Example 4.5.3

Let us find the inverse of

$$F(s) = \frac{s}{(s+2)^2(s^2+1)}. (4.5.22)$$

We first note that the denominator has simple zeros at $s = \pm i$ and a repeated root at s = -2. Therefore,

$$F(s) = \frac{A}{s-i} + \frac{B}{s+i} + \frac{C}{s+2} + \frac{D}{(s+2)^2},$$
 (4.5.23)

where

$$A = \lim_{s \to i} (s - i)F(s) = \frac{1}{6 + 8i}, \tag{4.5.24}$$

$$B = \lim_{s \to -i} (s+i)F(s) = \frac{1}{6-8i}, \tag{4.5.25}$$

$$C = \lim_{s \to -2} \frac{d}{ds} \left[(s+2)^2 F(s) \right] = \lim_{s \to -2} \frac{d}{ds} \left[\frac{s}{s^2 + 1} \right] = -\frac{3}{25} \quad (4.5.26)$$

and

$$D = \lim_{s \to -2} (s+2)^2 F(s) = -\frac{2}{5}.$$
 (4.5.27)

Thus,

$$f(t) = \frac{1}{6+8i}e^{it} + \frac{1}{6-8i}e^{-it} - \frac{3}{25}e^{-2t} - \frac{2}{5}te^{-2t}$$
 (4.5.28)

$$= \frac{3}{25}\cos(t) + \frac{4}{25}\sin(t) - \frac{3}{25}e^{-2t} - \frac{10}{25}te^{-2t}.$$
 (4.5.29)

In Section 4.10 we shall see that we can invert transforms just as easily with the residue theorem.

Let us now find the inverse of

$$F(s) = \frac{cs + (ca - \omega d)}{(s+a)^2 + \omega^2} = \frac{cs + (ca - \omega d)}{(s+a - \omega i)(s+a + \omega i)}$$
(4.5.30)

by Heaviside's expansion theorem. Then

$$F(s) = \frac{c + di}{2(s + a - \omega i)} + \frac{c - di}{2(s + a + \omega i)}$$
(4.5.31)

$$=\frac{\sqrt{c^2+d^2}e^{\theta i}}{2(s+a-\omega i)}+\frac{\sqrt{c^2+d^2}e^{-\theta i}}{2(s+a+\omega i)},$$
 (4.5.32)

where $\theta = \tan^{-1}(d/c)$. Note that we must choose θ so that it gives the correct sign for c and d.

Taking the inverse of (4.5.32),

$$f(t) = \frac{1}{2}\sqrt{c^2 + d^2}e^{-at + \omega t i + \theta i} + \frac{1}{2}\sqrt{c^2 + d^2}e^{-at - \omega t i - \theta i}$$
(4.5.33)
= $\sqrt{c^2 + d^2}e^{-at}\cos(\omega t + \theta)$. (4.5.34)

Equation (4.5.34) is the amplitude/phase form of the inverse of (4.5.30). It is particularly popular with electrical engineers.

• Example 4.5.4

Let us express the inverse of

$$F(s) = \frac{8s - 3}{s^2 + 4s + 13} \tag{4.5.35}$$

in the amplitude/phase form.

Starting with

$$F(s) = \frac{8s - 3}{(s + 2 - 3i)(s + 2 + 3i)}$$
(4.5.36)

$$= \frac{4+19i/6}{s+2-3i} + \frac{4-19i/6}{s+2+3i}$$
 (4.5.37)

$$= \frac{5.1017e^{38.3675^{\circ}i}}{s+2-3i} + \frac{5.1017e^{-38.3675^{\circ}i}}{s+2+3i}$$
 (4.5.38)

or

$$f(t) = 5.1017e^{-2t+3it+38.3675^{\circ}i} + 5.1017e^{-2t-3it-38.3675^{\circ}i}$$
(4.5.39)
= 10.2034e^{-2t} cos(3t + 38.3675^{\circ}). (4.5.40)

• Example 4.5.5: The design of film projectors

For our final example we anticipate future work. The primary use of Laplace transforms is the solution of differential equations. In this example we illustrate this technique that includes Heaviside's expansion theorem in the form of amplitude and phase.

This problem³ arose in the design of projectors for motion pictures. An early problem was ensuring that the speed at which the film passed the electric eye remained essentially constant; otherwise, a frequency modulation of the reproduced sound resulted. Figure 4.5.1(A) shows a diagram of the projector. Many will remember this design from their

³ Cook, E. D., 1935: The technical aspects of the high-fidelity reproducer. J. Soc. Motion Pict. Eng., 25, 289-312.

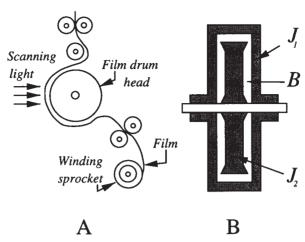


Figure 4.5.1: (A) The schematic for the scanning light in a motion-picture projector and (B) interior of the film drum head.

days as a school projectist. In this section we shall show that this particular design filters out variations in the film speed caused by irregularities either in the driving-gear trains or in the engagement of the sprocket teeth with the holes in the film.

Let us now focus on the film head – a hollow drum of small moment of inertia J_1 . See Figure 4.5.1(B). Within it there is a concentric inner flywheel of moment of inertia J_2 , where $J_2 \gg J_1$. The remainder of the space within the drum is filled with oil. The inner flywheel rotates on precision ball bearings on the drum shaft. The only coupling between the drum and flywheel is through fluid friction and the very small friction in the ball bearings. The flection of the film loops between the drum head and idler pulleys provides the spring restoring force for the system as the film runs rapidly through the system.

From Figure 4.5.1 the dynamical equations governing the outer case and inner flywheel are (1) the rate of change of the outer casing of the film head equals the frictional torque given to the casing from the inner flywheel plus the restoring torque due to the flection of the film, and (2) the rate of change of the inner flywheel equals the negative of the frictional torque given to the outer casing by the inner flywheel.

Assuming that the frictional torque between the two flywheels is proportional to the difference in their angular velocities, the frictional torque given to the casing from the inner flywheel is $B(\omega_2 - \omega_1)$, where B is the frictional resistance, ω_1 and ω_2 are the deviations of the drum and inner flywheel from their normal angular velocities, respectively. If r is the ratio of the diameter of the winding sprocket to the diameter of the drum, the restoring torque due to the flection of the film and its corresponding angular twist equals $K \int_0^t (r\omega_0 - \omega_1) d\tau$, where K is

the rotational stiffness and ω_0 is the deviation of the winding sprocket from its normal angular velocity. The quantity $r\omega_0$ gives the angular velocity at which the film is running through the projector because the winding sprocket is the mechanism that pulls the film. Consequently the equations governing this mechanical system are

$$J_1 \frac{d\omega_1}{dt} = K \int_0^t (r\omega_0 - \omega_1) \, d\tau + B(\omega_2 - \omega_1)$$
 (4.5.41)

and

$$J_2 \frac{d\omega_2}{dt} = -B(\omega_2 - \omega_1). \tag{4.5.42}$$

With the winding sprocket, the drum, and the flywheel running at their normal uniform angular velocities, let us assume that the winding sprocket introduces a disturbance equivalent to an unit increase in its angular velocity for 0.15 seconds, followed by the resumption of its normal velocity. It is assumed that the film in contact with the drum cannot slip. The initial conditions are $\omega_1(0) = \omega_2(0) = 0$.

Taking the Laplace transform of (4.5.41)–(4.5.42) using (4.1.18),

$$\left(J_1s + B + \frac{K}{s}\right)\Omega_1(s) - B\Omega_2(s) = \frac{rK}{s}\Omega_0(s) = rK\mathcal{L}\left[\int_0^t \omega_0(\tau) d\tau\right]$$
(4.5.43)

and

$$-B\Omega_1(s) + (J_2s + B)\Omega_2(s) = 0. (4.5.44)$$

The solution of (4.5.43)–(4.5.44) for $\Omega_1(s)$ is

$$\Omega_1(s) = \frac{rK}{J_1} \quad \frac{(s+a_0)\Omega_0(s)}{s^3 + b_2s^2 + b_1s + b_0},\tag{4.5.45}$$

where typical values4 are

$$\frac{rK}{J_1} = 90.8$$
, $a_0 = \frac{B}{J_2} = 1.47$, $b_0 = \frac{BK}{J_1J_2} = 231$, (4.5.46)

$$b_1 = \frac{K}{J_1} = 157$$
 and $b_2 = \frac{B(J_1 + J_2)}{J_1 J_2} = 8.20.$ (4.5.47)

The transform $\Omega_1(s)$ has three simple poles located at $s_1 = -1.58$, $s_2 = -3.32 + 11.6i$, and $s_3 = -3.32 - 11.6i$.

 $[\]overline{J_1 = 1.84 \times 10^4 \text{ dyne cm sec}^2}$ per radian, $J_2 = 8.43 \times 10^4 \text{ dyne cm sec}^2$ per radian, $B = 12.4 \times 10^4 \text{ dyne cm sec}$ per radian, $K = 2.89 \times 10^6 \text{ dyne cm per radian, and } r = 0.578$

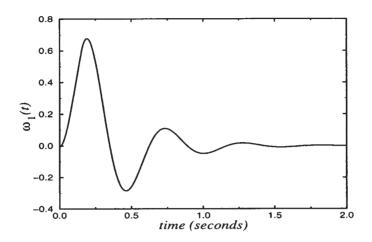


Figure 4.5.2: The deviation ω_1 of a film drum head from its uniform angular velocity when the sprocket angular velocity is perturbed by a unit amount for the duration of 0.15 seconds.

Because the sprocket angular velocity deviation $\omega_0(t)$ is a pulse of unit amplitude and 0.15 second duration, we express it as the difference of two Heaviside step functions:

$$\omega_0(t) = H(t) - H(t - 0.15).$$
 (4.5.48)

Its Laplace transform is

$$\Omega_0(s) = \frac{1}{s} - \frac{1}{s}e^{-0.15s} \tag{4.5.49}$$

so that (4.5.45) becomes

$$\Omega_1(s) = \frac{rK}{J_1} \frac{(s+a_0)}{s(s-s_1)(s-s_2)(s-s_3)} \left(1 - e^{-0.15s}\right). \tag{4.5.50}$$

The inversion of (4.5.50) follows directly from the second shifting theorem and Heaviside's expansion theorem:

$$\omega_{1}(t) = K_{0} + K_{1}e^{s_{1}t} + K_{2}e^{s_{2}t} + K_{3}e^{s_{3}t} - [K_{0} + K_{1}e^{s_{1}(t-0.15)} + K_{2}e^{s_{2}(t-0.15)} + K_{3}e^{s_{3}(t-0.15)}]H(t-0.15),$$

$$(4.5.51)$$

where

$$K_0 = \frac{rK}{J_1} \left. \frac{s + a_0}{(s - s_1)(s - s_2)(s - s_3)} \right|_{s = 0} = 0.578,$$
 (4.5.52)

$$K_1 = \frac{rK}{J_1} \left. \frac{s + a_0}{s(s - s_2)(s - s_3)} \right|_{s = s_1} = 0.046,$$
 (4.5.53)

$$K_2 = \frac{rK}{J_1} \left. \frac{s + a_0}{s(s - s_1)(s - s_3)} \right|_{s = s_2} = 0.326e^{165^{\circ}i}$$
 (4.5.54)

and

$$K_3 = \frac{rK}{J_1} \frac{s + a_0}{s(s - s_1)(s - s_2)} \bigg|_{s = s_3} = 0.326e^{-165^{\circ}i}.$$
 (4.5.55)

Using Euler's identity $\cos(t) = (e^{it} + e^{-it})/2$, we can write (4.5.51) as

$$\omega_1(t) = 0.578 + 0.046e^{-1.58t} + 0.652e^{-3.32t}\cos(11.6t + 165^{\circ}) - \{0.578 + 0.046e^{-1.58(t - 0.15)} + 0.652e^{-3.32(t - 0.15)} \times \cos[11.6(t - 0.15) + 165^{\circ}]\}H(t - 0.15).$$
(4.5.56)

Equation (4.5.56) is plotted in Figure 4.5.2. Note that fluctuations in $\omega_1(t)$ are damped out by the particular design of this film projector. Because this mechanical device dampens unwanted fluctuations (or noise) in the motion-picture projector, this particular device is an example of a mechanical filter.

Problems

Use Heaviside's expansion theorem to find the inverse of the following Laplace transforms:

1.
$$F(s) = \frac{1}{s^2 + 3s + 2}$$

2.
$$F(s) = \frac{s+3}{(s+4)(s-2)}$$

3.
$$F(s) = \frac{s-4}{(s+2)(s+1)(s-3)}$$
 4. $F(s) = \frac{s-3}{(s^2+4)(s+1)}$.

4.
$$F(s) = \frac{s-3}{(s^2+4)(s+1)}$$
.

Find the inverse of the following transforms and express them in amplitude/phase form:

$$5. F(s) = \frac{1}{s^2 + 4s + 5}$$

6.
$$F(s) = \frac{1}{s^2 + 6s + 13}$$

7.
$$F(s) = \frac{2s-5}{s^2+16}$$

8.
$$F(s) = \frac{1}{s(s^2 + 2s + 2)}$$

9.
$$F(s) = \frac{s+2}{s(s^2+4)}$$

4.6 CONVOLUTION

In this section we turn to a fundamental concept in Laplace transforms: convolution. We shall restrict ourselves to its use in finding the inverse of a transform when that transform consists of the *product* of two simpler transforms. In subsequent sections we will use it to solve ordinary differential equations.

We begin by formally introducing the mathematical operation of the convolution product:

$$f(t) * g(t) = \int_0^t f(t-x)g(x) dx = \int_0^t f(x)g(t-x) dx.$$
 (4.6.1)

In most cases the operations required by (4.6.1) are straightforward.

• Example 4.6.1

Let us find the convolution between cos(t) and sin(t).

$$\cos(t) * \sin(t) = \int_0^t \sin(t - x) \cos(x) dx$$
 (4.6.2)

$$= \frac{1}{2} \int_0^t \left[\sin(t) + \sin(t - 2x) \right] dx \tag{4.6.3}$$

$$= \frac{1}{2} \int_0^t \sin(t) \, dx + \frac{1}{2} \int_0^t \sin(t - 2x) \, dx \tag{4.6.4}$$

$$= \frac{1}{2}\sin(t)x\Big|_0^t + \frac{1}{4}\cos(t-2x)\Big|_0^t = \frac{1}{2}t\sin(t).$$
 (4.6.5)

• Example 4.6.2

Similarly, the convolution between t^2 and $\sin(t)$ is

$$t^{2} * \sin(t) = \int_{0}^{t} (t - x)^{2} \sin(x) dx$$
 (4.6.6)

$$= -(t-x)^2 \cos(x) \Big|_0^t - 2 \int_0^t (t-x) \cos(x) \, dx \qquad (4.6.7)$$

$$= t^2 - 2(t - x)\sin(x)\Big|_0^t - 2\int_0^t \sin(x) dx$$
 (4.6.8)

$$= t^2 + 2\cos(t) - 2 \tag{4.6.9}$$

by integration by parts.

• Example 4.6.3

Consider now the convolution between e^t and the discontinuous function H(t-1) - H(t-2):

$$e^{t} * [H(t-1) - H(t-2)] = \int_{0}^{t} e^{t-x} [H(x-1) - H(x-2)] dx \quad (4.6.10)$$
$$= e^{t} \int_{0}^{t} e^{-x} [H(x-1) - H(x-2)] dx.$$
$$(4.6.11)$$

In order to evaluate the integral (4.6.11) we must examine various cases. If t < 1, then both of the step functions equal zero and the convolution equals zero. However, when 1 < t < 2, the first step function equals one while the second equals zero. Therefore,

$$e^{t} * [H(t-1) - H(t-2)] = e^{t} \int_{1}^{t} e^{-x} dx = e^{t-1} - 1,$$
 (4.6.12)

because the portion of the integral from zero to one equals zero. Finally, when t > 2, the integrand is only nonzero for that portion of the integration when 1 < x < 2. Consequently,

$$e^{t} * [H(t-1) - H(t-2)] = e^{t} \int_{1}^{2} e^{-x} dx = e^{t-1} - e^{t-2}.$$
 (4.6.13)

Thus, the convolution of e^t with the pulse H(t-1) - H(t-2) is

$$e^{t} * [H(t-1) - H(t-2)] = \begin{cases} 0, & 0 < t < 1 \\ e^{t-1} - 1, & 1 < t < 2 \\ e^{t-1} - e^{t-2}, & t > 2. \end{cases}$$
 (4.6.14)

The reason why we have introduced convolution follows from the following fundamental theorem (often called *Borel's theorem*⁵). If

$$w(t) = u(t) * v(t)$$
 (4.6.15)

then

$$W(s) = U(s)V(s).$$
 (4.6.16)

⁵ Borel, É., 1901: Leçons sur les séries divergentes. Gauthier-Villars, Paris, p. 104.

In other words, we can invert a complicated transform by convoluting the inverses to two simpler functions. The proof is as follows:

$$W(s) = \int_0^\infty \left[\int_0^t u(x)v(t-x) \, dx \right] e^{-st} dt$$
 (4.6.17)

$$= \int_0^\infty \left[\int_x^\infty u(x)v(t-x)e^{-st}dt \right] dx \tag{4.6.18}$$

$$= \int_0^\infty u(x) \left[\int_0^\infty v(r) e^{-s(r+x)} dr \right] dx \tag{4.6.19}$$

$$= \left[\int_0^\infty u(x)e^{-sx}dx \right] \left[\int_0^\infty v(r)e^{-sr}dr \right] = U(s)V(s), \quad (4.6.20)$$

where
$$t = r + x$$
.

• Example 4.6.4

Let us find the inverse of the transform

$$\frac{s}{(s^2+1)^2} = \frac{s}{s^2+1} \times \frac{1}{s^2+1} = \mathcal{L}[\cos(t)]\mathcal{L}[\sin(t)]$$
 (4.6.21)

$$= \mathcal{L}[\cos(t) * \sin(t)] = \mathcal{L}\left[\frac{1}{2}t\sin(t)\right]$$
 (4.6.22)

from Example 4.6.1.

Example 4.6.5

Let us find the inverse of the transform

$$\frac{1}{(s^2+a^2)^2} = \frac{1}{a^2} \left(\frac{a}{s^2+a^2} \times \frac{a}{s^2+a^2} \right)$$
 (4.6.23)

$$= \frac{1}{a^2} \mathcal{L}[\sin(at)] \mathcal{L}[\sin(at)]. \tag{4.6.24}$$

Therefore,

$$\mathcal{L}^{-1}\left[\frac{1}{(s^2+a^2)^2}\right] = \frac{1}{a^2} \int_0^t \sin[a(t-x)]\sin(ax) \, dx \tag{4.6.25}$$

$$= \frac{1}{2a^2} \int_0^t \cos[a(t-2x)] \, dx - \frac{1}{2a^2} \int_0^t \cos(at) \, dx \tag{4.6.26}$$

$$= -\frac{1}{4a^3} \sin[a(t-2x)] \Big|_0^t - \frac{1}{2a^2} \cos(at) \, x \Big|_0^t \tag{4.6.27}$$

$$= \frac{1}{2a^3} [\sin(at) - at \cos(at)]. \tag{4.6.28}$$

• Example 4.6.6

Let us use the results from Example 4.6.3 to verify the convolution theorem.

We begin by rewriting (4.6.14) in terms of Heaviside's step functions. Using the method outline in Example 4.2.1,

$$f(t) * g(t) = (e^{t-1} - 1) H(t-1) + (1 - e^{t-2}) H(t-2).$$
 (4.6.29)

Employing the second shifting theorem,

$$\mathcal{L}[f * g] = \frac{e^{-s}}{s-1} - \frac{e^{-s}}{s} + \frac{e^{-2s}}{s} - \frac{e^{-2s}}{s-1}$$

$$= \frac{e^{-s}}{s(s-1)} - \frac{e^{-2s}}{s(s-1)} = \frac{1}{s-1} \left(\frac{e^{-s}}{s} - \frac{e^{-2s}}{s} \right)$$

$$= \mathcal{L}[e^t] \mathcal{L}[H(t-1) - H(t-2)]$$

$$(4.6.32)$$

and the convolution theorem holds true. If we had not rewritten (4.6.14) in terms of step functions, we could still have found $\mathcal{L}[f*g]$ from the definition of the Laplace transform.

Problems

Verify the following convolutions and then show that the convolution theorem is true.

1.
$$1 * 1 = t$$
 2. $1 * \cos(at) = \sin(at)/a$

3.
$$1 * e^t = e^t - 1$$
 4. $t * t = t^3/6$

5.
$$t * \sin(t) = t - \sin(t)$$
 6. $t * e^t = e^t - t - 1$

7.
$$t^2 * \sin(at) = \frac{t^2}{a} - \frac{4}{a^3} \sin^2\left(\frac{at}{2}\right)$$

8.
$$t * H(t-1) = \frac{1}{2}(t-1)^2 H(t-1)$$

9.
$$H(t-a) * H(t-b) = (t-a-b)H(t-a-b)$$

10.
$$t * [H(t) - H(t-2)] = \frac{t^2}{2} - \frac{(t-2)^2}{2}H(t-2)$$

Use the convolution theorem to invert the following functions:

11.

$$F(s) = \frac{1}{s^2(s-1)}$$

12.

$$F(s) = \frac{1}{s^2(s+a)^2}$$

13. Prove that the convolution of two Dirac delta functions is a Dirac delta function.

4.7 INTEGRAL EQUATIONS

An integral equation contains the dependent variable under an integral sign. The convolution theorem provides an excellent tool for solving a very special class of these equations, Volterra equation of the second kind:

$$f(t) - \int_0^t K[t, x, f(x)] dx = g(t), \qquad 0 \le t \le T.$$
 (4.7.1)

These equations appear in history-dependent problems, such as epidemics, vibration problems, and viscoelasticity. 9

• Example 4.7.1

Let us find f(t) from the integral equation

$$f(t) = 4t - 3\int_0^t f(x)\sin(t-x) dx.$$
 (4.7.2)

⁶ Fock, V., 1924: Über eine Klasse von Integralgleichungen. *Math. Z.*, **21**, 161–173; Koizumi, S., 1931: On Heaviside's operational solution of a Volterra's integral equation when its nucleus is a function of $(x-\xi)$. *Philos. Mag., Ser.* 7, **11**, 432–441.

⁷ Wang, F. J. S., 1978: Asymptotic behavior of some deterministic epidemic models. SIAM J. Math. Anal., 9, 529-534.

⁸ Lin, S. P., 1975: Damped vibration of a string. J. Fluid Mech., 72, 787-797.

⁹ Rogers, T. G. and Lee, E. H., 1964: The cylinder problem in viscoelastic stress analysis. Q. Appl. Math., 22, 117-131.

The integral in (4.7.2) is such that we can use the convolution theorem to find its Laplace transform. Then, because $\mathcal{L}[\sin(t)] = 1/(s^2 + 1)$, the convolution theorem yields

$$\mathcal{L}\left[\int_0^t f(x)\sin(t-x)\,dx\right] = \frac{F(s)}{s^2+1}.\tag{4.7.3}$$

Therefore, the Laplace transform converts (4.7.2) into

$$F(s) = \frac{4}{s^2} - \frac{3F(s)}{s^2 + 1}. (4.7.4)$$

Solving for F(s),

$$F(s) = \frac{4(s^2 + 1)}{s^2(s^2 + 4)}. (4.7.5)$$

By partial fractions, or by inspection,

$$F(s) = \frac{1}{s^2} + \frac{3}{s^2 + 4}. (4.7.6)$$

Therefore, inverting term by term,

$$f(t) = t + \frac{3}{2}\sin(2t). \tag{4.7.7}$$

Note that the integral equation

$$f(t) = 4t - 3\int_0^t f(t - x)\sin(x) dx$$
 (4.7.8)

also has the same solution.

• Example 4.7.2

Let us solve the equation

$$g(t) = \frac{t^2}{2} - \int_0^t (t - x)g(x) dx. \tag{4.7.9}$$

Again the integral is one of the convolution type. Taking the Laplace transform of (4.7.9),

$$G(s) = \frac{1}{s^3} - \frac{G(s)}{s^2},$$
 (4.7.10)

which yields

$$\left(1 + \frac{1}{s^2}\right)G(s) = \frac{1}{s^3} \tag{4.7.11}$$

$$G(s) = \frac{1}{s(s^2 + 1)} = \frac{1}{s} - \frac{s}{s^2 + 1}.$$
 (4.7.12)

Then

$$g(t) = 1 - \cos(t).$$
 (4.7.13)

Problems

Solve the following integral equations:

1.
$$f(t) = 1 + 2 \int_0^t f(t-x)e^{-2x} dx$$

2.
$$f(t) = 1 + \int_0^t f(x) \sin(t - x) \, dx$$

3.
$$f(t) = t + \int_0^t f(t-x)e^{-x} dx$$

4.
$$f(t) = 4t^2 - \int_0^t f(t-x)e^{-x} dx$$

5.
$$f(t) = t^3 + \int_0^t f(x) \sin(t - x) \, dx$$

6.
$$f(t) = 8t^2 - 3 \int_0^t f(x) \sin(t - x) dx$$

7.
$$f(t) = t^2 - 2 \int_0^t f(t-x) \sinh(2x) \, dx$$

8.
$$f(t) = 1 + 2 \int_0^t f(t - x) \cos(x) dx$$

9.
$$f(t) = e^{2t} - 2 \int_0^t f(t - x) \cos(x) dx$$

10.
$$f(t) = t^2 + \int_0^t f(x) \sin(t - x) dx$$

11.

$$f(t) = e^{-t} - 2 \int_0^t f(x) \cos(t - x) \, dx$$

12.

$$f(t) = 6t + 4 \int_0^t f(x)(x-t)^2 dx$$

13. Solve the following equation for f(t) with the condition that f(0) = 4:

$$f'(t) = t + \int_0^t f(t-x)\cos(x) dx.$$

14. Solve the following equation for f(t) with the condition that f(0) = 0:

$$f'(t) = \sin(t) + \int_0^t f(t-x)\cos(x) dx.$$

15. During a study of nucleation involving idealized active sites along a boiling surface, Marto and Rohsenow¹⁰ had to solve the integral equation

$$A = B\sqrt{t} + C \int_0^t \frac{x'(\tau)}{\sqrt{t - \tau}} d\tau$$

to find the position x(t) of the liquid/vapor interface. If A, B, and C are constants and x(0) = 0, find the solution for them.

16. Solve the following equation for x(t) with the condition that x(0) = 0:

$$x(t) + t = \frac{1}{c\sqrt{\pi}} \int_0^t \frac{x'(\tau)}{\sqrt{t - \tau}} d\tau,$$

where c is constant.

17. During a study of the temperature f(t) of a heat reservoir attached to a semi-infinite heat-conducting rod, Huber¹¹ had to solve the integral equation

$$f'(t) = \alpha - \frac{\beta}{\sqrt{\pi}} \int_0^t \frac{f'(\tau)}{\sqrt{t-\tau}} d\tau,$$

where α and β are constants and f(0) = 0. Find f(t) for him. Hint:

$$\frac{\alpha}{s^{3/2}(s^{1/2}+\beta)} = \frac{\alpha}{s(s-\beta^2)} - \frac{\alpha\beta}{s^{3/2}(s-\beta^2)}.$$

¹⁰ From Marto, P. J. and Rohsenow, W. M., 1966: Nucleate boiling instability of alkali metals. *J. Heat Transfer*, 88, 183-193 with permission.

¹¹ From Huber, A., 1934: Eine Methode zur Bestimmung der Wärmeund Temperaturleitfähigkeit. *Monatsh. Math. Phys.*, 41, 35-42.

18. During the solution of a diffusion problem, Zhdanov, Chikhachev, and Yavlinskii¹² solved an integral equation similar to

$$\int_0^t f(\tau) \left[1 - \operatorname{erf} \left(a \sqrt{t - \tau} \right) \right] d\tau = at,$$

where $\operatorname{erf}(x) = \frac{2}{\sqrt{\pi}} \int_0^x e^{-y^2} dy$ is the error function. What should have they found? Hint: You will need to prove that

$$\mathcal{L}\left[t\,\operatorname{erf}(a\sqrt{t}\,)-\frac{1}{2a^2}\operatorname{erf}(a\sqrt{t}\,)+\frac{\sqrt{t}}{a\sqrt{\pi}}e^{-a^2t}\right]=\frac{a}{s^2\sqrt{s+a^2}}.$$

4.8 SOLUTION OF LINEAR DIFFERENTIAL EQUATIONS WITH CONSTANT COEFFICIENTS

For the engineer, as it was for Oliver Heaviside, the primary use of Laplace transforms is the solution of ordinary, constant coefficient, linear differential equations. These equations are important not only because they appear in many engineering problems but also because they may serve as approximations, even if locally, to ordinary differential equations with nonconstant coefficients or to nonlinear ordinary differential equations.

For all of these reasons, we wish to solve the initial-value problem

$$\frac{d^n y}{dt^n} + a_1 \frac{d^{n-1} y}{dt^{n-1}} + \dots + a_{n-1} \frac{dy}{dt} + a_n y = f(t), \quad t > 0$$
 (4.8.1)

by Laplace transforms, where a_1, a_2, \ldots are constants and we know the value of $y, y', \ldots, y^{(n-1)}$ at t = 0. The procedure is as follows. Applying the derivative rule (4.1.20) to (4.8.1), we reduce the *differential* equation to an *algebraic* one involving the constants a_1, a_2, \ldots, a_n , the parameter s, the Laplace transform of f(t), and the values of the initial conditions. We then solve for the Laplace transform of y(t), Y(s). Finally, we apply one of the many techniques of inverting a Laplace transform to find y(t).

Similar considerations hold with *systems* of ordinary differential equations. The Laplace transform of the system of ordinary differential equations results in an algebraic set of equations containing $Y_1(s)$, $Y_2(s)$, ..., $Y_n(s)$. By some method we solve this set of equations and invert each transform $Y_1(s)$, $Y_2(s)$, ..., $Y_n(s)$ in turn to give $y_1(t)$, $y_2(t)$, ..., $y_n(t)$.

¹² Zhdanov, S. K., Chikhachev, A. S., and Yavlinskii, Yu. N., 1976: Diffusion boundary-value problem for regions with moving boundaries and conservation of particles. *Sov. Phys. Tech. Phys.*, **21**, 883–884.

The following examples will illustrate the details of the process.

Example 4.8.1

Let us solve the ordinary differential equation

$$y'' + 2y' = 8t (4.8.2)$$

subject to the initial conditions that y'(0) = y(0) = 0. Taking the Laplace transform of both sides of (4.8.2),

$$\mathcal{L}(y'') + 2\mathcal{L}(y') = 8\mathcal{L}(t) \tag{4.8.3}$$

or

$$s^{2}Y(s) - sy(0) - y'(0) + 2sY(s) - 2y(0) = \frac{8}{s^{2}},$$
 (4.8.4)

where $Y(s) = \mathcal{L}[y(t)]$. Substituting the initial conditions into (4.8.4) and solving for Y(s),

$$Y(s) = \frac{8}{s^3(s+2)} = \frac{A}{s^3} + \frac{B}{s^2} + \frac{C}{s} + \frac{D}{s+2}$$
 (4.8.5)

$$=\frac{8}{s^3(s+2)}=\frac{(s+2)A+s(s+2)B+s^2(s+2)C+s^3D}{s^3(s+2)}. \quad (4.8.6)$$

Matching powers of s in the numerators of (4.8.6), C+D=0, B+2C=0, A+2B=0, and 2A=8 or A=4, B=-2, C=1, and D=-1. Therefore,

$$Y(s) = \frac{4}{s^3} - \frac{2}{s^2} + \frac{1}{s} - \frac{1}{s+2}.$$
 (4.8.7)

Finally, performing term-by-term inversion of (4.8.7), the final solution is

$$y(t) = 2t^2 - 2t + 1 - e^{-2t}. (4.8.8)$$

• Example 4.8.2

Let us solve the ordinary differential equation

$$y'' + y = H(t) - H(t - 1)$$
(4.8.9)

with the initial conditions that y'(0) = y(0) = 0. Taking the Laplace transform of both sides of (4.8.9),

$$s^{2}Y(s) - sy(0) - y'(0) + Y(s) = \frac{1}{s} - \frac{e^{-s}}{s},$$
(4.8.10)

where $Y(s) = \mathcal{L}[y(t)]$. Substituting the initial conditions into (4.8.10) and solving for Y(s),

$$Y(s) = \left(\frac{1}{s} - \frac{s}{s^2 + 1}\right) - \left(\frac{1}{s} - \frac{s}{s^2 + 1}\right)e^{-s}.$$
 (4.8.11)

Using the second shifting theorem, the final solution is

$$y(t) = 1 - \cos(t) - [1 - \cos(t - 1)]H(t - 1). \tag{4.8.12}$$

• Example 4.8.3

Let us solve the ordinary differential equation

$$y'' + 2y' + y = f(t) (4.8.13)$$

with the initial conditions that y'(0) = y(0) = 0, where f(t) is an unknown function whose Laplace transform exists. Taking the Laplace transform of both sides of (4.8.13),

$$s^{2}Y(s) - sy(0) - y'(0) + 2sY(s) - 2y(0) + Y(s) = F(s), \quad (4.8.14)$$

where $Y(s) = \mathcal{L}[y(t)]$. Substituting the initial conditions into (4.8.14) and solving for Y(s),

$$Y(s) = \frac{1}{(s+1)^2} F(s). \tag{4.8.15}$$

We have written (4.8.15) in this form because the transform Y(s) equals the product of two transforms $1/(s+1)^2$ and F(s). Therefore, by the convolution theorem we can immediately write

$$y(t) = te^{-t} * f(t) = \int_0^t xe^{-x} f(t-x) dx.$$
 (4.8.16)

Without knowing f(t), this is as far as we can go.

• Example 4.8.4: Forced harmonic oscillator

Let us solve the *simple harmonic oscillator* forced by a harmonic forcing:

$$y'' + \omega^2 y = \cos(\omega t) \tag{4.8.17}$$

subject to the initial conditions that y'(0) = y(0) = 0. Although the complete solution could be found by summing the complementary solution and a particular solution obtained, say, from the method of undetermined coefficients, we will now illustrate how we can use Laplace transforms to solve this problem.

Taking the Laplace transform of both sides of (4.8.17), substituting in the initial conditions, and solving for Y(s),

$$Y(s) = \frac{s}{(s^2 + \omega^2)^2} \tag{4.8.18}$$

and

$$y(t) = \frac{1}{\omega}\sin(\omega t) * \cos(\omega t) = \frac{t}{2\omega}\sin(\omega t). \tag{4.8.19}$$

Equation (4.8.19) gives an oscillation that grows linearly with time although the forcing function is simply periodic. Why does this occur? Recall that our simple harmonic oscillator has the natural frequency ω . But that is exactly the frequency at which we drive the system. Consequently, our choice of forcing has resulted in *resonance* where energy continuously feeds into the oscillator.

• Example 4.8.5

Let us solve the system of ordinary differential equations:

$$2x' + y = \cos(t) \tag{4.8.20}$$

and

$$y' - 2x = \sin(t) \tag{4.8.21}$$

subject to the initial conditions that x(0) = 0 and y(0) = 1. Taking the Laplace transform of (4.8.20) and (4.8.21),

$$2sX(s) + Y(s) = \frac{s}{s^2 + 1}$$
 (4.8.22)

and

$$-2X(s) + sY(s) = 1 + \frac{1}{s^2 + 1},$$
 (4.8.23)

after introducing the initial conditions. Solving for X(s) and Y(s),

$$X(s) = -\frac{1}{(s^2 + 1)^2}$$
 (4.8.24)

and

$$Y(s) = \frac{s}{s^2 + 1} + \frac{2s}{(s^2 + 1)^2}. (4.8.25)$$

Taking the inverse of (4.8.24)-(4.8.25) term by term,

$$x(t) = \frac{1}{2}[t\cos(t) - \sin(t)] \tag{4.8.26}$$

and

$$y(t) = t\sin(t) + \cos(t).$$
 (4.8.27)

• Example 4.8.6

Let us determine the displacement of a mass m attached to a spring and excited by the driving force:

$$F(t) = mA\left(1 - \frac{t}{T}\right)e^{-t/T}.$$
 (4.8.28)

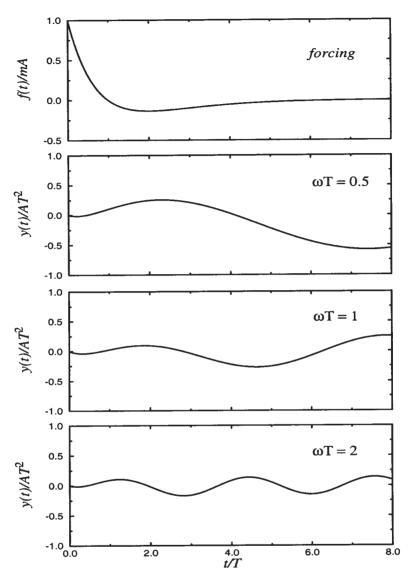


Figure 4.8.1: Displacement of a simple harmonic oscillator with nondimensional frequency ωT as a function of time t/T. The top frame shows the forcing function.

The dynamical equation governing this system is

$$y'' + \omega^2 y = A \left(1 - \frac{t}{T} \right) e^{-t/T},$$
 (4.8.29)

where $\omega^2 = k/m$ and k is the spring constant. Assuming that the system

is initially at rest, the Laplace transform of the dynamical system is

$$(s^{2} + \omega^{2})Y(s) = \frac{A}{s + 1/T} - \frac{A}{T(s + 1/T)^{2}}$$
(4.8.30)

or

$$Y(s) = \frac{A}{(s^2 + \omega^2)(s + 1/T)} - \frac{A}{T(s^2 + \omega^2)(s + 1/T)^2}.$$
 (4.8.31)

Partial fractions yield

$$Y(s) = \frac{A}{\omega^2 + 1/T^2} \left(\frac{1}{s + 1/T} - \frac{s - 1/T}{s^2 + \omega^2} \right) - \frac{A}{T(\omega^2 + 1/T^2)^2} \times \left[\frac{1/T^2 - \omega^2}{s^2 + \omega^2} - \frac{2s/T}{s^2 + \omega^2} + \frac{\omega^2 + 1/T^2}{(s + 1/T)^2} + \frac{2/T}{s + 1/T} \right].$$
 (4.8.32)

Inverting (4.8.32) term by term,

$$y(t) = \frac{AT^2}{1 + \omega^2 T^2} \left[e^{-t/T} - \cos(\omega t) + \frac{\sin(\omega t)}{\omega T} \right] - \frac{AT^2}{(1 + \omega^2 T^2)^2} \left\{ (1 - \omega^2 T^2) \frac{\sin(\omega t)}{\omega T} + 2 \left[e^{-t/T} - \cos(\omega t) \right] + (1 + \omega^2 T^2)(t/T)e^{-t/T} \right\}.$$
 (4.8.33)

The solution to this problem consists of two parts. The exponential terms result from the forcing and will die away with time. This is the transient portion of the solution. The sinusoidal terms are those natural oscillations that are necessary so that the solution satisfies the initial conditions. They are the steady-state portion of the solution. They endure forever. Figure 4.8.1 illustrates the solution when $\omega T = 0.1$, 1, and 2. Note that the displacement decreases in magnitude as the nondimensional frequency of the oscillator increases.

Example 4.8.7

Let us solve the equation

$$y'' + 16y = \delta(t - \pi/4) \tag{4.8.34}$$

with the initial conditions that y(0) = 1 and y'(0) = 0.

Taking the Laplace transform of (4.8.34) and inserting the initial conditions,

$$(s^2 + 16)Y(s) = s + e^{-s\pi/4}$$
 (4.8.35)

or

$$Y(s) = \frac{s}{s^2 + 16} + \frac{e^{-s\pi/4}}{s^2 + 16}.$$
 (4.8.36)

Applying the second shifting theorem,

$$y(t) = \cos(4t) + \frac{1}{4}\sin[4(t - \pi/4)]H(t - \pi/4)$$
 (4.8.37)

$$=\cos(4t) - \frac{1}{4}\sin(4t)H(t - \pi/4). \tag{4.8.38}$$

• Example 4.8.8: Oscillations in electric circuits

During the middle of the nineteenth century, Lord Kelvin¹³ analyzed the LCR electrical circuit shown in Figure 4.8.2 which contains resistance R, capacitance C, and inductance L. For reasons that we shall shortly show, this LCR circuit has become one of the quintessential circuits for electrical engineers. In this example, we shall solve the problem by Laplace transforms.

Because we can add the potential differences across the elements, the equation governing the LCR circuit is

$$L\frac{dI}{dt} + RI + \frac{1}{C} \int_0^t I \, d\tau = E(t), \tag{4.8.39}$$

where I denotes the current in the circuit. Let us solve (4.8.39) when we close the circuit and the initial conditions are I(0) = 0 and $Q(0) = -Q_0$. Taking the Laplace transform of (4.8.39),

$$\left(Ls + R + \frac{1}{Cs}\right)\overline{I}(s) = LI(0) - \frac{Q(0)}{Cs}.$$
 (4.8.40)

Solving for $\overline{I}(s)$,

$$\overline{I}(s) = \frac{Q_0}{Cs(Ls + R + 1/Cs)} = \frac{\omega_0^2 Q_0}{s^2 + 2\alpha s + \omega_0^2}$$
 (4.8.41)

$$=\frac{\omega_0^2 Q_0}{(s+\alpha)^2 + \omega_0^2 - \alpha^2},\tag{4.8.42}$$

where $\alpha = R/2L$ and $\omega_0^2 = 1/(LC)$. From the first shifting theorem,

$$I(t) = \frac{\omega_0^2 Q_0}{\omega} e^{-\alpha t} \sin(\omega t), \qquad (4.8.43)$$

¹³ Thomson, W., 1853: On transient electric currents. *Philos. Mag.*, Ser. 4, 5, 393-405.

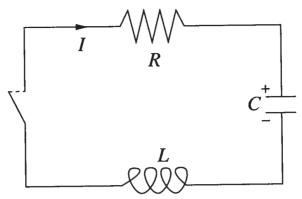


Figure 4.8.2: Schematic of a LCR circuit.

where $\omega^2 = \omega_0^2 - \alpha^2 > 0$. The quantity ω is the natural frequency of the circuit, which is lower than the free frequency ω_0 of a circuit formed by a condenser and coil. Most importantly, the solution decays in amplitude with time.

Although Kelvin's solution was of academic interest when he originally published it, this radically changed with the advent of radio telegraphy¹⁴ because the LCR circuit described the fundamental physical properties of wireless transmitters and receivers.¹⁵ The inescapable conclusion from this analysis was that no matter how clever the receiver was designed, eventually the resistance in the circuit would rapidly dampen the electrical oscillations and thus limit the strength of the received signal.

This technical problem was overcome by Armstrong¹⁶ who invented an electrical circuit that used De Forest's audion (the first vacuum tube) for generating electrical oscillations and for amplifying externally impressed oscillations by "regenerative action". The effect of adding the "thermionic amplifier" is seen by again considering the LRC circuit as shown in Figure 4.8.3 with the modification suggested by Armstrong.¹⁷

The governing equations of this new circuit are

$$L_1 \frac{dI}{dt} + RI + \frac{1}{C} \int_0^t I \, d\tau + M \frac{dI_p}{dt} = 0$$
 (4.8.44)

¹⁴ Stone, J.S., 1914: The resistance of the spark and its effect on the oscillations of electrical oscillators. *Proc. IRE*, 2, 307-324.

¹⁵ See Hogan, J. L., 1916: Physical aspects of radio telegraphy. Proc. IRE, 4, 397-420.

¹⁶ Armstrong, E. H., 1915: Some recent developments in the audion receiver. *Proc. IRE*, **3**, 215-247.

¹⁷ From Ballantine, S., 1919: The operational characteristics of thermionic amplifiers. *Proc. IRE*, 7, 129-161. ©IRE (now IEEE).

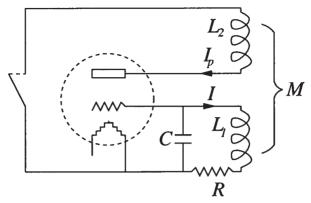


Figure 4.8.3: Schematic of a LCR circuit with the addition of a thermionic amplifier. [From Ballantine, S., 1919: The operational characteristics of thermionic amplifiers. *Proc. IRE*, 7, 155. ©IRE (now IEEE).]

and

$$L_2 \frac{dI_p}{dt} + R_0 I_p + M \frac{dI}{dt} + \frac{\mu}{C} \int_0^t I \, d\tau = 0, \tag{4.8.45}$$

where the plate circuit has the current I_p , the resistance R_0 , the inductance L_2 , and the electromotive force (emf) of $\mu \int_0^t I \, d\tau/C$. The mutual inductance between the two circuits is given by M. Taking the Laplace transform of (4.8.44)–(4.8.45),

$$L_1 s \overline{I}(s) + R \overline{I}(s) + \frac{\overline{I}(s)}{sC} + M s \overline{I}_p(s) = \frac{Q_0}{sC}$$
 (4.8.46)

and

$$L_2 s \overline{I}_p(s) + R_0 \overline{I}_p(s) + M s \overline{I}(s) + \frac{\mu}{sC} \overline{I}(s) = 0.$$
 (4.8.47)

Eliminating $\overline{I}_p(s)$ between (4.8.46)-(4.8.47) and solving for $\overline{I}(s)$,

$$\overline{I}(s) = \frac{(L_2s + R_0)Q_0}{(L_1L_2 - M^2)Cs^3 + (RL_2 + R_0L_1)Cs^2 + (L_2 + CRR_0 - \mu M)s + R_0}.$$
(4.8.48)

For high-frequency radio circuits, we can approximate the roots of the denominator of (4.8.48) as

$$s_1 \approx -\frac{R_0}{L_2 + CRR_0 - \mu M} \tag{4.8.49}$$

and

$$s_{2,3} \approx \frac{R_0}{2(L_2 + CRR_0 - \mu M)} - \frac{R_0L_1 + RL_2}{2(L_1L_2 - M^2)} \pm i\omega.$$
 (4.8.50)

In the limit of M and R_0 vanishing, we recover our previous result for the LRC circuit. However, in reality, R_0 is very large and our solution has three terms. The term associated with s_1 is a rapidly decaying transient while the s_2 and s_3 roots yield oscillatory solutions with a slight amount of damping. Thus, our analysis has shown that in the ordinary regenerative circuit, the tube effectively introduces sufficient "negative" resistance so that the resultant positive resistance of the equivalent LCR circuit is relatively low, and the response of an applied signal voltage at the resonant frequency of the circuit is therefore relatively great. Later, Armstrong¹⁸ extended his work on regeneration by introducing an electrical circuit – the superregenerative circuit – where the regeneration is made large enough so that the resultant resistance is negative, and self-sustained oscillations can occur.¹⁹ It was this circuit²⁰ which led to the explosive development of radio in the 1920s and 1930s.

• Example 4.8.9: Resonance transformer circuit

One of the fundamental electrical circuits of early radio telegraphy²¹ is the resonance transformer circuit shown in Figure 4.8.4. Its development gave transmitters and receivers the ability to tune to each other.

The governing equations follow from Kirchhoff's law and are

$$L_1 \frac{dI_1}{dt} + M \frac{dI_2}{dt} + \frac{1}{C_1} \int_0^t I_1 d\tau = E(t)$$
 (4.8.51)

and

$$M\frac{dI_1}{dt} + L_2\frac{dI_2}{dt} + RI_2 + \frac{1}{C_2} \int_0^t I_2 d\tau = 0.$$
 (4.8.52)

Let us examine the oscillations generated if initially the system has no currents or charges and the forcing function is $E(t) = \delta(t)$.

Taking the Laplace transform of (4.8.51)-(4.8.52),

$$L_1 s \overline{I}_1 + M s \overline{I}_2 + \frac{\overline{I}_2}{sC_1} = 1$$
 (4.8.53)

¹⁸ Armstrong, E. H., 1922: Some recent developments of regenerative circuits. *Proc. IRE*, **10**, 244-260.

¹⁹ See Frink, F. W., 1938: The basic principles of superregenerative reception. *Proc. IRE*, **26**, 76-106.

²⁰ Lewis, T., 1991: Empire of the Air: The Men Who Made Radio, HarperCollins Publishers, New York.

²¹ Fleming, J. A., 1919: The Principles of Electric Wave Telegraphy and Telephony, Longmans, Green, Chicago.

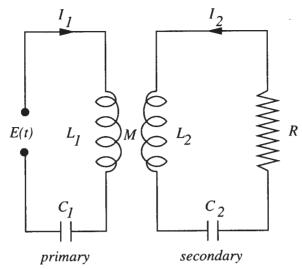


Figure 4.8.4: Schematic of a resonance transformer circuit.

and

$$Ms\overline{I}_1 + L_2s\overline{I}_2 + R\overline{I}_2 + \frac{\overline{I}_2}{sC_2} = 0.$$
 (4.8.54)

Because the current in the second circuit is of greater interest, we solve for \overline{I}_2 and find that

$$\overline{I}_{2}(s) = -\frac{Ms^{3}}{L_{1}L_{2}[(1-k^{2})s^{4} + 2\alpha\omega_{2}^{2}s^{3} + (\omega_{1}^{2} + \omega_{2}^{2})s^{2} + 2\alpha\omega_{1}^{2}s + \omega_{1}^{2}\omega_{2}^{2}]},$$

$$(4.8.55)$$

where $\alpha=R/2L_2$, $\omega_1^2=1/L_1C_1$, $\omega_2^2=1/L_2C_2$, and $k^2=M^2/L_1L_2$, the so-called coefficient of coupling.

We can obtain analytic solutions if we assume that the coupling is weak $(k^2 \ll 1)$. Equation (4.8.55) becomes

$$\overline{I}_2 = -\frac{Ms^3}{L_1 L_2 (s^2 + \omega_1^2)(s^2 + 2\alpha s + \omega_2^2)}.$$
 (4.8.56)

Using partial fractions and inverting term by term, we find that

$$I_{2}(t) = \frac{M}{L_{1}L_{2}} \left[\frac{2\alpha\omega_{1}^{3}\sin(\omega_{1}t)}{(\omega_{2}^{2} - \omega_{1}^{2})^{2} + 4\alpha^{2}\omega_{1}^{2}} + \frac{\omega_{1}^{2}(\omega_{2}^{2} - \omega_{1}^{2})\cos(\omega_{1}t)}{(\omega_{2}^{2} - \omega_{1}^{2})^{2} + 4\alpha^{2}\omega_{1}^{2}} + \frac{\alpha\omega_{2}^{4} - 3\alpha\omega_{1}^{2}\omega_{2}^{2} + 4\alpha^{3}\omega_{1}^{2}}{(\omega_{2}^{2} - \omega_{1}^{2})^{2} + 4\alpha^{2}\omega_{1}^{2}} e^{-\alpha t} \frac{\sin(\omega t)}{\omega} - \frac{\omega_{2}^{2}(\omega_{2}^{2} - \omega_{1}^{2}) + 4\alpha^{2}\omega_{1}^{2}}{(\omega_{2}^{2} - \omega_{1}^{2})^{2} + 4\alpha^{2}\omega_{1}^{2}} e^{-\alpha t} \cos(\omega t) \right],$$

$$(4.8.57)$$

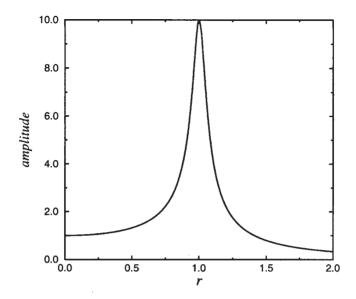


Figure 4.8.5: The resonance curve $1/\sqrt{(r^2-1)^2+0.01}$ for a resonance transformer circuit with $r=\omega_2/\omega_1$.

where $\omega^2 = \omega_2^2 - \alpha^2$.

The exponentially damped solutions will eventually disappear, leaving only the steady-state oscillations which vibrate with the angular frequency ω_1 , the natural frequency of the primary circuit. If we rewrite this steady-state solution in amplitude/phase form, the amplitude is

$$\frac{M}{L_1 L_2 \sqrt{(r^2 - 1)^2 + 4\alpha^2/\omega_1^2}},\tag{4.8.58}$$

where $r = \omega_2/\omega_1$. As Figure 4.8.5 shows, as r increases from zero to two, the amplitude rises until a very sharp peak occurs at r = 1 and then decreases just as rapidly as we approach r = 2. Thus, the resonance transformer circuit provides a convenient way to tune a transmitter or receiver to the frequency ω_1 .

Problems

Solve the following ordinary differential equations by Laplace transforms:

1.
$$y' - 2y = 1 - t$$
; $y(0) = 1$

2.
$$y'' - 4y' + 3y = e^t$$
; $y(0) = 0, y'(0) = 0$

The Laplace Transform

3.
$$y'' - 4y' + 3y = e^{2t}$$
; $y(0) = 0, y'(0) = 1$

4.
$$y'' - 6y' + 8y = e^t$$
; $y(0) = 3, y'(0) = 9$

5.
$$y'' + 4y' + 3y = e^{-t}$$
; $y(0) = 1, y'(0) = 1$

6.
$$y'' + y = t$$
; $y(0) = 1, y'(0) = 0$

7.
$$y'' + 4y' + 3y = e^t$$
; $y(0) = 0, y'(0) = 2$

8.
$$y'' - 4y' + 5y = 0$$
; $y(0) = 2, y'(0) = 4$

9.
$$y' + y = tH(t-1); \quad y(0) = 0$$

10.
$$y'' + 3y' + 2y = H(t-1);$$
 $y(0) = 0, y'(0) = 1$

11.
$$y'' - 3y' + 2y = H(t - 1);$$
 $y(0) = 0, y'(0) = 1$

12.
$$y'' + 4y = 3H(t-4);$$
 $y(0) = 1, y'(0) = 0$

13.
$$y'' + 4y' + 4y = 4H(t-2);$$
 $y(0) = 0, y'(0) = 0$

14.
$$y'' + 3y' + 2y = e^{t-1}H(t-1); \quad y(0) = 0, y'(0) = 1$$

15.
$$y'' - 3y' + 2y = e^{-(t-2)}H(t-2); \quad y(0) = 0, y'(0) = 0$$

16.
$$y'' - 3y' + 2y = H(t-1) - H(t-2);$$
 $y(0) = 0, y'(0) = 0$

17.
$$y'' + y = 1 - H(t - T);$$
 $y(0) = 0, y'(0) = 0$

18.
$$y'' + y = \begin{cases} \sin(t), & 0 \le t \le \pi \\ 0, & t \ge \pi; \end{cases}$$
 $y(0) = 0, y'(0) = 0$

19.
$$y'' + 3y' + 2y = \begin{cases} t, & 0 \le t \le a \\ ae^{-(t-a)}, & t \ge a; \end{cases}$$
 $y(0) = 0, y'(0) = 0$

20.
$$y'' + \omega^2 y = \begin{cases} t/a, & 0 \le t \le a \\ 1 - (t-a)/(b-a), & a \le t \le b \\ 0, & t \ge b; \end{cases}$$

 $y(0) = 0, y'(0) = 0$

21.
$$y'' - 2y' + y = 3\delta(t - 2);$$
 $y(0) = 0, y'(0) = 1$

22.
$$y'' - 5y' + 4y = \delta(t - 1);$$
 $y(0) = 0, y'(0) = 0$

23.
$$y'' + 5y' + 6y = 3\delta(t-2) - 4\delta(t-5);$$
 $y(0) = y'(0) = 0$

24.
$$x'-2x+y=0, y'-3x-4y=0; x(0)=1, y(0)=0$$

25.
$$x' - 2y' = 1, x' + y - x = 0; \quad x(0) = y(0) = 0$$

26.
$$x' + 2x - y' = 0, x' + y + x = t^2; \quad x(0) = y(0) = 0$$

27.
$$x' + 3x - y = 1, x' + y' + 3x = 0; \quad x(0) = 2, y(0) = 0$$

28. Forster, Escobal, and Lieske²² used Laplace transforms to solve the linearized equations of motion of a vehicle in a gravitational field created by two other bodies. A simplified form of this problem involves solving the following system of ordinary differential equations:

$$x'' - 2y' = F_1 + x + 2y,$$
 $2x' + y'' = F_2 + 2x + 3y$

subject to the initial conditions that x(0) = y(0) = x'(0) = y'(0) = 0. Find the solution to this system.

4.9 TRANSFER FUNCTIONS, GREEN'S FUNCTION, AND INDICIAL ADMITTANCE

One of the drawbacks of using Laplace transforms to solve ordinary differential equations with a forcing term is its lack of generality. Each new forcing function requires a repetition of the entire process. In this section we give some methods for finding the solution in a somewhat more general manner for stationary systems where the forcing, not any initially stored energy (i.e., nonzero initial conditions), produces the total output. Unfortunately, the solution must be written as an integral.

In Example 4.8.3 we solved the linear differential equation

$$y'' + 2y' + y = f(t) (4.9.1)$$

subject to the initial conditions y(0) = y'(0) = 0. At that time we wrote the Laplace transform of y(t), Y(s), as the product of two Laplace transforms:

$$Y(s) = \frac{1}{(s+1)^2} F(s). \tag{4.9.2}$$

²² Reprinted from Astronaut. Acta, 14, Forster, K., P. R. Escobal and H. A. Lieske, Motion of a vehicle in the transition region of the three-body problem, 1-10, ©1968, with kind permission from Elsevier Science Ltd, The Boulevard, Langford Lane, Kidlington OX5 1GB, UK.

One drawback in using (4.9.2) is its dependence upon an unspecified Laplace transform F(s). Is there a way to eliminate this dependence and yet retain the essence of the solution?

One way of obtaining a quantity that is independent of the forcing is to consider the ratio:

$$\frac{Y(s)}{F(s)} = G(s) = \frac{1}{(s+1)^2}. (4.9.3)$$

This ratio is called the *transfer function* because we can transfer the input F(s) into the output Y(s) by multiplying F(s) by G(s). It depends only upon the properties of the system.

Let us now consider a related problem to (4.9.1), namely

$$g'' + 2g' + g = \delta(t), \qquad t > 0$$
 (4.9.4)

with g(0) = g'(0) = 0. Because the forcing equals the Dirac delta function, g(t) is called the *impulse response* or *Green's function*.²³ Computing G(s),

$$G(s) = \frac{1}{(s+1)^2}. (4.9.5)$$

From (4.9.3) we see that G(s) is also the transfer function. Thus, an alternative method for computing the transfer function is to subject the system to impulse forcing and the Laplace transform of the response is the transfer function.

From (4.9.3),

$$Y(s) = G(s)F(s) \tag{4.9.6}$$

or

$$y(t) = g(t) * f(t).$$
 (4.9.7)

That is, the convolution of the impulse response with the particular forcing gives the response of the system. Thus, we may describe a stationary system in one of two ways: (1) in the transform domain we have the transfer function, and (2) in the time domain there is the impulse response.

Despite the fundamental importance of the impulse response or Green's function for a given linear system, it is often quite difficult to determine, especially experimentally, and a more convenient practice is to deal with the response to the unit step H(t). This response is called the *indicial admittance* or *step response*, which we shall denote by a(t).

²³ For the origin of the Green's function, see Farina, J. E. G., 1976: The work and significance of George Green, the miller mathematician, 1793–1841. *Bull. Inst. Math. Appl.*, **12**, 98–105.

Because $\mathcal{L}[H(t)] = 1/s$, we can determine the transfer function from the indicial admittance because $\mathcal{L}[a(t)] = G(s)\mathcal{L}[H(t)]$ or sA(s) = G(s). Furthermore, because

$$\mathcal{L}[g(t)] = G(s) = \frac{\mathcal{L}[a(t)]}{\mathcal{L}[H(t)]},$$
(4.9.8)

then

$$g(t) = \frac{da(t)}{dt} \tag{4.9.9}$$

from (4.1.18).

• Example 4.9.1

Let us find the transfer function, impulse response, and step response for the system

$$y'' - 3y' + 2y = f(t) (4.9.10)$$

with y(0) = y'(0) = 0. To find the impulse response, we solve

$$g'' - 3g' + 2g = \delta(t) \tag{4.9.11}$$

with g(0) = g'(0) = 0. Taking the Laplace transform of (4.9.11), we find that

$$G(s) = \frac{1}{s^2 - 3s + 2},\tag{4.9.12}$$

which is the transfer function for this system. The impulse response equals the inverse of G(s) or

$$g(t) = e^{2t} - e^t. (4.9.13)$$

To find the step response, we solve

$$a'' - 3a' + 2a = H(t)$$
 (4.9.14)

with a(0) = a'(0) = 0. Taking the Laplace transform of (4.9.14),

$$A(s) = \frac{1}{s(s-1)(s-2)}$$
 (4.9.15)

or

$$a(t) = \frac{1}{2} + \frac{1}{2}e^{2t} - e^{t}.$$
 (4.9.16)

Note that a'(t) = g(t).

• Example 4.9.2

There is an old joke about a man who took his car into a garage because of a terrible knocking sound. Upon his arrival the mechanic took one look at it and gave it a hefty kick.²⁴ Then, without a moment's hesitation he opened the hood, bent over, and tightened up a loose bolt. Turning to the owner, he said, "Your car is fine. That'll be \$50." The owner felt that the charge was somewhat excessive, and demanded an itemized account. The mechanic said, "The kicking of the car and tightening one bolt, cost you a buck. The remaining \$49 comes from knowing where to kick the car and finding the loose bolt."

Although the moral of the story may be about expertise as a marketable commodity, it also illustrates the concept of transfer function.²⁵ Let us model the car as a linear system where the equation

$$a_n \frac{d^n y}{dt^n} + a_{n-1} \frac{d^{n-1} y}{dt^{n-1}} + \dots + a_1 \frac{dy}{dt} + a_0 y = f(t)$$
 (4.9.17)

governs the response y(t) to a forcing f(t). Assuming that the car has been sitting still, the initial conditions are zero and the Laplace transform of (4.9.17) is

$$K(s)Y(s) = F(s),$$
 (4.9.18)

where

$$K(s) = a_n s^n + a_{n-1} s^{n-1} + \dots + a_1 s + a_0.$$
 (4.9.19)

Hence

$$Y(s) = \frac{F(s)}{K(s)} = G(s)F(s), \tag{4.9.20}$$

where the transfer function G(s) clearly depends only on the internal workings of the car. So if we know the transfer function, we understand how the car vibrates because

$$y(t) = \int_0^t g(t-x)f(x) dx.$$
 (4.9.21)

But what does this have to do with our mechanic? He realized that a short sharp kick mimics an impulse forcing with $f(t) = \delta(t)$ and

²⁴ This is obviously a very old joke.

²⁵ Originally suggested by Stern, M. D., 1987: Why the mechanic kicked the car – A teaching aid for transfer functions. *Math. Gaz.*, 71, 62–64.

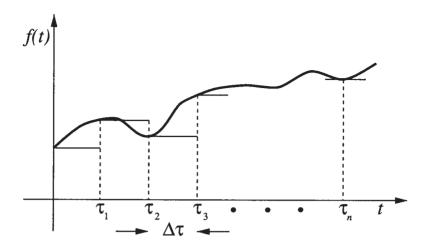


Figure 4.9.1: Diagram used in the derivation of Duhamel's integral.

y(t) = g(t). Therefore, by observing the response of the car to his kick, he diagnosed the loose bolt and fixed the car.

In this section we have shown how the response of any system may be expressed in terms of its Green's function and the arbitrary forcing. Can we also determine the response using the indicial admittance a(t)?

Consider first a system that is dormant until a certain time $t=\tau_1$. At that instant we subject the system to a forcing $H(t-\tau_1)$. Then the response will be zero if $t<\tau_1$ and will equal the indicial admittance $a(t-\tau_1)$ when $t>\tau_1$ because the indicial admittance is the response of a system to the step function. Here $t-\tau_1$ is the time measured from the instant of change.

Next, suppose that we now force the system with the value f(0) when t=0 and hold that value until $t=\tau_1$. We then abruptly change the forcing by an amount $f(\tau_1)-f(0)$ to the value $f(\tau_1)$ at the time τ_1 and hold it at that value until $t=\tau_2$. Then we again abruptly change the forcing by an amount $f(\tau_2)-f(\tau_1)$ at the time τ_2 , and so forth (see Figure 4.9.1). From the linearity of the problem the response after the instant $t=\tau_n$ equals the sum

$$y(t) = f(0)a(t) + [f(\tau_1) - f(0)]a(t - \tau_1) + [f(\tau_2) - f(\tau_1)]a(t - \tau_2) + \dots + [f(\tau_n) - f(\tau_{n-1})]a(t - \tau_n).$$
(4.9.22)

If we write $f(\tau_k) - f(\tau_{k-1}) = \Delta f_k$ and $\tau_k - \tau_{k-1} = \Delta \tau_k$, (4.9.22) becomes

$$y(t) = f(0)a(t) + \sum_{k=1}^{n} a(t - \tau_k) \frac{\Delta f_k}{\Delta \tau_k} \, \Delta \tau_k.$$
 (4.9.23)

Finally, proceeding to the limit as the number n of jumps becomes infinite, in such a manner that all jumps and intervals between successive jumps tend to zero, this sum has the limit

$$y(t) = f(0)a(t) + \int_0^t f'(\tau)a(t-\tau) d\tau.$$
 (4.9.24)

Because the total response of the system equals the weighted sum [the weights being a(t)] of the forcing from the initial moment up to the time t, we refer to (4.9.24) as the superposition integral, or Duhamel's integral.²⁶

We can also express (4.9.24) in several different forms. Integration by parts yields

$$y(t) = f(t)a(0) + \int_0^t f(\tau)a'(t-\tau) d\tau$$
 (4.9.25)

$$= \frac{d}{dt} \left[\int_0^t f(\tau) a(t-\tau) \ d\tau \right]. \tag{4.9.26}$$

Example 4.9.3

Suppose that a system has the step response of $a(t) = A[1 - e^{-t/T}]$, where A and T are positive constants. Let us find the response if we force this system by f(t) = kt, where k is a constant.

From the superposition integral (4.9.24),

$$y(t) = 0 + \int_0^t kA[1 - e^{-(t-\tau)/T}] d\tau$$
 (4.9.27)

$$= kA[t - T(1 - e^{-t/T})]. (4.9.28)$$

Problems

For the following nonhomogeneous differential equations, find the transfer function, impulse response, and step response. Assume that all of the necessary initial conditions are zero.

1.
$$y' + ky = f(t)$$
 2. $y'' - 2y' - 3y = f(t)$

Duhamel, J.-M.-C., 1833: Mémoire sur la méthode générale relative au mouvement de la chaleur dans les corps solides plongés dans des milieux dont la température varie avec le temps, *J. École Polytech.*, 22, 20–77.

3.
$$y'' + 4y' + 3y = f(t)$$
 4. $y'' - 2y' + 5y = f(t)$

5.
$$y'' - 3y' + 2y = f(t)$$
 6. $y'' + 4y' + 4y = f(t)$

7.
$$y'' - 9y = f(t)$$
 8. $y'' + y = f(t)$

9.
$$y'' - y' = f(t)$$

4.10 INVERSION BY CONTOUR INTEGRATION

In Sections 4.5 and 4.6 we showed how we may use partial fractions and convolution to find the inverse of the Laplace transform F(s). In many instances these methods fail simply because of the complexity of the transform to be inverted. In this section we shall show how we may invert transforms through the powerful method of contour integration. Of course, the student must be proficient in the use of complex variables.

Consider the piece-wise differentiable function f(x) which vanishes for x < 0. We can express the function $e^{-cx} f(x)$ by the complex Fourier representation of

$$f(x)e^{-cx} = \frac{1}{2\pi} \int_{-\infty}^{\infty} e^{i\omega x} \left[\int_{0}^{\infty} e^{-ct} f(t)e^{-i\omega t} dt \right] d\omega, \qquad (4.10.1)$$

for any value of the real constant c, where the integral

$$I = \int_0^\infty e^{-ct} |f(t)| \, dt \tag{4.10.2}$$

exists. By multiplying both sides of (4.10.1) by e^{cx} and bringing it inside the first integral,

$$f(x) = \frac{1}{2\pi} \int_{-\infty}^{\infty} e^{(c+\omega i)x} \left[\int_{0}^{\infty} f(t)e^{-(c+\omega i)t} dt \right] d\omega.$$
 (4.10.3)

With the substitution $z = c + \omega i$, where z is a new, complex variable of integration,

$$f(x) = \frac{1}{2\pi i} \int_{c-\infty i}^{c+\infty i} e^{zx} \left[\int_{0}^{\infty} f(t)e^{-zt} dt \right] dz.$$
 (4.10.4)

The quantity inside the square brackets is the Laplace transform F(z). Therefore, we can express f(t) in terms of its transform by the complex contour integral:

$$f(t) = \frac{1}{2\pi i} \int_{c-\infty i}^{c+\infty i} F(z)e^{tz}dz.$$
 (4.10.5)



Figure 4.10.1: An outstanding mathematician at Cambridge University at the turn of the twentieth century, Thomas John I'Anson Bromwich (1875–1929) came to Heaviside's operational calculus through his interest in divergent series. Beginning a correspondence with Heaviside, Bromwich was able to justify operational calculus through the use of contour integrals by 1915. After his premature death, individuals such as J. R. Carson and Sir H. Jeffreys brought Laplace transforms to the increasing attention of scientists and engineers. (Portrait courtesy of the Royal Society of London.)

This line integral, Bromwich's integral, 27 runs along the line x=c parallel to the imaginary axis and c units to the right of it, the so-called Bromwich contour. We select the value of c sufficiently large so that the integral (4.10.2) exists; subsequent analysis shows that this occurs when c is larger than the real part of any of the singularities of F(z).

²⁷ Bromwich, T. J. I'A., 1916: Normal coordinates in dynamical systems. *Proc. London Math. Soc.*, Ser. 2, 15, 401-448.

We must now evaluate the contour integral. Because of the power of the *residue* theorem in complex variables, the contour integral is usually transformed into a closed contour through the use of *Jordan's lemma*. See Section 3.4, Equations (3.4.12) and (3.4.13). The following examples will illustrate the proper use of (4.10.5).

• Example 4.10.1

Let us invert

$$F(s) = \frac{e^{-3s}}{s^2(s-1)}. (4.10.6)$$

From Bromwich's integral,

$$f(t) = \frac{1}{2\pi i} \int_{c-\infty i}^{c+\infty i} \frac{e^{(t-3)z}}{z^2(z-1)} dz$$
 (4.10.7)

$$=\frac{1}{2\pi i}\oint_{C}\frac{e^{(t-3)z}}{z^{2}(z-1)}\,dz-\frac{1}{2\pi i}\int_{C_{R}}\frac{e^{(t-3)z}}{z^{2}(z-1)}\,dz,\ \, (4.10.8)$$

where C_R is a semicircle of infinite radius in either the right or left half of the z-plane and C is the closed contour that includes C_R and Bromwich's contour. See Figure 4.10.2.

Our first task is to choose an appropriate contour so that the integral along C_R vanishes. By Jordan's lemma this requires a semicircle in the right half-plane if t-3<0 and a semicircle in the left half-plane if t-3>0. Consequently, by considering these two separate cases, we have forced the second integral in (4.10.8) to zero and the inversion simply equals the closed contour.

Consider the case t < 3 first. Because Bromwich's contour lies to the right of any singularities, there are no singularities within the closed contour and f(t) = 0.

Consider now the case t > 3. Within the closed contour in the left half-plane, there is a second-order pole at z = 0 and a simple pole at z = 1. Therefore,

$$f(t) = \operatorname{Res}\left[\frac{e^{(t-3)z}}{z^2(z-1)}; 0\right] + \operatorname{Res}\left[\frac{e^{(t-3)z}}{z^2(z-1)}; 1\right], \tag{4.10.9}$$

where

Res
$$\left[\frac{e^{(t-3)z}}{z^2(z-1)}; 0\right] = \lim_{z \to 0} \frac{d}{dz} \left[z^2 \frac{e^{(t-3)z}}{z^2(z-1)}\right]$$
 (4.10.10)

$$= \lim_{z \to 0} \left[\frac{(t-3)e^{(t-3)z}}{z-1} - \frac{e^{(t-3)z}}{(z-1)^2}\right]$$
 (4.10.11)

$$= 2 - t$$
 (4.10.12)

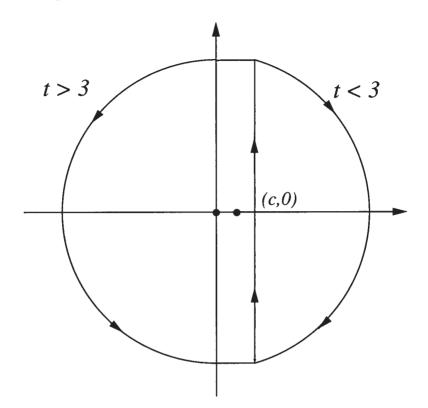


Figure 4.10.2: Contours used in the inversion of (4.10.6).

and

Res
$$\left[\frac{e^{(t-3)z}}{z^2(z-1)}; 1\right] = \lim_{z \to 1} (z-1) \frac{e^{(t-3)z}}{z^2(z-1)} = e^{t-3}.$$
 (4.10.13)

Taking our earlier results into account, the inverse equals

$$f(t) = [e^{t-3} - (t-3) - 1] H(t-3)$$
 (4.10.14)

which we would have obtained from the second shifting theorem and tables.

• Example 4.10.2

For our second example of the inversion of Laplace transforms by complex integration, let us find the inverse of

$$F(s) = \frac{1}{s \sinh(as)},\tag{4.10.15}$$

where a is real. From Bromwich's integral,

$$f(t) = \frac{1}{2\pi i} \int_{c-\infty i}^{c+\infty i} \frac{e^{tz}}{z \sinh(az)} dz.$$
 (4.10.16)

Here c is greater than the real part of any of the singularities in (4.10.15). Using the infinite product for the hyperbolic sine,²⁸

$$\frac{e^{tz}}{z \sinh(az)} = \frac{e^{tz}}{az^2[1 + a^2z^2/\pi^2][1 + a^2z^2/(4\pi^2)][1 + a^2z^2/(9\pi^2)]\cdots}$$
(4.10.17)

Thus, we have a second-order pole at z=0 and simple poles at $z_n=\pm n\pi i/a$, where n=1,2,3,...

We may convert the line integral (4.10.16), with the Bromwich contour lying parallel and slightly to the right of the imaginary axis, into a closed contour using Jordan's lemma through the addition of an infinite semicircle joining $i\infty$ to $-i\infty$ as shown in Figure 4.10.3. We now apply the residue theorem. For the second-order pole at z=0,

Res
$$\left[\frac{e^{tz}}{z \sinh(az)}; 0\right] = \frac{1}{1!} \lim_{z \to 0} \frac{d}{dz} \left[\frac{(z-0)^2 e^{tz}}{z \sinh(az)}\right]$$
 (4.10.18)

$$= \lim_{z \to 0} \frac{d}{dz} \left[\frac{z e^{tz}}{\sinh(az)}\right]$$
 (4.10.19)

$$= \lim_{z \to 0} \left[\frac{e^{tz}}{\sinh(az)} + \frac{z t e^{tz}}{\sinh(az)} - \frac{az \cosh(az) e^{tz}}{\sinh^2(az)}\right]$$
 (4.10.20)

$$=\frac{t}{a}\tag{4.10.21}$$

after using $\sinh(az) = az + O(z^3)$. For the simple poles $z_n = \pm n\pi i/a$,

$$\operatorname{Res}\left[\frac{e^{tz}}{z \sinh(az)}; z_n\right] = \lim_{z \to z_n} \frac{(z - z_n)e^{tz}}{z \sinh(az)}$$
(4.10.22)

$$= \lim_{z \to z_n} \frac{e^{tz}}{\sinh(az) + az \cosh(az)}$$
 (4.10.23)

$$= \frac{\exp(\pm n\pi i t/a)}{(-1)^n(\pm n\pi i)},\tag{4.10.24}$$

²⁸ Gradshteyn, I. S. and Ryzhik, I. M., 1965: *Table of Integrals, Series and Products*, Academic Press, New York. See Section 1.431, formula 2.

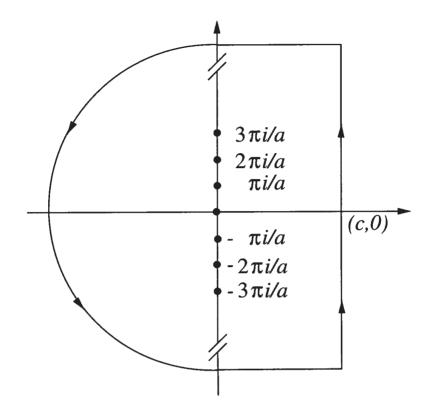


Figure 4.10.3: Contours used in the inversion of (4.10.15).

because $\cosh(\pm n\pi i) = \cos(n\pi) = (-1)^n$. Thus, summing up all of the residues gives

$$f(t) = \frac{t}{a} + \sum_{n=1}^{\infty} \frac{(-1)^n \exp(n\pi i t/a)}{n\pi i} - \sum_{n=1}^{\infty} \frac{(-1)^n \exp(-n\pi i t/a)}{n\pi i}$$

$$= \frac{t}{a} + \frac{2}{\pi} \sum_{n=1}^{\infty} \frac{(-1)^n}{n} \sin(n\pi t/a). \tag{4.10.26}$$

In addition to computing the inverse of Laplace transforms, Bromwich's integral places certain restrictions on F(s) in order that an inverse exists. If α denotes the minimum value that c may possess, the restrictions are threefold.²⁹ First, F(z) must be analytic in the half-plane $x \geq \alpha$, where z = x + iy. Second, in the same half-plane it must behave as z^{-k} , where k > 1. Finally, F(x) must be real when $x \geq \alpha$.

²⁹ For the proof, see Churchill, R. V., 1972: *Operational Mathematics*, McGraw-Hill, New York, Section 67.

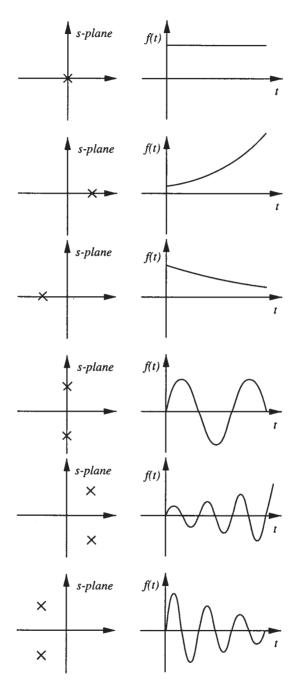


Figure 4.10.4: The correspondence between the location of the simple poles of the Laplace transform F(s) and the behavior of f(t).

• Example 4.10.3

Is the function $\sin(s)/(s^2+4)$ a proper Laplace transform? Although the function satisfies the first and third criteria listed in the previous paragraph on the half-plane x>2, the function becomes unbounded as $y\to\pm\infty$ for any fixed x>2. Thus, $\sin(s)/(s^2+4)$ cannot be a Laplace transform.

• Example 4.10.4

An additional benefit of understanding inversion by the residue method is the ability to qualitatively anticipate the inverse by knowing the location of the poles of F(s). This intuition is important because many engineering analyses discuss stability and performance entirely in terms of the properties of the system's Laplace transform. In Figure 4.10.4 we have graphed the location of the poles of F(s) and the corresponding f(t). The student should go through the mental exercise of connecting the two pictures.

Problems

Use Bromwich's integral to invert the following Laplace transform:

1.
$$F(s) = \frac{s+1}{(s+2)^2(s+3)}$$

2.
$$F(s) = \frac{1}{s^2(s+a)^2}$$

3.
$$F(s) = \frac{1}{s(s-2)^3}$$

4.
$$F(s) = \frac{1}{s(s+a)^2(s^2+b^2)}$$

5.
$$F(s) = \frac{e^{-s}}{s^2(s+2)}$$

6.
$$F(s) = \frac{1}{s(1 + e^{-as})}$$

7.
$$F(s) = \frac{1}{(s+b)\cosh(as)}$$

8.
$$F(s) = \frac{1}{s(1 - e^{-as})}$$

9. Consider a function f(t) which has the Laplace transform F(z) which is analytic in the half-plane $\text{Re}(z) > s_0$. Can we use this knowledge to find g(t) whose Laplace transform G(z) equals $F[\varphi(z)]$, where $\varphi(z)$ is also analytic for $\text{Re}(z) > s_0$? The answer to this question leads to the Schouten³⁰ – Van der Pol³¹ theorem.

³⁰ Schouten, J. P., 1935: A new theorem in operational calculus together with an application of it. *Physica*, 2, 75-80.

³¹ Van der Pol, B., 1934: A theorem on electrical networks with applications to filters. *Physica*, 1, 521-530.

Step 1: Show that the following relationships hold true:

$$G(z) = F[\varphi(z)] = \int_0^\infty f(\tau)e^{-\varphi(z)\tau} d\tau$$

and

$$g(t) = \frac{1}{2\pi i} \int_{c-\infty i}^{c+\infty i} F[\varphi(z)] e^{tz} dz.$$

Step 2: Using the results from Step 1, show that

$$g(t) = \int_0^\infty f(\tau) \left[\frac{1}{2\pi i} \int_{c-\infty i}^{c+\infty i} e^{-\varphi(z)\tau} e^{tz} \, dz \right] \, d\tau.$$

This is the Schouten-Van der Pol theorem.

Step 3: If $G(z) = F(\sqrt{z})$ show that

$$g(t) = \frac{1}{2\sqrt{\pi t^3}} \int_0^\infty \tau f(\tau) \exp\left(-\frac{\tau^2}{4t}\right) \, d\tau.$$

Hint: Do not evaluate the contour integral. Instead, ask yourself: What function of time has a Laplace transform that equals $e^{-\varphi(z)\tau}$, where τ is a parameter? Then use tables.

Chapter 5 The Z-Transform

Since the Second World War, the rise of digital technology has resulted in a corresponding demand for designing and understanding discrete-time (data sampled) systems. These systems are governed by difference equations in which members of the sequence y_n are coupled to each other.

One source of difference equations is the numerical evaluation of integrals on a digital computer. Because we can only have values at discrete time points $t_k = kT$ for $k = 0, 1, 2, \ldots$, the value of the integral $y(t) = \int_0^t f(\tau) d\tau$ is

$$y(kT) = \int_0^{kT} f(\tau) d\tau = \int_0^{(k-1)T} f(\tau) d\tau + \int_{(k-1)T}^{kT} f(\tau) d\tau \qquad (5.0.1)$$

$$= y[(k-1)T] + \int_{(k-1)T}^{kT} f(\tau) d\tau$$
 (5.0.2)

$$= y[(k-1)T] + Tf(kT), (5.0.3)$$

because $\int_{(k-1)T}^{kT} f(\tau) d\tau \approx T f(kT)$. Equation (5.0.3) is an example of a first-order difference equation because the numerical scheme couples the sequence value y(kT) directly to the previous sequence value y[(k-1)T]. If (5.0.3) had contained y[(k-2)T], then it would have been a second-order difference equation, and so forth.

Although we could use the conventional Laplace transform to solve these difference equations, the use of z-transforms can greatly facilitate the analysis, especially when we only desire responses at the sampling instants. Often the entire analysis can be done using only the transforms and the analyst does not actually find the sequence y(kT).

In this chapter we shall first define the z-transform and discuss its properties. Then we will show how to find its inverse. Finally we shall use them to solve difference equations.

5.1 THE RELATIONSHIP OF THE Z-TRANSFORM TO THE LAPLACE TRANSFORM

Let f(t) be a continuous function that an instrument samples every T units of time. We denote this data-sampled function by $f_S^*(t)$. See Figure 5.1.1. Taking ϵ , the duration of an individual sampling event, to be small, we may approximate the narrow-width pulse in Figure 5.1.1 by flat-topped pulses. Then $f_S^*(t)$ approximately equals

$$f_S^*(t) \approx \frac{1}{\epsilon} \sum_{n=0}^{\infty} f(nT) \left[H(t - nT + \epsilon/2) - H(t - nT - \epsilon/2) \right]$$
 (5.1.1)

if $\epsilon \ll T$.

Clearly the presence of ϵ is troublesome in (5.1.1); it adds one more parameter to our problem. For this reason we introduce the concept of the *ideal sampler*, where the sampling time becomes infinitesimally small so that

$$f_S(t) = \lim_{\epsilon \to 0} \sum_{n=0}^{\infty} f(nT) \left[\frac{H(t - nT + \epsilon/2) - H(t - nT - \epsilon/2)}{\epsilon} \right]$$
 (5.1.2)

$$=\sum_{n=0}^{\infty}f(nT)\delta(t-nT). \tag{5.1.3}$$

Let us now find the Laplace transform of this data-sampled function. We find from the linearity property of Laplace transforms that

$$F_S(s) = \mathcal{L}[f_S(t)] = \mathcal{L}\left[\sum_{n=0}^{\infty} f(nT)\delta(t - nT)\right]$$
 (5.1.4)

$$= \sum_{n=0}^{\infty} f(nT)\mathcal{L}[\delta(t-nT)]. \tag{5.1.5}$$

Because $\mathcal{L}[\delta(t-nT)] = e^{-nsT}$, (5.1.5) simplifies to

$$F_S(s) = \sum_{n=0}^{\infty} f(nT)e^{-nsT}.$$
 (5.1.6)

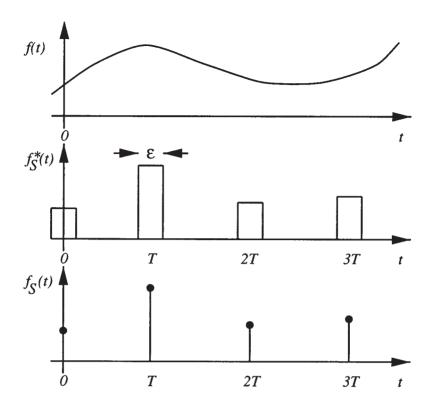


Figure 5.1.1: Schematic of how a continuous function f(t) is sampled by a narrow-width pulse sampler $f_S^*(t)$ and an ideal sampler $f_S(t)$.

If we now make the substitution that $z = e^{sT}$, then $F_S(s)$ becomes

$$F(z) = \mathcal{Z}(f_n) = \sum_{n=0}^{\infty} f_n z^{-n},$$
 (5.1.7)

where F(z) is the one-sided z-transform¹ of the sequence f(nT), which we shall denote from now on by f_n . Here $\mathcal Z$ denotes the operation of taking the z-transform while $\mathcal Z^{-1}$ represents the inverse z-transformation. We will consider methods for finding the inverse z-transform in Section 5.3.

¹ The standard reference is Jury, E. I., 1964: Theory and Application of the z-Transform Method, John Wiley & Sons, New York.

Just as the Laplace transform was defined by an integration in t, the z-transform is defined by a power series (Laurent series) in z. Consequently, every z-transform has a region of convergence which must be implicitly understood if not explicitly stated. Furthermore, just as the Laplace integral diverged for certain functions, there are sequences where the associated power series will diverge and its z-transform does not exist.

Consider now the following examples of how to find the z-transform.

• Example 5.1.1

Given the unit sequence $f_n = 1$, $n \ge 0$, let us find F(z). Substituting f_n into the definition of the z-transform leads to

$$F(z) = \sum_{n=0}^{\infty} z^{-n} = \frac{z}{z-1},$$
 (5.1.8)

because $\sum_{n=0}^{\infty} z^{-n}$ is a complex-valued geometric series with common ratio z^{-1} . This series converges if $|z^{-1}| < 1$ or |z| > 1, which gives the region of convergence of F(z).

• Example 5.1.2

Let us find the z-transform of the sequence

$$f_n = e^{-anT}, \qquad n \ge 0,$$
 (5.1.9)

for a real and a imaginary.

For a real, substitution of the sequence into the definition of the z-transform yields

$$F(z) = \sum_{n=0}^{\infty} e^{-anT} z^{-n} = \sum_{n=0}^{\infty} (e^{-aT} z^{-1})^n.$$
 (5.1.10)

If $u = e^{-aT}z^{-1}$, then (5.1.10) is a geometric series so that

$$F(z) = \sum_{n=0}^{\infty} u^n = \frac{1}{1-u}.$$
 (5.1.11)

Because $|u| = e^{-aT}|z^{-1}|$, the condition for convergence is that $|z| > e^{-aT}$. Thus,

$$F(z) = \frac{z}{z - e^{-aT}}, \qquad |z| > e^{-aT}.$$
 (5.1.12)

For imaginary a, the infinite series in (5.1.10) converges if |z| > 1, because $|u| = |z^{-1}|$ when a is imaginary. Thus,

$$F(z) = \frac{z}{z - e^{-aT}}, \qquad |z| > 1.$$
 (5.1.13)

Although the z-transforms in (5.1.12) and (5.1.13) are the same in these two cases, the corresponding regions of convergence are different. If a is a complex number, then

$$F(z) = \frac{z}{z - e^{-aT}}, \qquad |z| > |e^{-aT}|.$$
 (5.1.14)

• Example 5.1.3

Let us find the z-transform of the sinusoidal sequence

$$f_n = \cos(n\omega T), \qquad n \ge 0. \tag{5.1.15}$$

Substituting (5.1.15) into the definition of the z-transform results in

$$F(z) = \sum_{n=0}^{\infty} \cos(n\omega T) z^{-n}.$$
 (5.1.16)

From Euler's formula,

$$\cos(n\omega T) = \frac{1}{2}(e^{in\omega T} + e^{-in\omega T}), \qquad (5.1.17)$$

so that (5.1.16) becomes

$$F(z) = \frac{1}{2} \sum_{n=0}^{\infty} \left(e^{in\omega T} z^{-n} + e^{-in\omega T} z^{-n} \right)$$
 (5.1.18)

or

$$F(z) = \frac{1}{2} \left[\mathcal{Z}(e^{in\omega T}) + \mathcal{Z}(e^{-in\omega T}) \right]. \tag{5.1.19}$$

From (5.1.13),

$$\mathcal{Z}(e^{\pm in\omega T}) = \frac{z}{z - e^{\pm i\omega T}}, \qquad |z| > 1.$$
 (5.1.20)

Substituting (5.1.20) into (5.1.19) and simplifying yields

$$F(z) = \frac{z[z - \cos(\omega T)]}{z^2 - 2z\cos(\omega T) + 1}, \qquad |z| > 1.$$
 (5.1.21)

Table 5.1.1: Z-Transforms of Some Commonly Used Sequences.

$\mathbf{f_n}, \ \mathbf{n} \geq 0$	$\mathbf{F}(\mathbf{z})$	Region of convergence
1. $f_0 = k = \text{const.}$ $f_n = 0, n \ge 1$	k	z > 0
2. $f_m = k = \text{const.}$ $f_n = 0$, all other n's	kz^{-m}	z > 0
3. $k = constant$	kz/(z-1)	z > 1
4. kn	$kz/(z-1)^2$	z > 1
5. kn^2	$kz(z+1)/(z-1)^3$	z > 1
6. ke^{-anT} , a complex	$kz/\left(z-e^{-aT}\right)$	$ z > e^{-aT} $
7. kne^{-anT} , a complex	$\frac{kze^{-aT}}{(z-e^{-aT})^2}$	$ z > e^{-aT} $
8. $\sin(\omega_0 nT)$	$\frac{z\sin(\omega_0 T)}{z^2 - 2z\cos(\omega_0 T) + 1}$	z > 1
9. $\cos(\omega_0 nT)$	$\frac{z[z-\cos(\omega_0 T)]}{z^2-2z\cos(\omega_0 T)+1}$	z > 1
$10. e^{-anT}\sin(\omega_0 nT)$	$\frac{ze^{-aT}\sin(\omega_0 T)}{z^2 - 2ze^{-aT}\cos(\omega_0 T) + e^{-2aT}}$	$ z > e^{-aT}$
11. $e^{-anT}\cos(\omega_0 nT)$	$\frac{ze^{-aT}[ze^{aT}-\cos(\omega_0T)]}{z^2-2ze^{-aT}\cos(\omega_0T)+e^{-2aT}}$	$ z > e^{-aT}$
12. α^n , α constant	z/(z-lpha)	$ z > \alpha$
13. $n\alpha^n$	$\alpha z/(z-lpha)^2$	$ z > \alpha$
14. $n^2 \alpha^n$	$\alpha z(z+\alpha)/(z-\alpha)^3$	$ z > \alpha$
15. $\sinh(\omega_0 nT)$	$\frac{z\sinh(\omega_0 T)}{z^2 - 2z\cosh(\omega_0 T) + 1}$	$ z > \cosh(\omega_0 T)$
16. $\cosh(\omega_0 nT)$	$\frac{z[z-\cosh(\omega_0 T)]}{z^2-2z\cosh(\omega_0 T)+1}$	$ z > \sinh(\omega_0 T)$
$17. a^n/n!$	$e^{a/z}$	z > 0
$18. \qquad [\ln(a)]^n/n!$	$a^{1/z}$	z > 0

• Example 5.1.4

Let us find the z-transform for the sequence

$$f_n = \begin{cases} 1, & 0 \le n \le 5 \\ (\frac{1}{2})^n, & n \ge 6. \end{cases}$$
 (5.1.22)

From the definition of the z-transform,

$$\mathcal{Z}(f_n) = F(z) = \sum_{n=0}^{5} z^{-n} + \sum_{n=6}^{\infty} \left(\frac{1}{2z}\right)^n.$$
 (5.1.23)

Because

$$\sum_{n=0}^{N} q^n = \frac{1 - q^{N+1}}{1 - q},$$
 (5.1.24)

$$F(z) = \frac{1 - z^{-6}}{1 - z^{-1}} + \left(\frac{1}{2z}\right)^6 \sum_{m=0}^{\infty} \left(\frac{1}{2z}\right)^m$$
 (5.1.25)

$$=\frac{z^6-1}{z^6-z^5}+\left(\frac{1}{2z}\right)^6\frac{1}{1-\frac{1}{2z}}\tag{5.1.26}$$

$$=\frac{z^6-1}{z^6-z^5}+\frac{1}{(2z)^6-(2z)^5},$$
 (5.1.27)

if n = m + 6 and |z| > 1/2. We summarize some of the more commonly encountered sequences and their transforms in Table 5.1.1 along with their regions of convergence.

• Example 5.1.5

In many engineering studies, the analysis is done entirely using transforms without actually finding any inverses. Consequently, it is useful to compare and contrast how various transforms behave in very simple test problems.

Consider the simple time function $f(t) = ae^{-at}H(t)$, a > 0. Its Laplace and Fourier transform are identical, namely $a/(a+i\omega)$, if we set $s=i\omega$. In Figure 5.1.2 we have illustrated its behavior as a function of positive ω .

Let us now generate the sequence of observations that we would measure if we sampled f(t) every T units of time apart: $f_n = ae^{-anT}$. Taking the z-transform of this sequence, it equals $az/(z-e^{-aT})$. Recalling that $z=e^{sT}=e^{i\omega T}$, we can also plot this transform as a function of positive ω . For small ω , the transforms agree, but as ω becomes larger they diverge markedly. Why does this occur?

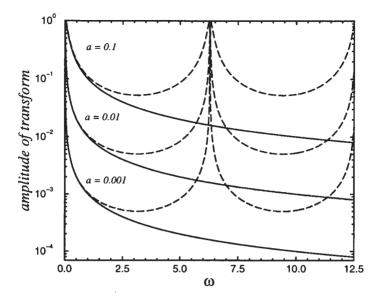


Figure 5.1.2: The amplitude of the Laplace or Fourier transform (solid line) for $ae^{-at}H(t)$ and the z-transform (dashed line) for $f_n = ae^{-anT}$ as a function of frequency ω for various positive a's and T = 1.

Recall that the z-transform is computed from a sequence comprised of samples from a continuous signal. One very important flaw in sampled data is the possible misrepresentation of high-frequency effects as lower-frequency phenomena. It is this aliasing or folding effect that we are observing here. Consequently, the z-transform of a sampled record can differ markedly from the corresponding Laplace or Fourier transforms of the continuous record at frequencies above one half of the sampling frequency. This also suggests that care should be exercised in interpolating between sampling instants. Indeed, in those applications where the output between sampling instants is very important, such as in a hybrid mixture of digital and analog systems, we must apply the so-called "modified z-transform".

Problems

From the fundamental definition of the z-transform, find the transform of the following sequences, where $n \ge 0$:

$$1. f_n = \left(\frac{1}{2}\right)^n \qquad \qquad 2. f_n = e^{in\theta}$$

3.
$$f_n = \begin{cases} 1, & 0 \le n \le 5 \\ 0, & n > 5 \end{cases}$$
 4. $f_n = \begin{cases} \left(\frac{1}{2}\right)^n, & n = 0, 1, \dots, 10 \\ \left(\frac{1}{4}\right)^n, & n \ge 11 \end{cases}$

5.
$$f_n = \begin{cases} 0, & n = 0 \\ -1, & n = 1 \\ a^n, & n \ge 2 \end{cases}$$

5.2 SOME USEFUL PROPERTIES

In principle we could construct any desired transform from the definition of the z-transform. However, there are several general theorems that are much more effective in finding new transforms.

Linearity

From the definition of the z-transform, it immediately follows that

if
$$h_n = c_1 f_n + c_2 g_n$$
, then $H(z) = c_1 F(z) + c_2 G(z)$, (5.2.1)

where $F(z)=\mathcal{Z}(f_n),\ G(z)=\mathcal{Z}(g_n),\ H(z)=\mathcal{Z}(h_n),\ \text{and}\ c_1,\ c_2$ are arbitrary constants.

Multiplication by an exponential sequence

If
$$g_n = e^{-anT} f_n, n \ge 0$$
, then $G(z) = F(ze^{aT})$. (5.2.2)

This follows from

$$G(z) = \mathcal{Z}(g_n) = \sum_{n=0}^{\infty} g_n z^{-n} = \sum_{n=0}^{\infty} e^{-anT} f_n z^{-n}$$
 (5.2.3)

$$=\sum_{n=0}^{\infty}f_n(ze^{aT})^{-n}=F(ze^{aT}).$$
 (5.2.4)

This is the z-transform analog to the first shifting theorem in Laplace transforms.

	n	f_n	f_{n-2}	f_{n+2}	
	0	1	0	4	
	1	2	0	8	
	2	4	1	16	
	3	8	2	64	
	4	16	4	128	
	:	:	:	:	

Table 5.2.1: Examples of Shifting Involving Sequences.

Shifting

The effect of shifting depends upon whether it is to the right or to the left, as Table 5.2.1 illustrates. For the sequence f_{n-2} , no values from the sequence f_n are lost; thus, we anticipate that the z-transform of f_{n-2} only involves F(z). However, in forming the sequence f_{n+2} , the first two values of f_n are lost, and we anticipate that the z-transform of f_{n+2} cannot be expressed solely in terms of F(z) but must include those two lost pieces of information.

Let us now confirm these conjectures by finding the z-transform of f_{n+1} which is a sequence that has been shifted one step to the left. From the definition of the z-transform, it follows that

$$\mathcal{Z}(f_{n+1}) = \sum_{n=0}^{\infty} f_{n+1} z^{-n} = z \sum_{n=0}^{\infty} f_{n+1} z^{-(n+1)}$$
 (5.2.5)

$$=z\sum_{k=1}^{\infty}f_kz^{-k}-zf_0+zf_0, \qquad (5.2.6)$$

where we have added zero in (5.2.6). This algebraic trick allows us to collapse the first two terms on the right side of (5.2.6) to

$$\mathcal{Z}(f_{n+1}) = zF(z) - zf_0. \tag{5.2.7}$$

In a similar manner, repeated applications of (5.2.7) yield

$$\mathcal{Z}(f_{n+m}) = z^m F(z) - z^m f_0 - z^{m-1} f_1 - \dots - z f_{m-1}, \qquad (5.2.8)$$

where m > 0. This shifting operation transforms f_{n+m} into an algebraic expression involving m. Furthermore, we have introduced initial

sequence values, just as we introduced initial conditions when we took the Laplace transform of the *n*th derivative of f(t). We will make frequent use of this property in solving difference equations in Section 5.4.

Consider now shifting to the right by the positive integer k,

$$g_n = f_{n-k} H_{n-k}, \quad n \ge 0,$$
 (5.2.9)

where $H_{n-k} = 0$ for n < k and 1 for $n \ge k$. Then the z-transform of (5.2.9) is

$$G(z) = z^{-k} F(z),$$
 (5.2.10)

where $G(z) = \mathcal{Z}(g_n)$ and $F(z) = \mathcal{Z}(f_n)$. This follows from

$$G(z) = \sum_{n=0}^{\infty} g_n z^{-n} = \sum_{n=0}^{\infty} f_{n-k} H_{n-k} z^{-n}$$
 (5.2.11)

$$= z^{-k} \sum_{n=k}^{\infty} f_{n-k} z^{-(n-k)} = z^{-k} \sum_{m=0}^{\infty} f_m z^{-m}$$
 (5.2.12)

$$= z^{-k} F(z). (5.2.13)$$

This result is the z-transform analog to the second shifting theorem in Laplace transforms.

Initial-value theorem

The initial value of the sequence f_n , f_0 , can be computed from F(z) using the initial-value theorem:

$$f_0 = \lim_{z \to \infty} F(z).$$
 (5.2.14)

From the definition of the z-transform,

$$F(z) = \sum_{n=0}^{\infty} f_n z^{-n} = f_0 + f_1 z^{-1} + f_2 z^{-2} + \dots$$
 (5.2.15)

In the limit of $z \to \infty$, we obtain the desired result.

Final-value theorem

The value of f_n , as $n \to \infty$, is given by the final-value theorem:

$$f_{\infty} = \lim_{z \to 1} (z - 1)F(z),$$
 (5.2.16)

where F(z) is the z-transform of f_n .

We begin by noting that

$$\mathcal{Z}(f_{n+1} - f_n) = \lim_{n \to \infty} \sum_{k=0}^{n} (f_{k+1} - f_k) z^{-k}.$$
 (5.2.17)

Using the shifting theorem on the left side of (5.2.17),

$$zF(z) - zf_0 - F(z) = \lim_{n \to \infty} \sum_{k=0}^{n} (f_{k+1} - f_k)z^{-k}.$$
 (5.2.18)

Applying the limit as z approaches 1 to both sides of (5.2.18):

$$\lim_{z \to 1} (z - 1)F(z) - f_0 = \lim_{n \to \infty} \sum_{k=0}^{n} (f_{k+1} - f_k)$$

$$= \lim_{n \to \infty} \left[(f_1 - f_0) + (f_2 - f_1) + \dots + (f_n - f_{n-1}) + (f_{n+1} - f_n) + \dots \right]$$

$$= \lim_{n \to \infty} (-f_0 + f_{n+1})$$
(5.2.20)

$$= \lim_{n \to \infty} (-f_0 + f_{n+1}) \tag{5.2.21}$$

$$= -f_0 + f_{\infty}. \tag{5.2.22}$$

Consequently,

$$f_{\infty} = \lim_{z \to 1} (z - 1)F(z).$$
 (5.2.23)

Note that this limit has meaning only if f_{∞} exists. This occurs if F(z)has no second-order or higher poles on the unit circle and no poles outside the unit circle.

Multiplication by n

Given

$$g_n = nf_n, \qquad n \ge 0, \tag{5.2.24}$$

this theorem states that

$$G(z) = -z\frac{dF(z)}{dz},$$
 (5.2.25)

where $G(z) = \mathcal{Z}(g_n)$ and $F(z) = \mathcal{Z}(f_n)$.

This follows from

$$G(z) = \sum_{n=0}^{\infty} g_n z^{-n} = \sum_{n=0}^{\infty} n f_n z^{-n} = z \sum_{n=0}^{\infty} n f_n z^{-n-1} = -z \frac{dF(z)}{dz}.$$
(5.2.26)

Periodic sequence theorem

Consider the N-periodic sequence:

$$f_n = \{\underbrace{f_0 f_1 f_2 \dots f_{N-1}}_{\text{first period}} f_0 f_1 \dots \}$$
 (5.2.27)

and the related sequence:

$$x_n = \begin{cases} f_n, & 0 \le n \le N - 1 \\ 0, & n \ge N. \end{cases}$$
 (5.2.28)

This theorem allows us to find the z-transform of f_n if we can find the z-transform of x_n via the relationship

$$F(z) = \frac{X(z)}{1 - z^{-N}}, \qquad |z^{N}| > 1, \tag{5.2.29}$$

where $X(z) = \mathcal{Z}(x_n)$.

This follows from

$$F(z) = \sum_{n=0}^{\infty} f_n z^{-n}$$

$$= \sum_{n=0}^{N-1} x_n z^{-n} + \sum_{n=N}^{2N-1} x_{n-N} z^{-n} + \sum_{n=2N}^{3N-1} x_{n-2N} z^{-n} + \dots$$
(5.2.31)

Application of the shifting theorem in (5.2.31) leads to

$$F(z) = X(z) + z^{-N}X(z) + z^{-2N}X(z) + \dots$$

$$= X(z) \left[1 + z^{-N} + z^{-2N} + \dots \right].$$
(5.2.32)
(5.2.33)

Equation (5.2.33) contains an infinite geometric series with common ratio z^{-N} , which converges if $|z^{-N}| < 1$. Thus,

$$F(z) = \frac{X(z)}{1 - z^{-N}}, \qquad |z^{N}| > 1.$$
 (5.2.34)

Convolution

Given the sequences f_n and g_n , the convolution product of these two sequences is

$$w_n = f_n * g_n = \sum_{k=0}^n f_k g_{n-k} = \sum_{k=0}^n f_{n-k} g_k.$$
 (5.2.35)

Given F(z) and G(z), we then have that W(z) = F(z)G(z).

This follows from

$$W(z) = \sum_{n=0}^{\infty} \left[\sum_{k=0}^{n} f_k g_{n-k} \right] z^{-n} = \sum_{n=0}^{\infty} \sum_{k=0}^{\infty} f_k g_{n-k} z^{-n}, \qquad (5.2.36)$$

because $g_{n-k} = 0$ for k > n. Reversing the order of summation and letting m = n - k,

$$W(z) = \sum_{k=0}^{\infty} \sum_{m=-k}^{\infty} f_k g_m z^{-(m+k)}$$
 (5.2.37)

$$= \left[\sum_{k=0}^{\infty} f_k z^{-k}\right] \left[\sum_{m=0}^{\infty} g_m z^{-m}\right] = F(z)G(z).$$
 (5.2.38)

Consider now the following examples of the properties discussed in this section.

• Example 5.2.1

From

$$\mathcal{Z}(a^n) = \frac{1}{1 - az^{-1}} \tag{5.2.39}$$

for $n \ge 0$ and |z| < a, we have that

$$\mathcal{Z}\left(e^{inx}\right) = \frac{1}{1 - e^{ix}z^{-1}} \tag{5.2.40}$$

and

$$\mathcal{Z}\left(e^{-inx}\right) = \frac{1}{1 - e^{-ix}z^{-1}},\tag{5.2.41}$$

if $n \ge 0$ and |z| < 1. Therefore, the sequence $f_n = \cos(nx)$ has the z-transform

$$F(z) = \mathcal{Z}[\cos(nx)] = \frac{1}{2}\mathcal{Z}\left(e^{inx}\right) + \frac{1}{2}\mathcal{Z}\left(e^{-inx}\right)$$
 (5.2.42)

$$=\frac{1}{2}\frac{1}{1-e^{ix}z^{-1}}+\frac{1}{2}\frac{1}{1-e^{-ix}z^{-1}}=\frac{1-\cos(x)z^{-1}}{1-2\cos(x)z^{-1}+z^{-2}}.(5.2.43)$$

• Example 5.2.2

Using the z-transform,

$$\mathcal{Z}(a^n) = \frac{1}{1 - az^{-1}}, \qquad n \ge 0, \tag{5.2.44}$$

we find that

$$\mathcal{Z}(na^n) = -z\frac{d}{dz}\left[(1 - az^{-1})^{-1} \right]$$
 (5.2.45)

$$= (-z)(-1)\left(1 - az^{-1}\right)^{-2}(-a)(-1)z^{-2}$$
 (5.2.46)

$$=\frac{az^{-1}}{(1-az^{-1})^2}=\frac{az}{(z-a)^2}. (5.2.47)$$

Example 5.2.3

Consider $F(z)=2az^{-1}/(1-az^{-1})^3$, where |a|<|z| and |a|<1. Here we have that

$$f_0 = \lim_{z \to \infty} F(z) = \lim_{z \to \infty} \frac{2az^{-1}}{(1 - az^{-1})^3} = 0$$
 (5.2.48)

from the initial-value theorem. This agrees with the inverse of X(z):

$$F(z) = \mathcal{Z}[n(n+1)a^n], \qquad n \ge 0.$$
 (5.2.49)

Example 5.2.4

Given the z-transform F(z) = (1-a)z/[(z-1)(z-a)], where |z| > 1 > a > 0, then from the final-value theorem we have that

$$\lim_{n \to \infty} f_n = \lim_{z \to 1} (z - 1) F(z) = \lim_{z \to 1} \frac{1 - a}{1 - az^{-1}} = 1.$$
 (5.2.50)

This is consistent with the inverse transform $f_n = 1 - a^n$ with $n \ge 0$.

Example 5.2.5

Using the sequences $f_n = 1$ and $g_n = a^n$, where a is real, verify the convolution theorem.

We first compute the convolution of f_n with g_n , namely

$$w_n = f_n * g_n = \sum_{k=0}^n a^k = \frac{1}{1-a} - \frac{a^{n+1}}{1-a}.$$
 (5.2.51)

Taking the z-transform of w_n ,

$$W(z) = \frac{z}{(1-a)(z-1)} - \frac{az}{(1-a)(z-a)} = \frac{z^2}{(z-1)(z-a)} = F(z)G(z)$$
(5.2.52)

and convolution theorem holds true for this special case.

Problems

Use the properties and Table 5.1.1 to find the z-transform of the following sequences:

$$1. f_n = nTe^{-anT}$$

$$2. f_n = \begin{cases} 0, & n = 0 \\ na^{n-1}, & n \ge 1 \end{cases}$$

3.
$$f_n = \begin{cases} 0, & n = 0 \\ n^2 a^{n-1}, & n \ge 1 \end{cases}$$
 4. $f_n = a^n \cos(n)$

1.
$$f_n = a \cos(n)$$

[Use $\cos(n) = \frac{1}{2}(e^{in} + e^{-in})$]

5.
$$f_n = \cos(n-2)H_{n-2}$$

6.
$$f_n = 3 + e^{-2nT}$$

7.
$$f_n = \sin(n\omega_0 T + \theta)$$

$$8. \ f_n = \begin{cases} 0, & n = 0 \\ 1, & n = 1 \\ 2, & n = 2 \\ 1, & n = 3, \end{cases} \qquad f_{n+4} = f_n$$

9.
$$f_n = (-1)^n$$

(Hint: It's periodic.)

- 10. Using the property stated in (5.2.24)-(5.2.25) twice, find the z-transform of $n^2 = n[n(1)^n]$.
- 11. Verify the convolution theorem using the sequences $f_n = g_n = 1$.

- 12. Verify the convolution theorem using the sequences $f_n = 1$ and $g_n = n$.
- 13. Verify the convolution theorem using the sequences $f_n = g_n = 1/(n!)$. [Hint: Use the binomial theorem with x = 1 to evaluate the summation.]
- 14. If a is a real, show that $\mathcal{Z}(a^n f_n) = F(z/a)$, where $\mathcal{Z}(f_n) = F(z)$.

5.3 INVERSE Z-TRANSFORMS

In the previous two sections we have dealt with finding the z-transform. In this section we find f_n by inverting the z-transform F(z). There are four methods for finding the inverse: (1) power series, (2) recursion, (3) partial fractions, and (4) the residue method. We will discuss each technique individually. The first three apply only to those F(z)'s that are rational functions while the residue method is more general.

Power series

By means of the long-division process, we can always rewrite F(z) as the Laurent expansion:

$$F(z) = a_0 + a_1 z^{-1} + a_2 z^{-2} + \dots {(5.3.1)}$$

From the definition of the z-transform

$$F(z) = \sum_{n=0}^{\infty} f_n z^{-n} = f_0 + f_1 z^{-1} + f_2 z^{-2} + \dots,$$
 (5.3.2)

the desired sequence f_n is given by a_n .

• Example 5.3.1

Let

$$F(z) = \frac{z+1}{2z-2} = \frac{N(z)}{D(z)}. (5.3.3)$$

Using long division, N(z) is divided by D(z) and we obtain

$$F(z) = \frac{1}{2} + z^{-1} + z^{-2} + z^{-3} + z^{-4} + \dots$$
 (5.3.4)

Therefore,

$$a_0 = \frac{1}{2}, \ a_1 = 1, \ a_2 = 1, \ a_3 = 1, \ a_4 = 1, \ \text{etc.}$$
 (5.3.5)

which suggests that $f_0 = \frac{1}{2}$ and $f_n = 1$ for $n \ge 1$ is the inverse of F(z).

• Example 5.3.2

Let us find the inverse of the z-transform:

$$F(z) = \frac{2z^2 - 1.5z}{z^2 - 1.5z + 0.5}. (5.3.6)$$

By the long-division process, we have that

$$z^{2} - 1.5z + 0.5 \overline{\smash) 2z^{2} - 1.5z}$$

$$\underline{2z^{2} - 3z + 1}$$

$$\underline{2z^{2} - 3z + 1}$$

$$\underline{1.5z - 1}$$

$$\underline{1.5z - 2.25 + 0.75z^{-1}}$$

$$\underline{1.25 - 0.75z^{-1}}$$

$$\underline{1.25z^{-1} + \cdots}$$

Thus, $f_0 = 2$, $f_1 = 1.5$, $f_2 = 1.25$, $f_3 = 1.125$, and so forth, or $f_n = 1 + (\frac{1}{2})^n$. In general, this technique only produces numerical values for some of the elements of the sequence. Note also that our long division must always yield the power series (5.3.1) in order for this method to be of any use.

Recursive method

An alternative to long division was suggested² several years ago. It obtains the inverse recursively.

We begin by assuming that the z-transform is of the form

$$F(z) = \frac{a_0 z^m + a_1 z^{m-1} + a_2 z^{m-2} + \dots + a_{m-1} z + a_m}{b_0 z^m + b_1 z^{m-1} + b_2 z^{m-2} + \dots + b_{m-1} z + b_m},$$
 (5.3.7)

where some of the coefficients a_i and b_i may be zero and $b_0 \neq 0$. Applying the final-value theorem,

$$f_0 = \lim_{z \to \infty} F(z) = a_0/b_0.$$
 (5.3.8)

² Jury, E. I., 1964: Theory and Application of the z-Transform Method, John Wiley & Sons, New York, p. 41; Pierre, D. A., 1963: A tabular algorithm for z-transform inversion. Control Eng., 10(9), 110-111. The present derivation is by Jenkins, L. B., 1967: A useful recursive form for obtaining inverse z-transforms. Proc. IEEE, 55, 574-575. ©IEEE.

Next, we apply the final-value theorem to $z[F(z) - f_0]$ and find that

$$f_{1} = \lim_{z \to \infty} z[F(z) - f_{0}]$$

$$= \lim_{z \to \infty} z \frac{(a_{0} - b_{0}f_{0})z^{m} + (a_{1} - b_{1}f_{0})z^{m-1} + \dots + (a_{m} - b_{m}f_{0})}{b_{0}z^{m} + b_{1}z^{m-1} + b_{2}z^{m-2} + \dots + b_{m-1}z + b_{m}}$$

$$= (a_{1} - b_{1}f_{0})/b_{0}.$$

$$(5.3.10)$$

Note that the coefficient $a_0 - b_0 f_0 = 0$ from (5.3.8). Similarly,

$$f_{2} = \lim_{z \to \infty} z[zF(z) - zf_{0} - f_{1}]$$

$$= \lim_{z \to \infty} z \frac{a_{0} - b_{0}f_{0}z^{m+1} + (a_{1} - b_{1}f_{0} - b_{0}f_{1})z^{m} + (a_{2} - b_{2}f_{0} - b_{1}f_{1})z^{m-1} + \cdots - b_{m}f_{1}}{b_{0}z^{m} + b_{1}z^{m-1} + b_{2}z^{m-2} + \cdots + b_{m-1}z + b_{m}}$$

$$= (a_{2} - b_{2}f_{0} - b_{1}f_{1})/b_{0}$$

$$(5.3.14)$$

because $a_0 - b_0 f_0 = a_1 - b_1 f_0 - f_1 b_0 = 0$. Continuing this process, we finally have that

$$f_n = (a_n - b_n f_0 - b_{n-1} f_1 - \dots - b_1 f_{n-1}) / b_0,$$
 (5.3.15)

where $a_n = b_n \equiv 0$ for n > m.

• Example 5.3.3

Let us redo Example 5.3.2 using the recursive method. Comparing (5.3.7) to (5.3.6), $a_0 = 2$, $a_1 = -1.5$, $a_2 = 0$, $b_0 = 1$, $b_1 = -1.5$, $b_2 = 0.5$ and $a_n = b_n = 0$ if $n \ge 3$. From (5.3.15),

$$f_0 = a_0/b_0 = 2/1 = 2,$$
 (5.3.16)

$$f_1 = (a_1 - b_1 f_0)/b_0 = [-1.5 - (-1.5)(2)]/1 = 1.5,$$
 (5.3.17)

$$f_2 = (a_2 - b_2 f_0 - b_1 f_1)/b_0$$

$$= [0 - (0.5)(2) - (-1.5)(1.5)]/1 = 1.25$$
(5.3.18)

and

$$f_3 = (a_3 - b_3 f_0 - b_2 f_1 - b_1 f_2)/b_0$$

$$= [0 - (0)(2) - (0.5)(1.5) - (-1.5)(1.25)]/1 = 1.125.$$
 (5.3.21)

Partial fraction expansion

One of the popular methods for inverting Laplace transforms is partial fractions. A similar, but slightly different scheme works here.

• Example 5.3.4

Given $F(z) = z/(z^2 - 1)$, let us find f_n . The first step is to obtain the partial fraction expansion of F(z)/z. Why we want F(z)/z rather than F(z) will be made clear in a moment. Thus,

$$\frac{F(z)}{z} = \frac{1}{(z-1)(z+1)} = \frac{A}{z-1} + \frac{B}{z+1},$$
 (5.3.22)

where

$$A = (z - 1) \left. \frac{F(z)}{z} \right|_{z=1} = \frac{1}{2}$$
 (5.3.23)

and

$$B = (z+1) \left. \frac{F(z)}{z} \right|_{z=-1} = -\frac{1}{2}.$$
 (5.3.24)

Multiplying (5.3.22) by z,

$$F(z) = \frac{1}{2} \left(\frac{z}{z-1} - \frac{z}{z+1} \right). \tag{5.3.25}$$

Next, we find the inverse z-transform of each of the terms z/(z-1) and z/(z+1) in Table 5.1.1. This yields

$$\mathcal{Z}^{-1}\left(\frac{z}{z-1}\right) = 1$$
 and $\mathcal{Z}^{-1}\left(\frac{z}{z+1}\right) = (-1)^n$. (5.3.26)

Thus, the inverse is

$$f_n = \frac{1}{2} [1 - (-1)^n], \ n \ge 0.$$
 (5.3.27)

From this example it is clear that there are two steps involved: (1) obtain the partial fraction expansion of F(z)/z, and (2) finding the inverse z-transform by referring to Table 5.1.1.

• Example 5.3.5

Given $F(z) = 2z^2/[(z+2)(z+1)^2]$, let us find f_n . We begin by expanding F(z)/z as

$$\frac{F(z)}{z} = \frac{2z}{(z+2)(z+1)^2} = \frac{A}{z+2} + \frac{B}{z+1} + \frac{C}{(z+1)^2},$$
 (5.3.28)

where

$$A = (z+2) \left. \frac{F(z)}{z} \right|_{z=-2} = -4, \tag{5.3.29}$$

$$B = \frac{d}{dz} \left[(z+1)^2 \frac{F(z)}{z} \right]_{z=-1} = 4$$
 (5.3.30)

and

$$C = (z+1)^2 \left. \frac{F(z)}{z} \right|_{z=-1} = -2 \tag{5.3.31}$$

so that

$$F(z) = \frac{4z}{z+1} - \frac{4z}{z+2} - \frac{2z}{(z+1)^2}$$
 (5.3.32)

or

$$f_n = \mathcal{Z}^{-1} \left[\frac{4z}{z+1} \right] - \mathcal{Z}^{-1} \left[\frac{4z}{z+2} \right] - \mathcal{Z}^{-1} \left[\frac{2z}{(z+1)^2} \right].$$
 (5.3.33)

From Table 5.1.1,

$$\mathcal{Z}^{-1}\left(\frac{z}{z+1}\right) = (-1)^n,\tag{5.3.34}$$

$$\mathcal{Z}^{-1}\left(\frac{z}{z+2}\right) = (-2)^n \tag{5.3.35}$$

and

$$\mathcal{Z}^{-1}\left[\frac{z}{(z+1)^2}\right] = -\mathcal{Z}^{-1}\left[\frac{-z}{(z+1)^2}\right] = -n(-1)^n = n(-1)^{n+1}.$$
(5.3.36)

Applying (5.3.34)–(5.3.36) to (5.3.33),

$$f_n = 4(-1)^n - 4(-2)^n + 2n(-1)^n, \ n \ge 0.$$
 (5.3.37)

• Example 5.3.6

Given $F(z) = (z^2 + z)/(z - 2)^2$, let us determine f_n . Because

$$\frac{F(z)}{z} = \frac{z+1}{(z-2)^2} = \frac{1}{z-2} + \frac{3}{(z-2)^2},$$
 (5.3.38)

$$f_n = \mathcal{Z}^{-1} \left[\frac{z}{z-2} \right] + \mathcal{Z}^{-1} \left[\frac{3z}{(z-2)^2} \right].$$
 (5.3.39)

Referring to Table 5.1.1,

$$\mathcal{Z}^{-1}\left(\frac{z}{z-2}\right) = 2^n \text{ and } \mathcal{Z}^{-1}\left[\frac{3z}{(z-2)^2}\right] = \frac{3}{2}n2^n.$$
 (5.3.40)

Substituting (5.3.40) into (5.3.39) yields

$$f_n = \left(\frac{3}{2}n + 1\right)2^n, \ n \ge 0.$$
 (5.3.41)

Residue method

The power series, recursive, and partial fraction expansion methods are rather limited. We will now prove that f_n may be computed from the following *inverse integral formula*:

$$f_n = \frac{1}{2\pi i} \oint_C z^{n-1} F(z) dz, \quad n \ge 0,$$
 (5.3.42)

where C is any simple curve, taken in the positive sense, that encloses all of the singularities of F(z). It is readily shown that the power series and partial fraction methods are *special cases* of the residue method.

Proof: Starting with the definition of the z-transform

$$F(z) = \sum_{n=0}^{\infty} f_n z^{-n}, \qquad |z| > R_1, \tag{5.3.43}$$

we multiply (5.3.43) by z^{n-1} and integrating both sides around any contour C which includes all of the singularities,

$$\frac{1}{2\pi i} \oint_C z^{n-1} F(z) dz = \sum_{m=0}^{\infty} f_m \frac{1}{2\pi i} \oint_C z^{n-m} \frac{dz}{z}.$$
 (5.3.44)

Let C be a circle of radius R, where $R > R_1$. Then, changing variables to $z = R e^{i\theta}$ and $dz = iz d\theta$,

$$\frac{1}{2\pi i} \oint_C z^{n-m} \frac{dz}{z} = \frac{R^{n-m}}{2\pi} \int_0^{2\pi} e^{i(n-m)\theta} d\theta = \begin{cases} 1, & m = n \\ 0, & \text{otherwise.} \end{cases}$$
(5.3.45)

Substituting (5.3.45) into (5.3.44) yields the desired result that

$$\frac{1}{2\pi i} \oint_C z^{n-1} F(z) \, dz = f_n. \tag{5.3.46}$$

We can easily evaluate the inversion integral (5.3.42) using Cauchy's residue theorem.

• Example 5.3.7

Let us find the inverse z-transform of

$$F(z) = \frac{1}{(z-1)(z-2)}. (5.3.47)$$

From the inversion integral,

$$f_n = \frac{1}{2\pi i} \oint_C \frac{z^{n-1}}{(z-1)(z-2)} dz.$$
 (5.3.48)

Clearly the integral has simple poles at z = 1 and z = 2. However, when n = 0 we also have a simple pole at z = 0. Thus the cases n = 0 and n > 0 must be considered separately.

Case 1: n = 0. The residue theorem yields

$$f_0 = \text{Res}\left[\frac{1}{z(z-1)(z-2)}; 0\right] + \text{Res}\left[\frac{1}{z(z-1)(z-2)}; 1\right] + \text{Res}\left[\frac{1}{z(z-1)(z-2)}; 2\right].$$
 (5.3.49)

Evaluating these residues,

Res
$$\left[\frac{1}{z(z-1)(z-2)}; 0\right] = \frac{1}{(z-1)(z-2)}\Big|_{z=0} = \frac{1}{2},$$
 (5.3.50)

Res
$$\left[\frac{1}{z(z-1)(z-2)}; 1 \right] = \frac{1}{z(z-2)} \Big|_{z=1} = -1$$
 (5.3.51)

and

Res
$$\left[\frac{1}{z(z-1)(z-2)}; 2\right] = \frac{1}{z(z-1)}\Big|_{z=2} = \frac{1}{2}.$$
 (5.3.52)

Substituting (5.3.50)-(5.3.52) into (5.3.49) yields $f_0 = 0$.

Case 2: n > 0. Here we only have contributions from z = 1 and z = 2.

$$f_n = \text{Res}\left[\frac{z^{n-1}}{(z-1)(z-2)}; 1\right] + \text{Res}\left[\frac{z^{n-1}}{(z-1)(z-2)}; 2\right], n > 0,$$
(5.3.53)

where

Res
$$\left[\frac{z^{n-1}}{(z-1)(z-2)}; 1 \right] = \frac{z^{n-1}}{z-2} \bigg|_{z=1} = -1$$
 (5.3.54)

and

Res
$$\left[\frac{z^{n-1}}{(z-1)(z-2)}; 2\right] = \frac{z^{n-1}}{z-1}\Big|_{z=2} = 2^{n-1}, \ n > 0.$$
 (5.3.55)

Thus,

$$f_n = 2^{n-1} - 1, \quad n > 0.$$
 (5.3.56)

Combining our results,

$$f_n = \begin{cases} 0, & n = 0\\ \frac{1}{2} (2^n - 2), & n > 0. \end{cases}$$
 (5.3.57)

• Example 5.3.8

Let us use the inversion integral to find the inverse of

$$F(z) = \frac{z^2 + 2z}{(z-1)^2}. (5.3.58)$$

The inversion theorem gives

$$f_n = \frac{1}{2\pi i} \oint_C \frac{z^{n+1} + 2z^n}{(z-1)^2} dz = \text{Res}\left[\frac{z^{n+1} + 2z^n}{(z-1)^2}; 1\right], \qquad (5.3.59)$$

where the pole at z=1 is second order. Consequently, the corresponding residue is

$$\operatorname{Res}\left[\frac{z^{n+1} + 2z^n}{(z-1)^2}; 1\right] = \frac{d}{dz} \left(z^{n+1} + 2z^n\right) \Big|_{z=1} = 3n + 1.$$
 (5.3.60)

Thus, the inverse z-transform of (5.3.58) is

$$f_n = 3n + 1, \quad n \ge 0. \tag{5.3.61}$$

• Example 5.3.9

Let F(z) be a z-transform whose poles lie within the unit circle |z|=1. Then

$$F(z) = \sum_{n=0}^{\infty} f_n z^{-n}, \qquad |z| > 1$$
 (5.3.62)

and

$$F(z)F(z^{-1}) = \sum_{n=0}^{\infty} f_n^2 + \sum_{\substack{n=0 \ m=0 \\ n \neq m}}^{\infty} \int_{m}^{\infty} f_m f_n z^{m-n}.$$
 (5.3.63)

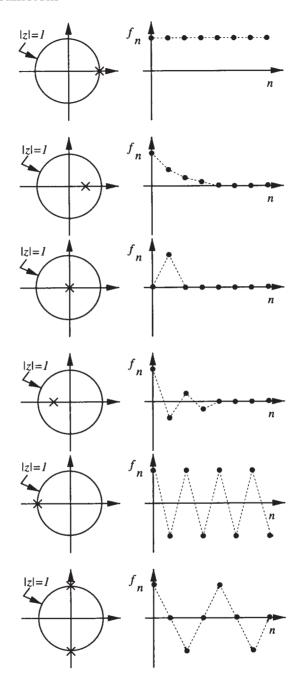


Figure 5.3.1: The correspondence between the location of the simple poles of the z-transform F(z) and the behavior of f_n .

We now multiply both sides of (5.3.63) by z^{-1} and integrate around the unit circle C. Therefore,

$$\oint_{|z|=1} F(z)F(z^{-1})z^{-1} dz = \sum_{n=0}^{\infty} \oint_{|z|=1} f_n^2 z^{-1} dz
+ \sum_{n=0}^{\infty} \sum_{m=0}^{\infty} f_m f_n \oint_{|z|=1} z^{m-n-1} dz \quad (5.3.64)$$

after interchanging the order of integration and summation. Performing the integration,

$$\sum_{n=0}^{\infty} f_n^2 = \frac{1}{2\pi i} \oint_{|z|=1} F(z) F(z^{-1}) z^{-1} dz, \qquad (5.3.65)$$

which is *Parseval's theorem* for one-sided z-transforms. Recall that there are similar theorems for Fourier series and transforms.

• Example 5.3.10

An additional benefit of understanding inversion by the residue method is the ability to qualitatively anticipate the inverse by knowing the location of the poles of F(z). This intuition is important because many engineering analyses discuss stability and performance entirely in terms of the properties of the system's z-transform. In Figure 5.3.1 we have graphed the location of the poles of F(z) and the corresponding f_n . The student should go through the mental exercise of connecting the two pictures.

Problems

Use the power series or recursive method to compute the first few f_n 's of the following z-transforms:

1.
$$F(z) = \frac{0.09z^2 + 0.9z + 0.09}{12.6z^2 - 24z + 11.4}$$
 2. $F(z) = \frac{z+1}{2z^4 - 2z^3 + 2z - 2}$
3. $F(z) = \frac{1.5z^2 + 1.5z}{15.25z^2 - 36.75z + 30.75}$ 4. $F(z) = \frac{6z^2 + 6z}{19z^3 - 33z^2 + 21z - 7}$

Use partial fractions to find the inverse of the following z-transforms:

5.
$$F(z) = \frac{z(z+1)}{(z-1)(z^2-z+1/4)}$$
 6. $F(z) = \frac{(1-e^{-aT})z}{(z-1)(z-e^{-aT})}$
7. $F(z) = \frac{z^2}{(z-1)(z-\alpha)}$ 8. $F(z) = \frac{(2z-a-b)z}{(z-a)(z-b)}$

9. Using the property that the z-transform of $g_n = f_{n-k}H_{n-k}$ if $n \ge 0$ is $G(z) = z^{-k}F(z)$, find the inverse of

$$F(z) = \frac{z+1}{z^{10}(z-1/2)}.$$

Use the residue method to find the inverse z-transform of the following z-transforms:

10.
$$F(z) = \frac{z^2 + 3z}{(z - 1/2)^3}$$
 11. $F(z) = \frac{z}{(z + 1)^2(z - 2)}$ 12. $F(z) = \frac{z}{(z + 1)^2(z - 1)^2}$ 13. $F(z) = e^{a/z}$

5.4 SOLUTION OF DIFFERENCE EQUATIONS

Having reached the point where we can take a z-transform and then find its inverse, we are ready to use it to solve difference equations. The procedure parallels that of solving ordinary differential equations by Laplace transforms. Essentially we reduce the difference equation to an algebraic problem. We then find the solution by inverting Y(z).

• Example 5.4.1

Let us solve the second-order difference equation

$$2y_{n+2} - 3y_{n+1} + y_n = 5 \ 3^n, \ n \ge 0, \tag{5.4.1}$$

where $y_0 = 0$ and $y_1 = 1$.

Taking the z-transform of both sides of (5.4.1), we obtain

$$2\mathcal{Z}(y_{n+2}) - 3\mathcal{Z}(y_{n+1}) + \mathcal{Z}(y_n) = 5\mathcal{Z}(3^n).$$
 (5.4.2)

From the shifting theorem and Table 5.1.1,

$$2z^{2}Y(z) - 2z^{2}y_{0} - 2zy_{1} - 3[zY(z) - zy_{0}] + Y(z) = \frac{5z}{z - 3}.$$
 (5.4.3)

Substituting $y_0 = 0$ and $y_1 = 1$ into (5.4.3) and simplifying yields

$$(2z-1)(z-1)Y(z) = \frac{z(2z-1)}{z-3}.$$
 (5.4.4)

or

$$Y(z) = \frac{z}{(z-3)(z-1)}. (5.4.5)$$

To obtain y_n from Y(z) we can employ partial fractions or the residue method. Applying partial fractions yields

$$\frac{Y(z)}{z} = \frac{A}{z-1} + \frac{B}{z-3},\tag{5.4.6}$$

where

$$A = (z - 1) \left. \frac{Y(z)}{z} \right|_{z = 1} = -\frac{1}{2} \tag{5.4.7}$$

and

$$B = (z - 3) \left. \frac{Y(z)}{z} \right|_{z=3} = \frac{1}{2}.$$
 (5.4.8)

Thus,

$$Y(z) = -\frac{1}{2} \frac{z}{z-1} + \frac{1}{2} \frac{z}{z-3}$$
 (5.4.9)

or

$$y_n = -\frac{1}{2} \mathcal{Z}^{-1} \left(\frac{z}{z-1} \right) + \frac{1}{2} \mathcal{Z}^{-1} \left(\frac{z}{z-3} \right).$$
 (5.4.10)

From (5.4.10) and Table 5.1.1,

$$y_n = \frac{1}{2} (3^n - 1), \qquad n \ge 0.$$
 (5.4.11)

Two checks confirm that we have the *correct* solution. First, our solution must satisfy the initial values of the sequence. Computing y_0 and y_1 ,

$$y_0 = \frac{1}{2}(3^0 - 1) = \frac{1}{2}(1 - 1) = 0$$
 (5.4.12)

and

$$y_1 = \frac{1}{2}(3^1 - 1) = \frac{1}{2}(3 - 1) = 1.$$
 (5.4.13)

Thus, our solution gives the correct initial values.

Our sequence y_n must also satisfy the difference equation. Now

$$y_{n+2} = \frac{1}{2}(3^{n+2} - 1) = \frac{1}{2}(9 \ 3^n - 1)$$
 (5.4.14)

and

$$y_{n+1} = \frac{1}{2}(3^{n+1} - 1) = \frac{1}{2}(3 \ 3^n - 1).$$
 (5.4.15)

Therefore,

$$2y_{n+2} - 3y_{n+1} + y_n = \left(9 - \frac{9}{2} + \frac{1}{2}\right)3^n - 1 + \frac{3}{2} - \frac{1}{2} = 5 \ 3^n \quad (5.4.16)$$

and our solution is correct.

Finally, we note that the term $3^n/2$ is necessary to give the right side of (5.4.1); it is the particular solution. The -1/2 term is necessary

so that the sequence satisfies the initial values; it is the complementary solution.

• Example 5.4.2

Let us find the y_n in the difference equation

$$y_{n+2} - 2y_{n+1} + y_n = 1, \quad n \ge 0 \tag{5.4.17}$$

with the initial conditions $y_0 = 0$ and $y_1 = 3/2$.

From (5.4.17),

$$\mathcal{Z}(y_{n+2}) - 2\mathcal{Z}(y_{n+1}) + \mathcal{Z}(y_n) = \mathcal{Z}(1).$$
 (5.4.18)

The z-transform of the left side of (5.4.18) is obtained from the shifting theorem and Table 5.1.1 yields $\mathcal{Z}(1)$. Thus,

$$z^{2}Y(z) - z^{2}y_{0} - zy_{1} - 2zY(z) + 2zy_{0} + Y(z) = \frac{z}{z - 1}.$$
 (5.4.19)

Substituting $y_0 = 0$ and $y_1 = 3/2$ in (5.4.19) and simplifying yields

$$Y(z) = \frac{3z^2 - z}{2(z - 1)^3}$$
 (5.4.20)

or

$$y_n = \mathcal{Z}^{-1} \left[\frac{3z^2 - z}{2(z-1)^3} \right].$$
 (5.4.21)

We find the inverse z-transform of (5.4.21) by the residue method or

$$y_n = \frac{1}{2\pi i} \oint_C \frac{3z^{n+1} - z^n}{2(z-1)^3} dz = \frac{1}{2!} \frac{d^2}{dz^2} \left[\frac{3z^{n+1}}{2} - \frac{z^n}{2} \right] \Big|_{z=1} (5.4.22)$$

= $\frac{1}{2}n^2 + n$. (5.4.23)

Thus,

$$y_n = \frac{1}{2}n^2 + n, \quad n \ge 0.$$
 (5.4.24)

Note that $n^2/2$ gives the particular solution to (5.4.17), while n is there so that y_n satisfies the initial conditions. This problem is particularly interesting because our constant forcing produces a response that grows as n^2 , just as in the case of resonance in a time-continuous system when a finite forcing such as $\sin(\omega_0 t)$ results in a response whose amplitude grows as t^m .

• Example 5.4.3

Let us solve the difference equation

$$b^2 y_n + y_{n+2} = 0, (5.4.25)$$

where |b| < 1 and the initial conditions are $y_0 = b^2$ and $y_1 = 0$.

We begin by taking the z-transform of each term in (5.4.25). This yields

$$b^{2}\mathcal{Z}(y_{n}) + \mathcal{Z}(y_{n+2}) = 0.$$
 (5.4.26)

From the shifting theorem, it follows that

$$b^{2}Y(z) + z^{2}Y(z) - z^{2}y_{0} - zy_{1} = 0. {(5.4.27)}$$

Substituting $y_0 = b^2$ and $y_1 = 0$ into (5.4.27),

$$b^{2}Y(z) + z^{2}Y(z) - b^{2}z^{2} = 0 {(5.4.28)}$$

or

$$Y(z) = \frac{b^2 z^2}{z^2 + b^2}. (5.4.29)$$

To find y_n we employ the residue method or

$$y_n = \frac{1}{2\pi i} \oint_C \frac{b^2 z^{n+1}}{(z-ib)(z+ib)} dz.$$
 (5.4.30)

Thus,

$$y_n = \frac{b^2 z^{n+1}}{z+ib} \bigg|_{z=ib} + \frac{b^2 z^{n+1}}{z-ib} \bigg|_{z=-ib} = \frac{b^{n+2} i^n}{2} + \frac{b^{n+2} (-i)^n}{2} \quad (5.4.31)$$

$$b^{n+2} e^{in\pi/2} - b^{n+2} e^{-in\pi/2} \quad (5.4.31)$$

$$=\frac{b^{n+2}e^{in\pi/2}}{2}+\frac{b^{n+2}e^{-in\pi/2}}{2}=b^{n+2}\cos\left(\frac{n\pi}{2}\right),\tag{5.4.32}$$

because $\cos(x) = \frac{1}{2} (e^{ix} + e^{-ix})$. Consequently, we obtain the desired result that

$$y_n = b^{n+2} \cos\left(\frac{n\pi}{2}\right) \text{ for } n \ge 0.$$
 (5.4.33)

• Example 5.4.4: Compound interest

Finite difference equations arise in finance because the increase or decrease in an account occurs in discrete steps. For example, the amount of money in a compound interest saving account after n+1 conversion periods (the time period between interest payments) is

$$y_{n+1} = y_n + ry_n, (5.4.34)$$

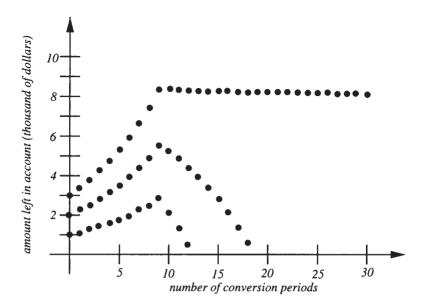


Figure 5.4.1: The amount in a saving account as a function of an annual conversion period when interest is compounded at the annual rate of 12% and a \$1000 is taken from the account every period starting with period 10.

where r is the interest rate per conversion period. The second term on the right side of (5.4.34) is the amount of interest paid at the end of each period.

Let us ask a somewhat more difficult question of how much money we will have if we withdraw the amount A at the end of every period starting after the period ℓ . Now the difference equation becomes

$$y_{n+1} = y_n + ry_n - AH_{n-\ell-1}. (5.4.35)$$

Taking the z-transform of (5.4.35),

$$zY(z) - zy_0 = (1+r)Y(z) - \frac{Az^{2-\ell}}{z-1}$$
 (5.4.36)

after using (5.2.10) or

$$Y(z) = \frac{y_0 z}{z - (1+r)} - \frac{Az^{2-\ell}}{(z-1)[z-(1+r)]}.$$
 (5.4.37)

Taking the inverse of (5.4.37),

$$y_n = y_0 (1+r)^n - \frac{A}{r} \left[(1+r)^{n-\ell+1} - 1 \right] H_{n-\ell}.$$
 (5.4.38)

The first term in (5.4.38) represents the growth of money by compound interest while the second term gives the depletion of the account by withdrawals. Figure 5.4.1 gives the values of y_n for various starting amounts assuming an annual conversion period with r = 0.12, $\ell = 10$ years, and A = \$1000. It shows that if an investor places an initial amount of \$3000 in an account bearing 12% annually, after 10 years he can withdraw \$1000 annually, essentially forever. This is because the amount that he removes every year is replaced by the interest on the funds that remain in the account.

• Example 5.4.5

Let us solve the following system of difference equations:

$$x_{n+1} = 4x_n + 2y_n \tag{5.4.39}$$

and

$$y_{n+1} = 3x_n + 3y_n \tag{5.4.40}$$

with the initial values of $x_0 = 0$ and $y_0 = 5$.

Taking the z-transform of (5.4.39)-(5.4.40),

$$zX(z) - x_0 z = 4X(z) + 2Y(z)$$
 (5.4.41)

$$zY(z) - y_0z = 3X(z) + 3Y(z)$$
 (5.4.42)

or

$$(z-4)X(z) - 2Y(z) = 0 (5.4.43)$$

$$3X(z) - (z - 3)Y(z) = -5z. (5.4.44)$$

Solving for X(z) and Y(z),

$$X(z) = -\frac{10z}{(z-6)(z-1)} = \frac{2z}{z-1} - \frac{2z}{z-6}$$
 (5.4.45)

and

$$Y(z) = \frac{5z(z-4)}{(z-6)(z-1)} = \frac{2z}{z-6} + \frac{3z}{z-1}.$$
 (5.4.46)

Taking the inverse of (5.4.45)-(5.4.46) term by term,

$$x_n = 2 - 2.6^n$$
 and $y_n = 3 + 2.6^n$. (5.4.47)

Problems

Solve the following difference equations using z-transforms, where $n \geq 0$.

1.
$$y_{n+1} - y_n = n^2$$
, $y_0 = 1$.

2.
$$y_{n+2} - 2y_{n+1} + y_n = 0$$
, $y_0 = y_1 = 1$.

3.
$$y_{n+2} - 2y_{n+1} + y_n = 1$$
, $y_0 = y_1 = 0$.

4.
$$y_{n+1} + 3y_n = n$$
, $y_0 = 0$.

5.
$$y_{n+1} - 5y_n = \cos(n\pi), \quad y_0 = 0.$$

6.
$$y_{n+2} - 4y_n = 1$$
, $y_0 = 1$, $y_1 = 0$.

7.
$$y_{n+2} - \frac{1}{4}y_n = (\frac{1}{2})^n$$
, $y_0 = y_1 = 0$.

8.
$$y_{n+2} - 5y_{n+1} + 6y_n = 0$$
, $y_0 = y_1 = 1$.

9.
$$y_{n+2} - 3y_{n+1} + 2y_n = 1$$
, $y_0 = y_1 = 0$.

10.
$$y_{n+2} - 2y_{n+1} + y_n = 2$$
, $y_0 = 0$, $y_1 = 2$.

11.
$$x_{n+1} = 3x_n - 4y_n$$
, $y_{n+1} = 2x_n - 3y_n$, $x_0 = 3$, $y_0 = 2$.

12.
$$x_{n+1} = 2x_n - 10y_n$$
, $y_{n+1} = -x_n - y_n$, $x_0 = 3$, $y_0 = -2$.

13.
$$x_{n+1} = x_n - 2y_n$$
, $y_{n+1} = -6y_n$, $x_0 = -1$, $y_0 = -7$.

14.
$$x_{n+1} = 4x_n - 5y_n$$
, $y_{n+1} = x_n - 2y_n$, $x_0 = 6$, $y_0 = 2$.

5.5 STABILITY OF DISCRETE-TIME SYSTEMS

When we discussed the solution of ordinary differential equations by Laplace transforms, we introduced the concept of transfer function and impulse response. In the case of discrete-time systems, similar considerations come into play.

Consider the recursive system

$$y_n = a_1 y_{n-1} H_{n-1} + a_2 y_{n-2} H_{n-2} + x_n, \quad n \ge 0, \tag{5.5.1}$$

where H_{n-k} is the unit step function. It equals 0 for n < k and 1 for $n \ge k$. Equation (5.5.1) is called a *recursive system* because future values of the sequence depend upon all of the previous values. At present, a_1 and a_2 are free parameters which we shall vary.

Using (5.2.10),

$$z^{2}Y(z) - a_{1}zY(z) - a_{2}Y(z) = z^{2}X(z)$$
 (5.5.2)

or

$$G(z) = \frac{Y(z)}{X(z)} = \frac{z^2}{z^2 - a_1 z - a_2}.$$
 (5.5.3)

As in the case of Laplace transforms, the ratio Y(z)/X(z) is the transfer function. The inverse of the transfer function gives the impulse response for our discrete-time system. This particular transfer function has two poles, namely

$$z_{1,2} = \frac{a_1}{2} \pm \sqrt{\frac{a_1^2}{4} + a_2}. (5.5.4)$$

At this point, we consider three cases.

Case 1: $a_1^2/4 + a_2 < 0$. In this case z_1 and z_2 are complex conjugates. Let us write them as $z_{1,2} = re^{\pm i\omega_0 T}$. Then

$$G(z) = \frac{z^2}{(z - re^{i\omega_0 T})(z - re^{-i\omega_0 T})} = \frac{z^2}{z^2 - 2r\cos(\omega_0 T)z + r^2}, \quad (5.5.5)$$

where $r^2 = -a_2$ and $\omega_0 T = \cos^{-1}(a_1/2r)$. From the inversion integral,

$$g_n = \text{Res}\left[\frac{z^{n+1}}{z^2 - 2r\cos(\omega_0 T)z + r^2}; z_1\right] + \text{Res}\left[\frac{z^{n+1}}{z^2 - 2r\cos(\omega_0 T)z + r^2}; z_2\right],$$
 (5.5.6)

where g_n denotes the impulse response. Now

Res
$$\left[\frac{z^{n+1}}{z^2 - 2r\cos(\omega_0 T)z + r^2}; z_1\right] = \lim_{z \to z_1} \frac{(z - z_1)z^{n+1}}{(z - z_1)(z - z_2)}$$
 (5.5.7)

$$= r^{n} \frac{\exp[i(n+1)\omega_{0}T]}{e^{i\omega_{0}T} - e^{-i\omega_{0}T}}$$
 (5.5.8)

$$= \frac{r^n \exp[i(n+1)\omega_0 T]}{2i \sin(\omega_0 T)}.$$
 (5.5.9)

Similarly,

$$\operatorname{Res}\left[\frac{z^{n+1}}{z^2 - 2r\cos(\omega_0 T)z + r^2}; z_2\right] = -\frac{r^n \exp[-i(n+1)\omega_0 T]}{2i\sin(\omega_0 T)} \quad (5.5.10)$$

and

$$g_n = \frac{r^n \sin[(n+1)\omega_0 T]}{\sin(\omega_0 T)}.$$
 (5.5.11)

A graph of $\sin[(n+1)\omega_0T]/\sin(\omega_0T)$ with respect to n gives a sinusoidal envelope. More importantly, if |r| < 1 these oscillations will vanish as $n \to \infty$ and the system is stable. On the other hand, if |r| > 1 the oscillation will grow without bound as $n \to \infty$ and the system is unstable.

Recall that |r| > 1 corresponds to poles that lie outside the unit circle while |r| < 1 is exactly the opposite. Our example suggests that for discrete-time systems to be stable, all of the poles of the transfer function must lie within the unit circle while an unstable system has at least one pole that lies outside of this circle.

Case 2: $a_1^2/4 + a_2 > 0$. This case leads to two real roots, z_1 and z_2 . From the inversion integral, the sum of the residues gives the impulse response

$$g_n = \frac{z_1^{n+1} - z_2^{n+1}}{z_1 - z_2}. (5.5.12)$$

Once again, if the poles lie within the unit circle, $|z_1| < 1$ and $|z_2| < 1$, the system is stable.

Case 3: $a_1^2/4 + a_2 = 0$. This case yields $z_1 = z_2$,

$$G(z) = \frac{z^2}{(z - a_1/2)^2}$$
 (5.5.13)

and

$$g_n = \frac{1}{2\pi i} \oint_C \frac{z^{n+1}}{(z - a_1/2)^2} dz = \left(\frac{a_1}{2}\right)^n (n+1).$$
 (5.5.14)

This system is obviously stable if $|a_1/2| < 1$ and the pole of the transfer function lies within the unit circle.

In summary, finding the transfer function of a discrete-time system is important in determining its stability. Because the location of the poles of G(z) determines the response of the system, a stable system will have all of its poles within the unit circle. Conversely, if any of the poles of G(z) lie outside of the unit circle, the system is unstable. Finally, if $\lim_{n\to\infty} g_n = c$, the system is marginally stable. For example, if G(z) has simple poles, some of the poles must lie on the unit circle.

• Example 5.5.1

Numerical methods of integration provide some of the simplest, yet most important, difference equations in the literature. In this example,³

³ From Salzer, J. M., 1954: Frequency analysis of digital computers operating in real time. *Proc. IRE*, 42, 457-466. ©IRE (now IEEE).

we show how z-transforms can be used to highlight the strengths and weaknesses of such schemes.

Consider the trapezoidal integration rule in numerical analysis. The integral y_n is updated by adding the latest trapezoidal approximation of the continuous curve. Thus, the integral is computed by

$$y_n = \frac{1}{2}T(x_n + x_{n-1}H_{n-1}) + y_{n-1}H_{n-1}, \tag{5.5.15}$$

where T is the interval between evaluations of the integrand.

We first determine the stability of this rule because it is of little value if it is not stable. Using (5.2.10), the transfer function is

$$G(z) = \frac{Y(z)}{X(z)} = \frac{T}{2} \left(\frac{z+1}{z-1} \right).$$
 (5.5.16)

To find the impulse response, we use the inversion integral and find that

$$g_n = \frac{T}{4\pi i} \oint_C z^{n-1} \frac{z+1}{z-1} dz.$$
 (5.5.17)

At this point, we must consider two cases: n = 0 and n > 0. For n = 0,

$$g_0 = \frac{T}{2} \operatorname{Res} \left[\frac{z+1}{z(z-1)}; 0 \right] + \frac{T}{2} \operatorname{Res} \left[\frac{z+1}{z(z-1)}; 1 \right] = \frac{T}{2}.$$
 (5.5.18)

For n > 0,

$$g_0 = \frac{T}{2} \text{Res} \left[\frac{z^{n-1}(z+1)}{z-1}; 1 \right] = T.$$
 (5.5.19)

Therefore, the impulse response for this numerical scheme is $g_0 = \frac{T}{2}$ and $g_n = T$ for n > 0. Note that this is a marginally stable system (the solution neither grows nor decays with n) because the pole associated with the transfer function lies on the unit circle.

Having discovered that the system is not unstable, let us continue and explore some of its properties. Recall now that $z=e^{sT}=e^{i\omega T}$ if $s=i\omega$. Then the transfer function becomes

$$G(\omega) = \frac{T}{2} \frac{1 + e^{-i\omega T}}{1 - e^{-i\omega T}} = -\frac{iT}{2} \cot\left(\frac{\omega T}{2}\right). \tag{5.5.20}$$

On the other hand, the transfer function of an ideal integrator is 1/s or $-i/\omega$. Thus, the trapezoidal rule has ideal phase but its shortcoming lies in its amplitude characteristic; it lies below the ideal integrator for

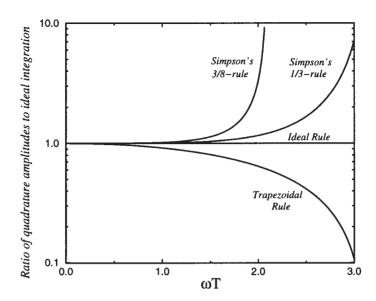


Figure 5.5.1: Comparison of various quadrature formulas by ratios of their amplitudes to that of an ideal integrator. [From Salzer, J. M., 1954: Frequency analysis of digital computers operating in real time. *Proc. IRE*, 42, p. 463. ©IRE (now IEEE).]

 $0<\omega T<\pi$. We show this behavior, along with that for Simpson's $\frac{1}{3}$ rd-rule and Simpson's $\frac{3}{8}$ th-rule, in Figure 5.5.1.

Figure 5.5.1 confirms the superiority of Simpson's $\frac{1}{3}$ rd rule over his $\frac{3}{8}$ th rule. The figure also shows that certain schemes are better at suppressing noise at higher frequencies; an effect not generally emphasized in numerical calculus but often important in system design. For example, the trapezoidal rule is inferior to all others at low frequencies but only to Simpson's $\frac{1}{3}$ rd rule at higher frequencies. Furthermore, the trapezoidal rule might actually be preferred not only because of its simplicity but also because it attenuates at higher frequencies, thereby counteracting the effect of noise.

Example 5.5.2

Given the transfer function

$$G(z) = \frac{z^2}{(z-1)(z-1/2)},$$
 (5.5.21)

is this discrete-time system stable or marginally stable?

This transfer function has two simple poles. The pole at z = 1/2 gives rise to a term that varies as $(\frac{1}{2})^n$ in the impulse response while

the z = 1 pole will give a constant. Because this constant will neither grow nor decay with n, the system is marginally stable.

Problems

For the following time-discrete systems, find the transfer function and determine whether the systems are unstable, marginally stable, or stable.

1.
$$y_n = y_{n-1}H_{n-1} + x_n$$

1.
$$y_n = y_{n-1}H_{n-1} + x_n$$
 2. $y_n = 2y_{n-1}H_{n-1} - y_{n-2}H_{n-2} + x_n$

$$3. y_n = 3y_{n-1}H_{n-1} + x_n$$

3.
$$y_n = 3y_{n-1}H_{n-1} + x_n$$
 4. $y_n = \frac{1}{4}y_{n-2}H_{n-2} + x_n$

Chapter 6

The Sturm-Liouville Problem

In the next three chapters we shall be solving partial differential equations using the technique of separation of variables. This technique requires that we expand a piece-wise continuous function f(x) as a linear sum of eigenfunctions, much as we used sines and cosines to reexpress f(x) in a Fourier series. The purpose of this chapter is to explain and illustrate these eigenfunction expansions.

6.1 EIGENVALUES AND EIGENFUNCTIONS

Repeatedly, in the next three chapters on partial differential equations, we will solve the following second-order linear differential equation:

$$\frac{d}{dx}\left[p(x)\frac{dy}{dx}\right] + [q(x) + \lambda r(x)]y = 0, \quad a \le x \le b,$$
(6.1.1)

together with the boundary conditions:

$$\alpha y(a) + \beta y'(a) = 0$$
 and $\gamma y(b) + \delta y'(b) = 0.$ (6.1.2)

In (6.1.1), p(x), q(x) and r(x) are real functions of x; λ is a parameter; and p(x) and r(x) are functions that are continuous and positive on the interval $a \leq x \leq b$. Taken together, (6.1.1) and (6.1.2) constitute a regular Sturm-Liouville problem. This name honors the French mathematicians Sturm and Liouville¹ who first studied these equations in the 1830s. In the case when p(x) or r(x) vanishes at one of the endpoints of the interval [a,b] or when the interval is of infinite length, the problem is a singular Sturm-Liouville problem.

Consider now the solutions of the Sturm-Liouville problem. Clearly there is the trivial solution y=0 for all λ . However, nontrivial solutions will exist only if λ takes on specific values; these values are called *characteristic values* or *eigenvalues*. The corresponding nontrivial solutions are called the *characteristic functions* or *eigenfunctions*. In particular, we have the following theorems.

Theorem: For a regular Sturm-Liouville problem with p(x) > 0, all of the eigenvalues are real if p(x), q(x), and r(x) are real functions and the eigenfunctions are differentiable and continuous.

Proof: Let y(x) = u(x) + iv(x) be an eigenfunction corresponding to an eigenvalue $\lambda = \lambda_r + i\lambda_i$, where λ_r, λ_i are real numbers and u(x), v(x) are real functions of x. Substituting into the Sturm-Liouville equation yields

$$\{p(x)[u'(x)+iv'(x)]\}'+[q(x)+(\lambda_r+i\lambda_i)r(x)][u(x)+iv(x)]=0. (6.1.3)$$

Separating the real and imaginary parts yields

$$[p(x)u'(x)]' + [q(x) + \lambda_r]u(x) - \lambda_i r(x)v(x) = 0$$
(6.1.4)

and

$$[p(x)v'(x)]' + [q(x) + \lambda_r]v(x) + \lambda_i r(x)u(x) = 0.$$
 (6.1.5)

¹ For the complete history as well as the relevant papers, see Lützen, J., 1984: Sturm and Liouville's work on ordinary linear differential equations. The emergence of Sturm-Liouville theory. *Arch. Hist. Exact Sci.*, **29**, 309–376.



Figure 6.1.1: By the time that Charles-François Sturm (1803-1855) met Joseph Liouville in the early 1830s, he had already gained fame for his work on the compression of fluids and his celebrated theorem on the number of real roots of a polynomial. An eminent teacher, Sturm spent most of his career teaching at various Parisian colleges. (Portrait courtesy of the Archives de l'Académie des sciences, Paris.)

If we multiply (6.1.4) by v and (6.1.5) by u and subtract the results, we find that

$$u(x)[p(x)v'(x)]' - v(x)[p(x)u'(x)]' + \lambda_i r(x)[u^2(x) + v^2(x)] = 0. (6.1.6)$$

The derivative terms in (6.1.6) can be rewritten in such a manner that it becomes

$$\frac{d}{dx} \left\{ [p(x)v'(x)]u(x) - [p(x)u'(x)]v(x) \right\} + \lambda_i r(x)[u^2(x) + v^2(x)] = 0.$$
(6.1.7)



Figure 6.1.2: Although educated as an engineer, Joseph Liouville (1809–1882) would devote his life to teaching pure and applied mathematics in the leading Parisian institutions of higher education. Today he is most famous for founding and editing for almost 40 years the *Journal de Liouville*. (Portrait courtesy of the Archives de l'Académie des sciences, Paris.)

Integrating from a to b, we find that

$$-\lambda_i \int_a^b r(x)[u^2(x) + v^2(x)] dx = \{p(x)[u(x)v'(x) - v(x)u'(x)]\}\Big|_a^b.$$
(6.1.8)

From the boundary conditions (6.1.2),

$$\alpha[u(a) + iv(a)] + \beta[u'(a) + iv'(a)] = 0$$
 (6.1.9)

and

$$\gamma[u(b) + iv(b)] + \delta[u'(b) + iv'(b)] = 0.$$
 (6.1.10)

Separating the real and imaginary parts yields

$$\alpha u(a) + \beta u'(a) = 0$$
 and $\alpha v(a) + \beta v'(a) = 0$ (6.1.11)

and

$$\gamma u(b) + \delta u'(b) = 0$$
 and $\gamma v(b) + \delta v'(b) = 0$. (6.1.12)

Both α and β cannot be zero; otherwise, there would be no boundary condition at x = a. Similar considerations hold for γ and δ . Therefore,

$$u(a)v'(a) - u'(a)v(a) = 0$$
 and $u(b)v'(b) - u'(b)v(b) = 0$, (6.1.13)

if we treat α , β , γ , and δ as unknowns in a system of homogeneous equations (6.1.11)–(6.1.12) and require that the corresponding determinants equal zero. Applying (6.1.13) to the right side of (6.1.8), we obtain

$$\lambda_i \int_a^b r(x) [u^2(x) + v^2(x)] dx = 0.$$
 (6.1.14)

Because r(x) > 0, the integral is positive and $\lambda_i = 0$. Since $\lambda_i = 0$, λ is purely real. This implies that the eigenvalues are real.

If there is only one independent eigenfunction for each eigenvalue, that eigenvalue is *simple*. When more than one eigenfunction belongs to a single eigenvalue, the problem is *degenerate*.

Theorem: The regular Sturm-Liouville problem has infinitely many real and simple eigenvalues λ_n , $n=0,1,2,\ldots$, which can be arranged in a monotonically increasing sequence $\lambda_0 < \lambda_1 < \lambda_2 < \cdots$ such that $\lim_{n\to\infty} \lambda_n = \infty$. Every eigenfunction $y_n(x)$ associated with the corresponding eigenvalue λ_n has exactly n zeros in the interval (a,b). For each eigenvalue there exists only one eigenfunction (up to a multiplicative constant).

The proof is beyond the scope of this book but may be found in more advanced treatises.²

In the following examples we will illustrate how to find these real eigenvalues and their corresponding eigenfunctions.

² See, for example, Birkhoff, G. and Rota, G.-C., 1989: Ordinary Differential Equations, John Wiley & Sons, New York, chaps. 10 and 11; Sagan, H., 1961: Boundary and Eigenvalue Problems in Mathematical Physics, John Wiley & Sons, New York, chap. 5.

• Example 6.1.1

Let us find the eigenvalues and eigenfunctions of

$$y'' + \lambda y = 0 \tag{6.1.15}$$

subject to the boundary conditions

$$y(0) = 0$$
 and $y(\pi) - y'(\pi) = 0$. (6.1.16)

Our first task is to check to see whether the problem is indeed a regular Sturm-Liouville problem. A comparison between (6.1.1) and (6.1.15) shows that they are the same if p(x) = 1, q(x) = 0, and r(x) = 1. Similarly, the boundary conditions (6.1.16) are identical to (6.1.2) if $\alpha = \gamma = 1$, $\delta = -1$, $\beta = 0$, $\alpha = 0$, and $\beta = \pi$.

Because the form of the solution to (6.1.15) depends on λ , we consider three cases: λ negative, positive, or equal to zero. The general solution of the differential equation is

$$y(x) = A\cosh(mx) + B\sinh(mx) \quad \text{if} \quad \lambda < 0, \tag{6.1.17}$$

$$y(x) = C + Dx$$
 if $\lambda = 0$ (6.1.18)

and

$$y(x) = E\cos(kx) + F\sin(kx) \quad \text{if} \quad \lambda > 0, \tag{6.1.19}$$

where for convenience $\lambda = -m^2 < 0$ in (6.1.17) and $\lambda = k^2 > 0$ in (6.1.19). Both k and m are real and positive by these definitions.³

$$y'' - m^2 y = 0, \qquad m > 0$$

is written

$$y(x) = c_1 e^{mx} + c_2 e^{-mx}.$$

However, we can rewrite this solution as

$$y(x) = (c_1 + c_2)\frac{1}{2}(e^{mx} + e^{-mx}) + (c_1 - c_2)\frac{1}{2}(e^{mx} - e^{-mx})$$
$$= A\cosh(mx) + B\sinh(mx),$$

where $\cosh(mx) = (e^{mx} + e^{-mx})/2$ and $\sinh(mx) = (e^{mx} - e^{-mx})/2$. The advantage of using these hyperbolic functions over exponentials is the simplification that occurs when we substitute the hyperbolic functions into the boundary conditions.

³ In many differential equations courses, the solution to

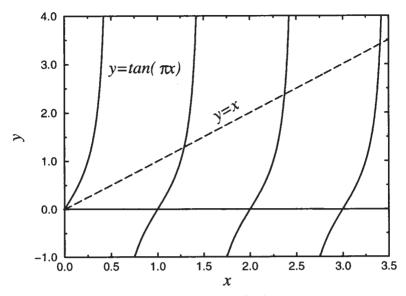


Figure 6.1.3: Graphical solution of $tan(\pi x) = x$.

Turning to the condition that y(0) = 0, we find that A = C = E = 0. The other boundary condition $y(\pi) - y(\pi) = 0$ gives

$$B[\sinh(m\pi) - m\cosh(m\pi)] = 0,$$
 (6.1.20)

$$D = 0 (6.1.21)$$

and

$$F[\sin(k\pi) - k\cos(k\pi)] = 0. (6.1.22)$$

If we graph $\sinh(m\pi) - m\cosh(m\pi)$ for all positive m, this quantity is always negative. Consequently, B = 0. However, in (6.1.22), a nontrivial solution (i.e., $F \neq 0$) occurs if

$$F\cos(k\pi)[\tan(k\pi) - k] = 0$$
 or $\tan(k\pi) = k$. (6.1.23)

In summary, we have found nontrivial solutions only when $\lambda_n = k_n^2 > 0$, where k_n is the *n*th root of the transcendental Equation (6.1.23). We may find the roots either graphically or through the use of a numerical algorithm. Figure 6.1.3 illustrates the graphical solution to the problem. We exclude the root k = 0 because λ must be greater than zero.

Let us now find the corresponding eigenfunctions. Because A=B=C=D=E=0, we are left with $y(x)=F\sin(kx)$. Consequently, the eigenfunction, traditionally written without the arbitrary amplitude constant, is

$$y_n(x) = \sin(k_n x),$$
 (6.1.24)

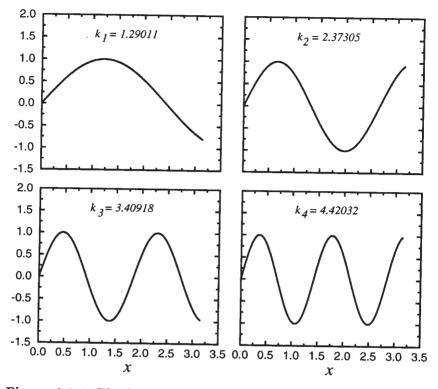


Figure 6.1.4: The first four eigenfunctions $\sin(k_n x)$ corresponding to the eigenvalue problem $\tan(k\pi) = k$.

because k must equal k_n . Figure 6.1.4 shows the first four eigenfunctions.

• Example 6.1.2

For our second example let us solve the Sturm-Liouville problem,

$$y'' + \lambda y = 0 \tag{6.1.25}$$

with the boundary conditions

$$y(0) - y'(0) = 0$$
 and $y(\pi) - y'(\pi) = 0$. (6.1.26)

Once again the three possible solutions to (6.1.25) are

$$y(x) = A \cosh(mx) + B \sinh(mx)$$
 if $\lambda = -m^2 < 0$, (6.1.27)

$$y(x) = C + Dx$$
 if $\lambda = 0$ (6.1.28)

and

$$y(x) = E\cos(kx) + F\sin(kx)$$
 if $\lambda = k^2 > 0$. (6.1.29)

Let us first check and see if there are any nontrivial solutions for $\lambda < 0$. Two simultaneous equations result from the substitution of (6.1.27) into (6.1.26):

$$A - mB = 0 (6.1.30)$$

$$[\cosh(m\pi) - m\sinh(m\pi)]A + [\sinh(m\pi) - m\cosh(m\pi)]B = 0.$$
 (6.1.31)

The elimination of A between the two equations yields

$$\sinh(m\pi)(1-m^2)B=0. \tag{6.1.32}$$

If (6.1.27) is a nontrivial solution, then $B \neq 0$ and

$$\sinh(m\pi) = 0 \tag{6.1.33}$$

or

$$m^2 = 1. (6.1.34)$$

Equation (6.1.33) cannot hold because it implies $m=\lambda=0$ which contradicts the assumption used in deriving (6.1.27) that $\lambda<0$. On the other hand, (6.1.34) is quite acceptable. It corresponds to the eigenvalue $\lambda=-1$ and the eigenfunction is

$$y_0 = \cosh(x) + \sinh(x) = e^x,$$
 (6.1.35)

because it satisfies the differential equation

$$y_0'' - y_0 = 0 (6.1.36)$$

and the boundary conditions

$$y_0(0) - y_0'(0) = 0 (6.1.37)$$

and

$$y_0(\pi) - y_0'(\pi) = 0.$$
 (6.1.38)

An alternative method of finding m, which is quite popular because of its use in more difficult problems, follows from viewing (6.1.30) and (6.1.31) as a system of homogeneous linear equations, where A and B are the unknowns. It is well known⁴ that in order for (6.1.30)–(6.1.31)

⁴ See Chapter 11.

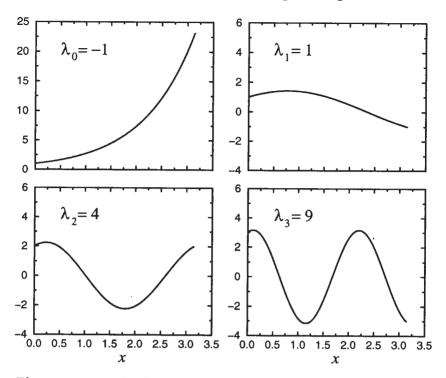


Figure 6.1.5: The first four eigenfunctions for the Sturm-Liouville problem (6.1.25)-(6.1.26).

to have a nontrivial solution (i.e., $A \neq 0$ and/or $B \neq 0$) the determinant of the coefficients must vanish:

$$\begin{vmatrix} 1 & -m \\ \cosh(m\pi) - m\sinh(m\pi) & \sinh(m\pi) - m\cosh(m\pi) \end{vmatrix} = 0. \quad (6.1.39)$$

Expanding the determinant,

$$\sinh(m\pi)(1-m^2) = 0, (6.1.40)$$

which leads directly to (6.1.33) and (6.1.34).

We consider next the case of $\lambda=0$. Substituting (6.1.28) into (6.1.26), we find that

$$C - D = 0 (6.1.41)$$

and

$$C + D\pi - D = 0. (6.1.42)$$

This set of simultaneous equations yields C = D = 0 and we have only trivial solutions for $\lambda = 0$.

Finally, we examine the case when $\lambda > 0$. Substituting (6.1.29) into (6.1.26), we obtain

$$E - kF = 0 (6.1.43)$$

and

$$[\cos(k\pi) + k\sin(k\pi)]E + [\sin(k\pi) - k\cos(k\pi)]F = 0.$$
 (6.1.44)

The elimination of E from (6.1.43) and (6.1.44) gives

$$F(1+k^2)\sin(k\pi) = 0. (6.1.45)$$

In order that (6.1.29) be nontrivial, $F \neq 0$ and

$$k^2 = -1 \tag{6.1.46}$$

or

$$\sin(k\pi) = 0. \tag{6.1.47}$$

Condition (6.1.46) violates the assumption that k is real, which follows from the fact that $\lambda = k^2 > 0$. On the other hand, we can satisfy (6.1.47) if $k = 1, 2, 3, \ldots$; a negative k yields the same λ . Consequently we have the additional eigenvalues $\lambda_n = n^2$.

Let us now find the corresponding eigenfunctions. Because E = kF, $y(x) = F \sin(kx) + Fk \cos(kx)$ from (6.1.29). Thus, the eigenfunctions for $\lambda > 0$ are

$$y_n(x) = \sin(nx) + n\cos(nx).$$
 (6.1.48)

Figure 6.1.4 illustrates some of the eigenfunctions given by (6.1.35) and (6.1.48).

• Example 6.1.3

Consider now the Sturm-Liouville problem

$$y'' + \lambda y = 0 \tag{6.1.49}$$

with

$$y(\pi) = y(-\pi)$$
 and $y'(\pi) = y'(-\pi)$. (6.1.50)

This is not a regular Sturm-Liouville problem because the boundary conditions are periodic and do not conform to the canonical boundary condition (6.1.2).

The general solution to (6.1.49) is

$$y(x) = A \cosh(mx) + B \sinh(mx)$$
 if $\lambda = -m^2 < 0$, (6.1.51)

$$y(x) = C + Dx$$
 if $\lambda = 0$ (6.1.52)

and

$$y(x) = E\cos(kx) + F\sin(kx)$$
 if $\lambda = k^2 > 0$. (6.1.53)

Substituting these solutions into the boundary condition (6.1.50),

$$A\cosh(m\pi) + B\sinh(m\pi) = A\cosh(-m\pi) + B\sinh(-m\pi), \quad (6.1.54)$$

$$C + D\pi = C - D\pi \tag{6.1.55}$$

and

$$E\cos(k\pi) + F\sin(k\pi) = E\cos(-k\pi) + F\sin(-k\pi)$$
 (6.1.56)

or

$$B \sinh(m\pi) = 0$$
, $D = 0$ and $F \sin(k\pi) = 0$, (6.1.57)

because $\cosh(-m\pi) = \cosh(m\pi)$, $\sinh(-m\pi) = -\sinh(m\pi)$, $\cos(-k\pi) = \cos(k\pi)$, and $\sin(-k\pi) = -\sin(k\pi)$. Because m must be positive, $\sinh(m\pi)$ cannot equal zero and B=0. On the other hand, if $\sin(k\pi) = 0$ or $k=n, n=1,2,3,\ldots$, we have a nontrivial solution for positive λ and $\lambda_n = n^2$. Note that we still have A, C, E, and F as free constants.

From the boundary condition (6.1.50),

$$A\sinh(m\pi) = A\sinh(-m\pi) \tag{6.1.58}$$

and

$$-E\sin(k\pi) + F\cos(k\pi) = -E\sin(-k\pi) + F\cos(-k\pi).$$
 (6.1.59)

The solution $y_0(x) = C$ identically satisfies the boundary condition (6.1.50) for all C. Because m and $\sinh(m\pi)$ must be positive, A = 0. From (6.1.57), we once again have $\sin(k\pi) = 0$ and k = n. Consequently, the eigenfunction solutions to (6.1.49)–(6.1.50) are

$$\lambda_0 = 0, \qquad y_0(x) = 1 \tag{6.1.60}$$

and

$$\lambda_n = n^2, \qquad y_n(x) = \begin{cases} \sin(nx) \\ \cos(nx) \end{cases}$$
 (6.1.61)

and we have a degenerate set of eigenfunctions to the Sturm-Liouville problem (6.1.49) with the periodic boundary condition (6.1.50).

Problems

Find the eigenvalues and eigenfunctions for each of the following:

1.
$$y'' + \lambda y = 0$$
, $y'(0) = 0$, $y(L) = 0$

2.
$$y'' + \lambda y = 0$$
, $y'(0) = 0$, $y'(\pi) = 0$

3.
$$y'' + \lambda y = 0$$
, $y(0) + y'(0) = 0$, $y(\pi) + y'(\pi) = 0$

4.
$$y'' + \lambda y = 0$$
, $y'(0) = 0$, $y(\pi) - y'(\pi) = 0$

5.
$$y^{(iv)} + \lambda y = 0$$
, $y(0) = y''(0) = 0$, $y(L) = y''(L) = 0$

Find an equation from which you could find λ and give the form of the eigenfunction for each of the following:

6.
$$y'' + \lambda y = 0$$
, $y(0) + y'(0) = 0$, $y(1) = 0$

7.
$$y'' + \lambda y = 0$$
, $y(0) = 0$, $y(\pi) + y'(\pi) = 0$

8.
$$y'' + \lambda y = 0$$
, $y'(0) = 0$, $y(1) - y'(1) = 0$

9.
$$y'' + \lambda y = 0$$
, $y(0) + y'(0) = 0$, $y'(\pi) = 0$

10.
$$y'' + \lambda y = 0$$
, $y(0) + y'(0) = 0$, $y(\pi) - y'(\pi) = 0$

11. Find the eigenvalues and eigenfunctions of the Sturm-Liouville problem

$$\frac{d}{dx}\left[x\frac{dy}{dx}\right] + \frac{\lambda}{x}y = 0, \quad 1 \le x \le e$$

for each of the following boundary conditions: (a) u(1) = u(e) = 0, (b) u(1) = u'(e) = 0, and (c) u'(1) = u'(e) = 0.

Find the eigenvalues and eigenfunctions of the following Sturm-Liouville problems:

12.
$$x^2y'' + 2xy' + \lambda y = 0, \quad y(1) = y(e) = 0, \quad 1 \le x \le e.$$

13.
$$\frac{d}{dx} [x^3 y'] + \lambda xy = 0, \quad y(1) = y(e^{\pi}) = 0, \quad 1 \le x \le e^{\pi}.$$

14.
$$\frac{d}{dx} \left[\frac{1}{x} y' \right] + \frac{\lambda}{x} y = 0, \quad y(1) = y(e) = 0, \quad 1 \le x \le e.$$

6.2 ORTHOGONALITY OF EIGENFUNCTIONS

In the previous section we saw how nontrivial solutions to the regular Sturm-Liouville problem consist of eigenvalues and eigenfunctions. The most important property of eigenfunctions is orthogonality.

Theorem: Let the functions p(x), q(x), and r(x) of the regular Sturm-Liouville problem (6.1.1)–(6.1.2) be real and continuous on the interval [a,b]. If $y_n(x)$ and $y_m(x)$ are continuously differentiable eigenfunctions corresponding to the distinct eigenvalues λ_n and λ_m , respectively, then $y_n(x)$ and $y_m(x)$ satisfy the orthogonality condition:

$$\int_{a}^{b} r(x)y_{n}(x)y_{m}(x) dx = 0,$$
(6.2.1)

if $\lambda_n \neq \lambda_m$. When (6.2.1) is satisfied, the eigenfunction $y_n(x)$ and $y_m(x)$ are said to be *orthogonal* to each other with respect to the weight function r(x). The term *orthogonality* appears to be borrowed from linear algebra where a similar relationship holds between two perpendicular or orthogonal vectors.

Proof: Let y_n and y_m denote the eigenfunctions associated with two different eigenvalues λ_n and λ_m . Then

$$\frac{d}{dx}\left[p(x)\frac{dy_n}{dx}\right] + [q(x) + \lambda_n r(x)]y_n(x) = 0,$$
 (6.2.2)

$$\frac{d}{dx}\left[p(x)\frac{dy_m}{dx}\right] + [q(x) + \lambda_m r(x)]y_m(x) = 0$$
 (6.2.3)

and both solutions satisfy the boundary conditions. Let us multiply the first differential equation by y_m ; the second by y_n . Next, we subtract these two equations and move the terms containing $y_n y_m$ to the right side. The resulting equation is

$$y_n \frac{d}{dx} \left[p(x) \frac{dy_m}{dx} \right] - y_m \frac{d}{dx} \left[p(x) \frac{dy_n}{dx} \right] = (\lambda_n - \lambda_m) r(x) y_n y_m. \quad (6.2.4)$$

Integrating (6.2.4) from a to b yields

$$\int_{a}^{b} \left\{ y_{n} \frac{d}{dx} \left[p(x) \frac{dy_{m}}{dx} \right] - y_{m} \frac{d}{dx} \left[p(x) \frac{dy_{n}}{dx} \right] \right\} dx$$

$$= (\lambda_{n} - \lambda_{m}) \int_{a}^{b} r(x) y_{n} y_{m} dx. \quad (6.2.5)$$

We may simplify the left side of (6.2.5) by integrating by parts to give

$$\int_{a}^{b} \left\{ y_{n} \frac{d}{dx} \left[p(x) \frac{dy_{m}}{dx} \right] - y_{n} \frac{d}{dx} \left[p(x) \frac{dy_{m}}{dx} \right] \right\} dx$$

$$= \left[p(x) y'_{m} y_{n} - p(x) y'_{n} y_{m} \right]_{a}^{b} - \int_{a}^{b} p(x) \left[y'_{n} y'_{m} - y'_{n} y'_{m} \right] dx. \quad (6.2.6)$$

The second integral equals zero since the integrand vanishes identically. Because $y_n(x)$ and $y_m(x)$ satisfy the boundary condition at x = a,

$$\alpha y_n(a) + \beta y_n'(a) = 0 \tag{6.2.7}$$

and

$$\alpha y_m(a) + \beta y'_m(a) = 0.$$
 (6.2.8)

These two equations are simultaneous equations in α and β . Hence, the determinant of the equations must be zero:

$$y'_n(a)y_m(a) - y'_m(a)y_n(a) = 0.$$
 (6.2.9)

Similarly, at the other end,

$$y'_n(b)y_m(b) - y'_m(b)y_n(b) = 0.$$
 (6.2.10)

Consequently, the right side of (6.2.6) vanishes and (6.2.5) reduces to (6.2.1).

• Example 6.2.1

Let us verify the orthogonality condition for the eigenfunctions that we found in Example 6.1.1.

Because r(x) = 1, a = 0, $b = \pi$, and $y_n(x) = \sin(k_n x)$, we find that

$$\int_{a}^{b} r(x)y_{n}y_{m} dx = \int_{0}^{\pi} \sin(k_{n}x)\sin(k_{m}x) dx$$

$$= \frac{1}{2} \int_{0}^{\pi} \left\{ \cos[(k_{n} - k_{m})x] - \cos[(k_{n} + k_{m})x] dx \right\}$$

$$= \frac{\sin[(k_{n} - k_{m})x]}{2(k_{n} - k_{m})} \Big|_{0}^{\pi} - \frac{\sin[(k_{n} + k_{m})x]}{2(k_{n} + k_{m})} \Big|_{0}^{\pi}$$

$$= \frac{\sin[(k_{n} - k_{m})\pi]}{2(k_{n} - k_{m})} - \frac{\sin[(k_{n} + k_{m})\pi]}{2(k_{n} + k_{m})}$$

$$= \frac{\sin[(k_{n} - k_{m})\pi]}{2(k_{n} - k_{m})} - \frac{\sin[(k_{n} + k_{m})\pi]}{2(k_{n} + k_{m})}$$

$$(6.2.11)$$

 $= \frac{\sin(k_n \pi) \cos(k_m \pi) - \cos(k_n \pi) \sin(k_m \pi)}{2(k_n - k_m)}$

$$-\frac{\sin(k_n\pi)\cos(k_m\pi) + \cos(k_n\pi)\sin(k_m\pi)}{2(k_n + k_m)}$$
(6.2.15)
$$\int_a^b r(x)y_n y_m dx = \frac{k_n \cos(k_n\pi)\cos(k_m\pi) - k_m \cos(k_n\pi)\cos(k_m\pi)}{2(k_n - k_m)}$$

$$-\frac{k_n \cos(k_n\pi)\cos(k_m\pi) + k_m \cos(k_n\pi)\cos(k_m\pi)}{2(k_n + k_m)}$$

$$= \frac{(k_n - k_m)\cos(k_n\pi)\cos(k_m\pi)}{2(k_n - k_m)}$$

$$-\frac{(k_n + k_m)\cos(k_n\pi)\cos(k_m\pi)}{2(k_n + k_m)} = 0.$$
(6.2.17)

We have used the relationships $k_n = \tan(k_n \pi)$ and $k_m = \tan(k_m \pi)$ to simplify (6.2.15). Note, however, that if n = m,

$$\int_0^{\pi} \sin(k_n x) \sin(k_n x) dx = \frac{1}{2} \int_0^{\pi} [1 - \cos(2k_n x)] dx \qquad (6.2.18)$$

$$=\frac{\pi}{2} - \frac{\sin(2k_n\pi)}{4k_n} \tag{6.2.19}$$

$$= \frac{1}{2} [\pi - \cos^2(k_n \pi)] > 0$$
 (6.2.20)

because $\sin(2A) = 2\sin(A)\cos(A)$ and $k_n = \tan(k_n\pi)$. That is, any eigenfunction cannot be orthogonal to itself.

In closing, we note that had we defined the eigenfunction in our example as

$$y_n(x) = \frac{\sin(k_n x)}{\sqrt{[\pi - \cos^2(k_n \pi)]/2}}$$
 (6.2.21)

rather than $y_n(x) = \sin(k_n x)$, the orthogonality condition would read

$$\int_0^{\pi} y_n(x) y_m(x) dx = \begin{cases} 0, & m \neq n \\ 1, & m = n. \end{cases}$$
 (6.2.22)

This process of *normalizing* an eigenfunction so that the orthogonality condition becomes

$$\int_{a}^{b} r(x)y_{n}(x)y_{m}(x) dx = \begin{cases} 0, & m \neq n \\ 1, & m = n \end{cases}$$
 (6.2.23)

generates orthonormal eigenfunctions. We will see the convenience of doing this in the next section.

Problems

- 1. The Sturm-Liouville problem $y'' + \lambda y = 0$, y(0) = y(L) = 0 has the eigenfunction solution $y_n(x) = \sin(n\pi x/L)$. By direct integration verify the orthogonality condition (6.2.1).
- 2. The Sturm-Liouville problem $y'' + \lambda y = 0$, y'(0) = y'(L) = 0 has the eigenfunction solutions $y_0(x) = 1$ and $y_n(x) = \cos(n\pi x/L)$. By direct integration verify the orthogonality condition (6.2.1).
- 3. The Sturm-Liouville problem $y'' + \lambda y = 0$, y(0) = y'(L) = 0 has the eigenfunction solution $y_n(x) = \sin[(2n-1)\pi x/(2L)]$. By direct integration verify the orthogonality condition (6.2.1).
- 4. The Sturm-Liouville problem $y'' + \lambda y = 0$, y'(0) = y(L) = 0 has the eigenfunction solution $y_n(x) = \cos[(2n-1)\pi x/(2L)]$. By direct integration verify the orthogonality condition (6.2.1).

6.3 EXPANSION IN SERIES OF EIGENFUNCTIONS

In calculus we learned that under certain conditions we could represent a function f(x) by a linear and infinite sum of polynomials $(x-x_0)^n$. In this section we show that an analogous procedure exists for representing a piece-wise continuous function by a linear sum of eigenfunctions. These eigenfunction expansions will be used in the next three chapters to solve partial differential equations.

Let the function f(x) be defined in the interval a < x < b. We wish to reexpress f(x) in terms of the eigenfunctions $y_n(x)$ given by a regular Sturm-Liouville problem. Assuming that the function f(x) can be represented by a uniformly convergent series,⁵ we write

$$f(x) = \sum_{n=1}^{\infty} c_n y_n(x). \tag{6.3.1}$$

The orthogonality relation (6.2.1) gives us the method for computing the coefficients c_n . First we multiply both sides of (6.3.1) by $r(x)y_m(x)$, where m is a fixed integer, and then integrate from a to b. Because this

 $[\]overline{ ^5 \text{ If } S_n(x) = \sum_{k=1}^n u_k(x), \ S(x) = \lim_{n \to \infty} S_n(x) \text{ and } 0 < |S_n(x) - S(x)| < \epsilon \text{ for all } n > M > 0, \text{ the series } \sum_{k=1}^\infty u_k(x) \text{ is uniformly convergent if } M \text{ is dependent on } \epsilon \text{ alone and not } x. }$

series is uniformly convergent and $y_n(x)$ is continuous, we can integrate the series term by term or

$$\int_{a}^{b} r(x)f(x)y_{m}(x) dx = \sum_{n=1}^{\infty} c_{n} \int_{a}^{b} r(x)y_{n}(x)y_{m}(x) dx.$$
 (6.3.2)

The orthogonality relationship states that all of the terms on the right side of (6.3.2) must disappear except the one for which n = m. Thus, we are left with

$$\int_{a}^{b} r(x)f(x)y_{m}(x) dx = c_{m} \int_{a}^{b} r(x)y_{m}(x)y_{m}(x) dx$$
 (6.3.3)

or

$$c_n = \frac{\int_a^b r(x)f(x)y_n(x) dx}{\int_a^b r(x)y_n^2(x) dx},$$
 (6.3.4)

if we replace m by n in (6.3.3).

The series (6.3.1) with the coefficients found by (6.3.4) is a generalized Fourier series of the function f(x) with respect to the eigenfunction $y_n(x)$. It is called a generalized Fourier series because we have generalized the procedure of reexpressing a function f(x) by sines and cosines into one involving solutions to regular Sturm-Liouville problems. Note that if we had used an orthonormal set of eigenfunctions, then the denominator of (6.3.4) would equal one and we reduce our work by half. The coefficients c_n are the Fourier coefficients.

One of the most remarkable facts about generalized Fourier series is their applicability even when the function has a finite number of bounded discontinuities in the range [a, b]. We may formally express this fact by the following theorem:

Theorem: If both f(x) and f'(x) are piece-wise continuous in $a \le x \le b$, then f(x) can be expanded in a uniformly convergent Fourier series (6.3.1), whose coefficients c_n are given by (6.3.4). It converges to $[f(x^+) + f(x^-)]/2$ at any point x in the open interval a < x < b.

The proof is beyond the scope of this book but may be found in more advanced treatises.⁶ If we are willing to include stronger constraints,

⁶ For example, Titchmarsh, E. C., 1962: Eigenfunction Expansions Associated with Second-Order Differential Equations. Part I, Oxford University Press, Oxford, pp. 12–16.

we can make even stronger statements about convergence. For example, if we require that f(x) be a continuous function with a piece-wise continuous first derivative, then the eigenfunction expansion (6.3.1) will converge to f(x) uniformly and absolutely in [a,b] if f(x) satisfies the same boundary conditions as does $y_n(x)$.

In the case when f(x) is discontinuous, we are not merely rewriting f(x) in a new form. We are actually choosing the c_n 's so that the eigenfunctions fit f(x) in the "least squares" sense that

$$\int_{a}^{b} r(x) \left| f(x) - \sum_{n=1}^{\infty} c_n y_n(x) \right|^2 dx = 0.$$
 (6.3.5)

Consequently we should expect peculiar things, such as spurious oscillations, to occur in the neighborhood of the discontinuity. This is *Gibbs phenomena*, 8 the same phenomena discovered with Fourier series. See Section 2.2.

• Example 6.3.1

To illustrate the concept of an eigenfunction expansion, let us find the expansion for f(x) = x over the interval $0 < x < \pi$ using the solution to the regular Sturm-Liouville problem of

$$y'' + \lambda y = 0,$$
 $y(0) = y(\pi) = 0.$ (6.3.6)

This problem will arise when we solve the wave or heat equation by separation of variables in the next two chapters.

Because the eigenfunctions are $y_n(x) = \sin(nx)$, n = 1, 2, 3, ..., r(x) = 1, a = 0, and $b = \pi$, (6.3.4) gives

$$c_n = \frac{\int_0^\pi x \sin(nx) dx}{\int_0^\pi \sin^2(nx) dx} = \frac{-x \cos(nx)/n + \sin(nx)/n^2 \Big|_0^\pi}{x/2 - \sin(2nx)/(4n)\Big|_0^\pi}$$
(6.3.7)

$$= -\frac{2}{n}\cos(n\pi) = \frac{2}{n}(-1)^n. \tag{6.3.8}$$

Equation (6.3.1) then gives

$$f(x) = -2\sum_{n=1}^{\infty} \frac{(-1)^n}{n} \sin(nx). \tag{6.3.9}$$

⁷ Tolstov, G. P., 1962: Fourier Series, Dover Publishers, Mineola, NY, p. 255.

⁸ Apparently first discussed by Weyl, H., 1910: Die Gibbs'sche Erscheinung in der Theorie der Sturm-Liouvilleschen Reihen. *Rend. Circ. Mat. Palermo*, **29**, 321-323.

This particular example is in fact an example of a half-range sine expansion.

Finally we must state the values of x for which (6.3.9) is valid. At $x = \pi$ the series converges to zero while $f(\pi) = \pi$. At x = 0 both the series and the function converge to zero. Hence the series expansion (6.3.9) is valid for $0 \le x < \pi$.

• Example 6.3.2

For our second example let us find the expansion for f(x) = x over the interval $0 \le x < \pi$ using the solution to the regular Sturm-Liouville problem of

$$y'' + \lambda y = 0,$$
 $y(0) = y(\pi) - y'(\pi) = 0.$ (6.3.10)

We will encounter this problem when we solve the heat equation with radiative boundary conditions by separation of variables.

Because r(x) = 1, a = 0, $b = \pi$ and the eigenfunctions are $y_n(x) = \sin(k_n x)$, where $k_n = \tan(k_n \pi)$, (6.3.4) give

$$c_n = \frac{\int_0^{\pi} x \sin(k_n x) dx}{\int_0^{\pi} \sin^2(k_n x) dx} = \frac{\int_0^{\pi} x \sin(k_n x) dx}{\frac{1}{2} \int_0^{\pi} [1 - \cos(2k_n x)] dx}$$
(6.3.11)

$$=\frac{2\sin(k_n x)/k_n^2 - 2x\cos(k_n x)/k_n\Big|_0^{\pi}}{x - \sin(2k_n x)/(2k_n)\Big|_0^{\pi}}$$
(6.3.12)

$$=\frac{2\sin(k_n\pi)/k_n^2 - 2\pi\cos(k_n\pi)/k_n}{\pi - \sin(2k_n\pi)/(2k_n)}$$
(6.3.13)

$$=\frac{2[\cos(k_n\pi)-\pi\cos(k_n\pi)]/k_n}{\pi-\cos^2(k_n\pi)},$$
 (6.3.14)

where we have used the property that $\sin(k_n \pi) = k_n \cos(k_n \pi)$. Equation (6.3.1) then gives

$$f(x) = 2(1-\pi) \sum_{n=1}^{\infty} \frac{\cos(k_n \pi)}{k_n [\pi - \cos^2(k_n \pi)]} \sin(k_n x).$$
 (6.3.15)

Problems

- 1. The Sturm-Liouville problem $y'' + \lambda y = 0$, y(0) = y(L) = 0 has the eigenfunction solution $y_n(x) = \sin(n\pi x/L)$. Find the eigenfunction expansion for f(x) = x using this eigenfunction.
- 2. The Sturm-Liouville problem $y'' + \lambda y = 0$, y'(0) = y'(L) = 0 has the eigenfunction solutions $y_0(x) = 1$ and $y_n(x) = \cos(n\pi x/L)$. Find the eigenfunction expansion for f(x) = x using these eigenfunctions.

- 3. The Sturm-Liouville problem $y'' + \lambda y = 0$, y(0) = y'(L) = 0 has the eigenfunction solution $y_n(x) = \sin[(2n-1)\pi x/(2L)]$. Find the eigenfunction expansion for f(x) = x using this eigenfunction.
- 4. The Sturm-Liouville problem $y'' + \lambda y = 0$, y'(0) = y(L) = 0 has the eigenfunction solution $y_n(x) = \cos[(2n-1)\pi x/(2L)]$. Find the eigenfunction expansion for f(x) = x using this eigenfunction.

6.4 A SINGULAR STURM-LIOUVILLE PROBLEM: LEGENDRE'S EQUATION

In the previous sections we used solutions to a regular Sturm-Liouville problem in the eigenfunction expansion of the function f(x). The fundamental reason why we could form such an expansion was the orthogonality condition (6.2.1). This crucial property allowed us to solve for the Fourier coefficient c_n given by (6.3.4).

In the next few chapters, when we solve partial differential equations in cylindrical and spherical coordinates, we will find that f(x) must be expanded in terms of eigenfunctions from singular Sturm-Liouville problems. Is this permissible? How do we compute the Fourier coefficients in this case? The final two sections of this chapter deal with these questions by examining the two most frequently encountered singular Sturm-Liouville problems, those involving Legendre's and Bessel's equations.

We begin by determining the orthogonality condition for singular Sturm-Liouville problems. Returning to the beginning portions of Section 6.2, we combine (6.2.5) and (6.2.6) to obtain

$$(\lambda_n - \lambda_m) \int_a^b r(x) y_n y_m \, dx = [p(b) y_m'(b) y_n(b) - p(b) y_n'(b) y_m(b) - p(a) y_m'(a) y_n(a) + p(a) y_n'(a) y_m(a)].$$
(6.4.1)

From (6.4.1) the right side vanishes and we preserve orthogonality if $y_n(x)$ is finite and $p(x)y'_n(x)$ tends to zero at both endpoints. This is not the only choice but let us see where it leads.

Consider now Legendre's equation:

$$(1-x^2)\frac{d^2y}{dx^2} - 2x\frac{dy}{dx} + n(n+1)y = 0 ag{6.4.2}$$

or

$$\frac{d}{dx}\left[(1-x^2)\frac{dy}{dx}\right] + n(n+1)y = 0,$$
(6.4.3)

where we set a = -1, b = 1, $\lambda = n(n+1)$, $p(x) = 1 - x^2$, q(x) = 0, and r(x) = 1. This equation arises in the solution of partial differential



Figure 6.4.1: Born into an affluent family, Adrien-Marie Legendre's (1752-1833) modest family fortune was sufficient to allow him to devote his life to research in celestial mechanics, number theory, and the theory of elliptic functions. In July 1784 he read before the Académie des sciences his Recherches sur la figure des planètes. It is in this paper that Legendre polynomials first appeared. (Portrait courtesy of the Archives de l'Académie des sciences, Paris.)

equations involving spherical geometry. Because p(-1) = p(1) = 0, we are faced with a singular Sturm-Liouville problem. Before we can determine if any of its solutions can be used in an eigenfunction expansion, we must find them.

Equation (6.4.2) does not have a simple general solution. [If n = 0, then y(x) = 1 is a solution.] Consequently we try to solve it with the power series:

$$y(x) = \sum_{k=0}^{\infty} A_k x^k,$$
 (6.4.4)

$$y'(x) = \sum_{k=0}^{\infty} k A_k x^{k-1}$$
 (6.4.5)

and

$$y''(x) = \sum_{k=0}^{\infty} k(k-1)A_k x^{k-2}.$$
 (6.4.6)

Substituting into (6.4.2),

$$\sum_{k=0}^{\infty} k(k-1)A_k x^{k-2} + \sum_{k=0}^{\infty} \left[n(n+1) - 2k - k(k-1) \right] A_k x^k = 0, (6.4.7)$$

which equals

$$\sum_{m=2}^{\infty} m(m-1)A_m x^{m-2} + \sum_{k=0}^{\infty} [n(n+1) - k(k+1)] A_k x^k = 0. \quad (6.4.8)$$

If we define k = m + 2 in the first summation, then

$$\sum_{k=0}^{\infty} (k+2)(k+1)A_{k+2}x^k + \sum_{k=0}^{\infty} [n(n+1) - k(k+1)]A_kx^k = 0. (6.4.9)$$

Because (6.4.9) must be true for any x, each power of x must vanish separately. It then follows that

$$(k+2)(k+1)A_{k+2} = [k(k+1) - n(n+1)]A_k$$
 (6.4.10)

or

$$A_{k+2} = \frac{[k(k+1) - n(n+1)]}{(k+1)(k+2)} A_k, \tag{6.4.11}$$

where k = 0, 1, 2, ... Note that we still have the two arbitrary constants A_0 and A_1 that are necessary for the general solution of (6.4.2).

The first few terms of the solution associated with A_0 are

$$u_p(x) = 1 - \frac{n(n+1)}{2!}x^2 + \frac{n(n-2)(n+1)(n+3)}{4!}x^4 - \frac{n(n-2)(n-4)(n+1)(n+3)(n+5)}{6!}x^6 + \cdots$$
 (6.4.12)

while the first few terms associated with the A_1 coefficient are

$$v_p(x) = x - \frac{(n-1)(n+2)}{3!}x^3 + \frac{(n-1)(n-3)(n+2)(n+4)}{5!}x^5 - \frac{(n-1)(n-3)(n-5)(n+2)(n+4)(n+6)}{7!}x^7 + \cdots$$
 (6.4.13)

If n is an even positive integer (including n = 0), then the series (6.6.12) terminates with the term involving x^n : the solution is a polynomial of degree n. Similarly, if n is an odd integer, the series (6.4.13) terminates with the term involving x^n . Otherwise, for n noninteger the expressions are infinite series.

For reasons that will become apparent, we restrict ourselves to positive integers n. Actually, this includes all possible integers because the negative integer -n-1 has the same Legendre's equation and solution as the positive integer n. These polynomials are Legendre polynomials and we may compute them by the power series:

$$P_n(x) = \sum_{k=0}^{m} (-1)^k \frac{(2n-2k)!}{2^n k! (n-k)! (n-2k)!} x^{n-2k},$$
(6.4.14)

where m = n/2 or m = (n-1)/2, depending upon which is an integer. We have chosen to use (6.4.14) over (6.4.12) or (6.4.13) because (6.4.14) has the advantage that $P_n(1) = 1$. Table 6.4.1 gives the first ten Legendre polynomials.

The other solution, the infinite series, is the Legendre function of the second kind, $Q_n(x)$. Figure 6.4.2 illustrates the first four Legendre polynomials $P_n(x)$ while Figure 6.4.3 gives the first four Legendre functions of the second kind Q_n . From this figure we see that $Q_n(x)$ becomes infinite at the points $x=\pm 1$. As shown earlier, this is important because we are only interested in solutions to Legendre's equation that are finite over the interval [-1,1]. On the other hand, in problems where we exclude the points $x=\pm 1$, Legendre functions of the second kind will appear in the general solution. 10

In the case that n is not an integer, we can construct a solution¹¹ that remains finite at x = 1 but not at x = -1. Furthermore, we can

⁹ Legendre, A. M., 1785: Sur l'attraction des sphéroïdes homogénes. Mém. math. phys. présentés à l'Acad. sci. pars divers savants, 10, 411-434. The best reference on Legendre polynomials is given by Hobson, E. W., 1965: The Theory of Spherical and Ellipsoidal Harmonics, Chelsea Publishing Co., New York.

¹⁰ See Smythe, W. R., 1950: Static and Dynamic Electricity, McGraw-Hill, New York, Section 5.215 for an example.

¹¹ See Carrier, G. F., Krook, M., and Pearson, C. E., 1966: Functions of the Complex Variable: Theory and Technique, McGraw-Hill, New York, pp. 212-213.

Table 6.4.1: The First Ten Legendre Polynomials.

$$P_{0}(x) = 1$$

$$P_{1}(x) = x$$

$$P_{2}(x) = \frac{1}{2}(3x^{2} - 1)$$

$$P_{3}(x) = \frac{1}{2}(5x^{3} - 3x)$$

$$P_{4}(x) = \frac{1}{8}(35x^{4} - 30x^{2} + 3)$$

$$P_{5}(x) = \frac{1}{8}(63x^{5} - 70x^{3} + 15x)$$

$$P_{6}(x) = \frac{1}{16}(231x^{6} - 315x^{4} + 105x^{2} - 5)$$

$$P_{7}(x) = \frac{1}{16}(429x^{7} - 693x^{5} + 315x^{3} - 35x)$$

$$P_{8}(x) = \frac{1}{128}(6435x^{8} - 12012x^{6} + 6930x^{4} - 1260x^{2} + 35)$$

$$P_{9}(x) = \frac{1}{128}(12155x^{9} - 25740x^{7} + 18018x^{5} - 4620x^{3} + 315x)$$

$$P_{10}(x) = \frac{1}{256}(46189x^{10} - 109395x^{8} + 90090x^{6} - 30030x^{4} + 3465x^{2} - 63)$$

construct a solution which is finite at x = -1 but not at x = 1. Because our solutions must be finite at both endpoints so that we can use them in an eigenfunction expansion, we must reject these solutions from further consideration and are left only with Legendre polynomials. From now on, we will only consider the properties and uses of these polynomials.

Although we have the series (6.4.14) to compute $P_n(x)$, there are several alternative methods. We obtain the first method, known as Rodrigues' formula, ¹² by writing (6.4.14) in the form

$$P_n(x) = \frac{1}{2^n n!} \sum_{k=0}^n (-1)^k \frac{n!}{k!(n-k)!} \frac{(2n-2k)!}{(n-2k)!} x^{n-2k}$$
 (6.4.15)

$$= \frac{1}{2^n n!} \frac{d^n}{dx^n} \left[\sum_{k=0}^n (-1)^k \frac{n!}{k!(n-k)!} x^{2n-2k} \right]. \tag{6.4.16}$$

The last summation is the binomial expansion of $(x^2-1)^n$ so that

¹² Rodriques, O., 1816: Mémoire sur l'attraction des sphéroïdes. Correspond. l'Ecole Polytech., 3, 361-385.

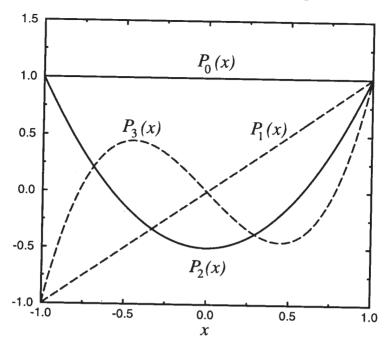


Figure 6.4.2: The first four Legendre functions of the first kind.

$$P_n(x) = \frac{1}{2^n n!} \frac{d^n}{dx^n} (x^2 - 1)^n.$$
 (6.4.17)

Another method for computing $P_n(x)$ involves the use of recurrence formulas. The first step in finding these formulas is to establish the fact that

$$(1+h^2-2xh)^{-1/2}=P_0(x)+hP_1(x)+h^2P_2(x)+\cdots \qquad (6.4.18)$$

The function $(1 + h^2 - 2xh)^{-1/2}$ is the generating function for $P_n(x)$. We obtain the expansion via the formal binomial expansion

$$(1+h^2-2xh)^{-1/2}=1+\frac{1}{2}(2xh-h^2)+\frac{1}{2}\frac{3}{2}\frac{1}{2!}(2xh-h^2)^2+\cdots (6.4.19)$$

Upon expanding the terms contained in $2x-h^2$ and grouping like powers of h,

$$(1+h^2-2xh)^{-1/2}=1+xh+(\frac{3}{2}x^2-\frac{1}{2})h^2+\cdots \qquad (6.4.20)$$

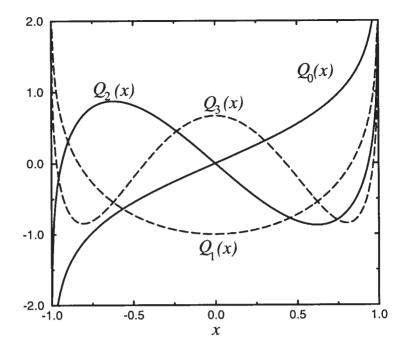


Figure 6.4.3: The first four Legendre functions of the second kind.

A direct comparison between the coefficients of each power of h and the Legendre polynomial $P_n(x)$ completes the demonstration. Note that these results hold only if |x| and |h| < 1.

Next we define $W(x,h) = (1+h^2-2xh)^{-1/2}$. A quick check shows that W(x,h) satisfies the first-order partial differential equation

$$(1 - 2xh + h^2)\frac{\partial W}{\partial h} + (h - x)W = 0.$$
 (6.4.21)

The substitution of (6.4.18) into (6.4.21) yields

$$(1 - 2xh + h^2) \sum_{n=0}^{\infty} n P_n(x) h^{n-1} + (h - x) \sum_{n=0}^{\infty} P_n(x) h^n = 0. \quad (6.4.22)$$

Setting the coefficients of h^n equal to zero, we find that

$$(n+1)P_{n+1}(x) - 2nxP_n(x) + (n-1)P_{n-1}(x) + P_{n-1}(x) - xP_n(x) = 0$$
(6.4.23)

or

$$(n+1)P_{n+1}(x) - (2n+1)xP_n(x) + nP_{n-1}(x) = 0$$
(6.4.24)

with n = 1, 2, 3, ...

Similarly, the first-order partial differential equation

$$(1 - 2xh + h^2)\frac{\partial W}{\partial x} - hW = 0 ag{6.4.25}$$

leads to

$$(1 - 2xh + h^2) \sum_{n=0}^{\infty} P'_n(x)h^n - \sum_{n=0}^{\infty} P_n(x)h^{n+1} = 0, \qquad (6.4.26)$$

which implies

$$P'_{n+1}(x) - 2xP'_n(x) + P'_{n-1}(x) - P_n(x) = 0. (6.4.27)$$

Differentiating (6.4.24), we first eliminate $P'_{n-1}(x)$ and then $P'_{n+1}(x)$ from the resulting equations and (6.4.27). This gives two further recurrence relationships:

$$P'_{n+1}(x) - xP'_n(x) - (n+1)P_n(x) = 0, \quad n = 0, 1, 2, \dots$$
 (6.4.28)

and

$$xP'_n(x) - P'_{n-1}(x) - nP_n(x) = 0, \quad n = 1, 2, 3, \dots$$
 (6.4.29)

Adding (6.4.28) and (6.4.29), we obtain the more symmetric formula

$$P'_{n+1}(x) - P'_{n-1}(x) = (2n+1)P_n(x), \qquad n = 1, 2, 3, \dots$$
(6.4.30)

Given any two of the polynomials $P_{n+1}(x)$, $P_n(x)$ and $P_{n-1}(x)$, (6.4.24) or (6.4.30) yields the third.

Having determined several methods for finding the Legendre polynomial $P_n(x)$, we now turn to the actual orthogonality condition.¹³ Consider the integral

$$J = \int_{-1}^{1} \frac{dx}{\sqrt{1 + h^2 - 2xh}} \sqrt{1 + t^2 - 2xt}, \qquad |h|, |t| < 1 \quad (6.4.31)$$

$$= \int_{-1}^{1} [P_0(x) + hP_1(x) + \dots + h^n P_n(x) + \dots]$$

$$\times [P_0(x) + tP_1(x) + \dots + t^n P_n(x) + \dots] dx \qquad (6.4.32)$$

$$= \sum_{n=0}^{\infty} \sum_{m=0}^{\infty} h^n t^m \int_{-1}^{1} P_n(x) P_m(x) dx. \qquad (6.4.33)$$

¹³ From Symons, B., 1982: Legendre polynomials and their orthogonality. *Math. Gaz.*, **66**, 152-154 with permission.

On the other hand, if $a = (1 + h^2)/2h$ and $b = (1 + t^2)/2t$, the integral J is

$$J = \int_{-1}^{1} \frac{dx}{\sqrt{1 + h^2 - 2xh}} \sqrt{1 + t^2 - 2xt}$$

$$= \frac{1}{2\sqrt{ht}} \int_{-1}^{1} \frac{dx}{\sqrt{a - x}} = \frac{1}{\sqrt{ht}} \int_{-1}^{1} \frac{\frac{1}{2} \left(\frac{1}{\sqrt{a - x}} + \frac{1}{\sqrt{b - x}}\right)}{\sqrt{a - x} + \sqrt{b - x}} dx$$

$$= -\frac{1}{\sqrt{ht}} \ln(\sqrt{a - x} + \sqrt{b - x}) \Big|_{-1}^{1} = \frac{1}{\sqrt{ht}} \ln\left(\frac{\sqrt{a + 1} + \sqrt{b + 1}}{\sqrt{a - 1} + \sqrt{b - 1}}\right).$$
(6.4.36)

But $a + 1 = (1 + h^2 + 2h)/2h = (1 + h)^2/2h$ and $a - 1 = (1 - h)^2/2h$. After a little algebra,

$$J = \frac{1}{\sqrt{ht}} \ln \left(\frac{1 + \sqrt{ht}}{1 - \sqrt{ht}} \right) = \frac{2}{\sqrt{ht}} \left(\sqrt{ht} + \frac{1}{3} \sqrt{(ht)^3} + \frac{1}{5} \sqrt{(ht)^5} + \cdots \right)$$

$$= 2 \left(1 + \frac{ht}{3} + \frac{h^2 t^2}{5} + \cdots + \frac{h^n t^n}{2n+1} + \cdots \right). \tag{6.4.38}$$

As we noted earlier, the coefficients of $h^n t^m$ in this series is $\int_{-1}^1 P_n(x) P_m(x) dx$. If we match the powers of $h^n t^m$, the orthogonality condition is

$$\int_{-1}^{1} P_n(x) P_m(x) dx = \begin{cases} 0, & m \neq n \\ \frac{2}{2n+1}, & m = n. \end{cases}$$
 (6.4.39)

With the orthogonality condition (6.4.39) we are ready to show that we can represent a function f(x), which is piece-wise differentiable in the interval (-1,1), by the series:

$$f(x) = \sum_{m=0}^{\infty} A_m P_m(x), \qquad -1 \le x \le 1.$$
 (6.4.40)

To find A_m we multiply both sides of (6.4.40) by $P_n(x)$ and integrate from -1 to 1:

$$\int_{-1}^{1} f(x) P_n(x) dx = \sum_{m=0}^{\infty} A_m \int_{-1}^{1} P_n(x) P_m(x) dx.$$
 (6.4.41)

All of the terms on the right side vanish except for n = m because of the orthogonality condition (6.4.39). Consequently, the coefficient A_n is

$$A_n \int_{-1}^{1} P_n^2(x) \, dx = \int_{-1}^{1} f(x) P_n(x) \, dx \tag{6.4.42}$$

or

$$A_n = \frac{2n+1}{2} \int_{-1}^1 f(x) P_n(x) dx.$$
 (6.4.43)

In the special case when f(x) and its first n derivatives are continuous throughout the interval (-1,1), we may use Rodrigues' formula to evaluate

$$\int_{-1}^{1} f(x) P_n(x) dx = \frac{1}{2^n n!} \int_{-1}^{1} f(x) \frac{d^n (x^2 - 1)^n}{dx^n} dx \quad (6.4.44)$$
$$= \frac{(-1)^n}{2^n n!} \int_{-1}^{1} (x^2 - 1)^n f^{(n)}(x) dx \quad (6.4.45)$$

by integrating by parts n times. Consequently,

$$A_n = \frac{2n+1}{2^{n+1}n!} \int_{-1}^{1} (1-x^2)^n f^{(n)}(x) dx.$$
 (6.4.46)

A particularly useful result follows from (6.4.46) if f(x) is a polynomial of degree k. Because all derivatives of f(x) of order n vanish identically when n > k, $A_n = 0$ if n > k. Consequently, any polynomial of degree k can be expressed as a linear combination of the first k+1 Legendre polynomials $[P_0(x), \ldots, P_k(x)]$. Another way of viewing this result is to recognize that any polynomial of degree k is an expansion in powers of x. When we expand in Legendre polynomials we are merely regrouping these powers of x into new groups that can be identified as $P_0(x), P_1(x), P_2(x), \ldots, P_k(x)$.

• Example 6.4.1

Let us use Rodrigues' formula to compute $P_2(x)$. From (6.4.17) with n = 2,

$$P_2(x) = \frac{1}{2^2 2!} \frac{d^2}{dx^2} [(x^2 - 1)^2] = \frac{1}{8} \frac{d^2}{dx^2} (x^4 - 2x^2 - 1) = \frac{1}{2} (3x^2 - 1).$$
 (6.4.47)

• Example 6.4.2

Let us compute $P_3(x)$ from a recurrence relation. From (6.4.24) with n=2,

$$3P_3(x) - 5xP_2(x) + 2P_1(x) = 0.$$
 (6.4.48)

But $P_2(x) = (3x^2 - 1)/2$ and $P_1(x) = x$, so that

$$3P_3(x) = 5xP_2(x) - 2P_1(x) = 5x[(3x^2 - 1)/2] - 2x = \frac{15}{2}x^3 - \frac{9}{2}x$$
 (6.4.49)

or

$$P_3(x) = (5x^3 - 3x)/2.$$
 (6.4.50)

• Example 6.4.3

We want to show that

$$\int_{-1}^{1} P_n(x) \, dx = 0. \tag{6.4.51}$$

From (6.4.30),

$$(2n+1)\int_{-1}^{1} P_n(x) dx = \int_{-1}^{1} [P'_{n+1}(x) - P'_{n-1}(x)] dx \qquad (6.4.52)$$

$$= P_{n+1}(x) - P_{n-1}(x)|_{-1}^{1}$$
 (6.4.53)

$$= P_{n+1}(1) - P_{n-1}(1)$$

$$-P_{n+1}(-1) + P_{n-1}(-1) = 0, (6.4.54)$$

because $P_n(1) = 1$ and $P_n(-1) = (-1)^n$.

Example 6.4.4

Let us express $f(x) = x^2$ in terms of Legendre polynomials. The results from (6.4.46) mean that we need only worry about $P_0(x)$, $P_1(x)$, and $P_2(x)$:

$$x^{2} = A_{0}P_{0}(x) + A_{1}P_{1}(x) + A_{2}P_{2}(x).$$
 (6.4.55)

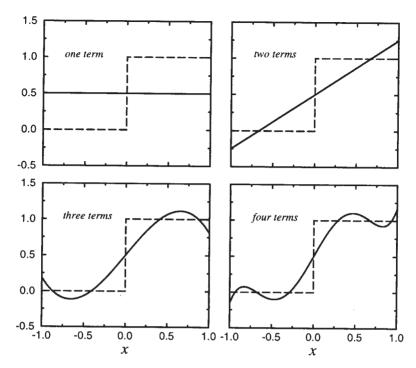


Figure 6.4.4: Representation of the function f(x) = 1 for 0 < x < 1 and 0 for -1 < x < 0 by various partial summations of its Legendre polynomial expansion. The dashed lines denote the exact function.

Substituting for the Legendre polynomials,

$$x^{2} = A_{0} + A_{1}x + \frac{1}{2}A_{2}(3x^{2} - 1)$$
 (6.4.56)

and

$$A_0 = \frac{1}{3}$$
, $A_1 = 0$ and $A_2 = \frac{2}{3}$. (6.4.57)

Example 6.4.5

Let us find the expansion in Legendre polynomials of the function:

$$f(x) = \begin{cases} 0, & -1 < x < 0 \\ 1, & 0 < x < 1. \end{cases}$$
 (6.4.58)

We could have done this expansion as a Fourier series but in the solution of partial differential equations on a sphere we must make the expansion in Legendre polynomials.

In this problem, we find that

$$A_n = \frac{2n+1}{2} \int_0^1 P_n(x) \, dx. \tag{6.4.59}$$

Therefore,

$$A_0 = \frac{1}{2} \int_0^1 1 \, dx = \frac{1}{2}, \qquad A_1 = \frac{3}{2} \int_0^1 x \, dx = \frac{3}{4}, \qquad (6.4.60)$$

$$A_2 = \frac{5}{2} \int_0^1 \frac{1}{2} (3x^2 - 1) \, dx = 0 \quad \text{and} \quad A_3 = \frac{7}{2} \int_0^1 \frac{1}{2} (5x^3 - 3x) \, dx = -\frac{7}{16}$$

$$(6.4.61)$$

so that

$$f(x) = \frac{1}{2}P_0(x) + \frac{3}{4}P_1(x) - \frac{7}{16}P_3(x) + \frac{11}{32}P_5(x) + \cdots$$
 (6.4.62)

Figure 6.4.4 illustrates the expansion (6.4.62) where we have used only the first four terms. As we add each additional term in the orthogonal expansion, the expansion fits f(x) better in the "least squares" sense of (6.3.5). The spurious oscillations arise from trying to represent a discontinuous function by four continuous, oscillatory functions. Even if we add additional terms, the spurious oscillations will persist although located nearer to the discontinuity. This is another example of Gibbs phenomena. ¹⁴ See Section 2.2.

• Example 6.4.6: Iterative solution of the radiative transfer equation

One of the fundamental equations of astrophysics is the integrodifferential equation that describes radiative transfer (the propagation of energy by radiative, rather than conductive or convective, processes) in a gas.

Consider a gas which varies in only one spatial direction that we divide into infinitesimally thin slabs. As radiation enters a slab, it is absorbed and scattered. If we assume that all of the radiation undergoes isotropic scattering, the radiative transfer equation is

$$\mu \frac{dI}{d\tau} = I - \frac{1}{2} \int_{-1}^{1} I \, d\mu, \tag{6.4.63}$$

where I is the intensity of the radiation, τ is the optical depth (a measure of the absorbing power of the gas and related to the distance that you have traveled within the gas), $\mu = \cos(\theta)$, and θ is the angle at which radiation enters the slab. In this example, we show how the Fourier-Legendre expansion¹⁵

$$I(\tau, \mu) = \sum_{n=0}^{\infty} I_n(\tau) P_n(\mu)$$
 (6.4.64)

¹⁴ Weyl, H., 1910: Die Gibbs'sche Erscheinung in der Theorie der Kugelfunktionen. Rend. Circ. Mat. Palermo, 29, 308-321.

¹⁵ Chandrasekhar, S., 1944: On the radiative equilibrium of a stellar atmosphere. *Astrophys. J.*, **99**, 180–190. Published by University of Chicago Press, ©1944.

may be used to solve (6.4.63). Here $I_n(\tau)$ is the Fourier coefficient in the Fourier-Legendre expansion involving the Legendre polynomial $P_n(\mu)$.

We begin by substituting (6.4.64) into (6.4.63),

$$\sum_{n=0}^{\infty} \frac{\left[(n+1)P_{n+1}(\mu) + nP_{n-1}(\mu) \right]}{2n+1} \frac{dI_n}{d\tau} = \sum_{n=0}^{\infty} I_n P_n(\mu) - I_0, \quad (6.4.65)$$

where we have used (6.4.24) to eliminate $\mu P_n(\mu)$. Note that only the $I_0(\tau)$ term remains after integrating because of the orthogonality condition:

$$\int_{-1}^{1} 1 \cdot P_n(\mu) \, d\mu = \int_{-1}^{1} P_0(\mu) P_n(\mu) \, d\mu = 0, \tag{6.4.66}$$

if n > 0. Equating the coefficients of the various Legendre polynomials,

$$\frac{n}{2n-1}\frac{dI_{n-1}}{d\tau} + \frac{n+1}{2n+3}\frac{dI_{n+1}}{d\tau} = I_n \tag{6.4.67}$$

for $n = 1, 2, \ldots$ and

$$\frac{dI_1}{d\tau} = 0. \tag{6.4.68}$$

Thus, the solution for I_1 is $I_1 = \text{constant} = 3F/4$, where F is the net integrated flux and an observable quantity.

For n=1,

$$\frac{dI_0}{d\tau} + \frac{2}{5} \frac{dI_2}{d\tau} = I_1 = \frac{3F}{4}.$$
 (6.4.69)

Therefore,

$$I_0 + \frac{2}{5}I_2 = \frac{3}{4}F\tau + A. \tag{6.4.70}$$

The next differential equation arises from n=2 and equals

$$\frac{2}{3}\frac{dI_1}{d\tau} + \frac{3}{7}\frac{dI_3}{d\tau} = I_2. \tag{6.4.71}$$

Because I_1 is a constant and we only retain I_0 , I_1 , and I_2 in the simplest approximation, we neglect $dI_3/d\tau$ and $I_2=0$. Thus, the simplest approximate solution is

$$I_0 = \frac{3}{4}F\tau + A$$
, $I_1 = \frac{3}{4}F$ and $I_2 = 0$. (6.4.72)

To complete our approximate solution, we must evaluate A. If we are dealing with a stellar atmosphere where we assume no external radiation incident on the star, $I(0, \mu) = 0$ for $-1 \le \mu < 0$. Therefore,

$$\int_{-1}^{1} I(\tau,\mu) P_n(\mu) \, d\mu = \sum_{m=0}^{\infty} I_m(\tau) \int_{-1}^{1} P_m(\mu) P_n(\mu) \, d\mu = \frac{2}{2n+1} I_n(\tau).$$
(6.4.73)

Taking the limit $\tau \to 0$ and using the boundary condition,

$$\frac{2}{2n+1}I_n(0) = \int_0^1 I(0,\mu)P_n(\mu) d\mu = \sum_{m=0}^\infty I_m(0) \int_0^1 P_n(\mu)P_m(\mu) d\mu.$$
(6.4.74)

Thus, we must satisfy, in principle, an infinite set of equations. For example, for n = 0, 1, and 2,

$$2I_0(0) = I_0(0) + \frac{1}{2}I_1(0) - \frac{1}{8}I_3(0) + \frac{1}{16}I_5(0) + \cdots$$
 (6.4.75)

$$\frac{2}{3}I_1(0) = \frac{1}{2}I_0(0) + \frac{1}{3}I_1(0) + \frac{1}{8}I_2(0) - \frac{1}{48}I_4(0) + \cdots$$
 (6.4.76)

and

$$\frac{2}{5}I_2(0) = \frac{1}{8}I_1(0) + \frac{1}{5}I_2(0) + \frac{1}{8}I_3(0) - \frac{5}{128}I_5(0) + \cdots$$
 (6.4.77)

Using $I_1(0) = 3F/4$,

$$\frac{1}{2}I_0(0) + \frac{1}{16}I_3(0) - \frac{1}{32}I_5(0) + \dots = \frac{3}{16}F, \tag{6.4.78}$$

$$\frac{1}{2}I_0(0) + \frac{1}{8}I_2(0) - \frac{1}{48}I_4(0) + \dots = \frac{1}{4}F$$
 (6.4.79)

and

$$\frac{2}{5}I_2(0) - \frac{1}{4}I_3(0) + \frac{5}{64}I_5(0) + \dots = \frac{3}{16}F.$$
 (6.4.80)

Of the two possible Equations (6.4.78)–(6.4.79), Chandrasekhar chose (6.4.79) from physical considerations. Thus, to first approximation, the solution is

$$I(\mu, \tau) = \frac{3}{4}F(\tau + \frac{2}{3}) + \frac{3}{4}F\mu + \cdots$$
 (6.4.81)

Better approximations can be obtained by including more terms; the interested reader is referred to the original article. In the early 1950s, Wang and Guth¹⁶ improved the procedure for finding the successive approximations and formulating the approximate boundary conditions.

Problems

Find the first three nonvanishing coefficients in the Legendre polynomial expansion for the following functions:

1.
$$f(x) = \begin{cases} 0, & -1 < x < 0 \\ x, & 0 < x < 1 \end{cases}$$
 2. $f(x) = \begin{cases} 1/(2\epsilon), & |x| < \epsilon \\ 0, & \epsilon < |x| < 1 \end{cases}$

3.
$$f(x) = |x|, |x| < 1$$
 4. $f(x) = x^3, |x| < 1$

5.
$$f(x) = \begin{cases} -1, & -1 < x < 0 \\ 1, & 0 < x < 1 \end{cases}$$
 6. $f(x) = \begin{cases} -1, & -1 < x < 0 \\ x, & 0 < x < 1 \end{cases}$

Wang, M. C. and Guth, E., 1951: On the theory of multiple scattering, particularly of charged particles. *Phys. Rev.*, Ser. 2, 84, 1092-1111.

- 7. Use Rodrigues' formula to show that $P_4(x) = \frac{1}{8}(35x^4 30x^2 + 3)$.
- 8. Given $P_5(x) = \frac{63}{8}x^5 \frac{70}{8}x^3 + \frac{15}{8}x$ and $P_4(x)$ from problem 7, use the recurrence formula for $P_{n+1}(x)$ to find $P_6(x)$.
- 9. Show that (a) $P_n(1) = 1$, (b) $P_n(-1) = (-1)^n$, (c) $P_{2n+1}(0) = 0$ and (d) $P_{2n}(0) = (-1)^n (2n)!/(2^{2n}n!n!)$.
- 10. Prove that

$$\int_{x}^{1} P_{n}(t) dt = \frac{1}{2n+1} [P_{n-1}(x) - P_{n+1}(x)].$$

11. Given¹⁷

$$P_n[\cos(\theta)] = \frac{2}{\pi} \int_0^\theta \frac{\cos[(n+\frac{1}{2})x]}{\sqrt{2[\cos(x) - \cos(\theta)]}} dx$$
$$= \frac{2}{\pi} \int_\theta^\pi \frac{\sin[(n+\frac{1}{2})x]}{\sqrt{2[\cos(\theta) - \cos(x)]}} dx,$$

show that the following generalized Fourier series hold:

$$\frac{H(\theta - t)}{\sqrt{2\cos(t) - 2\cos(\theta)}} = \sum_{n=0}^{\infty} P_n[\cos(\theta)] \cos\left[\left(n + \frac{1}{2}\right)t\right], \quad 0 \le t < \theta \le \pi,$$

if we use the eigenfunction $y_n(x) = \cos\left[\left(n + \frac{1}{2}\right)x\right]$, $0 < x < \pi$, r(x) = 1 and H() is Heaviside's step function, and

$$\frac{H(t-\theta)}{\sqrt{2\cos(\theta)-2\cos(t)}} = \sum_{n=0}^{\infty} P_n[\cos(\theta)] \sin\left[\left(n+\frac{1}{2}\right)t\right], \quad 0 \le \theta < t \le \pi,$$

if we use the eigenfunction $y_n(x) = \sin\left[\left(n + \frac{1}{2}\right)x\right]$, $0 < x < \pi$, r(x) = 1 and H() is Heaviside's step function.

12. The series given in problem 11 are also expansions in Legendre polynomials. In that light, show that

$$\int_0^t \frac{P_n[\cos(\theta)] \sin(\theta)}{\sqrt{2\cos(\theta) - 2\cos(t)}} d\theta = \frac{\sin\left[\left(n + \frac{1}{2}\right)t\right]}{n + \frac{1}{2}}$$

and

$$\int_{t}^{\pi} \frac{P_{n}[\cos(\theta)] \sin(\theta)}{\sqrt{2\cos(t) - 2\cos(\theta)}} d\theta = \frac{\cos\left[\left(n + \frac{1}{2}\right)t\right]}{n + \frac{1}{2}},$$

where $0 < t < \pi$.

¹⁷ Hobson, E. W., 1965: The Theory of Spherical and Ellipsoidal Harmonics, Chelsea Publishing Co., New York, pp. 26-27.

6.5 ANOTHER SINGULAR STURM-LIOUVILLE PROBLEM: BESSEL'S EQUATION

In the previous section we discussed the solutions to Legendre's equation, especially with regard to their use in orthogonal expansions. In the section we consider another classic equation, Bessel's equation¹⁸

$$x^{2}y'' + xy' + (\mu^{2}x^{2} - n^{2})y = 0$$
 (6.5.1)

or

$$\frac{d}{dx}\left(x\frac{dy}{dx}\right) + \left(\mu^2 x - \frac{n^2}{x}\right)y = 0. \tag{6.5.2}$$

Once again, our ultimate goal is the use of its solutions in orthogonal expansions. These orthogonal expansions, in turn, are used in the solution of partial differential equations in cylindrical coordinates.

A quick check of Bessel's equation shows that it conforms to the canonical form of the Sturm-Liouville problem: p(x) = x, $q(x) = -n^2/x$, r(x) = x, and $\lambda = \mu^2$. Restricting our attention to the interval [0, L], the Sturm-Liouville problem involving (6.5.2) is singular because p(0) = 0. From (6.4.1) in the previous section, the eigenfunctions to a singular Sturm-Liouville problem will still be orthogonal over the interval [0, L] if (1) y(x) is finite and xy'(x) is zero at x = 0, and (2) y(x) satisfies the homogeneous boundary condition (6.1.2) at x = L. Consequently, we will only seek solutions that satisfy these conditions.

We cannot write down the solution to Bessel's equation in a simple closed form; as in the case with Legendre's equation, we must find the solution by power series. Because we intend to make the expansion about x = 0 and this point is a regular singular point, we must use the method of Frobenius, where n is an integer. Moreover, because the quantity n^2 appears in (6.5.2), we may take n to be nonnegative without any loss of generality.

To simplify matters, we first find the solution when $\mu=1$; the solution for $\mu\neq 1$ follows by substituting μx for x. Consequently, we seek solutions of the form

$$y(x) = \sum_{k=0}^{\infty} B_k x^{2k+s},$$
 (6.5.3)

¹⁸ Bessel, F. W., 1824: Untersuchung des Teils der planetarischen Störungen, welcher aus der Bewegung der Sonne entsteht. Abh. d. K. Akad. Wiss. Berlin, 1-52. See Dutka, J., 1995: On the early history of Bessel functions. Arch. Hist. Exact Sci., 49, 105-134. The classic reference on Bessel functions is Watson, G. N., 1966: A Treatise on the Theory of Bessel Functions, Cambridge University Press, Cambridge.

¹⁹ This case is much simpler than for arbitrary n. See Hildebrand, F. B., 1962: Advanced Calculus for Applications. Prentice-Hall, Englewood Cliffs, NJ, Section 4.8.




Figure 6.5.1: It was Friedrich William Bessel's (1784–1846) apprenticeship to the famous mercantile firm of Kulenkamp that ignited his interest in mathematics and astronomy. As the founder of the German school of practical astronomy, Bessel discovered his functions while studying the problem of planetary motion. Bessel functions arose as coefficients in one of the series that described the gravitational interaction between the sun and two other planets in elliptic orbit. (Portrait courtesy of Photo AKG, London.)

$$y'(x) = \sum_{k=0}^{\infty} (2k+s)B_k x^{2k+s-1}$$
 (6.5.4)

and

$$y''(x) = \sum_{k=0}^{\infty} (2k+s)(2k+s-1)B_k x^{2k+s-2},$$
 (6.5.5)

where we formally assume that we can interchange the order of differentiation and summation. The substitution of (6.5.3)–(6.5.5) into (6.5.1)

with $\mu = 1$ yields

$$\sum_{k=0}^{\infty} (2k+s)(2k+s-1)B_k x^{2k+s} + \sum_{k=0}^{\infty} (2k+s)B_k x^{2k+s} + \sum_{k=0}^{\infty} B_k x^{2k+s+2} - n^2 \sum_{k=0}^{\infty} B_k x^{2k+s} = 0$$
 (6.5.6)

or

$$\sum_{k=0}^{\infty} [(2k+s)^2 - n^2] B_k x^{2k} + \sum_{k=0}^{\infty} B_k x^{2k+2} = 0.$$
 (6.5.7)

If we explicitly separate the k = 0 term from the other terms in the first summation in (6.5.7),

$$(s^{2}-n^{2})B_{0}+\sum_{m=1}^{\infty}[(2m+s)^{2}-n^{2}]B_{m}x^{2m}+\sum_{k=0}^{\infty}B_{k}x^{2k+2}=0. (6.5.8)$$

We now change the dummy integer in the first summation of (6.5.8) by letting m = k + 1 so that

$$(s^{2} - n^{2})B_{0} + \sum_{k=0}^{\infty} \{ [(2k + s + 2)^{2} - n^{2}]B_{k+1} + B_{k} \} x^{2k+2} = 0.$$
 (6.5.9)

Because (6.5.9) must be true for all x, each power of x must vanish identically. This yields $s = \pm n$ and

$$[(2k+s+2)^2 - n^2]B_{k+1} + B_k = 0. (6.5.10)$$

Since the difference of the larger indicial root from the lower root equals the integer 2n, we are only guaranteed a power series solution of the form (6.5.3) for s = n. If we use this indicial root and the recurrence formula (6.5.10), this solution, known as the Bessel function of the first kind of order n and denoted by $J_n(x)$, is

$$J_n(x) = \sum_{k=0}^{\infty} \frac{(-1)^k (x/2)^{n+2k}}{k!(n+k)!}.$$
 (6.5.11)

To find the second general solution to Bessel's equation, the one corresponding to s = -n, the most economical method²⁰ is to express it in terms of partial derivatives of $J_n(x)$ with respect to its order n:

$$Y_n(x) = \left[\frac{\partial J_{\nu}(x)}{\partial \nu} - (-1)^n \frac{\partial J_{-\nu}(x)}{\partial \nu} \right]_{\nu=n}.$$
 (6.5.12)

²⁰ See Watson, G. N., 1966: A Treatise on the Theory of Bessel Functions, Cambridge University Press, Cambridge, Section 3.5 for the derivation.

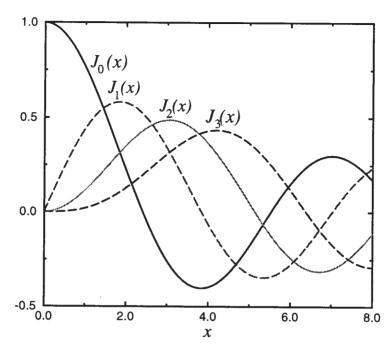


Figure 6.5.2: The first four Bessel functions of the first kind over $0 \le x \le 8$.

Upon substituting the power series representation (6.5.11) into (6.5.12),

$$Y_n(x) = \frac{2}{\pi} J_n(x) \ln(x/2) - \frac{1}{\pi} \sum_{k=0}^{n-1} \frac{(n-k-1)!}{k!} \left(\frac{x}{2}\right)^{2k-n}$$
$$-\frac{1}{\pi} \sum_{k=0}^{\infty} \frac{(-1)^k (x/2)^{n+2k}}{k! (n+k)!} [\psi(k+1) + \psi(k+n+1)], \quad (6.5.13)$$

where

$$\psi(m+1) = -\gamma + 1 + \frac{1}{2} + \dots + \frac{1}{m}, \tag{6.5.14}$$

 $\psi(1) = -\gamma$ and γ is Euler's constant (0.5772157). In the case n = 0, the first sum in (6.5.13) disappears. This function $Y_n(x)$ is Neumann's Bessel function of the second kind of order n. Consequently, the general solution to (6.5.1) is

$$y(x) = AJ_n(\mu x) + BY_n(\mu x).$$
 (6.5.15)

Figure 6.5.2 illustrates the functions $J_0(x)$, $J_1(x)$, $J_2(x)$, and $J_3(x)$ while Figure 6.5.3 gives $Y_0(x)$, $Y_1(x)$, $Y_2(x)$, and $Y_3(x)$.

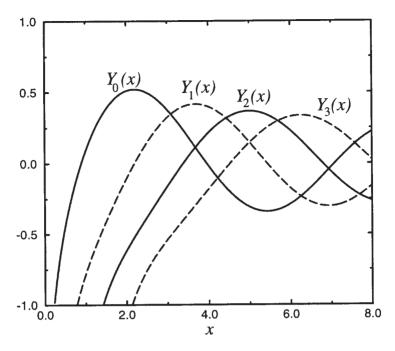


Figure 6.5.3: The first four Bessel functions of the second kind over $0 \le x \le 8$.

An equation which is very similar to (6.5.1) is

$$x^{2}\frac{d^{2}y}{dx^{2}} + x\frac{dy}{dx} - (n^{2} + x^{2})y = 0.$$
 (6.5.16)

It arises in the solution of partial differential equations in cylindrical coordinates. If we substitute ix = t (where $i = \sqrt{-1}$) into (6.5.16), it becomes Bessel's equation:

$$t^{2}\frac{d^{2}y}{dt^{2}} + t\frac{dy}{dt} + (t^{2} - n^{2})y = 0.$$
 (6.5.17)

Consequently, we may immediately write the solution to (6.5.16) as

$$y(x) = c_1 J_n(ix) + c_2 Y_n(ix), (6.5.18)$$

if n is an integer. Traditionally the solution to (6.5.16) has been written

$$y(x) = c_1 I_n(x) + c_2 K_n(x)$$
 (6.5.19)

rather than in terms of $J_n(ix)$ and $Y_n(ix)$, where

$$I_n(x) = \sum_{k=0}^{\infty} \frac{(x/2)^{2k+n}}{k!(k+n)!}$$
 (6.5.20)

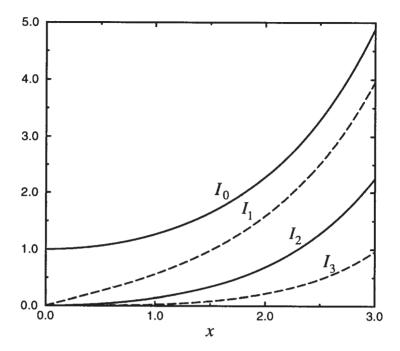


Figure 6.5.4: The first four modified Bessel functions of the first kind over $0 \le x \le 3$.

and

$$K_n(x) = \frac{\pi}{2} i^{n+1} \left[J_n(ix) + i Y_n(ix) \right]. \tag{6.5.21}$$

The function $I_n(x)$ is the modified Bessel function of the first kind, of order n, while $K_n(x)$ is the modified Bessel function of the second kind, of order n. Figure 6.5.4 illustrates $I_0(x)$, $I_1(x)$, $I_2(x)$, and $I_3(x)$ while in Figure 6.5.5 $K_0(x)$, $K_1(x)$, $K_2(x)$, and $K_3(x)$ have been graphed. Note that $K_n(x)$ has no real zeros while $I_n(x)$ equals zero only at x = 0 for $n \ge 1$.

As our derivation suggests, modified Bessel functions are related to ordinary Bessel functions via complex variables. In particular, $J_n(iz) = i^n I_n(z)$ and $I_n(iz) = i^n J_n(z)$ for z complex.

Although we have found solutions to Bessel's equation (6.5.1), as well as (6.5.16), can we use any of them in an eigenfunction expansion? From Figures 6.5.2-6.5.5 we see that $J_n(x)$ and $I_n(x)$ remain finite at x = 0 while $Y_n(x)$ and $K_n(x)$ do not. Furthermore, the products $xJ'_n(x)$ and $xI'_n(x)$ tend to zero at x = 0. Thus, both $J_n(x)$ and $I_n(x)$ satisfy the first requirement of an eigenfunction for a Fourier-Bessel expansion.

What about the second condition that the eigenfunction must satisfy the homogeneous boundary condition (6.1.2) at x = L? From Figure 6.5.4 we see that $I_n(x)$ can never satisfy this condition while from Fig-

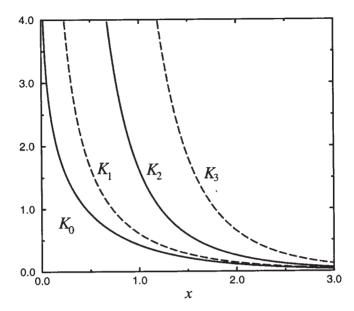


Figure 6.5.5: The first four modified Bessel functions of the second kind over $0 \le x \le 3$.

ure 6.5.2 $J_n(x)$ can. For that reason, we discard $I_n(x)$ from further consideration and continue our analysis only with $J_n(x)$.

Before we can derive the expressions for a Fourier-Bessel expansion, we need to find how $J_n(x)$ is related to $J_{n+1}(x)$ and $J_{n-1}(x)$. Assuming that n is a positive integer, we multiply the series (6.5.11) by x^n and then differentiate with respect to x. This gives

$$\frac{d}{dx}\left[x^n J_n(x)\right] = \sum_{k=0}^{\infty} \frac{(-1)^k (2n+2k) x^{2n+2k-1}}{2^{n+2k} k! (n+k)!} \tag{6.5.22}$$

$$=x^{n}\sum_{k=0}^{\infty}\frac{(-1)^{k}(x/2)^{n-1+2k}}{k!(n-1+k)!}$$
 (6.5.23)

$$=x^n J_{n-1}(x) (6.5.24)$$

or

$$\frac{d}{dx} [x^n J_n(x)] = x^n J_{n-1}(x)$$
 (6.5.25)

for $n = 1, 2, 3, \dots$ Similarly, multiplying (6.5.11) by x^{-n} , we find that

$$\frac{d}{dx} \left[x^{-n} J_n(x) \right] = -x^{-n} J_{n+1}(x)$$
 (6.5.26)

for $n = 0, 1, 2, 3, \ldots$ If we now carry out the differentiation on (6.5.25) and (6.5.26) and divide by the factors $x^{\pm n}$, we have that

$$J'_n(x) + \frac{n}{x}J_n(x) = J_{n-1}(x)$$
 (6.5.27)

and

$$J'_n(x) - \frac{n}{x}J_n(x) = -J_{n+1}(x). \tag{6.5.28}$$

Equations (6.3.27)-(6.3.28) immediately yield the recurrence relationships

$$J_{n-1}(x) + J_{n+1}(x) = \frac{2n}{x} J_n(x)$$
 (6.5.29)

and

$$J_{n-1}(x) - J_{n+1}(x) = 2J'_n(x)$$
 (6.5.30)

for n = 1, 2, 3, ... For n = 0, we replace (6.5.30) by $J'_0(x) = -J_1(x)$.

Let us now construct a Fourier-Bessel series. The exact form of the expansion depends upon the boundary condition at x=L. There are three possible cases. One of them is the requirement that y(L)=0 and results in the condition that $J_n(\mu_k L)=0$. Another condition is y'(L)=0 and gives $J'_n(\mu_k L)=0$. Finally, if hy(L)+y'(L)=0, then $hJ_n(\mu_k L)+\mu_k J'_n(\mu_k L)=0$. In all of these cases, the eigenfunction expansion is the same, namely

$$f(x) = \sum_{k=1}^{\infty} A_k J_n(\mu_k x),$$
 (6.5.31)

where μ_k is the kth positive solution of either $J_n(\mu_k L) = 0$, $J'_n(\mu_k L) = 0$ or $hJ_n(\mu_k L) + \mu_k J'_n(\mu_k L) = 0$.

We now need a mechanism for computing A_k . We begin by multiplying (6.5.31) by $xJ_n(\mu_m x) dx$ and integrate from 0 to L. This yields

$$\sum_{k=1}^{\infty} A_k \int_0^L x J_n(\mu_k x) J(\mu_m x) \, dx = \int_0^L x f(x) J_n(\mu_m x) \, dx. \quad (6.5.32)$$

From the general orthogonality condition (6.2.1),

$$\int_0^L x J_n(\mu_k x) J_n(\mu_m x) dx = 0$$
 (6.5.33)

if $k \neq m$. Equation (6.5.32) then simplifies to

$$A_m \int_0^L x J_n^2(\mu_m x) \, dx = \int_0^L x f(x) J_n(\mu_m x) \, dx \tag{6.5.34}$$

or

$$A_k = \frac{1}{C_k} \int_0^L x f(x) J_n(\mu_k x) dx,$$
 (6.5.35)

where

$$C_k = \int_0^L x J_n^2(\mu_k x) \, dx \tag{6.5.36}$$

and k has replaced m in (6.5.34).

The factor C_k depends upon the nature of the boundary conditions at x = L. In all cases we start from Bessel's equation

$$[xJ'_n(\mu_k x)]' + \left(\mu_k^2 x - \frac{n^2}{x}\right)J_n(\mu_k x) = 0.$$
 (6.5.37)

If we multiply both sides of (6.5.37) by $2xJ'_n(\mu_k x)$, the resulting equation is

$$\left(\mu_k^2 x^2 - n^2\right) \left[J_n^2(\mu_k x)\right]' = -\frac{d}{dx} \left[x J_n'(\mu_k x)\right]^2. \tag{6.5.38}$$

An integration of (6.5.38) from 0 to L, followed by the subsequent use of integration by parts, results in

$$(\mu_k^2 x^2 - n^2) J_n^2(\mu_k x) \Big|_0^L - 2\mu_k^2 \int_0^L x J_n^2(\mu_k x) \, dx = -\left[x J_n'(\mu_k x) \right]_0^2 \Big|_0^L.$$
(6.5.39)

Because $J_n(0) = 0$ for n > 0, $J_0(0) = 1$ and $xJ'_n(x) = 0$ at x = 0, the contribution from the lower limits vanishes. Thus,

$$C_k = \int_0^L x J_n^2(\mu_k x) \, dx \tag{6.5.40}$$

$$=\frac{1}{2\mu_k^2}\bigg[(\mu_k^2L^2-n^2)J_n^2(\mu_kL)+L^2{J_n'}^2(\mu_kL)\bigg]. \quad \ (\mathbf{6.5.41})$$

Because

$$J'_n(\mu_k x) = -\frac{n}{x} J_n(\mu_k x) - \mu_k J_{n+1}(\mu_k x)$$
 (6.5.42)

from (6.5.28), C_k becomes

$$C_k = \frac{1}{2}L^2 J_{n+1}^2(\mu_k L),$$
 (6.5.43)

if $J_n(\mu_k L) = 0$. Otherwise, if $J'_n(\mu_k L) = 0$, then

$$C_k = \frac{\mu_k^2 L^2 - n^2}{2\mu_k^2} J_n^2(\mu_k L).$$
 (6.5.44)

Finally,

$$C_k = \frac{\mu_k^2 L^2 - n^2 + h^2 L^2}{2\mu_k^2} J_n^2(\mu_k L),$$
 (6.5.45)

if $\mu_k J_n'(\mu_k L) = -h J_n(\mu_k L)$.

All of the preceding results must be slightly modified when n=0 and the boundary condition is $J_0'(\mu_k L)=0$ or $\mu_k J_1(\mu_k L)=0$. This modification results from the additional eigenvalue $\mu_0=0$ being present and we must add the extra term A_0 to the expansion. For this case the series reads

$$f(x) = A_0 + \sum_{k=1}^{\infty} A_k J_0(\mu_k x), \qquad (6.5.46)$$

where the equation for finding A_0 is

$$A_0 = \frac{2}{L^2} \int_0^L f(x) x \, dx \tag{6.5.47}$$

and (6.5.35) and (6.5.44) with n = 0 give the remaining coefficients.

• Example 6.5.1

Starting with Bessel's equation, we want to show that the solution to

$$y'' + \frac{1 - 2a}{x}y' + \left(b^2c^2x^{2c - 2} + \frac{a^2 - n^2c^2}{x^2}\right)y = 0$$
 (6.5.48)

is

$$y(x) = Ax^{a}J_{n}(bx^{c}) + Bx^{a}Y_{n}(bx^{c}), (6.5.49)$$

provided that $bx^c > 0$ so that $Y_n(bx^c)$ exists.

The general solution to

$$\xi^2 \frac{d^2 \eta}{d\xi^2} + \xi \frac{d\eta}{d\xi} + (\xi^2 - n^2)\eta = 0$$
 (6.5.50)

is

$$\eta = AJ_n(\xi) + BY_n(\xi).$$
(6.5.51)

If we now let $\eta = y(x)/x^a$ and $\xi = bx^c$, then

$$\frac{d}{d\xi} = \frac{dx}{d\xi} \frac{d}{dx} = \frac{x^{1-c}}{bc} \frac{d}{dx},\tag{6.5.52}$$

$$\frac{d^2}{d\xi^2} = \frac{x^{2-2c}}{b^2c^2} \frac{d^2}{dx^2} - \frac{(c-1)x^{1-2c}}{b^2c^2} \frac{d}{dx},$$
 (6.5.53)

$$\frac{d}{dx}\left(\frac{y}{x^a}\right) = \frac{1}{x^a}\frac{dy}{dx} - \frac{a}{x^{a+1}}y\tag{6.5.54}$$

and

$$\frac{d^2}{dx^2} \left(\frac{y}{x^a} \right) = \frac{1}{x^a} \frac{d^2 y}{dx^2} - \frac{2a}{x^{a+1}} \frac{dy}{dx} + \frac{a(1+a)}{x^{a+2}} y. \tag{6.5.55}$$

Substituting (6.5.52)-(6.5.55) into (6.5.51) and simplifying, yields the desired result.

• Example 6.5.2

We want to show that

$$x^{2}J_{n}''(x) = (n^{2} - n - x^{2})J_{n}(x) + xJ_{n+1}(x).$$
 (6.5.56)

From (6.5.28),

$$J'_n(x) = -\frac{n}{x} J_n(x) - J_{n+1}(x), \tag{6.5.57}$$

$$J_n''(x) = -\frac{n}{x^2}J_n(x) + \frac{n}{x}J_n'(x) - J_{n+1}'(x)$$
 (6.5.58)

and

$$J_n''(x) = -\frac{n}{x^2} J_n(x) + \frac{n}{x} \left[\frac{n}{x} J_n(x) - J_{n+1}(x) \right] - \left[J_n(x) - \frac{n+1}{x} J_{n+1}(x) \right]$$
(6.5.59)

after using (6.5.27) and (6.5.28). Simplifying,

$$J_n''(x) = \left(\frac{n^2 - n}{x^2} - 1\right) J_n(x) + \frac{J_{n+1}(x)}{x}.$$
 (6.5.60)

After multiplying (6.5.60) by x^2 , we obtain (6.5.56).

• Example 6.5.3

Show that

$$\int_0^a x^5 J_2(x) \, dx = a^5 J_3(a) - 2a^4 J_4(a). \tag{6.5.61}$$

We begin by integrating (6.5.61) by parts. If $u=x^2$ and $dv=x^3J_2(x)\,dx$, then

$$\int_0^a x^5 J_2(x) \, dx = \left. x^5 J_3(x) \right|_0^a - 2 \int_0^a x^4 J_3(x) \, dx, \tag{6.5.62}$$

because $d[x^3J_3(x)]/dx = x^2J_2(x)$ by (6.5.25). Finally, since $x^4J_3(x) = d[x^4J_4(x)]/dx$ by (6.5.25),

$$\int_0^a x^5 J_2(x) dx = a^5 J_3(a) - 2x^4 J_4(x) \Big|_0^a = a^5 J_3(a) - 2a^4 J_4(a). \quad (6.5.63)$$

• Example 6.5.4

Let us expand f(x) = x, 0 < x < 1, in the series

$$f(x) = \sum_{k=1}^{\infty} A_k J_1(\mu_k x), \tag{6.5.64}$$

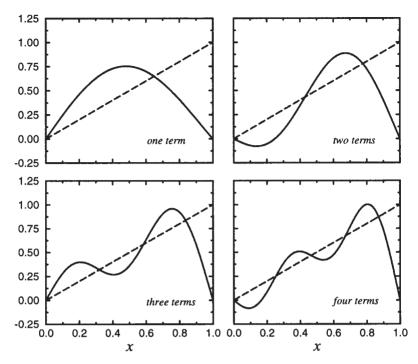


Figure 6.5.6: The Fourier-Bessel series representation (6.5.68) for f(x) = x, 0 < x < 1, when we truncate the series so that it includes only the first, first two, first three, and first four terms.

where μ_k denotes the kth zero of $J_1(\mu)$. From (6.5.35) and (6.5.43),

$$A_k = \frac{2}{J_2^2(\mu_k)} \int_0^1 x^2 J_1(\mu_k x) dx.$$
 (6.5.65)

However, from (6.5.25),

$$\frac{d}{dx} \left[x^2 J_2(x) \right] = x^2 J_1(x), \tag{6.5.66}$$

if n = 2. Therefore, (6.5.65) becomes

$$A_k = \frac{2x^2J_2(x)}{\mu_k^3J_2^2(\mu_k)}\bigg|_0^{\mu_k} = \frac{2}{\mu_kJ_2(\mu_k)}$$
 (6.5.67)

and the resulting expansion is

$$x = 2\sum_{k=1}^{\infty} \frac{J_1(\mu_k x)}{\mu_k J_2(\mu_k)}, \qquad 0 < x < 1.$$
 (6.5.68)

Figure 6.5.6 shows the Fourier-Bessel expansion of f(x) = x in truncated form when we only include one, two, three, and four terms.

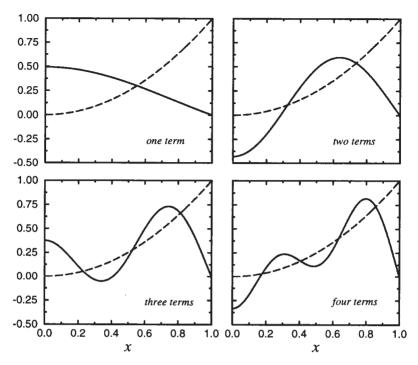


Figure 6.5.7: The Fourier-Bessel series representation (6.5.79) for $f(x) = x^2$, 0 < x < 1, when we truncate the series so that it includes only the first, first two, first three, and first four terms.

• Example 6.5.5

Let us expand the function $f(x) = x^2$, 0 < x < 1, in the series

$$f(x) = \sum_{k=1}^{\infty} A_k J_0(\mu_k x), \qquad (6.5.69)$$

where μ_k denotes the kth positive zero of $J_0(\mu)$. From (6.5.35) and (6.5.43),

$$A_k = \frac{2}{J_1^2(\mu_k)} \int_0^1 x^3 J_0(\mu_k x) dx.$$
 (6.5.70)

If we let $t = \mu_k x$, the integration (6.5.70) becomes

$$A_k = \frac{2}{\mu_k^4 J_1^2(\mu_k)} \int_0^{\mu_k} t^3 J_0(t) dt.$$
 (6.5.71)

We now let $u=t^2$ and $dv=tJ_0(t)\,dt$ so that integration by parts results in

$$A_{k} = \frac{2}{\mu_{k}^{4} J_{1}^{2}(\mu_{k})} \left[t^{3} J_{1}(t) \Big|_{0}^{\mu_{k}} - 2 \int_{0}^{\mu_{k}} t^{2} J_{1}(t) dt \right]$$

$$= \frac{2}{\mu_{k}^{4} J_{1}^{2}(\mu_{k})} \left[\mu_{k}^{3} J_{1}(\mu_{k}) - 2 \int_{0}^{\mu_{k}} t^{2} J_{1}(t) dt \right],$$

$$(6.5.72)$$

because $v = tJ_1(t)$ from (6.5.25). If we integrate by parts once more, we find that

$$A_k = \frac{2}{\mu_k^4 J_1^2(\mu_k)} \left[\mu_k^3 J_1(\mu_k) - 2\mu_k^2 J_2(\mu_k) \right]$$
 (6.5.74)

$$= \frac{2}{J_1^2(\mu_k)} \left[\frac{J_1(\mu_k)}{\mu_k} - \frac{2J_2(\mu_k)}{\mu_k^2} \right]. \tag{6.5.75}$$

However, from (6.5.29) with n = 1,

$$J_1(\mu_k) = \frac{1}{2}\mu_k \left[J_2(\mu_k) + J_0(\mu_k) \right] \tag{6.5.76}$$

or

$$J_2(\mu_k) = \frac{2J_1(\mu_k)}{\mu_k},\tag{6.5.77}$$

because $J_0(\mu_k) = 0$. Therefore,

$$A_k = \frac{2(\mu_k^2 - 4)J_1(\mu_k)}{\mu_k^3 J_1^2(\mu_k)}$$
 (6.5.78)

and

$$x^{2} = 2 \sum_{k=1}^{\infty} \frac{(\mu_{k}^{2} - 4)J_{0}(\mu_{k}x)}{\mu_{k}^{3}J_{1}(\mu_{k})}, \qquad 0 < x < 1.$$
 (6.5.79)

Figure 6.5.7 shows the representation of x^2 by the Fourier-Bessel series (6.5.79) when we truncate it so that it includes only one, two, three, or four terms. As we add each additional term in the orthogonal expansion, the expansion fits f(x) better in the "least squares" sense of (6.3.5).

Problems

1. Show from the series solution that

$$\frac{d}{dx}\left[J_0(kx)\right] = -kJ_1(kx).$$

From the recurrence formulas, show these following relations:

$$2J_0''(x) = J_2(x) - J_0(x)$$

$$J_2(x) = J_0''(x) - J_0'(x)/x$$

$$J_0'''(x) = \frac{J_0(x)}{x} + \left(\frac{2}{x^2} - 1\right)J_0'(x)$$

$$\frac{J_2(x)}{J_1(x)} = \frac{1}{x} - \frac{J_0''(x)}{J_0'(x)} = \frac{2}{x} - \frac{J_0(x)}{J_1(x)} = \frac{2}{x} + \frac{J_0(x)}{J_0'(x)}$$

$$J_4(x) = \left(\frac{48}{x^3} - \frac{8}{x}\right)J_1(x) - \left(\frac{24}{x^2} - 1\right)J_0(x)$$

$$J_{n+2}(x) = \left[2n+1 - \frac{2n(n^2-1)}{x^2}\right]J_n(x) + 2(n+1)J_n''(x)$$

8.

$$J_3(x) = \left(\frac{8}{x^2} - 1\right) J_1(x) - \frac{4}{x} J_0(x)$$

9.

$$4J_n''(x) = J_{n-2}(x) - 2J_n(x) + J_{n+2}(x)$$

10. Show that the maximum and minimum values of $J_n(x)$ occur when

$$x = \frac{nJ_n(x)}{J_{n+1}(x)}, \quad x = \frac{nJ_n(x)}{J_{n-1}(x)}, \quad \text{and} \quad J_{n-1}(x) = J_{n+1}(x).$$

Show that

11.

$$\frac{d}{dx} \left[x^2 J_3(2x) \right] = -x J_3(2x) + 2x^2 J_2(2x)$$

12.

$$\frac{d}{dx} \left[x J_0(x^2) \right] = J_0(x^2) - 2x^2 J_1(x^2)$$

$$\int x^3 J_2(3x) \, dx = \frac{1}{3} x^3 J_3(3x) + C$$

14.

$$\int x^{-2} J_3(2x) \, dx = -\frac{1}{2} x^{-2} J_2(2x) + C$$

15.

$$\int x \ln(x) J_0(x) \, dx = J_0(x) + x \ln(x) J_1(x) + C$$

16.

$$\int_0^a x J_0(kx) \, dx = \frac{a^2 J_1(ka)}{ka}$$

17.

$$\int_0^1 x(1-x^2)J_0(kx)\,dx = \frac{4}{k^3}J_1(k) - \frac{2}{k^2}J_0(k)$$

18.

$$\int_0^1 x^3 J_0(kx) \, dx = \frac{k^2 - 4}{k^3} J_1(k) + \frac{2}{k^2} J_0(k)$$

19. Show that

$$1 = 2\sum_{k=1}^{\infty} \frac{J_0(\mu_k x)}{\mu_k J_1(\mu_k)}, \qquad 0 < x < 1,$$

where μ_k is the kth positive root of $J_0(\mu) = 0$.

20. Show that

$$\frac{1-x^2}{8} = \sum_{k=1}^{\infty} \frac{J_0(\mu_k x)}{\mu_k^3 J_1(\mu_k)}, \qquad 0 < x < 1,$$

where μ_k is the kth positive root of $J_0(\mu) = 0$.

21. Show that

$$4x - x^3 = -16 \sum_{k=1}^{\infty} \frac{J_1(\mu_k x)}{\mu_k^3 J_0(2\mu_k)}, \qquad 0 < x < 2,$$

where μ_k is the kth positive root of $J_1(2\mu) = 0$.

22. Show that

$$x^3 = 2 \sum_{k=1}^{\infty} \frac{(\mu_k^2 - 8)J_1(\mu_k x)}{\mu_k^3 J_2(\mu_k)}, \qquad 0 < x < 1,$$

where μ_k is the kth positive root of $J_1(\mu) = 0$.

23. Using the relationship²¹

$$\int_0^a J_
u(lpha r) J_
u(eta r) \, r \, dr = rac{aeta J_
u(lpha a) J'_
u(eta a) - alpha J_
u(eta a) J'_
u(lpha a)}{lpha^2 - eta^2},$$

show that

$$\frac{J_0(bx) - J_0(ba)}{J_0(ba)} = \frac{2b^2}{a} \sum_{k=1}^{\infty} \frac{J_0(\mu_k x)}{\mu_k(\mu_k^2 - b^2) J_1(\mu_k a)}, \qquad 0 < x < a,$$

where μ_k is the kth positive root of $J_0(\mu a) = 0$ and b is a constant.

24. Given the definite integral²²

$$\int_0^1 \frac{x J_0(bx)}{\sqrt{1 - x^2}} dx = \frac{\sin(b)}{b}, \qquad b > 0,$$

show that

$$\frac{H(t-x)}{\sqrt{t^2-x^2}} = 2\sum_{k=1}^{\infty} \frac{\sin(\mu_k t)J_0(\mu_k x)}{\mu_k J_1^2(\mu_k)}, \qquad 0 < x < 1, \quad 0 < t \le 1,$$

where μ_k is the kth positive root of $J_0(\mu)=0$ and $H(\)$ is Heaviside's step function.

25. Given the definite integral²³

$$\int_0^a \cos(cx) \ J_0\left(b\sqrt{a^2 - x^2}\right) \ dx = \frac{\sin\left(a\sqrt{b^2 + c^2}\right)}{\sqrt{b^2 + c^2}}, \qquad b > 0$$

²¹ Watson, G. N., 1966: A Treatise on the Theory of Bessel Functions, Cambridge University Press, Cambridge, Section 5.11, Equation (8).

²² Gradshteyn, I. S. and Ryzhik, I. M., 1965: Table of Integrals, Series, and Products, Academic Press, New York. See Section 6.567, formula 1 with $\nu = 0$ and $\mu = -1/2$.

²³ Ibid. See Section 6.677, formula 6.

show that

$$\frac{\cosh\left(b\sqrt{t^2-x^2}\right)}{\sqrt{t^2-x^2}}H(t-x) = \frac{2}{a^2} \sum_{k=1}^{\infty} \frac{\sin\left(t\sqrt{\mu_k^2-b^2}\right) J_0(\mu_k x)}{\sqrt{\mu_k^2-b^2} J_1^2(\mu_k a)},$$

where 0 < x < a, μ_k is the kth positive root of $J_0(\mu a) = 0$, H() is Heaviside's step function, and b is a constant.

26. Using the integral definition of the Bessel function²⁴ for $J_1(z)$:

$$J_1(z) = \frac{2}{\pi} \int_0^1 \frac{t \sin(zt)}{z \sqrt{1 - t^2}} dt, \qquad z > 0,$$

show that

$$\frac{x}{t\sqrt{t^2 - x^2}}H(t - x) = \sum_{k=1}^{\infty} J_1\left(\frac{n\pi t}{L}\right)\sin\left(\frac{n\pi t}{L}\right), \qquad 0 < x < L,$$

where H() is Heaviside's step function. [Hint: Treat this as a Fourier half-range sine expansion.]

²⁴ *Ibid.* See Section 3.753, formula 5.



Chapter 7 The Wave Equation

In this chapter we shall study problems associated with the equation

$$\frac{\partial^2 u}{\partial t^2} = c^2 \frac{\partial^2 u}{\partial x^2},\tag{7.0.1}$$

where u=u(x,t), x and t are the two independent variables, and c is a constant. This equation, called the wave equation, serves as the prototype for a wider class of hyperbolic equations:

$$a(x,t)\frac{\partial^2 u}{\partial x^2} + b(x,t)\frac{\partial^2 u}{\partial x \partial t} + c(x,t)\frac{\partial^2 u}{\partial t^2} = f\left(x,t,u,\frac{\partial u}{\partial x},\frac{\partial u}{\partial t}\right), \quad (7.0.2)$$

where $b^2 > 4ac$. It arises in the study of many important physical problems involving wave propagation, such as the transverse vibrations of an elastic string and the longitudinal vibrations or torsional oscillations of a rod.

7.1 THE VIBRATING STRING

The motion of a string of length L and constant density ρ (mass per unit length) provides a simple example of the wave equation. See Figure 7.1.1. Assuming that the equilibrium position of the string and the

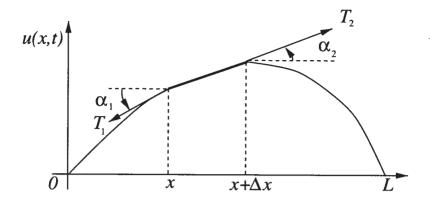


Figure 7.1.1: The vibrating string.

interval [0, L] along the x-axis coincide, the equation of motion which describes the vertical displacement u(x,t) of the string follows by considering a short piece whose ends are at x and $x + \Delta x$ and applying Newton's second law.

If we assume that the string is perfectly flexible and offers no resistance to bending, Figure 7.1.1 shows the forces on an element of the string. Applying Newton's second law in the x-direction, the sum of forces equals

$$-T(x)\cos(\alpha_1) + T(x + \Delta x)\cos(\alpha_2), \tag{7.1.1}$$

where T(x) denotes the tensile force. If we assume that a point on the string moves only in the vertical direction, the sum of forces in (7.1.1) equals zero and the horizontal component of tension is constant:

$$-T(x)\cos(\alpha_1) + T(x + \Delta x)\cos(\alpha_2) = 0 \tag{7.1.2}$$

and

$$T(x)\cos(\alpha_1) = T(x + \Delta x)\cos(\alpha_2) = T, \text{ a constant.}$$
 (7.1.3)

If gravity is the only external force, Newton's law in the vertical direction gives

$$-T(x)\sin(\alpha_1) + T(x + \Delta x)\sin(\alpha_2) - mg = m\frac{\partial^2 u}{\partial t^2},$$
 (7.1.4)

where u_{tt} is the acceleration. Because

$$T(x) = \frac{T}{\cos(\alpha_1)}$$
 and $T(x + \Delta x) = \frac{T}{\cos(\alpha_2)}$, (7.1.5)

then

$$-T\tan(\alpha_1) + T\tan(\alpha_2) - \rho \Delta x g = \rho \Delta x \frac{\partial^2 u}{\partial t^2}.$$
 (7.1.6)

The quantities $\tan(\alpha_1)$ and $\tan(\alpha_2)$ equal the slope of the string at x and $x + \Delta x$, respectively; that is,

$$\tan(\alpha_1) = \frac{\partial u(x,t)}{\partial x}$$
 and $\tan(\alpha_2) = \frac{\partial u(x+\Delta x,t)}{\partial x}$. (7.1.7)

Substituting (7.1.7) into (7.1.6),

$$T\left[\frac{\partial u(x+\Delta x,t)}{\partial x} - \frac{\partial u(x,t)}{\partial x}\right] = \rho \Delta x \left(\frac{\partial^2 u}{\partial t^2} + g\right). \tag{7.1.8}$$

After dividing through by Δx , we have a difference quotient on the left:

$$\frac{T}{\Delta x} \left[\frac{\partial u(x + \Delta x, t)}{\partial x} - \frac{\partial u(x, t)}{\partial x} \right] = \rho \left(\frac{\partial^2 u}{\partial t^2} + g \right). \tag{7.1.9}$$

In the limit as $\Delta x \to 0$, this difference quotient becomes a partial derivative with respect to x, leaving Newton's second law in the form

$$T\frac{\partial^2 u}{\partial x^2} = \rho \frac{\partial^2 u}{\partial t^2} + \rho g \tag{7.1.10}$$

or

$$\frac{\partial^2 u}{\partial x^2} = \frac{1}{c^2} \frac{\partial^2 u}{\partial t^2} + \frac{g}{c^2},\tag{7.1.11}$$

where $c^2 = T/\rho$. Because u_{tt} is generally much larger than g, we can neglect the last term, giving the equation of the vibrating string as

$$\frac{\partial^2 u}{\partial x^2} = \frac{1}{c^2} \frac{\partial^2 u}{\partial t^2}.$$
 (7.1.12)

Equation (7.1.12) is the one-dimensional wave equation.

As a second example we derive the threadline equation which describes how a thread composed of yard vibrates as we draw it between two eyelets spaced a distance L apart. We assume that the tension in the thread is constant, the vibrations are small, the thread is perfectly flexible, the effects of gravity and air drag are negligible and the mass of the thread per unit length is constant. Unlike the vibrating string between two fixed ends, we draw the threadline through the eyelets at a speed V so that a segment of thread experiences motion in both the x and y directions as it vibrates about its equilibrium position. The eyelets may move in the vertical direction.

¹ Reprinted from J. Franklin Inst., 275, Swope, R. D., and W. F. Ames, Vibrations of a moving threadline, 36–55, ©1963, with kind permission from Elsevier Science Ltd, The Boulevard, Langford Lane, Kidlington OX5 1GB, UK.

From Newton's second law:

$$\frac{d}{dt}\left(m\frac{dy}{dt}\right) = \sum \text{ forces},$$
 (7.1.13)

where m is the mass of the thread. But

$$\frac{dy}{dt} = \frac{\partial y}{\partial t} + \frac{dx}{dt} \frac{\partial y}{\partial x}.$$
 (7.1.14)

Because dx/dt = V,

$$\frac{dy}{dt} = \frac{\partial y}{\partial t} + V \frac{\partial y}{\partial x} \tag{7.1.15}$$

and

$$\frac{d}{dt}\left(m\frac{dy}{dt}\right) = \frac{\partial}{\partial t}\left[m\left(\frac{\partial y}{\partial t} + V\frac{\partial y}{\partial x}\right)\right] + V\frac{\partial}{\partial x}\left[m\left(\frac{\partial y}{\partial t} + V\frac{\partial y}{\partial x}\right)\right]. \tag{7.1.16}$$

Because both m and V are constant, it follows that

$$\frac{d}{dt}\left(m\frac{dy}{dt}\right) = m\frac{\partial^2 y}{\partial t^2} + 2mV\frac{\partial^2 y}{\partial x \partial t} + mV^2\frac{\partial^2 y}{\partial x^2}.$$
 (7.1.17)

The sum of the forces again equals

$$T\frac{\partial^2 y}{\partial x^2} \Delta x \tag{7.1.18}$$

so that the threadline equation is

$$T\frac{\partial^2 y}{\partial x^2} \Delta x = m\frac{\partial^2 y}{\partial t^2} + 2mV\frac{\partial^2 y}{\partial x \partial t} + mV^2\frac{\partial^2 y}{\partial x^2}$$
 (7.1.19)

or

$$\frac{\partial^2 y}{\partial t^2} + 2V \frac{\partial^2 y}{\partial x \partial t} + \left(V^2 - \frac{gT}{\rho}\right) \frac{\partial^2 y}{\partial x^2} = 0, \tag{7.1.20}$$

where ρ is the density of the thread. Although (7.1.20) is *not* the classic wave equation given in (7.1.12), it is an example of a hyperbolic equation. As we shall see, the solutions to hyperbolic equations share the same behavior, namely, wave-like motion.

7.2 INITIAL CONDITIONS: CAUCHY PROBLEM

Any mathematical model of a physical process must include not only the governing differential equation but also any conditions that are imposed on the solution. For example, in time-dependent problems the solution must conform to the initial condition of the modeled process. Finding those solutions that satisfy the initial conditions (initial data) is called the *Cauchy problem*.

In the case of partial differential equations with second-order derivatives in time, such as the wave equation, we correctly pose the Cauchy boundary condition if we specify the value of the solution $u(x,t_0)=f(t)$ and its time derivative $u_t(x,t_0)=g(t)$ at some initial time t_0 , usually taken to be $t_0=0$. The functions f(t) and g(t) are called the Cauchy data. We require two conditions involving time because the differential equation has two time derivatives.

In addition to the initial conditions, we must specify boundary conditions in the spatial direction. For example, we may require that the end of the string be fixed. In the next chapter, we discuss the boundary conditions in greater depth. However, one boundary condition that is uniquely associated with the wave equation on an open domain is the radiation condition. It requires that the waves radiate off to infinity and remain finite as they propagate there.

In summary, the Cauchy boundary condition, along with the appropriate spatial boundary conditions, uniquely determines the solution to the wave equation; any additional information is extraneous. Having developed the differential equations and initial conditions necessary to solve the wave equation, let us now turn to the actual methods used to solve this equation.

7.3 SEPARATION OF VARIABLES

We begin by presenting the most classical method of solving the wave equation: separation of variables. Despite its current widespread use, its initial application to the vibrating string problem was immersed in controversy involving the application of a half-range Fourier sine series to represent the initial conditions. On one side, Daniel Bernoulli claimed (in 1775) that he could represent any general initial condition with this technique. To d'Alembert and Euler, however, the half-range Fourier sine series, with its period of 2L, could not possibly represent any arbitrary function. However, by 1807 Bernoulli was proven correct by the use of separation of variables in the heat conduction problem and it rapidly grew in acceptance. In the following examples we show how to apply this method to solve the wave equation.

² See Hobson, E. W., 1957: The Theory of Functions of a Real Variable and the Theory of Fourier's Series, Vol. 2, Dover Publishers, Mineola, NY, Sections 312-314.

³ Lützen, J., 1984: Sturm and Liouville's work on ordinary linear differential equations. The emergence of Sturm-Liouville theory. *Arch. Hist. Exact Sci.*, 29, 317.

Separation of variables consists of four distinct steps. The basic idea is to convert a second-order partial differential equation into two ordinary differential equations. First, we assume that the solution equals the product X(x)T(t). Direct substitution into the partial differential equation and boundary conditions yields two ordinary differential equations and the corresponding boundary conditions. Step two involves solving a boundary-value problem of the Sturm-Liouville type. In step three we find the corresponding time dependence. Finally we construct the complete solution as a sum of all product solutions. Upon applying the initial conditions, we have an eigenfunction expansion and must compute the Fourier coefficients. The substitution of these coefficients into the summation yields the final solution.

Example 7.3.1

Let us solve the wave equation for the special case when we clamp the string at x = 0 and x = L. Mathematically, we find the solution to the wave equation

$$\frac{\partial^2 u}{\partial t^2} = c^2 \frac{\partial^2 u}{\partial x^2}, \quad 0 < x < L, 0 < t \tag{7.3.1}$$

which satisfies the initial conditions

$$u(x,0) = f(x), \quad \frac{\partial u(x,0)}{\partial t} = g(x), \quad 0 < x < L,$$
 (7.3.2)

and the boundary conditions

$$u(0,t) = u(L,t) = 0, \quad 0 < t.$$
 (7.3.3)

For the present, we have left the Cauchy data quite arbitrary.

We begin by assuming that the solution u(x,t) equals the product X(x)T(t). (Here T no longer denotes tension.) Because

$$\frac{\partial^2 u}{\partial t^2} = X(x)T''(t) \tag{7.3.4}$$

and

$$\frac{\partial^2 u}{\partial x^2} = X''(x)T(t), \tag{7.3.5}$$

the wave equation becomes

$$c^2 X'' T = T'' X (7.3.6)$$

or

$$\frac{X''}{X} = \frac{T''}{c^2 T} \tag{7.3.7}$$

after dividing through by $c^2X(x)T(t)$. Because the left side of (7.3.7) depends only on x and the right side depends only on t, both sides must equal a constant. We write this separation constant $-\lambda$ and separate (7.3.7) into two ordinary differential equations:

$$T'' + c^2 \lambda T = 0, \qquad 0 < t \tag{7.3.8}$$

and

$$X'' + \lambda X = 0, \qquad 0 < x < L. \tag{7.3.9}$$

We now rewrite the boundary conditions in terms of X(x) by noting that the boundary conditions become

$$u(0,t) = X(0)T(t) = 0$$
 (7.3.10)

and

$$u(L,t) = X(L)T(t) = 0$$
 (7.3.11)

for 0 < t. If we were to choose T(t) = 0, then we would have a trivial solution for u(x,t). Consequently,

$$X(0) = X(L) = 0. (7.3.12)$$

This concludes the first step.

In the second step we consider three possible values for λ : $\lambda < 0$, $\lambda = 0$, and $\lambda > 0$. We begin by assuming that $\lambda = -m^2 < 0$. We have chosen $\lambda = -m^2$ so that square roots of λ will not appear later on and m is real. The general solution of (7.3.9) is

$$X(x) = A\cosh(mx) + B\sinh(mx). \tag{7.3.13}$$

Because X(0) = 0, A = 0. On the other hand, $X(L) = B \sinh(mL) = 0$. The function $\sinh(mL)$ does not equal to zero since $mL \neq 0$ (recall m > 0). Thus, B = 0 and we have trivial solutions for a positive separation constant.

If $\lambda = 0$, the general solution now becomes

$$X(x) = C + Dx. (7.3.14)$$

The condition X(0) = 0 yields C = 0 while X(L) = 0 yields DL = 0 or D = 0. Hence, we have a trivial solution for the $\lambda = 0$ separation constant.

If $\lambda = k^2 > 0$, the general solution to (7.3.9) is

$$X(x) = E\cos(kx) + F\sin(kx).$$
 (7.3.15)

The condition X(0) = 0 results in E = 0. On the other hand, $X(L) = F \sin(kL) = 0$. If we wish to avoid a trivial solution in this case $(F \neq 0)$,

 $\sin(kL) = 0$ or $k_n = n\pi/L$ and $\lambda_n = n^2\pi^2/L^2$. The x-dependence equals $X_n(x) = F_n \sin(n\pi x/L)$. We have added the n subscript to k and λ to indicate that these quantities depend on n. This concludes the second step.

Turning to (7.3.8) for the third step, the solution to the T(t) equation is

$$T_n(t) = G_n \cos(k_n ct) + H_n \sin(k_n ct), \qquad (7.3.16)$$

where G_n and H_n are arbitrary constants. For each $n=1,2,3,\ldots$, a particular solution that satisfies the wave equation and prescribed boundary conditions is

$$u_n(x,t) = F_n \sin\left(\frac{n\pi x}{L}\right) \left[G_n \cos\left(\frac{n\pi ct}{L}\right) + H_n \sin\left(\frac{n\pi ct}{L}\right)\right]$$
(7.3.17)

or

$$u_n(x,t) = \sin\left(\frac{n\pi x}{L}\right) \left[A_n \cos\left(\frac{n\pi ct}{L}\right) + B_n \sin\left(\frac{n\pi ct}{L}\right)\right], \quad (7.3.18)$$

where $A_n = F_n G_n$ and $B_n = F_n H_n$. This concludes the third step.

An alternative method of finding the product solution is to treat (7.3.9) along with X(0) = X(L) = 0 as a Sturm-Liouville problem. Consequently, by solving the Sturm-Liouville problem and finding the corresponding eigenvalue λ_n and eigenfunction, we obtain the spatial dependence. Next we solve for $T_n(t)$. Finally we form the product solution $u_n(x,t)$ by multiplying the eigenfunction times the temporal dependence.

For any choice of A_n and B_n , (7.3.18) is a solution of the partial differential equation (7.3.1) and also satisfies the end boundary conditions (7.3.3). Therefore, any linear combination of the $u_n(x,t)$ also satisfies the partial differential equation and the boundary conditions. In making this linear combination we need no new constants because A_n and B_n are still arbitrary. We have, then,

$$u(x,t) = \sum_{n=1}^{\infty} \sin\left(\frac{n\pi x}{L}\right) \left[A_n \cos\left(\frac{n\pi ct}{L}\right) + B_n \sin\left(\frac{n\pi ct}{L}\right)\right]. \quad (7.3.19)$$

Our example of using particular solutions to build up the general solution illustrates the powerful principle of linear superposition, which is applicable to any linear system. This principle states that if u_1 and u_2 are any solutions of a linear homogeneous partial differential equation in any region, then $u=c_1u_1+c_2u_2$ is also a solution of that equation in that region, where c_1 and c_2 are any constants. We can generalize this to an infinite sum. It is extremely important because it allows us to construct general solutions to partial differential equations from particular solutions to the same problem.

Our fourth and final task remains to determine A_n and B_n . At t=0,

$$u(x,0) = \sum_{n=1}^{\infty} A_n \sin\left(\frac{n\pi x}{L}\right) = f(x)$$
 (7.3.20)

and

$$u_t(x,0) = \sum_{n=1}^{\infty} \frac{n\pi c}{L} B_n \sin\left(\frac{n\pi x}{L}\right) = g(x). \tag{7.3.21}$$

Both of these series are Fourier half-range sine expansions over the interval (0, L). Applying the results from Section 2.3,

$$A_n = \frac{2}{L} \int_0^L f(x) \sin\left(\frac{n\pi x}{L}\right) dx \tag{7.3.22}$$

and

$$\frac{n\pi c}{L}B_n = \frac{2}{L} \int_0^L g(x) \sin\left(\frac{n\pi x}{L}\right) dx \tag{7.3.23}$$

or

$$B_n = \frac{2}{n\pi c} \int_0^L g(x) \sin\left(\frac{n\pi x}{L}\right) dx. \tag{7.3.24}$$

As an example, let us take the initial conditions:

$$f(x) = \begin{cases} 0, & 0 < x \le L/4\\ 4h\left(\frac{x}{L} - \frac{1}{4}\right), & L/4 \le x \le L/2\\ 4h\left(\frac{3}{4} - \frac{x}{L}\right), & L/2 \le x \le 3L/4\\ 0, & 3L/4 \le x < L \end{cases}$$
(7.3.25)

and

$$g(x) = 0,$$
 $0 < x < L.$ (7.3.26)

In this particular example, $B_n = 0$ for all n because g(x) = 0. On the other hand,

$$A_n = \frac{8h}{L} \int_{L/4}^{L/2} \left(\frac{x}{L} - \frac{1}{4}\right) \sin\left(\frac{n\pi x}{L}\right) dx$$

$$+ \frac{8h}{L} \int_{L/2}^{3L/4} \left(\frac{3}{4} - \frac{x}{L}\right) \sin\left(\frac{n\pi x}{L}\right) dx \tag{7.3.27}$$

$$= \frac{8h}{n^2 \pi^2} \left[2 \sin\left(\frac{n\pi}{2}\right) - \sin\left(\frac{3n\pi}{4}\right) - \sin\left(\frac{n\pi}{4}\right) \right] \quad (7.3.28)$$

$$= \frac{8h}{n^2 \pi^2} \left[2 \sin\left(\frac{n\pi}{2}\right) - 2 \sin\left(\frac{n\pi}{2}\right) \cos\left(\frac{n\pi}{4}\right) \right]$$
 (7.3.29)

$$= \frac{8h}{n^2 \pi^2} \sin\left(\frac{n\pi}{2}\right) \left[1 - \cos\left(\frac{n\pi}{4}\right)\right] \tag{7.3.30}$$

$$=\frac{32h}{n^2\pi^2}\sin\left(\frac{n\pi}{2}\right)\sin^2\left(\frac{n\pi}{8}\right),\tag{7.3.31}$$

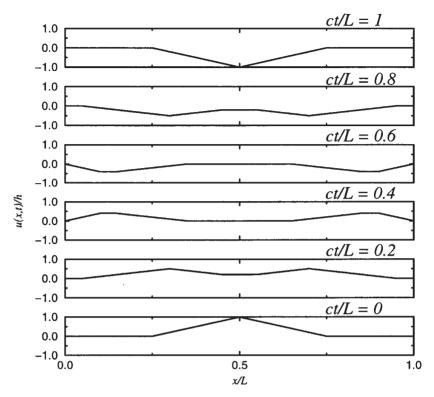


Figure 7.3.1: The vibration of a string u(x,t)/h at various positions x/L at the times ct/L = 0, 0.2, 0.4, 0.6, 0.8, and 1. For times 1 < ct/L < 2 the pictures appear in reverse order.

because $\sin(A) + \sin(B) = 2\sin\left[\frac{1}{2}(A+B)\right]\cos\left[\frac{1}{2}(A-B)\right]$ and $1-\cos(2A) = 2\sin^2(A)$. Therefore,

$$u(x,t) = \frac{32h}{\pi^2} \sum_{n=1}^{\infty} \sin\left(\frac{n\pi}{2}\right) \sin^2\left(\frac{n\pi}{8}\right) \frac{1}{n^2} \sin\left(\frac{n\pi x}{L}\right) \cos\left(\frac{n\pi ct}{L}\right).$$
(7.3.32)

Because $\sin(n\pi/2)$ vanishes for n even, so does A_n . If (7.3.32) were evaluated on a computer, considerable time and effort would be wasted. Consequently it is preferable to rewrite (7.3.32) so that we eliminate these vanishing terms. The most convenient method introduces the general expression n = 2m-1 for any odd integer, where $m = 1, 2, 3, \ldots$, and notes that $\sin[(2m-1)\pi/2] = (-1)^{m+1}$. Therefore, (7.3.32) becomes

$$u(x,t) = \frac{32h}{\pi^2} \sum_{m=1}^{\infty} \frac{(-1)^{m+1}}{(2m-1)^2} \sin^2 \left[\frac{(2m-1)\pi}{8} \right]$$

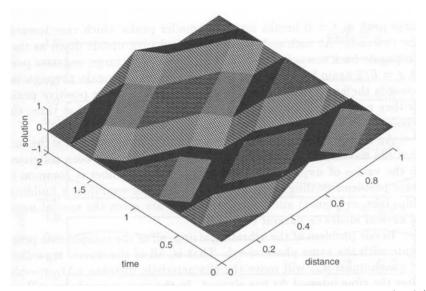


Figure 7.3.2: Two-dimensional plot of the vibration of a string u(x,t)/h at various times ct/L and positions x/L.

$$\times \sin \left[\frac{(2m-1)\pi x}{L} \right] \cos \left[\frac{(2m-1)\pi ct}{L} \right]. \quad (7.3.33)$$

Although we have completely solved the problem, it is useful to rewrite (7.3.33) as

$$u(x,t) = \frac{1}{2} \sum_{n=1}^{\infty} A_n \left\{ \sin \left[\frac{n\pi}{L} (x - ct) \right] + \sin \left[\frac{n\pi}{L} (x + ct) \right] \right\}$$
 (7.3.34)

through the application of the trigonometric identity $\sin(A)\cos(B) = \frac{1}{2}\sin(A-B) + \frac{1}{2}\sin(A+B)$. From general physics we find expressions like $\sin[k_n(x-ct)]$ or $\sin(kx-\omega t)$ arising in studies of simple wave motions. The quantity $\sin(kx-\omega t)$ is the mathematical description of a propagating wave in the sense that we must move to the right at the speed c if we wish to keep in the same position relative to the nearest crest and trough. The quantities k, ω , and c are the wavenumber, frequency, and phase speed or wave-velocity, respectively. The relationship $\omega = kc$ holds between the frequency and phase speed.

It may seem paradoxical that we are talking about traveling waves in a problem dealing with waves confined on a string of length L. Actually we are dealing with standing waves because at the same time that a wave is propagating to the right its mirror image is running to the left so that there is no resultant progressive wave motion. Figures 7.3.1 and 7.3.2 illustrate our solution; Figure 7.3.1 gives various cross sections of the continuous solution plotted in Figure 7.3.2. The single

large peak at t=0 breaks into two smaller peaks which race towards the two ends. At each end, they reflect and turn upside down as they propagate back towards x=L/2 at ct/L=1. This large, negative peak at x=L/2 again breaks apart, with the two smaller peaks propagating towards the endpoints. They reflect and again become positive peaks as they propagate back to x=L/2 at ct/L=2. After that time, the whole process repeats itself.

An important dimension to the vibrating string problem is the fact that the wavenumber k_n is not a free parameter but has been restricted to the values of $n\pi/L$. This restriction on wavenumber is common in wave problems dealing with limited domains (for example, a building, ship, lake, or planet) and these oscillations are given the special name of normal modes or natural vibrations.

In our problem of the vibrating string, all of the components propagate with the same phase speed. That is, all of the waves, regardless of wavenumber k_n , will move the characteristic distance $c\Delta t$ or $-c\Delta t$ after the time interval Δt has elapsed. In the next example we will see that this is not always true.

• Example 7.3.2: Dispersion

In the preceding example, the solution to the vibrating string problem consisted of two simple waves, each propagating with a phase speed c to the right and left. In problems where the equations of motion are a little more complicated than (7.3.1), all of the harmonics no longer propagate with the same phase speed but at a speed that depends upon the wavenumber. In such systems the phase relation varies between the harmonics and these systems are referred to as dispersive.

A modification of the vibrating string problem provides a simple illustration. We now subject each element of the string to an additional applied force which is proportional to its displacement:

$$\frac{\partial^2 u}{\partial t^2} = c^2 \frac{\partial^2 u}{\partial x^2} - hu, \quad 0 < x < L, 0 < t, \tag{7.3.35}$$

where h > 0 is constant. For example, if we embed the string in a thin sheet of rubber, then in addition to the restoring force due to tension, there will be a restoring force due to the rubber on each portion of the string. From its use in the quantum mechanics of "scalar" mesons, (7.3.35) is often referred to as the *Klein-Gordon* equation.

We shall again look for particular solutions of the form u(x,t) = X(x)T(t). This time, however,

$$XT'' - c^2 X''T + hXT = 0 (7.3.36)$$

or

$$\frac{T''}{c^2T} + \frac{h}{c^2} = \frac{X''}{X} = -\lambda, \tag{7.3.37}$$

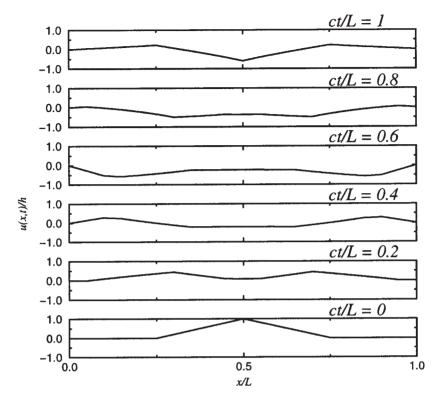


Figure 7.3.3: The vibration of a string u(x,t)/h embedded in a thin sheet of rubber at various positions x/L at the times ct/L = 0, 0.2, 0.4, 0.6, 0.8, and 1 for $hL^2/c^2 = 10$. The same parameters were used as in Figure 7.3.1.

which leads to two ordinary differential equations

$$X'' + \lambda X = 0 (7.3.38)$$

and

$$T'' + (\lambda c^2 + h)T = 0. (7.3.39)$$

If we attach the string at x = 0 and x = L, the X(x) solution is

$$X_n(x) = \sin\left(\frac{n\pi x}{L}\right) \tag{7.3.40}$$

with $k_n = n\pi/L$ and $\lambda_n = n^2\pi^2/L^2$. On the other hand, the T(t) solution becomes

$$T_n(t) = A_n \cos\left(\sqrt{k_n^2 c^2 + h} t\right) + B_n \sin\left(\sqrt{k_n^2 c^2 + h} t\right)$$
 (7.3.41)

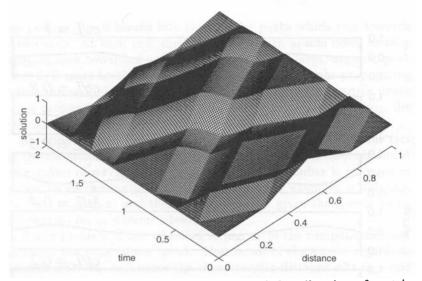


Figure 7.3.4: The two-dimensional plot of the vibration of a string u(x,t)/h embedded in a thin sheet of rubber at various times ct/L and positions x/L for $hL^2/c^2 = 10$.

so that the product solution is

$$u_n(x,t) = \sin\left(\frac{n\pi x}{L}\right) \left[A_n \cos\left(\sqrt{k_n^2 c^2 + h} t\right) + B_n \sin\left(\sqrt{k_n^2 c^2 + h} t\right) \right]. \tag{7.3.42}$$

Finally, the general solution becomes

$$u(x,t) = \sum_{n=1}^{\infty} \sin\left(\frac{n\pi x}{L}\right) \left[A_n \cos\left(\sqrt{k_n^2 c^2 + h} t\right) + B_n \sin\left(\sqrt{k_n^2 c^2 + h} t\right) \right]$$
(7.3.43)

from the principle of linear superposition. Let us consider the case when $B_n = 0$. Then we can write (7.3.43)

$$u(x,t) = \sum_{n=1}^{\infty} \frac{A_n}{2} \left[\sin\left(k_n x + \sqrt{k_n^2 c^2 + h} t\right) + \sin\left(k_n x - \sqrt{k_n^2 c^2 + h} t\right) \right].$$
(7.3.44)

Comparing our results with (7.3.34), the distance that a particular mode k_n moves during the time interval Δt depends not only upon external parameters such as h, the tension and density of the string, but also upon its wavenumber (or equivalently, wavelength). Furthermore, the frequency of a particular harmonic is larger than that when h = 0.

This result is not surprising, because the added stiffness of the medium should increase the natural frequencies.

The importance of dispersion lies in the fact that if the solution u(x,t) is a superposition of progressive waves in the same direction, then the phase relationship between the different harmonics will change with time. Because most signals consist of an infinite series of these progressive waves, dispersion causes the signal to become garbled. We show this by comparing the solution (7.3.43) given in Figures 7.3.3 and 7.3.4 for the initial conditions (7.3.25) and (7.3.26) with $hL^2/c^2=10$ to the results given in Figures 7.3.1 and 7.3.2. Note how garbled the picture becomes at ct/L=2 in Figure 7.3.4 compared to the nondispersive solution at the same time in Figure 7.3.2.

• Example 7.3.3: Damped wave equation

In the previous example a slight modification of the wave equation resulted in a wave solution where each Fourier harmonic propagates with its own particular phase speed. In this example we introduce a modification of the wave equation that will result not only in dispersive waves but also in the exponential decay of the amplitude as the wave propagates.

So far we have neglected the reaction of the surrounding medium (air or water, for example) on the motion of the string. For small-amplitude motions this reaction opposes the motion of each element of the string and is proportional to the element's velocity. The equation of motion, when we account for the tension and friction in the medium but not its stiffness or internal friction, is

$$\frac{\partial^2 u}{\partial t^2} + 2h \frac{\partial u}{\partial t} = c^2 \frac{\partial^2 u}{\partial x^2}, \quad 0 < x < L, 0 < t.$$
 (7.3.45)

Because (7.3.45) first arose in the mathematical description of the telegraph,⁴ it is generally known as the *equation of telegraphy*. The effect of friction is, of course, to damp out the free vibration.

Let us assume a solution of the form u(x,t) = X(x)T(t) and separate the variables to obtain the two ordinary differential equations:

$$X'' + \lambda X = 0 \tag{7.3.46}$$

and

$$T'' + 2hT' + \lambda c^2 T = 0 (7.3.47)$$

⁴ The first published solution was by Kirchhoff, G., 1857: Über die Bewegung der Electrität in Drähten. *Ann. Phys. Chem.*, **100**, 193-217. English translation: Kirchhoff, G., 1857: On the motion of electricity in wires. *Philos. Mag.*, *Ser.* 4, **13**, 393-412.

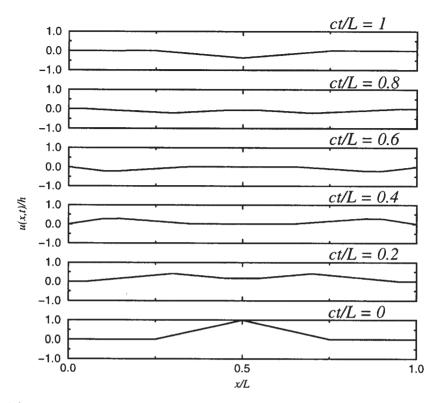


Figure 7.3.5: The vibration of a string u(x,t)/h with frictional dissipation at various positions x/L at the times ct/L = 0, 0.2, 0.4, 0.6, 0.8, and 1 for hL/c = 1. The same parameters were used as in Figure 7.3.1.

with X(0) = X(L) = 0. Friction does not affect the shape of the normal modes; they are still

$$X_n(x) = \sin\left(\frac{n\pi x}{L}\right) \tag{7.3.48}$$

with $k_n = n\pi/L$ and $\lambda_n = n^2\pi^2/L^2$.

The solution for the T(t) equation is

$$T_n(t) = e^{-ht} \left[A_n \cos \left(\sqrt{k_n^2 c^2 - h^2} t \right) + B_n \sin \left(\sqrt{k_n^2 c^2 - h^2} t \right) \right]$$
(7.3.49)

with the condition that $k_n c > h$. If we violate this condition, the solutions are two exponentially decaying functions in time. Because most physical problems usually fulfill this condition, we will concentrate on this solution.

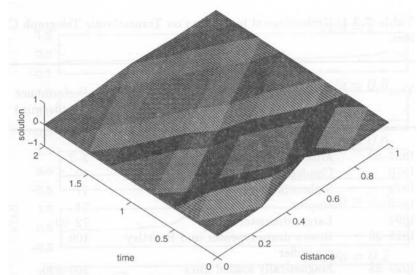


Figure 7.3.6: The vibration of a string u(x,t)/h with frictional dissipation at various times ct/L and positions x/L for hL/c = 1.

From the principle of linear superposition, the general solution is

$$u(x,t) = e^{-ht} \sum_{n=1}^{\infty} \sin\left(\frac{n\pi x}{L}\right) \left[A_n \cos\left(\sqrt{k_n^2 c^2 - h^2} t\right) + B_n \sin\left(\sqrt{k_n^2 c^2 - h^2} t\right) \right], \quad (7.3.50)$$

where $\pi c > hL$. From (7.3.50) we see two important effects. First, the presence of friction slows all of the harmonics. Furthermore, friction dampens all of the harmonics. Figures 7.3.5 and 7.3.6 illustrate the solution using the initial conditions given by (7.3.25) and (7.3.26) with hL/c=1. This is a rather large coefficient of friction and these figures show the rapid damping that results with a small amount of dispersion.

This damping and dispersion of waves also occurs in solutions of the equation of telegraphy where the solutions are progressive waves. Because early telegraph lines were short, time delay effects were negligible. However, when engineers laid the first transoceanic cables in the 1850s, the time delay became seconds and differences in the velocity of propagation of different frequencies, as predicted by (7.3.50), became noticeable to the operators. Table 7.3.1 gives the transmission rate for various transatlantic submarine telegraph lines. As it shows, increases in the transmission rates during the nineteenth century were due primarily to improvements in terminal technology.

When they instituted long-distance telephony just before the turn of the twentieth century, this difference in velocity between frequencies

Table 7.3.1: Technological Innovation on Transatlantic Telegraph Cables.

Year	Technological Innovation	Performance (words/min)
1857-58	Mirror galvanometer	3-7
1870	Condensers	12
1872	Siphon recorder	17
1879	Duplex	24
1894	Larger diameter cable	72-90
1915-20	Brown drum repeater and Heurtley magnifier	100
1923-28	Magnetically loaded lines	300-320
1928-32	Electronic signal shaping amplifiers and time division multiplexing	480
1950	Repeaters on the continental shelf	100-300
1956	Repeatered telephone cables	21600

From Coates, V. T. and Finn, B., 1979: A Retrospective Technology Assessment: Submarine Telegraphy. The Transatlantic Cable of 1866, San Francisco Press, Inc.

should have limited the circuits to a few tens of miles.⁵ However, in 1899, Prof. Michael Pupin, at Columbia University, showed that by adding inductors ("loading coils") to the line at regular intervals the velocities at the different frequencies could be equalized.⁶ Heaviside⁷ and the French engineer Vaschy⁸ made similar suggestions in the nineteenth century. Thus, adding resistance and inductance, which would seem to make things worse, actually made possible long-distance telephony. Today

⁵ Rayleigh, J. W., 1884: On telephoning through a cable. *Br. Assoc. Rep.*, 632-633; Jordan, D. W., 1982: The adoption of self-induction by telephony, 1886-1889. *Ann. Sci.*, 39, 433-461.

⁶ There is considerable controversy on this subject. See Brittain, J. E., 1970: The introduction of the loading coil: George A. Campbell and Michael I. Pupin. *Tech. Culture*, 11, 36-57.

⁷ First published 3 June 1887. Reprinted in Heaviside, O., 1970: Electrical Papers, Vol. II, Chelsea Publishing, Bronx, NY, pp. 119-124.

⁸ See Devaux-Charbonnel, X. G. F., 1917: La contribution des ingénieurs français à la téléphonie à grande distance par câbles souterrains: Vaschy et Barbarat. *Rev. Gén. Électr.*, **2**, 288-295.

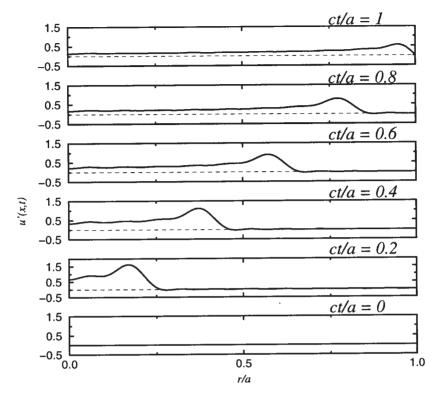


Figure 7.3.7: The axisymmetric vibrations $u'(r,t) = ca\rho u(r,t)/P$ of a circular membrane when struck by a hammer at various positions r/a at the times ct/a = 0, 0.2, 0.4, 0.6, 0.8, and 1 for $\epsilon = a/4$.

you can see these loading coils as you drive along the street; they are the black cylinders, approximately one between each pair of telephone poles, spliced into the telephone cable. The loading of long submarine telegraph cables had to wait for the development of permalloy and mumetal materials of high magnetic induction.

Example 7.3.4: Axisymmetric vibrations of a circular membrane

The wave equation

$$\frac{\partial^2 u}{\partial r^2} + \frac{1}{r} \frac{\partial u}{\partial r} = \frac{1}{c^2} \frac{\partial^2 u}{\partial t^2}, \quad 0 \le r < a, 0 < t$$
 (7.3.51)

governs axisymmetric vibrations of a circular membrane, where u(r,t) is the vertical displacement of the membrane, r is the radial distance, t is time, c is the square root of the ratio of the tension of the membrane to its density, and a is the radius of the membrane. We shall solve (7.3.51)

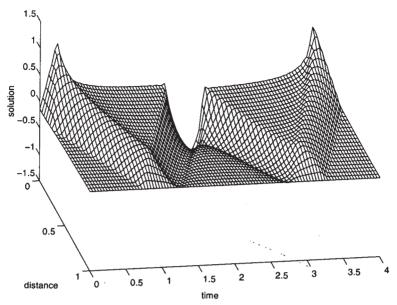


Figure 7.3.8: The axisymmetric vibrations $ca\rho u(r,t)/P$ of a circular membrane when struck by a hammer at various times ct/a and positions r/a for $\epsilon = a/4$.

when the membrane is initially at rest, u(r,0) = 0, and struck so that its initial velocity is

$$\frac{\partial u(r,0)}{\partial t} = \begin{cases} P/(\pi\epsilon^2 \rho), & 0 \le r < \epsilon \\ 0, & \epsilon < r < a. \end{cases}$$
 (7.3.52)

If this problem can be solved by separation of variables, then u(r,t) = R(r)T(t). Following the substitution of this u(r,t) into (7.3.51), separation of variables leads to

$$\frac{1}{rR}\frac{d}{dr}\left(r\frac{dR}{dr}\right) = \frac{1}{c^2T}\frac{d^2T}{dt^2} = -k^2$$
 (7.3.53)

or

$$\frac{1}{r}\frac{d}{dr}\left(r\frac{dR}{dr}\right) + k^2R = 0 \tag{7.3.54}$$

and

$$\frac{d^2T}{dt^2} + k^2c^2T = 0. (7.3.55)$$

The separation constant $-k^2$ must be negative so that we obtain solutions that remain bounded in the region $0 \le r < a$ and can satisfy the boundary condition. This boundary condition is u(a,t) = R(a)T(t) = 0 or R(a) = 0.

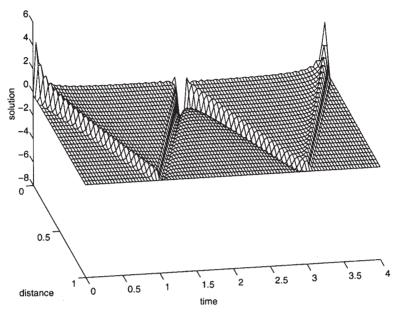


Figure 7.3.9: Same as Figure 7.3.8 except $\epsilon = a/20$.

The solutions of (7.3.54)–(7.3.55), subject to the boundary condition, are

$$R_n(r) = J_0\left(\frac{\lambda_n r}{a}\right) \tag{7.3.56}$$

and

$$T_n(t) = A_n \sin\left(\frac{\lambda_n ct}{a}\right) + B_n \cos\left(\frac{\lambda_n ct}{a}\right),$$
 (7.3.57)

where λ_n satisfies the equation $J_0(\lambda) = 0$. Because u(r,0) = 0 and $T_n(0) = 0$, $B_n = 0$. Consequently, the product solution is

$$u(r,t) = \sum_{n=1}^{\infty} A_n J_0\left(\frac{\lambda_n r}{a}\right) \sin\left(\frac{\lambda_n ct}{a}\right). \tag{7.3.58}$$

To determine A_n , we use the condition

$$\frac{\partial u(r,0)}{\partial t} = \sum_{n=1}^{\infty} \frac{\lambda_n c}{a} A_n J_0\left(\frac{\lambda_n r}{a}\right) = \begin{cases} P/(\pi \epsilon^2 \rho), & 0 \le r < \epsilon \\ 0, & \epsilon < r < a. \end{cases}$$
(7.3.59)

Equation (7.3.59) is a Fourier-Bessel expansion in the orthogonal function $J_0(\lambda_n r/a)$, where A_n equals

$$\frac{\lambda_n c}{a} A_n = \frac{2}{a^2 J_1^2(\lambda_n)} \int_0^{\epsilon} \frac{P}{\pi \epsilon^2 \rho} J_0\left(\frac{\lambda_n r}{a}\right) dr$$
 (7.3.60)

from (6.5.35) and (6.5.43) in Section 6.5. Carrying out the integration,

$$A_n = \frac{2PJ_1(\lambda_n\epsilon/a)}{c\pi\epsilon\rho\lambda_n^2J_1^2(\lambda_n)}$$
 (7.3.61)

or

$$u(r,t) = \frac{2P}{c\pi\epsilon\rho} \sum_{n=1}^{\infty} \frac{J_1(\lambda_n\epsilon/a)}{\lambda_n^2 J_1^2(\lambda_n)} J_0\left(\frac{\lambda_n r}{a}\right) \sin\left(\frac{\lambda_n ct}{a}\right). \tag{7.3.62}$$

Figures 7.3.7, 7.3.8, and 7.3.9 illustrate the solution (7.3.62) for various times and positions when $\epsilon = a/4$ and $\epsilon = a/20$. Figures 7.3.8 and 7.3.9 show that striking the membrane with a hammer generates a pulse that propagates out to the rim, reflects, inverts, and propagates back to the center. This process then repeats itself forever.

Problems

Solve the wave equation $u_{tt} = c^2 u_{xx}$, 0 < x < L, 0 < t subject to the boundary conditions that u(0,t) = u(L,t) = 0, t < 0 and the following initial conditions for 0 < x < L:

1.
$$u(x,0) = 0$$
, $u_t(x,0) = 1$

2.
$$u(x,0) = 1$$
, $u_t(x,0) = 0$

3.
$$u(x,0) = \begin{cases} 3hx/2L, & 0 < x < 2L/3 \\ 3h(L-x)/L, & 2L/3 < x < L, \end{cases} u_t(x,0) = 0$$

4.
$$u(x,0) = [3\sin(\pi x/L) - \sin(3\pi x/L)]/4$$
, $u_t(x,0) = 0$,

5.
$$u(x,0) = \sin(\pi x/L)$$
, $u_t(x,0) = \begin{cases} 0, & 0 < x < L/4 \\ a, & L/4 < x < 3L/4 \\ 0, & 3L/4 < x < L \end{cases}$

6.
$$u(x,0) = 0$$
, $u_t(x,0) = \begin{cases} ax/L, & 0 < x < L/2 \\ a(L-x)/L, & L/2 < x < L \end{cases}$

7.
$$u(x,0) = \begin{cases} x, & 0 < x < L/2 \\ L - x, & L/2 < x < L, \end{cases} u_t(x,0) = 0$$

8. Solve the wave equation

$$\frac{\partial^2 u}{\partial t^2} = c^2 \frac{\partial^2 u}{\partial x^2}, \qquad 0 < x < \pi, 0 < t$$

subject to the boundary conditions

$$\frac{\partial u(0,t)}{\partial x} = \frac{\partial u(\pi,t)}{\partial x} = 0, \qquad 0 < t$$

and the initial conditions

$$u(x,0) = 0$$
 and $\frac{\partial u(x,0)}{\partial t} = 1 + \cos^3(x)$, $0 < x < \pi$.

[Hint: You must include the separation constant of zero.]

9. The differential equation for the longitudinal vibrations of a rod within a viscous fluid is

$$\frac{\partial^2 u}{\partial t^2} + 2h \frac{\partial u}{\partial t} = c^2 \frac{\partial^2 u}{\partial x^2}, \qquad 0 < x < L, 0 < t,$$

where c is the velocity of sound in the rod and h is the damping coefficient. If the rod is fixed at x = 0 so that u(0,t) = 0 and allowed to freely oscillate at the other end x = L so that $u_x(L,t) = 0$, find the vibrations for any location x and subsequent time t if the rod has the initial displacement of u(x,0) = x and the initial velocity $u_t(x,0) = 0$ for 0 < x < L. Assume that $h < c\pi/(2L)$. Why?

10. A closed pipe of length L contains air whose density is slightly greater than that of the outside air in the ratio of $1+s_0$ to 1. Everything being at rest, we suddenly draw aside the disk closing one end of the pipe. We want to determine what happens *inside* the pipe after we remove the disk.

As the air rushes outside, it generates sound waves within the pipe. The wave equation

$$\frac{\partial^2 u}{\partial t^2} = c^2 \frac{\partial^2 u}{\partial x^2}$$

governs these waves, where c is the speed of sound and u(x,t) is the velocity potential. Without going into the fluid mechanics of the problem, the boundary conditions are

- a. No flow through the closed end: $u_x(0,t) = 0$.
- b. No infinite acceleration at the open end: $u_{xx}(L,t) = 0$.
- c. Air is initially at rest: $u_x(x,0) = 0$.
- d. Air initially has a density greater than the surrounding air by the amount s_0 : $u_t(x,0) = -c^2 s_0$.

Find the velocity potential at all positions within the pipe and all subsequent times.

11. One of the classic applications of the wave equation has been the explanation of the acoustic properties of string instruments. Usually we excite a string in one of three ways: by plucking (as in the harp, zither, etc.), by striking with a hammer (piano), or by bowing (violin, violoncello, etc.). In all these case, the governing partial differential equation is

$$\frac{\partial^2 u}{\partial t^2} = c^2 \frac{\partial^2 u}{\partial x^2}$$

with the boundary conditions u(0,t) = u(L,t) = 0, 0 < t. For each of following methods of exciting a string instrument, find the complete solution to the problem:

(a) Plucked string

For the initial conditions:

$$u(x,0) = \begin{cases} \beta x/a, & 0 < x < a \\ \beta (L-x)/(L-a), & a < x < L \end{cases}$$

and

$$u_t(x,0) = 0, \qquad 0 < x < L,$$

show that

$$u(x,t) = \frac{2\beta L^2}{\pi^2 a(L-a)} \sum_{n=1}^{\infty} \frac{1}{n^2} \sin\left(\frac{n\pi a}{L}\right) \sin\left(\frac{n\pi x}{L}\right) \cos\left(\frac{n\pi ct}{L}\right)$$

We note that the harmonics are absent where $\sin(n\pi a/L) = 0$. Thus, if we pluck the string at the center, all of the harmonics of even order will be absent. Furthermore, the intensity of the successive harmonics will vary as n^{-2} . The higher harmonics (overtones) are therefore relatively feeble compared to the n = 1 term (the fundamental).

(b) String excited by impact

The effect of the impact of a hammer depends upon the manner and duration of the contact, and is more difficult to estimate. However, as a first estimate, let

$$u(x,0) = 0, \qquad 0 < x < L$$

and

$$u_t(x,0) = \begin{cases} \mu, & a - \epsilon < x < a + \epsilon \\ 0, & \text{otherwise.} \end{cases}$$

where $\epsilon \ll 1$. Show that the solution in this case is

$$u(x,t) = \frac{4\mu L}{\pi^2 c} \sum_{n=1}^{\infty} \frac{1}{n^2} \sin\left(\frac{n\pi\epsilon}{L}\right) \sin\left(\frac{n\pi a}{L}\right) \sin\left(\frac{n\pi x}{L}\right) \sin\left(\frac{n\pi ct}{L}\right).$$

As in part (a), the *n*th mode is absent if the origin is at a node. The intensity of the overtones are now of the same order of magnitude; higher harmonics (overtones) are relatively more in evidence than in part (a).

(c) Bowed violin string

The theory of the vibration of a string when excited by bowing is poorly understood. The bow drags the string for a time until the string springs back. After awhile the process repeats. It can be shown⁹ that the proper initial conditions are

$$u(x,0) = 0, \qquad 0 < x < L$$

and

$$u_t(x,0) = 4\beta c(L-x)/L^2, \qquad 0 < x < L,$$

where β is the maximum displacement. Show that the solution is now

$$u(x,t) = \frac{8\beta}{\pi^2} \sum_{n=1}^{\infty} \frac{1}{n^2} \sin\left(\frac{n\pi x}{L}\right) \sin\left(\frac{n\pi ct}{L}\right).$$

⁹ See Lamb, H., 1960: The Dynamical Theory of Sound. Dover Publishers, Mineola, NY, Section 27.

7.4 D'ALEMBERT'S FORMULA

In the previous section we sought solutions to the homogeneous wave equation in the form of a product X(x)T(t). For the one-dimensional wave equation there is a more general method for constructing the solution. D'Alembert¹⁰ derived it in 1747.

Let us determine a solution to the homogeneous wave equation

$$\frac{\partial^2 u}{\partial t^2} = c^2 \frac{\partial^2 u}{\partial x^2}, \quad -\infty < x < \infty, 0 < t \tag{7.4.1}$$

which satisfies the initial conditions

$$u(x,0) = f(x)$$
 and $\frac{\partial u(x,0)}{\partial t} = g(x), -\infty < x < \infty.$ (7.4.2)

We begin by introducing two new variables ξ , η defined by $\xi = x + ct$ and $\eta = x - ct$ and set $u(x,t) = w(\xi,\eta)$. The variables ξ and η are called the *characteristics* of the wave equation. Using the chain rule,

$$\frac{\partial}{\partial x} = \frac{\partial \xi}{\partial x} \frac{\partial}{\partial \xi} + \frac{\partial \eta}{\partial x} \frac{\partial}{\partial \eta} = \frac{\partial}{\partial \xi} + \frac{\partial}{\partial \eta}$$
 (7.4.3)

$$\frac{\partial}{\partial t} = \frac{\partial \xi}{\partial t} \frac{\partial}{\partial \xi} + \frac{\partial \eta}{\partial t} \frac{\partial}{\partial \eta} = c \frac{\partial}{\partial \xi} - c \frac{\partial}{\partial \eta}$$
 (7.4.4)

$$\frac{\partial^2}{\partial x^2} = \frac{\partial \xi}{\partial x} \frac{\partial}{\partial \xi} \left(\frac{\partial}{\partial \xi} + \frac{\partial}{\partial \eta} \right) + \frac{\partial \eta}{\partial x} \frac{\partial}{\partial \eta} \left(\frac{\partial}{\partial \xi} + \frac{\partial}{\partial \eta} \right)$$
(7.4.5)

$$= \frac{\partial^2}{\partial \xi^2} + 2 \frac{\partial^2}{\partial \xi \partial \eta} + \frac{\partial^2}{\partial \eta^2}$$
 (7.4.6)

and similarly

$$c^{2} \frac{\partial^{2}}{\partial t^{2}} = c^{2} \left(\frac{\partial^{2}}{\partial \xi^{2}} - 2 \frac{\partial^{2}}{\partial \xi \partial \eta} + \frac{\partial^{2}}{\partial \eta^{2}} \right), \tag{7.4.7}$$

so that the wave equation becomes

$$\frac{\partial^2 w}{\partial \xi \partial \eta} = 0. \tag{7.4.8}$$

The general solution of (7.4.8) is

$$w(\xi, \eta) = F(\xi) + G(\eta).$$
 (7.4.9)

D'Alembert, J., 1747: Recherches sur la courbe que forme une corde tenduë mise en vibration. *Hist. Acad. R. Sci. Belles Lett.*, *Berlin*, 214–219.



Figure 7.4.1: Although largely self-educated in mathematics, Jean Le Rond d'Alembert (1717-1783) gained equal fame as a mathematician and philosophe of the continental Enlightenment. By the middle of the eighteenth century, he stood with such leading European mathematicians and mathematical physicists as Clairaut, D. Bernoulli, and Euler. Today we best remember him for his work in fluid dynamics and applying partial differential equations to problems in physics. (Portrait courtesy of the Archives de l'Académie des sciences, Paris.)

Thus, the general solution of (7.4.1) is of the form

$$u(x,t) = F(x+ct) + G(x-ct), (7.4.10)$$

where F and G are arbitrary functions of one variable and are assumed to be twice differentiable. Setting t = 0 in (7.4.10) and using the initial condition that u(x,0) = f(x),

$$F(x) + G(x) = f(x).$$
 (7.4.11)

The partial derivative of (7.4.10) with respect to t yields

$$\frac{\partial u(x,t)}{\partial t} = cF'(x+ct) - cG'(x-ct). \tag{7.4.12}$$

Here primes denote differentiation with respect to the argument of the function. If we set t = 0 in (7.4.12) and apply the initial condition that $u_t(x,0) = g(x)$,

$$cF'(x) - cG'(x) = g(x).$$
 (7.4.13)

Integrating (7.4.13) from 0 to any point x gives

$$F(x) - G(x) = \frac{1}{c} \int_0^x g(\tau) d\tau + C, \qquad (7.4.14)$$

where C is the constant of integration. Combining this result with (7.4.11),

$$F(x) = \frac{f(x)}{2} + \frac{1}{2c} \int_0^x g(\tau) d\tau + \frac{C}{2}$$
 (7.4.15)

and

$$G(x) = \frac{g(x)}{2} - \frac{1}{2c} \int_0^x g(\tau) d\tau - \frac{C}{2}.$$
 (7.4.16)

If we replace the variable x in the expression for F and G by x+ct and x-ct, respectively, and substitute the results into (7.4.10), we finally arrive at the formula

$$u(x,t) = \frac{f(x+ct) + f(x-ct)}{2} + \frac{1}{2c} \int_{x-ct}^{x+ct} g(\tau) d\tau.$$
 (7.4.17)

This is known as d'Alembert's formula for the solution of the wave equation (7.4.1) subject to the initial conditions (7.4.2). It gives a representation of the solution in terms of known initial conditions.

• Example 7.4.1

To illustrate d'Alembert's formula, let us find the solution to the wave equation (7.4.1) satisfying the initial conditions $u(x,0) = \sin(x)$ and $u_t(x,0) = 0, -\infty < x < \infty$. By d'Alembert's formula (7.4.17),

$$u(x,t) = \frac{\sin(x-ct) + \sin(x+ct)}{2} = \sin(x)\cos(ct).$$
 (7.4.18)

• Example 7.4.2

Let us find the solution to the wave equation (7.4.1) when u(x,0) = 0 and $u_t(x,0) = \sin(2x)$, $-\infty < x < \infty$. By d'Alembert's formula, the solution is

$$u(x,t) = \frac{1}{2c} \int_{x-ct}^{x+ct} \sin(2\tau) d\tau = \frac{\sin(2x)\sin(2ct)}{2}.$$
 (7.4.19)

In addition to providing a method of solving the wave equation, d'Alembert's solution may also be used to gain physical insight into the vibration of a string. Consider the case when we release a string with zero velocity after giving it an initial displacement of f(x). According to (7.4.17), the displacement at a point x at any time t is

$$u(x,t) = \frac{f(x+ct) + f(x-ct)}{2}.$$
 (7.4.20)

Because the function f(x-ct) is the same as the function of f(x) translated to the right by a distance equal to ct, f(x-ct) represents a wave of form f(x) traveling to the right with the velocity c, a forward wave. Similarly, we can interpret the function f(x+ct) as representing a wave with the shape f(x) traveling to the left with the velocity c, a backward wave. Thus, the solution (7.4.17) is a superposition of forward and backward waves traveling with the same velocity c and having the shape of the initial profile f(x) with half of the amplitude. Clearly the characteristics x+ct and x-ct give the propagation paths along which the waveform f(x) propagates.

• Example 7.4.3

To illustrate our physical interpretation of d'Alembert's solution, suppose that the string has an initial displacement defined by

$$f(x) = \begin{cases} a - |x|, & -a \le x \le a \\ 0, & \text{otherwise.} \end{cases}$$
 (7.4.21)

In Figure 7.4.2(A) the forward and backward waves, indicated by the dashed line, coincide at t=0. As time advances, both waves move in opposite directions. In particular, at t=a/(2c), they have moved through a distance a/2, resulting in the displacement of the string shown in Figure 7.4.2(B). Eventually, at t=a/c, the forward and backward waves completely separate. Finally, Figures 4.7.2(D) and 4.7.2(E) show how the waves radiate off to infinity at the speed of c. Note that at each point the string returns to its original position of rest after the passage of each wave.

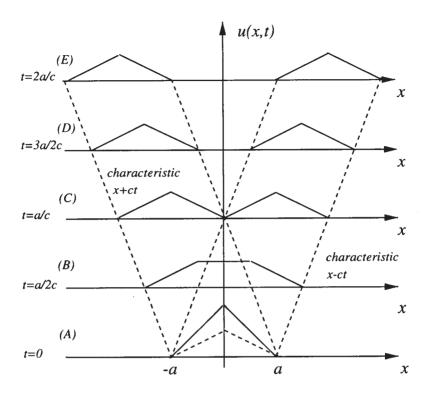


Figure 7.4.2: The propagation of waves due to an initial displacement according to d'Alembert's formula.

Consider now the opposite situation when u(x,0) = 0 and $u_t(x,0) = g(x)$. The displacement is

$$u(x,t) = \frac{1}{2c} \int_{x-ct}^{x+ct} g(\tau) d\tau.$$
 (7.4.22)

If we introduce the function

$$\varphi(x) = \frac{1}{2c} \int_0^x g(\tau) d\tau, \qquad (7.4.23)$$

then we can write (7.4.22) as

$$u(x,t) = \varphi(x+ct) - \varphi(x-ct), \qquad (7.4.24)$$

which again shows that the solution is a superposition of a forward wave $-\varphi(x-ct)$ and a backward wave $\varphi(x+ct)$ traveling with the same velocity c. The function φ , which we compute from (7.4.23) and the initial velocity g(x), determines the exact form of these waves.

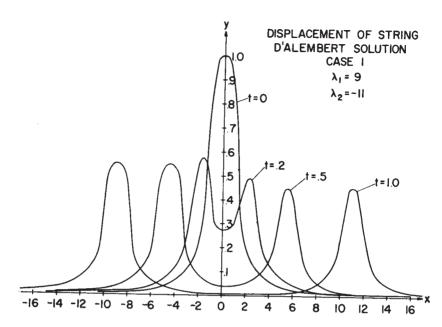


Figure 7.4.3: Displacement of an infinite, moving threadline when c = 10 and V = 1.

• Example 7.4.4: Vibration of a moving threadline

The characterization and analysis of the oscillations of a string or yarn have an important application in the textile industry because they describe the way that yarn winds on a bobbin¹¹. As we showed in Section 7.4.1, the governing equation, the "threadline equation," is

$$\frac{\partial^2 y}{\partial t^2} + \alpha \frac{\partial^2 y}{\partial x \partial t} + \beta \frac{\partial^2 y}{\partial x^2} = 0, \qquad (7.4.25)$$

where $\alpha=2V$, $\beta=V^2-gT/\rho$, V is the windup velocity, g is the gravitational attraction, T is the tension in the yarn, and ρ is the density of the yarn. We now introduce the characteristics $\xi=x+\lambda_1 t$ and $\eta=x+\lambda_2 t$, where λ_1 and λ_2 are yet undetermined. Upon substituting ξ and η into (7.4.25),

$$(\lambda_1^2 + 2V\lambda_1 + V^2 - gT/\rho)u_{\xi\xi} + (\lambda_2^2 + 2V\lambda_2 + V^2 - gT/\rho)u_{\eta\eta} + [2V^2 - 2gT/\rho + 2V(\lambda_1 + \lambda_2) + 2\lambda_1\lambda_2]u_{\xi\eta} = 0.$$
 (7.4.26)

¹¹ Reprinted from *J. Franklin Inst.*, **275**, Swope, R. D., and W. F. Ames, Vibrations of a moving threadline, 36–55, ©1963, with kind permission from Elsevier Science Ltd, The Boulevard, Langford Lane, Kidlington OX5 1GB, UK.

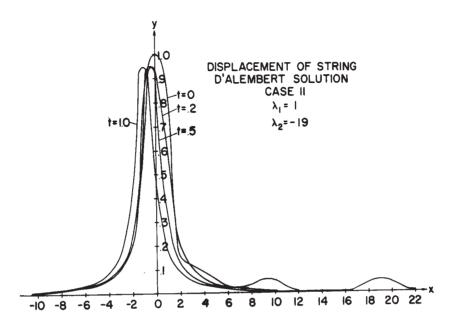


Figure 7.4.4: Displacement of an infinite, moving threadline when c = 11 and V = 10.

If we choose λ_1 and λ_2 to be roots of the equation:

$$\lambda^2 + 2V\lambda + V^2 - gT/\rho = 0, (7.4.27)$$

(7.4.26) reduces to the simple form

$$u_{\varepsilon_n} = 0, \tag{7.4.28}$$

which has the general solution

$$u(x,t) = F(\xi) + G(\eta) = F(x + \lambda_1 t) + G(x + \lambda_2 t). \tag{7.4.29}$$

Solving (7.4.27) yields

$$\lambda_1 = c - V \quad \text{and} \quad \lambda_2 = -c - V, \tag{7.4.30}$$

where $c = \sqrt{gT/\rho}$. If the initial conditions are

$$u(x,0) = f(x)$$
 and $u_t(x,0) = g(x)$, (7.4.31)

then

$$u(x,t) = \frac{1}{2c} \left[\lambda_1 f(x + \lambda_2 t) - \lambda_2 f(x + \lambda_1 t) + \int_{x + \lambda_2 t}^{x + \lambda_1 t} g(\tau) d\tau \right].$$
 (7.4.32)

Because λ_1 does not generally equal to λ_2 , the two waves that constitute the motion of the string move with different speeds and have different shapes and forms. For example, if

$$f(x) = \frac{1}{x^2 + 1}$$
 and $g(x) = 0$, (7.4.33)

$$u(x,t) = \frac{1}{2c} \left\{ \frac{c-V}{1 + [x - (c+V)t]^2} + \frac{c+V}{1 + [x - (c-V)t]^2} \right\}.$$
 (7.4.34)

Figures 7.4.3 and 7.4.4 illustrate this solution for several different parameters.

Problems

Use d'Alembert's formula to solve the wave equation (7.4.1) for the following initial conditions defined for $|x| < \infty$.

- 1. $u(x,0) = 2\sin(x)\cos(x)$ $u_t(x,0) = \cos(x)$
- 2. $u(x,0) = x \sin(x)$ $u_t(x,0) = \cos(2x)$
- 3. $u(x,0) = 1/(x^2 + 1)$ $u_t(x,0) = e^x$
- 4. $u(x,0) = e^{-x}$ $u_t(x,0) = 1/(x^2 + 1)$
- 5. $u(x,0) = \cos(\pi x/2)$ $u_t(x,0) = \sinh(ax)$
- 6. $u(x,0) = \sin(3x)$ $u_t(x,0) = \sin(2x) \sin(x)$

7.5 THE LAPLACE TRANSFORM METHOD

The solution of linear partial differential equations by Laplace transforms is the most commonly employed analytic technique after the method of separation of variables. Because the transform consists solely of an integration with respect to time, we obtain a transform which varies both in x and s, namely

$$U(x,s) = \int_0^\infty u(x,t)e^{-st} dt.$$
 (7.5.1)

Partial derivatives involving time have transforms similar to those that we encountered in the case of functions of a single variable. They include

$$\mathcal{L}[u_t(x,t)] = sU(x,s) - u(x,0) \tag{7.5.2}$$

and

$$\mathcal{L}[u_{tt}(x,t)] = s^2 U(x,s) - su(x,0) - u_t(x,0). \tag{7.5.3}$$

These transforms introduce the initial conditions via u(x, 0) and $u_t(x, 0)$. On the other hand, derivatives involving x become

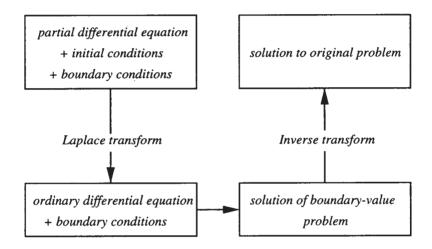
$$\mathcal{L}[u_x(x,t)] = \frac{d}{dx} \left\{ \mathcal{L}[u(x,t)] \right\} = \frac{dU(x,s)}{dx}$$
 (7.5.4)

and

$$\mathcal{L}[u_{xx}(x,t)] = \frac{d^2}{dx^2} \left\{ \mathcal{L}[u(x,t)] \right\} = \frac{d^2 U(x,s)}{dx^2}.$$
 (7.5.5)

Because the transformation has eliminated the time variable, only U(x,s) and its derivatives remain in the equation. Consequently, we have transformed the partial differential equation into a boundary-value problem for an ordinary differential equation. Because this equation is often easier to solve than a partial differential equation, the use of Laplace transforms has considerably simplified the original problem. Of course, the Laplace transforms must exist for this technique to work.

To summarize this method, we have constructed the following schematic:



In the following examples, we will illustrate transform methods by solving the classic equation of telegraphy as it applies to a uniform transmission line. The line has a resistance R, an inductance L, a capacitance C, and a leakage conductance G per unit length. We denote the current in the direction of positive x by I; V is the voltage drop across the transmission line at the point x. The dependent variables I and V are functions of both distance x along the line and time t.

To derive the differential equations that govern the current and voltage in the line, consider the points A at x and B at $x + \Delta x$ in Figure 7.5.1. The current and voltage at A are I(x,t) and V(x,t); at B, $I + \frac{\partial I}{\partial x} \Delta x$ and $V + \frac{\partial V}{\partial x} \Delta x$. Therefore, the voltage drop from A to B is $-\frac{\partial V}{\partial x} \Delta x$ and the current in the line is $I + \frac{\partial I}{\partial x} \Delta x$. Neglecting terms that are proportional to $(\Delta x)^2$,

$$\left(L\frac{\partial I}{\partial t} + RI\right)\Delta x = -\frac{\partial V}{\partial x}\Delta x. \tag{7.5.6}$$

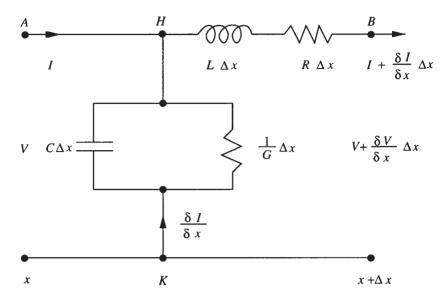


Figure 7.5.1: Schematic of an uniform transmission line.

The voltage drop over the parallel portion HK of the line is V while the current in this portion of the line is $-\frac{\partial I}{\partial x}\Delta x$. Thus,

$$\left(C\frac{\partial V}{\partial t} + GV\right)\Delta x = -\frac{\partial I}{\partial x}\Delta x. \tag{7.5.7}$$

Therefore, the differential equations for I and V are

$$L\frac{\partial I}{\partial t} + RI = -\frac{\partial V}{\partial x} \tag{7.5.8}$$

and

$$C\frac{\partial V}{\partial t} + GV = -\frac{\partial I}{\partial x}. (7.5.9)$$

Turning to the initial conditions, we solve these simultaneous partial differential equations with the initial conditions:

$$I(x,0) = I_0(x) \tag{7.5.10}$$

and

$$V(x,0) = V_0(x) (7.5.11)$$

for 0 < t. There are also boundary conditions at the ends of the line; we will introduce them for each specific problem. For example, if the line is short-circuited at x = a, V = 0 at x = a; if there is an open circuit at x = a, I = 0 at x = a.

To solve (7.5.8)-(7.5.9) by Laplace transforms, we take the Laplace transform of both sides of these equations, which yields

$$(Ls+R)\overline{I}(x,s) = -\frac{d\overline{V}(x,s)}{dx} + LI_0(x)$$
 (7.5.12)

and

$$(Cs+G)\overline{V}(x,s) = -\frac{d\overline{I}(x,s)}{dx} + CV_0(x).$$
 (7.5.13)

Eliminating \overline{I} gives an ordinary differential equation in \overline{V} :

$$\frac{d^{2}\overline{V}}{dx^{2}} - q^{2}\overline{V} = L\frac{dI_{0}(x)}{dx} - C(Ls + R)V_{0}(x), \tag{7.5.14}$$

where $q^2 = (Ls + R)(Cs + G)$. After finding \overline{V} , we may compute \overline{I} from

$$\overline{I} = -\frac{1}{Ls+R} \frac{d\overline{V}}{dx} + \frac{LI_0(x)}{Ls+R}.$$
 (7.5.15)

At this point we treat several classic cases.

• Example 7.5.1: The semi-infinite transmission line

We consider the problem of a semi-infinite line x > 0 with no initial current and charge. The end x = 0 has a constant voltage E for 0 < t. In this case,

$$\frac{d^2\overline{V}}{dx^2} - q^2\overline{V} = 0, \qquad x > 0. \tag{7.5.16}$$

The boundary conditions at the ends of the line are

$$V(0,t) = E, \qquad 0 < t \tag{7.5.17}$$

and V(x,t) is finite as $x \to \infty$. The transform of these boundary conditions is

$$\overline{V}(0,s) = E/s$$
 and $\lim_{x \to \infty} \overline{V}(x,s) < \infty.$ (7.5.18)

The general solution of (7.5.16) is

$$\overline{V}(x,s) = Ae^{-qx} + Be^{qx}.$$
 (7.5.19)

The requirement that \overline{V} remains finite as $x \to \infty$ forces B = 0. The boundary condition at x = 0 gives A = E/s. Thus,

$$\overline{V}(x,s) = \frac{E}{s} \exp[-\sqrt{(Ls+R)(Cs+G)}x]. \tag{7.5.20}$$

We will discuss the general case later. However, for the so-called "loss-less" line, where R=G=0,

$$\overline{V}(x,s) = \frac{E}{s} \exp(-sx/c), \tag{7.5.21}$$

where $c = 1/\sqrt{LC}$. Consequently,

$$V(x,t) = EH\left(t - \frac{x}{c}\right),\tag{7.5.22}$$

where H(t) is Heaviside's step function. The physical interpretation of this solution is as follows: V(x,t) is zero up to the time x/c at which time a wave traveling with speed c from x=0 would arrive at the point x. V(x,t) has the constant value E afterwards.

For the so-called "distortionless" line, $R/L = G/C = \rho$,

$$V(x,t) = Ee^{-\rho x/c}H\left(t - \frac{x}{c}\right). \tag{7.5.23}$$

In this case, the disturbance not only propagates with velocity c but also attenuates as we move along the line.

Suppose now, that instead of applying a constant voltage E at x = 0, we apply a time-dependent voltage, f(t). The only modification is that in place of (7.5.20),

$$\overline{V}(x,s) = F(s)e^{-qx}. (7.5.24)$$

In the case of the distortionless line, $q = (s + \rho)/c$, this becomes

$$\overline{V}(x,s) = F(s)e^{-(s+\rho)x/c} \tag{7.5.25}$$

and

$$V(x,t) = e^{-\rho x/c} f\left(t - \frac{x}{c}\right) H\left(t - \frac{x}{c}\right). \tag{7.5.26}$$

Thus, our solution shows that the voltage at x is zero up to the time x/c. Afterwards V(x,t) follows the voltage at x=0 with a time lag of x/c and decreases in magnitude by $e^{-\rho x/c}$.

• Example 7.5.2: The finite transmission line

We now discuss the problem of a finite transmission line 0 < x < l with zero initial current and charge. We ground the end x = 0 and maintain the end x = l at constant voltage E for 0 < t.

The transformed partial differential equation becomes

$$\frac{d^2 \overline{V}}{dx^2} - q^2 \overline{V} = 0, \qquad 0 < x < l. \tag{7.5.27}$$

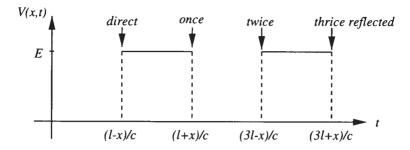


Figure 7.5.2: The voltage within a lossless, finite transmission line of length l as a function of time t.

The boundary conditions are

$$V(0,t) = 0$$
 and $V(l,t) = E$, $0 < t$. (7.5.28)

The Laplace transform of these boundary conditions is

$$\overline{V}(0,s) = 0$$
 and $\overline{V}(l,s) = E/s$. (7.5.29)

The solution of (7.5.27) which satisfies the boundary conditions is

$$\overline{V}(x,s) = \frac{E \sinh(qx)}{s \sinh(ql)}.$$
 (7.5.30)

Let us rewrite (7.5.30) in a form involving negative exponentials and expand the denominator by the binomial theorem,

$$\overline{V}(x,s) = \frac{E}{s} e^{-q(l-x)} \frac{1 - \exp(-2qx)}{1 - \exp(-2ql)}$$
(7.5.31)

$$= \frac{E}{s}e^{-q(l-x)}(1 - e^{-2qx})\left(1 + e^{-2ql} + e^{-4ql} + \cdots\right)$$
 (7.5.32)

$$=\frac{E}{s}\left[e^{-q(l-x)}-e^{-q(l+x)}+e^{-q(3l-x)}-e^{-q(3l+x)}+\cdots\right].$$
 (7.5.33)

In the special case of the lossless line where q = s/c,

$$\overline{V}(x,s) = \frac{E}{s} \left[e^{-s(l-x)/c} - e^{-s(l+x)/c} + e^{-s(3l-x)/c} - e^{-s(3l+x)/c} + \cdots \right]$$
(7.5.34)

or

$$V(x,t) = E\left[H\left(t - \frac{l-x}{c}\right) - H\left(t - \frac{l+x}{c}\right) + H\left(t - \frac{3l-x}{c}\right) - H\left(t - \frac{3l+x}{c}\right) + \cdots\right].$$
 (7.5.35)

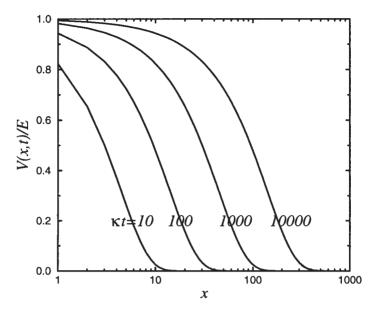


Figure 7.5.3: The voltage within a submarine cable as a function of distance for various κt 's.

We illustrate (7.5.35) in Figure 7.5.2. The voltage at x is zero up to the time (l-x)/c, at which time a wave traveling directly from the end x = l would reach the point x. The voltage then has the constant value E up to the time (l+x)/c, at which time a wave traveling from the end x = l and reflected back from the end x = 0 would arrive. From this time up to the time of arrival of a twice-reflected wave, it has the value zero, and so on.

• Example 7.5.3: The semi-infinite transmission line reconsidered

In the first example, we showed that the transform of the solution for the semi-infinite line is

$$\overline{V}(x,s) = \frac{E}{s}e^{-qx}, \qquad (7.5.36)$$

where $q^2 = (Ls + R)(Cs + G)$. In the case of a lossless line (R = G = 0), we found traveling wave solutions.

In this example, we shall examine the case of a submarine cable¹² where L = G = 0. In this special case,

$$\overline{V}(x,s) = \frac{E}{s} e^{-x\sqrt{s/\kappa}}, \qquad (7.5.37)$$

¹² First solved by Thomson, W., 1855: On the theory of the electric telegraph. *Proc. R. Soc. London*, A7, 382-399.

where $\kappa = 1/(RC)$. From a table of Laplace transforms, ¹³ we can immediately invert (7.5.37) and find that

$$V(x,t) = E \operatorname{erfc}\left(\frac{x}{2\sqrt{\kappa t}}\right),$$
 (7.5.38)

where erfc is the complementary error function. Unlike the traveling wave solution, the voltage diffuses into the cable as time increases. We illustrate (7.5.38) in Figure 7.5.3.

• Example 7.5.4: A short-circuited, finite transmission line

Let us find the voltage of a lossless transmission line of length l that initially has the constant voltage E. At t=0, we ground the line at x=0 while we leave the end x=l insulated.

The transformed partial differential equation now becomes

$$\frac{d^2 \overline{V}}{dx^2} - \frac{s^2}{c^2} \overline{V} = -\frac{sE}{c^2}, \tag{7.5.39}$$

where $c = 1/\sqrt{LC}$. The boundary conditions are

$$\overline{V}(0,s) = 0$$
 (7.5.40)

and

$$\overline{I}(l,s) = -\frac{1}{Ls} \frac{d\overline{V}(l,s)}{dx} = 0$$
 (7.5.41)

from (7.5.15).

The solution to this boundary-value problem is

$$\overline{V}(x,s) = \frac{E}{s} - \frac{E \cosh[s(l-x)/c]}{s \cosh(sl/c)}.$$
 (7.5.42)

The first term on the right side of (7.5.42) is easy to invert and equals E. The second term is much more difficult to handle. We will use Bromwich's integral.

In Section 4.10 we showed that

$$\mathcal{L}^{-1}\left\{\frac{\cosh[s(l-x)/c]}{s\,\cosh(sl/c)}\right\} = \frac{1}{2\pi i} \int_{c-\infty i}^{c+\infty i} \frac{\cosh[z(l-x)/c]e^{tz}}{z\,\cosh(zl/c)} \, dz. \tag{7.5.43}$$

¹³ See Churchill, R. V., 1972: Operational Mathematics, McGraw-Hill Book, New York, Section 27.

To evaluate this integral we must first locate and then classify the singularities. Using the product formula for the hyperbolic cosine,

$$\frac{\cosh[z(l-x)/c]}{z\cosh(zl/c)} = \frac{\left[1 + \frac{4z^2(l-x)^2}{c^2\pi^2}\right]\left[1 + \frac{4z^2(l-x)^2}{9c^2\pi^2}\right]\cdots}{z\left[1 + \frac{4z^2l^2}{c^2\pi^2}\right]\left[1 + \frac{4z^2l^2}{9c^2\pi^2}\right]\cdots}.$$
 (7.5.44)

This shows that we have an infinite number of simple poles located at z=0 and $z_n=\pm(2n-1)\pi ci/(2l)$, where $n=1,2,3,\ldots$. Therefore, Bromwich's contour can lie along, and just to the right of, the imaginary axis. By Jordan's lemma we close the contour with a semicircle of infinite radius in the left half of the complex plane. Computing the residues,

$$\operatorname{Res}\left\{\frac{\cosh[z(l-x)/c]e^{tz}}{z\,\cosh(zl/c)};0\right\} = \lim_{z\to 0}\frac{\cosh[z(l-x)/c]e^{tz}}{\cosh(zl/c)} = 1 \quad (7.5.45)$$

and

$$\operatorname{Res} \left\{ \frac{\cosh[z(l-x)/c]e^{tz}}{z \cosh(zl/c)}; z_n \right\}$$

$$= \lim_{z \to z_n} \frac{(z-z_n) \cosh[z(l-x)/c]e^{tz}}{z \cosh(zl/c)}$$

$$= \frac{\cosh[(2n-1)\pi(l-x)i/(2l)] \exp[\pm(2n-1)\pi cti/(2l)]}{[(2n-1)\pi i/2] \sinh[(2n-1)\pi i/2]}$$

$$= \frac{(-1)^{n+1}}{(2n-1)\pi/2} \cos\left[\frac{(2n-1)\pi(l-x)}{2l}\right] \exp\left[\pm\frac{(2n-1)\pi cti}{2l}\right].$$
(7.5.48)

Summing the residues and using the relationship that $\cos(t) = (e^{ti} + e^{-ti})/2$,

$$V(x,t) = E - E \left\{ 1 - \frac{4}{\pi} \sum_{n=1}^{\infty} \frac{(-1)^{n+1}}{2n-1} \cos \left[\frac{(2n-1)\pi(l-x)}{2l} \right] \right.$$

$$\times \cos \left[\frac{(2n-1)\pi ct}{2l} \right] \right\}$$

$$= \frac{4E}{\pi} \sum_{n=1}^{\infty} \frac{(-1)^{n+1}}{2n-1} \cos \left[\frac{(2n-1)\pi(l-x)}{2l} \right] \cos \left[\frac{(2n-1)\pi ct}{2l} \right].$$
(7.5.50)

An alternative to contour integration is to rewrite (7.5.42) as

$$\overline{V}(x,s) = \frac{E}{s} \left(1 - \frac{\exp(-sx/c)\{1 + \exp[-2s(l-x)/c]\}}{1 + \exp(-2sl/c)} \right)$$
 (7.5.51)
$$= \frac{E}{s} \left[1 - e^{-sx/c} - e^{-s(2l-x)/c} + e^{-s(2l+x)/c} + \cdots \right]$$
 (7.5.52)

so that

$$V(x,t) = E\left[1 - H\left(t - \frac{x}{c}\right) - H\left(t - \frac{2l - x}{c}\right) + H\left(t - \frac{2l + x}{c}\right) + \cdots\right].$$
(7.5.53)

• Example 7.5.5: The general solution of the equation of telegraphy

In this example we solve the equation of telegraphy without any restrictions on R, C, G or L. We begin by eliminating the dependent variable I(x,t) from the set of Equations (7.5.8)–(7.5.9). This yields

$$CL\frac{\partial^2 V}{\partial t^2} + (GL + RC)\frac{\partial V}{\partial t} + RGV = \frac{\partial^2 V}{\partial x^2}.$$
 (7.5.54)

We next take the Laplace transform of (7.5.54) assuming that V(x,0) = f(x) and $V_t(x,0) = g(x)$. The transformed version of (7.5.54) is

$$\frac{d^2\overline{V}}{dx^2} - [CLs^2 + (GL + RC)s + RG]\overline{V} = -CLg(x) - (CLs + GL + RC)f(x)$$
 (7.5.55)

or

$$\frac{d^2 \overline{V}}{dx^2} - \frac{(s+\rho)^2 - \sigma^2}{c^2} \overline{V} = -\frac{g(x)}{c^2} - \left(\frac{s}{c^2} + \frac{2\rho}{c^2}\right) f(x), \qquad (7.5.56)$$

where $c^2 = 1/LC$, $\rho = c^2(RC + GL)/2$ and $\sigma = c^2(RC - GL)/2$.

We solve (7.5.56) by Fourier transforms (see Section 3.6) with the requirement that the solution dies away as $|x| \to \infty$. The most convenient way of expressing this solution is the convolution product (see Section 3.5)

$$\overline{V}(x,s) = \left[\frac{g(x)}{c} + \left(\frac{s}{c} + \frac{2\rho}{c} \right) f(x) \right] * \frac{\exp[-|x|\sqrt{(s+\rho)^2 - \sigma^2/c}]}{2\sqrt{(s+\rho)^2 - \sigma^2}}.$$
(7.5.57)

From a table of Laplace transforms,

$$\mathcal{L}^{-1} \left[\frac{\exp\left(-b\sqrt{s^2 - a^2}\right)}{\sqrt{s^2 - a^2}} \right] = I_0 \left(a\sqrt{t^2 - b^2} \right) H(t - b), \qquad (7.5.58)$$

where b > 0 and $I_0()$ is the zeroth order modified Bessel function of the first kind. Therefore, by the first shifting theorem,

$$\mathcal{L}^{-1}\left\{\frac{\exp\left[-|x|\sqrt{(s+\rho)^2-\sigma^2}/c\right]}{\sqrt{(s+\rho)^2-\sigma^2}}\right\}$$
$$=e^{-\rho t}I_0\left[\sigma\sqrt{t^2-(x/c)^2}\right]H\left(t-\frac{|x|}{c}\right). \quad (7.5.59)$$

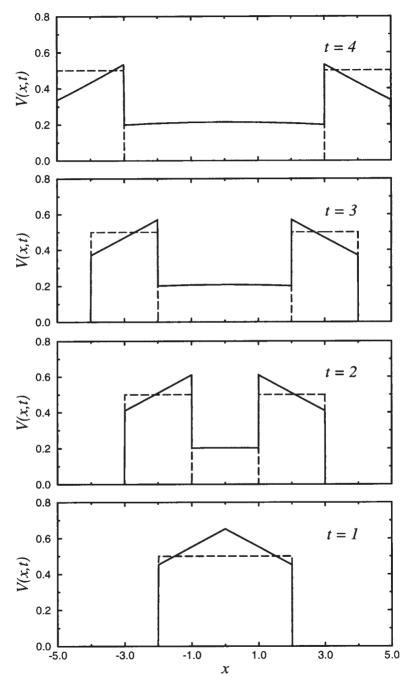


Figure 7.5.4: The evolution of the voltage with time given by the general equation of telegraphy for initial conditions and parameters stated in the text.

Using (7.5.59) to invert (7.5.57), we have that

$$V(x,t) = \frac{1}{2c}e^{-\rho t}g(x) * I_0 \left[\sigma\sqrt{t^2 - (x/c)^2}\right]H(t - |x|/c)$$

$$+ \frac{1}{2c}e^{-\rho t}f(x) * \frac{\partial}{\partial t}\left\{I_0[\sigma\sqrt{t^2 - (x/c)^2}]\right\}H(t - |x|/c)$$

$$+ \frac{\rho}{c}e^{-\rho t}f(x) * I_0 \left[\sigma\sqrt{t^2 - (x/c)^2}\right]H(t - |x|/c)$$

$$+ \frac{1}{2}e^{-\rho t}[f(x + ct) + f(x - ct)]. \tag{7.5.60}$$

The last term in (7.5.60) arises from noting that $sF(s) = \mathcal{L}[f(t)] + f(0)$. If we explicitly write out the convolution, the final form of the solution is

$$V(x,t) = \frac{1}{2}e^{-\rho t}[f(x+ct) + f(x-ct)] + \frac{1}{2c}e^{-\rho t}\int_{x-ct}^{x+ct} [g(\eta) + 2\rho f(\eta)]I_0 \left[\sigma\sqrt{c^2t^2 - (x-\eta)^2}/c\right] d\eta + \frac{1}{2c}e^{-\rho t}\int_{x-ct}^{x+ct} f(\eta)\frac{\partial}{\partial t}\left\{I_0\left[\sigma\sqrt{c^2t^2 - (x-\eta)^2}/c\right]\right\} d\eta.$$
(7.5.61)

The physical interpretation of the first line of (7.5.61) is straightforward. It represents damped progressive waves; one is propagating to the right and the other to the left. In addition to these progressive waves, there is a contribution from the integrals, even after the waves have passed. These integrals include all of the points where f(x) and g(x) are nonzero within a distance ct from the point in question. This effect persists through all time, although dying away, and constitutes a residue or tail. Figure 7.5.4 illustrates this for $\rho = 0.1$, $\sigma = 0.2$, and c = 1. We evaluated the integrals by Simpson's rule for the initial conditions f(x) = H(x+1) - H(x-1) and g(x) = 0. We have also included the solution for the lossless case for comparison. If there was no loss, then two pulses would propagate to the left and right as shown by the dashed line. However, with resistance and leakage the waves leave a residue after their leading edge has passed.

Problems

1. Use transform methods to solve the wave equation

$$\frac{\partial^2 u}{\partial t^2} = \frac{\partial^2 u}{\partial x^2}, \quad 0 < x < 1, 0 < t$$

for the boundary conditions

$$u(0,t) = u(1,t) = 0,$$
 $0 < t$

and the initial conditions

$$u(x,0) = 0$$
, $\frac{\partial u(0,t)}{\partial t} = 1$, $0 < x < 1$.

2. Use transform methods to solve the wave equation

$$\frac{\partial^2 u}{\partial t^2} = \frac{\partial^2 u}{\partial x^2}, \quad 0 < x < 1, 0 < t$$

for the boundary conditions

$$u(0,t) = u_x(1,t) = 0,$$
 $0 < t$

and the initial conditions

$$u(x,0) = 0$$
, $\frac{\partial u(0,t)}{\partial t} = x$, $0 < x < 1$.

3. Use transform methods to solve the wave equation

$$\frac{\partial^2 u}{\partial t^2} = \frac{\partial^2 u}{\partial x^2}, \quad 0 < x < 1, 0 < t$$

for the boundary conditions

$$u(0,t) = u(1,t) = 0,$$
 $0 < t$

and the initial conditions

$$u(x,0) = \sin(\pi x), \quad \frac{\partial u(x,0)}{\partial t} = -\sin(\pi x), \quad 0 < x < 1.$$

4. Use transform methods to solve the wave equation

$$\frac{\partial^2 u}{\partial t^2} = c^2 \frac{\partial^2 u}{\partial x^2}, \quad 0 < x < a, 0 < t$$

for the boundary conditions

$$u(0,t) = \sin(\omega t), \quad u(a,t) = 0, \qquad 0 < t$$

and the initial conditions

$$u(x,0) = 0$$
, $\frac{\partial u(x,0)}{\partial t} = 0$, $0 < x < a$.

Assume that $\omega a/c$ is not an integer multiple of π . Why?

5. Use transform methods to solve the wave equation

$$\frac{\partial^2 u}{\partial t^2} - \frac{\partial^2 u}{\partial x^2} = t e^{-x}, \quad 0 < x < \infty, 0 < t$$

for the boundary conditions

$$u(0,t) = 1 - e^{-t}$$
, $\lim_{x \to \infty} |u(x,t)| \sim x^n$, n finite, $0 < t$

and the initial conditions

$$u(x,0) = 0$$
, $\frac{\partial u(x,0)}{\partial t} = x$, $0 < x < \infty$.

6. Use transform methods to solve the wave equation

$$\frac{\partial^2 u}{\partial t^2} - \frac{\partial^2 u}{\partial x^2} = xe^{-t}, \quad 0 < x < \infty, 0 < t$$

for the boundary conditions

$$u(0,t) = \cos(t)$$
, $\lim_{x \to \infty} |u(x,t)| \sim x^n$, n finite, $0 < t$

and the initial conditions

$$u(x,0) = 1$$
, $\frac{\partial u(x,0)}{\partial t} = 0$, $0 < x < \infty$.

7. Use transform methods to solve the wave equation

$$\frac{\partial^2 u}{\partial t^2} = \frac{\partial^2 u}{\partial x^2}, \quad 0 < x < L, 0 < t$$

for the boundary conditions

$$u(0,t) = 0, \quad \frac{\partial^2 u(L,t)}{\partial t^2} + \frac{k}{m} \frac{\partial u(L,t)}{\partial x} = g, \quad 0 < t$$

and the initial conditions

$$u(x,0) = 0$$
, $\frac{\partial u(x,0)}{\partial t} = 0$, $0 < x < L$,

where c, k, m, and g are constants.

8. Use transform methods¹⁴ to solve the wave equation

$$\frac{\partial^2 u}{\partial t^2} = c^2 \frac{\partial}{\partial x} \left(x \frac{\partial u}{\partial x} \right), \quad 0 < x < 1, 0 < t$$

for the boundary conditions

$$\lim_{t \to \infty} |u(x,t)| < \infty, \quad u(1,t) = A\sin(\omega t), \quad 0 < t$$

and the initial conditions

$$u(x,0) = 0, \quad \frac{\partial u(x,0)}{\partial t} = 0, \quad 0 < x < 1.$$

Assume that $2\omega \neq c\beta_n$, where $J_0(\beta_n) = 0$. [Hint: The ordinary differential equation

$$\frac{d}{dx}\left(x\frac{dU}{dx}\right) - \frac{s^2}{c^2}U = 0$$

has the solution

$$U(x,s) = c_1 I_0\left(\frac{s}{c}\sqrt{x}\right) + c_2 K_0\left(\frac{s}{c}\sqrt{x}\right),$$

where $I_0(x)$ and $K_0(x)$ are modified Bessel functions of the first and second kind, respectively. Note that $J_n(iz) = i^n I_n(z)$ and $I_n(iz) = i^n J_n(z)$ for complex z.]

- 9. A lossless transmission line of length ℓ has a constant voltage E applied to the end x=0 while we insulate the other end $[u_x(\ell,t)=0]$. Find the voltage at any point on the line if the initial current and charge are zero.
- 10. Solve the equation of telegraphy without leakage

$$\frac{\partial^2 u}{\partial x^2} = CR \frac{\partial u}{\partial t} + CL \frac{\partial^2 u}{\partial t^2}, \qquad 0 < x < \ell, 0 < t$$

subject to the boundary conditions

$$u(0,t) = 0$$
 and $u(\ell,t) = E$, $0 < t$

and the initial conditions

$$u(x,0) = u_t(x,0) = 0, \qquad 0 < x < \ell.$$

¹⁴ Suggested by a problem solved by Brown, J., 1975: Stresses in towed cables during re-entry. J. Spacecr. Rockets, 12, 524-527.

Assume that $4\pi^2 L/CR^2\ell^2 > 1$. Why?

11. The pressure and velocity oscillations from water hammer in a pipe without friction¹⁵ are given by the equations

$$\frac{\partial p}{\partial t} = -\rho c^2 \frac{\partial u}{\partial x}$$

and

$$\frac{\partial u}{\partial t} = -\frac{1}{\rho} \frac{\partial p}{\partial x},$$

where p(x,t) denotes the pressure perturbation, u(x,t) is the velocity perturbation, c is the speed of sound in water, and ρ is the density of water. These two first-order partial differential equations may be combined to yield

$$\frac{\partial^2 p}{\partial t^2} = c^2 \frac{\partial^2 p}{\partial x^2}.$$

Find the solution to this partial differential equation if $p(0,t) = p_0$ and u(L,t) = 0 and the initial conditions are $p(x,0) = p_0$, $p_t(x,0) = 0$ and $u(x,t) = u_0$.

12. Use Laplace transforms to solve the wave equation 16

$$\frac{\partial^2(ru)}{\partial t^2} = c^2 \frac{\partial^2(ru)}{\partial r^2}, \qquad a < r < \infty, \ 0 < t$$

subject to the boundary conditions that

$$-\rho c^2 \left(\frac{\partial^2 u}{\partial r^2} + \frac{2}{3r} \frac{\partial u}{\partial r} \right) \bigg|_{r=a} = p_0 e^{-\alpha t} H(t) \text{ and } \lim_{r \to \infty} |u(r,t)| < \infty, \quad 0 < t,$$

where $\alpha > 0$, and the initial conditions that

$$u(r,0) = u_t(r,0) = 0, \qquad a < r < \infty.$$

13. Consider a vertical rod or column of length L that is supported at both ends. The elastic waves that arise when the support at the bottom is suddenly removed are governed by the wave equation¹⁷

$$\frac{\partial^2 u}{\partial t^2} = c^2 \frac{\partial^2 u}{\partial x^2} + g, \qquad 0 < x < L, \ 0 < t,$$

¹⁵ See Rich, G. R., 1945: Water-hammer analysis by the Laplace-Mellin transformation. *Trans. ASME*, **67**, 361–376.

¹⁶ Originally solved using Fourier transforms by Sharpe, J. A., 1942: The production of elastic waves by explosion pressures. I. Theory and empirical field observations. *Geophysics*, 7, 144–154.

¹⁷ Abstracted with permission from Hall, L. H., 1953: Longitudinal vibrations of a vertical column by the method of Laplace transform. *Am. J. Phys.*, **21**, 287-292. ©1953 American Association of Physics Teachers.

where g denotes the gravitational acceleration, $c^2 = E/\rho$, E is Young's modulus and ρ is the mass density. Find the wave solution if the boundary conditions are

$$\frac{\partial u(0,t)}{\partial x} = \frac{\partial u(L,t)}{\partial x} = 0, \qquad 0 < t$$

and the initial conditions are

$$u(x,0) = -\frac{gx^2}{2c^2}, \qquad \frac{\partial u(x,0)}{\partial t} = 0, \qquad 0 < x < L.$$

14. Solve the telegraph-like equation 18

$$\frac{\partial^2 u}{\partial t^2} + k \frac{\partial u}{\partial t} = c^2 \left(\frac{\partial^2 u}{\partial x^2} + \alpha \frac{\partial u}{\partial x} \right), \qquad 0 < x < \infty, \ 0 < t$$

subject to the boundary conditions

$$\frac{\partial u(0,t)}{\partial x} = -u_0 \delta(t), \quad \lim_{x \to \infty} |u(x,t)| < \infty, \qquad 0 < x < \infty$$

and the initial conditions

$$u(x,0) = u_0, \quad u_t(x,0) = 0, \quad 0 < t$$

with $\alpha c > k$.

Step 1: Take the Laplace transform of the partial differential equation and boundary conditions and show that

$$\frac{d^2U(x,s)}{dx^2} + \alpha \frac{dU(x,s)}{dx} - \left(\frac{s^2 + ks}{c^2}\right)U(x,s) = -\left(\frac{s + k}{c^2}\right)u_0$$

with $U'(0,s) = -u_0$ and $\lim_{x\to\infty} |U(x,s)| < \infty$.

Step 2: Show that the solution to the previous step is

$$U(x,s) = \frac{u_0}{s} + u_0 e^{-\alpha x/2} \frac{\exp\left[-x\sqrt{\left(s + \frac{k}{2}\right)^2 + a^2/c}\right]}{\frac{\alpha}{2} + \sqrt{\left(s + \frac{k}{2}\right)^2 + a^2/c}},$$

¹⁸ From Abbott, M. R., 1959: The downstream effect of closing a barrier across an estuary with particular reference to the Thames. *Proc. R. Soc. London*, **A251**, 426-439 with permission.

where $4a^2 = \alpha^2 c^2 - k^2 > 0$.

Step 3: Using the first and second shifting theorems and the property that

$$F\left(\sqrt{s^2+a^2}\right) = \mathcal{L}\left[f(t) - a\int_0^t \frac{J_1\left(a\sqrt{t^2-\tau^2}\right)}{\sqrt{t^2-\tau^2}}\tau f(\tau)\,d\tau\right],$$

show that

$$u(x,t) = u_0 + u_0 c e^{-kt/2} H(t - x/c)$$

$$\times \left[e^{-\alpha ct/2} - a \int_{x/c}^{t} \frac{J_1 \left(a \sqrt{t^2 - \tau^2} \right)}{\sqrt{t^2 - \tau^2}} \tau e^{-\alpha c\tau/2} d\tau \right].$$

15. As an electric locomotive travels down a track at the speed V, the pantograph (the metallic framework that connects the overhead power lines to the locomotive) pushes up the line with a force P. Let us find the behavior of the overhead wire as a pantograph passes between two supports of the electrical cable that are located a distance L apart. We model this system as a vibrating string with a point load:

$$\frac{\partial^2 u}{\partial t^2} = c^2 \frac{\partial^2 u}{\partial x^2} + \frac{P}{\rho V} \delta \left(t - \frac{x}{V} \right), \qquad 0 < x < L, \ 0 < t.$$

Let us assume that the wire is initially at rest $[u(x,0) = u_t(x,0) = 0$ for 0 < x < L] and fixed at both ends [u(0,t) = u(L,t) = 0 for 0 < t].

Step 1: Take the Laplace transform of the partial differential equation and show that

$$s^2 U(x,s) = c^2 \frac{d^2 U(x,s)}{dx^2} + \frac{P}{\rho V} e^{-xs/V}.$$

Step 2: Solve the ordinary differential equation in Step 1 as a Fourier half-range sine series:

$$U(x,s) = \sum_{n=1}^{\infty} B_n(s) \sin\left(\frac{n\pi x}{L}\right),$$

¹⁹ From Oda, O. and Ooura, Y., 1976: Vibrations of catenary overhead wire. Q. Rep., (Tokyo) Railway Tech. Res. Inst., 17, 134-135 with permission.

where

$$B_n(s) = \frac{2P\beta_n}{\rho L(\beta_n^2 - \alpha_n^2)} \left[\frac{1}{s^2 + \alpha_n^2} - \frac{1}{s^2 + \beta_n^2} \right] \left[1 - (-1)^n e^{-Ls/V} \right],$$

 $\alpha_n = n\pi c/L$ and $\beta_n = n\pi V/L$. This solution satisfies the boundary conditions.

Step 3: By inverting the solution in Step 2, show that

$$u(x,t) = \frac{2P}{\rho L} \sum_{n=1}^{\infty} \left[\frac{\sin(\beta_n t)}{\alpha_n^2 - \beta_n^2} - \frac{V}{c} \frac{\sin(\alpha_n t)}{\alpha_n^2 - \beta_n^2} \right] \sin\left(\frac{n\pi x}{L}\right)$$

$$- \frac{2P}{\rho L} H\left(t - \frac{L}{V}\right) \sum_{n=1}^{\infty} (-1)^n \sin\left(\frac{n\pi x}{L}\right)$$

$$\times \left\{ \frac{\sin[\beta_n (t - L/V)]}{\alpha_n^2 - \beta_n^2} - \frac{V}{c} \frac{\sin[\alpha_n (t - L/V)]}{\alpha_n^2 - \beta_n^2} \right\}$$

$$= \frac{2P}{\rho L} \sum_{n=1}^{\infty} \left[\frac{\sin(\beta_n t)}{\alpha_n^2 - \beta_n^2} - \frac{V}{c} \frac{\sin(\alpha_n t)}{\alpha_n^2 - \beta_n^2} \right] \sin\left(\frac{n\pi x}{L}\right)$$

$$- \frac{2P}{\rho L} H\left(t - \frac{L}{V}\right) \sum_{n=1}^{\infty} \sin\left(\frac{n\pi x}{L}\right)$$

$$\times \left\{ \frac{\sin(\beta_n t)}{\alpha_n^2 - \beta_n^2} - \frac{V}{c} (-1)^n \frac{\sin[\alpha_n (t - L/V)]}{\alpha_n^2 - \beta_n^2} \right\}.$$

The first term in both summations represents the static uplift on the line; this term disappears after the pantograph has passed. The second term in both summations represents the vibrations excited by the traveling force. Even after the pantograph passes, they will continue to exist.

16. Solve the wave equation

$$\frac{1}{c^2} \frac{\partial^2 u}{\partial t^2} - \frac{\partial^2 u}{\partial r^2} - \frac{1}{r} \frac{\partial u}{\partial r} + \frac{u}{r^2} = \frac{\delta(r - \alpha)}{\alpha^2}, \qquad 0 \le r < a, \ 0 < t,$$

where $0 < \alpha < a$, subject to the boundary conditions

$$\lim_{r \to 0} |u(r,t)| < \infty \quad \text{and} \quad \frac{\partial u(a,t)}{\partial r} + \frac{h}{a}u(a,t) = 0, \quad 0 < t$$

and the initial conditions

$$u(r,0) = u_t(r,0) = 0, \qquad 0 \le r < a.$$

Step 1: Take the Laplace transform of the partial differential equation and show that

$$\frac{d^2U(r,s)}{dr^2} + \frac{1}{r}\frac{dU(r,s)}{dr} - \left(\frac{s^2}{c^2} + \frac{1}{r^2}\right)U(r,s) = -\frac{\delta(r-\alpha)}{s\alpha^2}, \qquad 0 \leq r < a$$

with

$$\lim_{r\to 0} |U(r,s)| < \infty \quad \text{and} \quad \frac{dU(a,s)}{dr} + \frac{h}{a}U(a,s) = 0.$$

Step 2: Show that the Dirac delta function can be reexpressed as the Fourier-Bessel series:

$$\delta(r-\alpha) = \frac{2\alpha}{a^2} \sum_{n=1}^{\infty} \frac{\beta_n^2 J_1(\beta_n \alpha/a)}{(\beta_n^2 + h^2 - 1)J_1^2(\beta_n)} J_1(\beta_n r/a), \qquad 0 \le r < a,$$

where β_n is the *n*th root of $\beta J_1'(\beta) + h J_1(\beta) = \beta J_0(\beta) + (h-1)J_1(\beta) = 0$ and $J_0(), J_1()$ are the zeroth and first-order Bessel functions of the first kind, respectively.

Step 3: Show that solution to the ordinary differential equation in Step 1 is

$$U(r,s) = \frac{2}{\alpha} \sum_{n=1}^{\infty} \frac{J_1(\beta_n \alpha/a) J_1(\beta_n r/a)}{(\beta_n^2 + h^2 - 1) J_1^2(\beta_n)} \left[\frac{1}{s} - \frac{s}{s^2 + c^2 \beta_n^2/a^2} \right].$$

Note that this solution satisfies the boundary conditions.

Step 4: Taking the inverse of the Laplace transform in Step 3, show that the solution to the partial differential equation is

$$u(r,t) = \frac{2}{\alpha} \sum_{n=1}^{\infty} \frac{J_1(\beta_n \alpha/a) J_1(\beta_n r/a)}{(\beta_n^2 + h^2 - 1) J_1^2(\beta_n)} \left[1 - \cos\left(\frac{c\beta_n t}{a}\right) \right].$$

17. A powerful method for solving certain partial differential equations is the joint application of Laplace and Fourier transforms. To illustrate this joint transform method, let us find the Green's function for the Klein-Gordon equation

$$\frac{\partial^2 u}{\partial x^2} - \frac{1}{c^2} \frac{\partial^2 u}{\partial t^2} - \beta^2 u = -\delta(x)\delta(t), \quad -\infty < x < \infty, 0 < t$$

subject to the boundary condition

$$\lim_{x \to +\infty} |u(x,t)| < \infty, \quad 0 < t$$

and the initial conditions

$$u(x,0) = u_t(x,0) = 0, \qquad -\infty < x < \infty.$$

Step 1: Take the Laplace transform of the partial differential equation and show that

$$\frac{d^2 U(x,s)}{dx^2} - \left(\frac{s^2}{c^2} + \beta^2\right) U(x,s) = -\delta(x), \qquad -\infty < x < \infty$$

with the boundary condition

$$\lim_{x \to \pm \infty} |U(x,s)| < \infty.$$

Step 2: Using Fourier transforms, show that the solution to the ordinary differential equation in Step 1 is

$$U(x,s) = \frac{\exp(-|x|\sqrt{s^2/c^2 + \beta^2})}{2\sqrt{s^2/c^2 + \beta^2}}.$$

You may need to review Section 3.6.

Step 3: Using tables, show that the Green's function is

$$u(x,t) = \frac{c}{2}J_0\left(\beta\sqrt{c^2t^2 - x^2}\right)H(ct - x),$$

where $J_0()$ is the zeroth order Bessel function of the first kind.

7.6 NUMERICAL SOLUTION OF THE WAVE EQUATION

Despite the powerful techniques shown in the previous sections for solving the wave equation, often these analytic techniques fail and we must resort to numerical techniques. In counterpoint to the continuous solutions, finite difference methods, a type of numerical solution technique, give discrete numerical values at a specific location (x_m, t_n) , called a grid point. These numerical values represent a numerical approximation of the continuous solution over the region $(x_m - \Delta x/2, x_m + \Delta x/2)$ and $(t_n - \Delta t/2, t_n + \Delta t/2)$, where Δx and Δt are the distance and time intervals between grid points, respectively. Clearly, in the limit of $\Delta x, \Delta t \to 0$, we recover the continuous solution. However, practical considerations such as computer memory or execution time often require that Δx and Δt , although small, are not negligibly small.

The first task in the numerical solution of a partial differential equation is the replacement of its continuous derivatives with finite differences. The most popular approach employs Taylor expansions. If we focus on the x-derivative, then the value of the solution at $u[(m+1)\Delta x, n\Delta t]$ in terms of the solution at $(m\Delta x, n\Delta t)$ is

$$u[(m+1)\Delta x, n\Delta t] = u(x_m, t_n) + \frac{\Delta x}{1!} \frac{\partial u(x_m, t_n)}{\partial x} + \frac{(\Delta x)^2}{2!} \frac{\partial^2 u(x_m, t_n)}{\partial x^2} + \frac{(\Delta x)^3}{3!} \frac{\partial^3 u(x_m, t_n)}{\partial x^3} + \frac{(\Delta x)^4}{4!} \frac{\partial^4 u(x_m, t_n)}{\partial x^4} + \cdots$$

$$(7.6.1)$$

$$= u(x_m, t_n) + \Delta x \frac{\partial u(x_m, t_n)}{\partial x} + O[(\Delta x)^2], \quad (7.6.2)$$

where $O[(\Delta x)^2]$ gives a measure of the magnitude of neglected terms.²⁰ From (7.6.2), one possible approximation for u_x is

$$\frac{\partial u(x_m, t_n)}{\partial x} = \frac{u_{m+1}^n - u_m^n}{\Delta x} + O(\Delta x),\tag{7.6.3}$$

where we have used the standard notation that $u_m^n = u(x_m, t_n)$. This is an example of a *one-sided finite difference* approximation of the partial derivative u_x . The error in using this approximation behaves as Δx .

Another possible approximation for the derivative arises from using $u(m\Delta x, n\Delta t)$ and $u[(m-1)\Delta x, n\Delta t]$. From the Taylor expansion:

$$u[(m-1)\Delta x, n\Delta t] = u(x_m, t_n) - \frac{\Delta x}{1!} \frac{\partial u(x_m, t_n)}{\partial x} + \frac{(\Delta x)^2}{2!} \frac{\partial^2 u(x_m, t_n)}{\partial x^2}$$

The symbol O is a mathematical notation indicating relative magnitude of terms, namely that $f(\epsilon) = O(\epsilon^n)$ provided $\lim_{\epsilon \to 0} |f(\epsilon)/\epsilon^n| < \infty$. For example, as $\epsilon \to 0$, $\sin(\epsilon) = O(\epsilon)$, $\sin(\epsilon^2) = O(\epsilon^2)$, and $\cos(\epsilon) = O(1)$.

$$-\frac{(\Delta x)^3}{3!}\frac{\partial^3 u(x_m,t_n)}{\partial x^3} + \frac{(\Delta x)^4}{4!}\frac{\partial^4 u(x_m,t_n)}{\partial x^4} - \cdots,$$
(7.6.4)

we can also obtain the one-sided difference formula

$$\frac{u(x_m, t_n)}{\partial x} = \frac{u_m^n - u_{m-1}^n}{\Delta x} + O(\Delta x). \tag{7.6.5}$$

A third possibility arises from subtracting (7.6.4) from (7.6.1):

$$u_{m+1}^{n} - u_{m-1}^{n} = 2\Delta x \frac{\partial u(x_{m}, t_{n})}{\partial x} + O[(\Delta x)^{3}]$$
 (7.6.6)

or

$$\frac{\partial u(x_m, t_n)}{\partial x} = \frac{u_{m+1}^n - u_{m-1}^n}{2\Delta x} + O[(\Delta x)^2].$$
 (7.6.7)

Thus, the choice of the finite differencing scheme can produce profound differences in the accuracy of the results. In the present case, centered finite differences can yield results that are markedly better than using one-sided differences.

To solve the wave equation, we need to approximate u_{xx} . If we add (7.6.1) and (7.6.4),

$$u_{m+1}^{n} + u_{m-1}^{n} = 2u_{m}^{n} + \frac{\partial^{2} u(x_{m}, t_{n})}{\partial x^{2}} (\Delta x)^{2} + O[(\Delta x)^{4}]$$
 (7.6.8)

or

$$\frac{\partial^2 u(x_m, t_n)}{\partial x^2} = \frac{u_{m+1}^n - 2u_m^n + u_{m-1}^n}{(\Delta x)^2} + O[(\Delta x)^2].$$
 (7.6.9)

Similar considerations hold for the time derivative. Thus, by neglecting errors of $O[(\Delta x)^2]$ and $O[(\Delta t)^2]$, we may approximate the wave equation by

$$\frac{u_m^{n+1} - 2u_m^n + u_m^{n-1}}{(\Delta t)^2} = c^2 \frac{u_{m+1}^n - 2u_m^n + u_{m-1}^n}{(\Delta x)^2}.$$
 (7.6.10)

Because the wave equation represents evolutionary change of some quantity, (7.6.10) is generally used as a predictive equation where we forecast u_m^{n+1} by

$$u_m^{n+1} = 2u_m^n - u_m^{n-1} + \left(\frac{c\Delta t}{\Delta x}\right)^2 \left(u_{m+1}^n - 2u_m^n + u_{m-1}^n\right).$$
 (7.6.11)

Figure 7.6.1 illustrates this numerical scheme.

The greatest challenge in using (7.6.11) occurs with the very first prediction. When n=0, clearly u_{m+1}^0 , u_m^0 and u_{m-1}^0 are specified from the initial condition $u(m\Delta x, 0) = f(x_m)$. But what about u_m^{-1} ? Recall

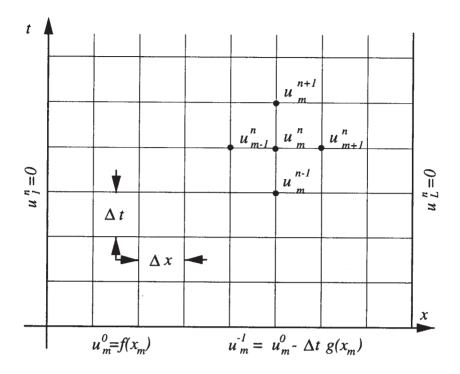


Figure 7.6.1: Schematic of the numerical solution of the wave equation with fixed end points.

that we still have $u_t(x,0) = g(x)$. If we use the backward difference formula (7.6.5),

$$\frac{u_m^0 - u_m^{-1}}{\Delta t} = g(x_m). {(7.6.12)}$$

Solving for u_m^{-1} ,

$$u_m^{-1} = u_m^0 - \Delta t g(x_m). (7.6.13)$$

One of the disadvantages of using the backward finite-difference formula is the larger error associated with this term compared to those associated with the finite-differenced form of the wave equation. In the case of the barotropic vorticity equation, a partial differential equation with wave-like solutions, this inconsistency eventually leads to a separation of solution between adjacent time levels.²¹ This difficulty is avoided by stopping after a certain number of time steps, averaging the solution, and starting again.

²¹ Gates, W. L., 1959: On the truncation error, stability, and convergence of difference solutions of the barotropic vorticity equation. *J. Meteorol.*, **16**, 556-568. See Section 4.

A better solution for computing that first time step employs the centered difference form

$$\frac{u_m^1 - u_m^{-1}}{2\Delta t} = g(x_m) \tag{7.6.14}$$

along with the wave equation

$$\frac{u_m^1 - 2u_m^0 + u_m^{-1}}{(\Delta t)^2} = c^2 \frac{u_{m+1}^0 - 2u_m^0 + u_{m-1}^0}{(\Delta x)^2}$$
 (7.6.15)

so that

$$u_{m}^{1} = \left(\frac{c\Delta t}{\Delta x}\right)^{2} \frac{f(x_{m+1}) + f(x_{m-1})}{2} + \left[1 - \left(\frac{c\Delta t}{\Delta x}\right)^{2}\right] f(x_{m}) + \Delta t g(x_{m}).$$
(7.6.16)

Although it appears that we are ready to start calculating, we need to check whether our numerical scheme possesses three properties: convergence, stability, and consistency. By consistency we mean that the difference equations approach the differential equation as $\Delta x, \Delta t \to 0$. To prove consistency, we first write u_{m+1}^n , u_{m-1}^n , u_m^{n-1} , and u_m^{n+1} in terms of u(x,t) and its derivatives evaluated at (x_m,t_n) . From Taylor expansions,

$$u_{m+1}^n = u_m^n + \Delta x \frac{\partial u}{\partial x} \bigg|_n^m + \frac{1}{2} (\Delta x)^2 \frac{\partial^2 u}{\partial x^2} \bigg|_n^m + \frac{1}{6} (\Delta x)^3 \frac{\partial^3 u}{\partial x^3} \bigg|_n^m + \cdots, (7.6.17)$$

$$u_{m-1}^n = u_m^n - \Delta x \frac{\partial u}{\partial x} \bigg|_n^m + \frac{1}{2} (\Delta x)^2 \frac{\partial^2 u}{\partial x^2} \bigg|_n^m - \frac{1}{6} (\Delta x)^3 \frac{\partial^3 u}{\partial x^3} \bigg|_n^m + \cdots, (7.6.18)$$

$$u_m^{n+1} = u_m^n + \Delta t \frac{\partial u}{\partial t} \bigg|_n^m + \frac{1}{2} (\Delta t)^2 \frac{\partial^2 u}{\partial t^2} \bigg|_n^m + \frac{1}{6} (\Delta t)^3 \frac{\partial^3 u}{\partial t^3} \bigg|_n^m + \cdots$$
 (7.6.19)

and

$$u_m^{n-1} = u_m^n - \Delta t \frac{\partial u}{\partial t} \bigg|_n^m + \frac{1}{2} (\Delta t)^2 \frac{\partial^2 u}{\partial t^2} \bigg|_n^m - \frac{1}{6} (\Delta t)^3 \frac{\partial^3 u}{\partial t^3} \bigg|_n^m + \cdots$$
 (7.6.20)

Substituting (7.6.17)–(7.6.20) into (7.6.10), we obtain

$$\frac{u_{m}^{n+1} - 2u_{m}^{n} + u_{m}^{n-1}}{(\Delta t)^{2}} - c^{2} \frac{u_{m+1}^{n} - 2u_{m}^{n} + u_{m-1}^{n}}{(\Delta x)^{2}}
= \left(\frac{\partial^{2} u}{\partial t^{2}} - c^{2} \frac{\partial^{2} u}{\partial x^{2}}\right)\Big|_{n}^{m}
+ \frac{1}{12} (\Delta t)^{2} \frac{\partial^{4} u}{\partial t^{4}}\Big|_{n}^{m} - \frac{1}{12} (c\Delta x)^{2} \frac{\partial^{4} u}{\partial x^{4}}\Big|_{n}^{m} + \cdots$$
(7.6.21)

The first term on the right side of (7.6.21) vanishes because u(x,t) satisfies the wave equation. As $\Delta x \to 0$, $\Delta t \to 0$, the remaining terms on the right side of (7.6.21) tend to zero and (7.6.10) is a consistent finite difference approximation of the wave equation.

Stability is another question. Under certain conditions the small errors inherent in fixed precision arithmetic (round off) can grow for certain choices of Δx and Δt . During the 1920s the mathematicians Courant, Friedrichs, and Lewy²² found that if $c\Delta t/\Delta x > 1$, then our scheme is unstable. This CFL criteria has its origin in the fact that if $c\Delta t > \Delta x$, then we are asking signals in the numerical scheme to travel faster than their real-world counterparts and this unrealistic expectation leads to instability!

One method of determining *stability*, commonly called the von Neumann method,²³ involves examining solutions to (7.6.11) that have the form

$$u_m^n = e^{im\theta} e^{in\lambda}, \tag{7.6.22}$$

where θ is an arbitrary real number and λ is a complex number that has yet to be determined. Our choice of (7.6.22) is motivated by the fact that the initial condition u_m^0 can be represented by a Fourier series where a typical term behaves as $e^{im\theta}$.

If we substitute (7.6.22) into (7.6.10) and divide out the common factor $e^{im\theta}e^{in\lambda}$, we have that

$$\frac{e^{i\lambda} - 2 + e^{-i\lambda}}{(\Delta t)^2} = c^2 \frac{e^{i\theta} - 2 + e^{-i\theta}}{(\Delta x)^2}$$
 (7.6.23)

or

$$\sin^2\left(\frac{\lambda}{2}\right) = \left(\frac{c\Delta t}{\Delta x}\right)^2 \sin^2\left(\frac{\theta}{2}\right). \tag{7.6.24}$$

The behavior of u_m^n is determined by the values of λ given by (7.6.24). If $c\Delta t/\Delta x \leq 1$, then λ is real and u_m^n is bounded for all θ as $n \to \infty$. If $c\Delta t/\Delta x > 1$, then it is possible to find a value of θ such that the right side of (7.6.24) exceeds unity and the corresponding λ 's occur as complex conjugate pairs. The λ with the negative imaginary part produces a solution with exponential growth because $n = t_n/\Delta t \to \infty$ as $\Delta t \to 0$ for a fixed t_n and $c\Delta t/\Delta x$. Thus, the value of u_m^n becomes infinitely large, even though the initial data may be arbitrarily small.

²² Courant, R., Friedrichs, K. O., and Lewy, H., 1928: Über die partiellen Differenzengleichungen der mathematischen Physik. *Math. Annalen*, **100**, 32–74. Translated into English in *IBM J. Res. Dev.*, **11**, 215–234.

²³ After its inventor, J. von Neumann. See O'Brien, G. G., Hyman, M. A., and Kaplan, S., 1950: A study of the numerical solution of partial differential equations. J. Math. Phys., 29, 223-251.

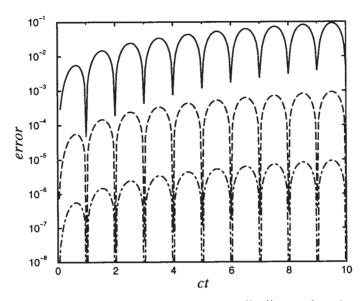


Figure 7.6.2: The growth of error $||e_n||$ as a function of ct for various resolutions. For the top line, $\Delta x = 0.1$; for the middle line, $\Delta x = 0.01$; and for the bottom line, $\Delta x = 0.001$.

Finally, we must check for convergence. A numerical scheme is convergent if the numerical solution approaches the continuous solution as $\Delta x, \Delta t \to 0$. The general procedure for proving convergence involves the evolution of the error term e_m^n which gives the difference between the true solution $u(x_m, t_n)$ and the finite difference solution u_m^n . From (7.6.21),

$$e_m^{n+1} = \left(\frac{c\Delta t}{\Delta x}\right)^2 \left(e_{m+1}^n + e_{m-1}^n\right) + 2\left[1 - \left(\frac{c\Delta t}{\Delta x}\right)^2\right] e_m^n - e_m^{n-1} + O[(\Delta t)^4] + O[(\Delta x)^2(\Delta t)^2]. \tag{7.6.25}$$

Let us apply (7.6.25) to work backwards from the point (x_m, t_n) by changing n to n-1. The nonvanishing terms in e_m^n reduce to a sum of n+1 values on the line n=1 plus $\frac{1}{2}(n+1)n$ terms of the form $A(\Delta x)^4$. If we define the max norm $||e_n|| = \max_m |e_m^n|$, then

$$||e_n|| \le nB(\Delta x)^3 + \frac{1}{2}(n+1)nA(\Delta x)^4.$$
 (7.6.26)

Because $n\Delta x \leq ct_n$, (7.6.26) simplifies to

$$||e_n|| \le ct_n B(\Delta x)^2 + \frac{1}{2}c^2t_n^2 A(\Delta x)^2.$$
 (7.6.27)

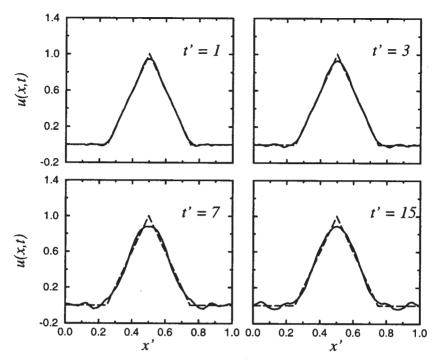


Figure 7.6.3: The numerical solution u(x,t)/h of the wave equation with $c\Delta t/\Delta x = \frac{1}{2}$ using (7.6.11) at various positions x' = x/L and times t' = ct/L. We have plotted the exact solution as a dashed line.

Thus, the error tends to zero as $\Delta x \to 0$, verifying convergence. We have illustrated (7.6.27) by using the finite difference equation (7.6.11) to compute $||e_n||$ during a numerical experiment that used $c\Delta t/\Delta x = 0.5$, $f(x) = \sin(\pi x)$ and g(x) = 0. Note how each increase of resolution by 10 results in a drop in the error by 100.

In the following examples we apply our scheme to solve a few simple initial and boundary conditions:

• Example 7.6.1

For our first example, we resolve (7.3.1)-(7.3.3) and (7.3.25)-(7.3.26) numerically using (7.6.11) with $c\Delta t/\Delta x=1/2$ and $\Delta x=0.01$. Figure 7.6.3 shows the resulting numerical solution at the nondimensional times ct/L=1,3,7, and 15. We also included the exact solution as a dashed line.

Overall, the numerical solution approximates the exact or analytic solution well. However, we note small-scale noise in the numerical solution. Why does this occur? Recall that the exact solution could be written as an infinite sum of sines in the x dimension. Each successive

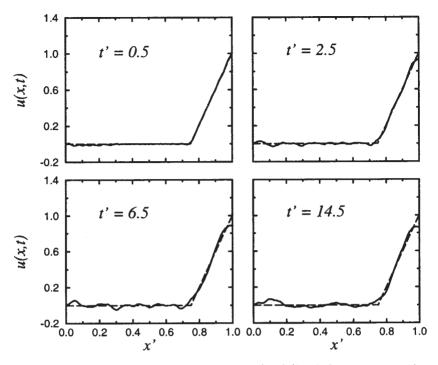


Figure 7.6.4: The numerical solution u(x,t)/h of the wave equation when the right end moves freely with $c\Delta t/\Delta x = \frac{1}{2}$ using (7.6.11) and (7.6.30) at various positions x' = x/L and times t' = ct/L. We have plotted the exact solution as a dashed line.

harmonic adds a contribution from waves of shorter and shorter wavelength. In the case of the numerical solution, the longer-wavelength harmonics are well represented by the numerical scheme because there are many grid points available to resolve a given wavelength. As the wavelengths become shorter, the higher harmonics are poorly resolved by the numerical scheme, move at incorrect phase speeds, and their misplacement (dispersion) creates the small-scale noise that you observe rather than giving the sharp angular features of the exact solution. The only method for avoiding this problem is to devise schemes that resolve the smaller-scale waves better.

• Example 7.6.2

Let us redo Example 7.6.1 except that we will introduce the boundary condition that $u_x(L,t) = 0$. This corresponds to a string where we fix the left end and allow the right end to freely move up and down. This requires a new difference condition along the right boundary. If we

employ centered differencing,

$$\frac{u_{L+1}^n - u_{L-1}^n}{2\Delta x} = 0 ag{7.6.28}$$

and

$$u_L^{n+1} = 2u_L^n - u_L^{n-1} + \left(\frac{c\Delta t}{\Delta x}\right)^2 \left(u_{L+1}^n - 2u_L^n + u_{L-1}^n\right). \tag{7.6.29}$$

Eliminating u_{L+1}^n between (7.6.28)-(7.6.29),

$$u_L^{n+1} = 2u_L^n - u_L^{n-1} + \left(\frac{c\Delta t}{\Delta x}\right)^2 \left(2u_{L-1}^n - 2u_L^n\right). \tag{7.6.30}$$

Figure 7.6.4 is the same as Figure 7.6.3 except for the new boundary condition. In this case the exact solution is

$$u(x,t) = \frac{32h}{\pi^2} \sum_{n=1}^{\infty} \frac{1}{(2n-1)^2} \times \left\{ 2\sin\left[\frac{(2n-1)\pi}{4}\right] - \sin\left[\frac{3(2n-1)\pi}{8}\right] - \sin\left[\frac{(2n-1)\pi}{8}\right] \right\} \times \sin\left[\frac{(2n-1)\pi x}{2L}\right] \cos\left[\frac{(2n-1)\pi ct}{2L}\right].$$
 (7.6.31)

We have highlighted those times when the solution has its maximum amplitude at the free right end. The results are consistent with those presented in Example 7.6.1, especially the small-scale noise due the dispersion. Overall, however, the numerical solution does approximate the exact solution well.

Project: Numerical Solution of First-Order Hyperbolic Equations

The equation $u_t + u_x = 0$ is the simplest possible hyperbolic partial differential equation. Indeed the classic wave equation can be written as a system of these equations: $u_t + cv_x = 0$ and $v_t + cu_x = 0$. In this project you will examine several numerical schemes for solving such a partial differential equation.

Step 1: One of the simplest numerical schemes is the forward-in-time, centered-in-space of

$$\frac{u_m^{n+1} - u_m^n}{\Delta t} + \frac{u_{m+1}^n - u_{m-1}^n}{2\Delta x} = 0.$$

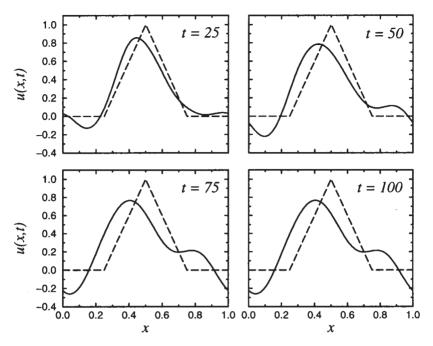


Figure 7.6.5: The numerical solution u(x,t) of the first-order hyperbolic partial differential equation $u_t + u_x = 0$ using the Lax-Wendroff formula. The initial conditions are given by (7.3.25) with h = 1 and $\Delta t/\Delta x = \frac{1}{2}$. We have plotted the exact solution as a dashed line.

Use von Neumann's stability analysis to show that this scheme is always unstable.

Step 2: The most widely used method for numerically integrating first-order hyperbolic equations is the Lax-Wendroff method:

$$u_m^{n+1} = u_m^n - \frac{\Delta t}{2\Delta x} \left(u_{m+1}^n - u_{m-1}^n \right) + \frac{(\Delta t)^2}{2(\Delta x)^2} \left(u_{m+1}^n - 2u_m^n + u_{m-1}^n \right).$$

This methods introduces errors of $O[(\Delta t)^2]$ and $O[(\Delta x)^2]$. Show that this scheme is stable if it satisfies the CFL criteria of $\Delta t/\Delta x \leq 1$.

Using the initial condition given by (7.3.25), write code that uses this scheme to numerically integrate $u_t + u_x = 0$. Plot the results over the interval 0 < x < 1 given the *periodic* boundary conditions of u(0,t) = u(1,t) for the temporal interval $0 < t \le 100$. Discuss the strengths and weaknesses of the scheme with respect to dissipation or damping of the numerical solution and preserving the phase of the solution. Most numerical methods books will discuss this.²⁴

²⁴ For example, Lapidus, L. and Pinder, G. F., 1982: Numerical Solu-

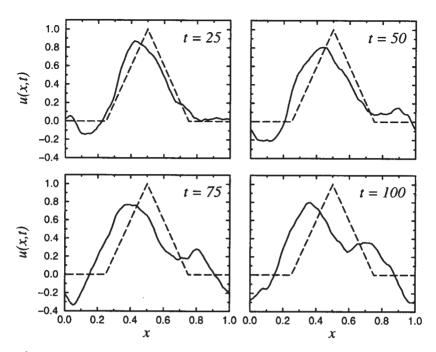


Figure 7.6.6: Same as Figure 7.6.5 except that the centered-in-time, centered-in-space scheme was used.

Step 3: Another simple scheme is the centered-in-time, centered-in-space of

$$\frac{u_m^{n+1} - u_m^{n-1}}{2\Delta t} + \frac{u_{m+1}^n - u_{m-1}^n}{2\Delta x} = 0.$$

This methods introduces errors of $O[(\Delta t)^2]$ and $O[(\Delta x)^2]$. Show that this scheme is stable if it satisfies the CFL criteria of $\Delta t/\Delta x \leq 1$.

Using the initial condition given by (7.3.25), write code that uses this scheme to numerically integrate $u_t + u_x = 0$ over the interval 0 < x < 1 given the periodic boundary conditions of u(0,t) = u(1,t). Plot the results over the spatial interval for the temporal interval $0 < t \le 100$. One of the difficulties is taking the first time step. Use the scheme in Step 1 to take this first time step. Discuss the strengths and weaknesses of the scheme with respect to dissipation or damping of the numerical solution and preserving the phase of the solution.

tion of Partial Differential Equations in Science and Engineering, John Wiley & Sons, New York.

Chapter 8

The Heat Equation

In this chapter we deal with the linear parabolic differential equation

$$\frac{\partial u}{\partial t} = a^2 \frac{\partial^2 u}{\partial x^2} \tag{8.0.1}$$

in the two independent variables x and t. This equation, known as the one-dimensional heat equation, serves as the prototype for a wider class of parabolic equations:

$$a(x,t)\frac{\partial^2 u}{\partial x^2} + b(x,t)\frac{\partial^2 u}{\partial x \partial t} + c(x,t)\frac{\partial^2 u}{\partial t^2} = f\left(x,t,u,\frac{\partial u}{\partial x},\frac{\partial u}{\partial t}\right), \quad (8.0.2)$$

where $b^2 = 4ac$. It arises in the study of heat conduction in solids as well as in a variety of diffusive phenomena. The heat equation is similar to the wave equation in that it is also an equation of evolution. However, the heat equation is not "conservative" because if we reverse the sign of t, we obtain a different solution. This reflects the presence of entropy which must always increase during heat conduction.

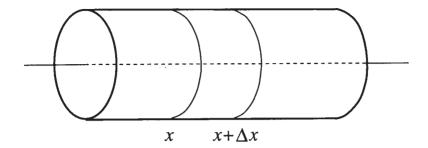


Figure 8.1.1: Heat conduction in a thin bar.

8.1 DERIVATION OF THE HEAT EQUATION

To derive the heat equation, consider a heat-conducting homogeneous rod, extending from x=0 to x=L along the x-axis (see Figure 8.1.1). The rod has uniform cross section A and constant density ρ , is insulated laterally so that heat flows only in the x-direction and is sufficiently thin so that the temperature at all points on a cross section is constant. Let u(x,t) denote the temperature of the cross section at the point x at any instant of time t, and let c denote the specific heat of the rod (the amount of heat required to raise the temperature of a unit mass of the rod by a degree). In the segment of the rod between the cross section at x and the cross section at $x+\Delta x$, the amount of heat is

$$Q(t) = \int_{x}^{x+\Delta x} c\rho Au(s,t) \, ds. \tag{8.1.1}$$

On the other hand, the rate at which heat flows into the segment across the cross section at x is proportional to the cross section and the gradient of the temperature at the cross section (Fourier's law of heat conduction):

$$-\kappa A \frac{\partial u(x,t)}{\partial x}, \tag{8.1.2}$$

where κ denotes the thermal conductivity of the rod. The sign in (8.1.2) indicates that heat flows in the direction of decreasing temperature. Similarly, the rate at which heat flows out of the segment through the cross section at $x + \Delta x$ equals

$$-\kappa A \frac{\partial u(x + \Delta x, t)}{\partial x}.$$
 (8.1.3)

The difference between the amount of heat that flows in through the cross section at x and the amount of heat that flows out through the cross section at $x + \Delta x$ must equal the change in the heat content of

the segment $x \le s \le x + \Delta x$. Hence, by subtracting (8.1.3) from (8.1.2) and equating the result to the time derivative of (8.1.1),

$$\frac{\partial Q}{\partial t} = \int_{x}^{x+\Delta x} c\rho A \frac{\partial u(s,t)}{\partial t} ds = \kappa A \left[\frac{\partial u(x+\Delta x,t)}{\partial x} - \frac{\partial u(x,t)}{\partial x} \right]. \tag{8.1.4}$$

Assuming that the integrand in (8.1.4) is a continuous function of s, then by the mean value theorem for integrals,

$$\int_{x}^{x+\Delta x} \frac{\partial u(s,t)}{\partial t} ds = \frac{\partial u(\xi,t)}{\partial t} \Delta x, \qquad x < \xi < x + \Delta x, \qquad (8.1.5)$$

so that (8.1.4) becomes

$$c\rho\Delta x \frac{\partial u(\xi,t)}{\partial t} = \kappa \left[\frac{\partial u(x+\Delta x,t)}{\partial x} - \frac{\partial u(x,t)}{\partial x} \right]. \tag{8.1.6}$$

Dividing both sides of (8.1.6) by $c\rho\Delta x$ and taking the limit as $\Delta x \to 0$,

$$\frac{\partial u(x,t)}{\partial t} = a^2 \frac{\partial^2 u(x,t)}{\partial x^2}$$
 (8.1.7)

with $a^2 = \kappa/(c\rho)$. Equation (8.1.7) is called the one-dimensional heat equation. The constant a^2 is called the diffusivity within the solid.

If an external source supplies heat to the rod at a rate f(x,t) per unit volume per unit time, we must add the term $\int_x^{x+\Delta x} f(s,t) ds$ to the time derivative term of (8.1.4). Thus, in the limit $\Delta x \to 0$,

$$\frac{\partial u(x,t)}{\partial t} - a^2 \frac{\partial^2 u(x,t)}{\partial x^2} = F(x,t), \tag{8.1.8}$$

where $F(x,t) = f(x,t)/(c\rho)$ is the source density. This equation is called the nonhomogeneous heat equation.

8.2 INITIAL AND BOUNDARY CONDITIONS

In the case of heat conduction in a thin rod, the temperature function u(x,t) must satisfy not only the heat equation (8.1.7) but also how the two ends of the rod exchange heat energy with the surrounding medium. If (1) there is no heat source, (2) the function f(x), 0 < x < L describes the temperature in the rod at t = 0, and (3) we maintain both ends at zero temperature for all time, then the partial differential equation

$$\frac{\partial u(x,t)}{\partial t} = a^2 \frac{\partial^2 u(x,t)}{\partial x^2}, \qquad 0 < x < L, \ 0 < t$$
 (8.2.1)

describes the temperature distribution u(x,t) in the rod at any later time 0 < t subject to the condition

$$u(x,0) = f(x), \qquad 0 < x < L$$
 (8.2.2)

and

$$u(0,t) = u(L,t) = 0, \qquad 0 < t.$$
 (8.2.3)

Equations (8.2.1)–(8.2.3) describe the *initial-boundary value problem* for this particular heat conduction problem; (8.2.3) is the boundary condition while (8.2.2) gives the initial condition. Note that in the case of the heat equation, the problem only demands the initial value of u(x,t) and not $u_t(x,0)$, as with the wave equation.

Historically most linear boundary conditions have been classified in one of three ways. The condition (8.2.3) is an example of a *Dirichlet problem*¹ or *condition of the first kind*. This type of boundary condition gives the value of the solution (which is not necessarily equal to zero) along a boundary.

The next simplest condition involves derivatives. If we insulate both ends of the rod so that no heat flows from the ends, then according to (8.1.2) the boundary condition assumes the form

$$\frac{\partial u(0,t)}{\partial x} = \frac{\partial u(L,t)}{\partial x} = 0, \qquad 0 < t.$$
 (8.2.4)

This is an example of a Neumann problem² or condition of the second kind. This type of boundary condition specifies the value of the normal derivative (which may not be equal to zero) of the solution along the boundary.

Finally, if there is radiation of heat from the ends of the rod into the surrounding medium, we shall show that the boundary condition is of the form

$$\frac{\partial u(0,t)}{\partial x} - hu(0,t) = \text{a constant}$$
 (8.2.5)

and

$$\frac{\partial u(L,t)}{\partial x} + hu(L,t) = \text{another constant}$$
 (8.2.6)

¹ Dirichlet, P. G. L., 1850: Über einen neuen Ausdruck zur Bestimmung der Dichtigkeit einer unendlich dünnen Kugelschale, wenn der Werth des Potentials derselben in jedem Punkte ihrer Oberfläche gegeben ist. Abh. Königlich. Preuss. Akad. Wiss., 99–116.

² Neumann, C. G., 1877: Untersuchungen über das Logarithmische und Newton'sche Potential. Leibzig.

for 0 < t, where h is a positive constant. This is an example of a condition of the third kind or Robin problem³ and is a linear combination of Dirichlet and Neumann conditions.

8.3 SEPARATION OF VARIABLES

As with the wave equation, the most popular and widely used technique for solving the heat equation is separation of variables. Its success depends on our ability to express the solution u(x,t) as the product X(x)T(t). If we cannot achieve this separation, then the technique must be abandon for others. In the following examples we show how to apply this technique even if it takes a little work to get it right.

• Example 8.3.1

Let us find the solution to the homogeneous heat equation

$$\frac{\partial u}{\partial t} = a^2 \frac{\partial^2 u}{\partial x^2}, \quad 0 < x < L, 0 < t$$
 (8.3.1)

which satisfies the initial condition

$$u(x,0) = f(x), \quad 0 < x < L$$
 (8.3.2)

and the boundary conditions

$$u(0,t) = u(L,t) = 0, \quad 0 < t.$$
 (8.3.3)

This system of equations models heat conduction in a thin metallic bar where both ends are held at the constant temperature of zero and the bar initially has the temperature f(x).

We shall solve this problem by the method of separation of variables. Accordingly, we seek particular solutions of (8.3.1) of the form

$$u(x,t) = X(x)T(t),$$
 (8.3.4)

which satisfy the boundary conditions (8.3.3). Because

$$\frac{\partial u}{\partial t} = X(x)T'(t) \tag{8.3.5}$$

and

$$\frac{\partial^2 u}{\partial x^2} = X''(x)T(t), \tag{8.3.6}$$

³ Robin, G., 1886: Sur la distribution de l'électricité à la surface des conducteurs fermés et des conducteurs ouverts. Ann. Sci. l'Ecole Norm. Sup., Ser. 3, 3, S1-S58.

(8.3.1) becomes

$$T'(t)X(x) = a^2X''(x)T(t). (8.3.7)$$

Dividing both sides of (8.3.7) by $a^2X(x)T(t)$ gives

$$\frac{T'}{a^2T} = \frac{X''}{X} = -\lambda, (8.3.8)$$

where $-\lambda$ is the separation constant. Equation (8.3.8) immediately yields two ordinary differential equations:

$$X'' + \lambda X = 0 \tag{8.3.9}$$

and

$$T' + a^2 \lambda T = 0 \tag{8.3.10}$$

for the functions X(x) and T(t), respectively.

We now rewrite the boundary conditions in terms of X(x) by noting that the boundary conditions are u(0,t) = X(0)T(t) = 0 and u(L,t) = X(L)T(t) = 0 for 0 < t. If we were to choose T(t) = 0, then we would have a trivial solution for u(x,t). Consequently, X(0) = X(L) = 0.

There are three possible cases: $\lambda=-m^2$, $\lambda=0$, and $\lambda=k^2$. If $\lambda=-m^2<0$, then we must solve the boundary-value problem:

$$X'' - m^2 X = 0,$$
 $X(0) = X(L) = 0.$ (8.3.11)

The general solution to (8.3.11) is

$$X(x) = A\cosh(mx) + B\sinh(mx). \tag{8.3.12}$$

Because X(0) = 0, it follows that A = 0. The condition X(L) = 0 yields $B \sinh(mL) = 0$. Since $\sinh(mL) \neq 0$, B = 0 and we have a trivial solution for $\lambda < 0$.

If $\lambda = 0$, the corresponding boundary-value problem is

$$X''(x) = 0,$$
 $X(0) = X(L) = 0.$ (8.3.13)

The general solution is

$$X(x) = C + Dx. (8.3.14)$$

From X(0) = 0, we have that C = 0. From X(L) = 0, DL = 0 or D = 0. Again, we obtain a trivial solution.

Finally, we assume that $\lambda=k^2>0.$ The corresponding boundary-value problem is

$$X'' + k^2 X = 0,$$
 $X(0) = X(L) = 0.$ (8.3.15)

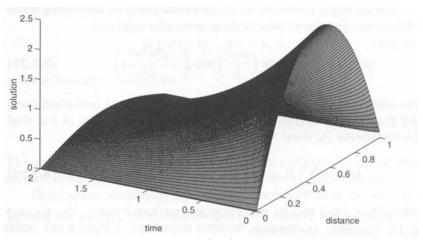


Figure 8.3.1: The temperature u(x,t) within a thin bar as a function of position x/π and time a^2t when we maintain both ends at zero and the initial temperature equals $x(\pi - x)$.

The general solution to (8.3.15) is

$$X(x) = E\cos(kx) + F\sin(kx).$$
 (8.3.16)

Because X(0)=0, it follows that E=0; from X(L)=0, we obtain $F\sin(kL)=0$. To have a nontrivial solution, $F\neq 0$ and $\sin(kL)=0$. This implies that $k_nL=n\pi$, where $n=1,2,3,\ldots$ In summary, the x-dependence of the solution is

$$X_n(x) = F_n \sin\left(\frac{n\pi x}{L}\right), \qquad (8.3.17)$$

where $\lambda_n = n^2 \pi^2 / L^2$.

Turning to the time dependence, we use $\lambda_n = n^2 \pi^2 / L^2$ in (8.3.10):

$$T_n' + \frac{a^2 n^2 \pi^2}{L^2} T_n = 0. {(8.3.18)}$$

The corresponding general solution is

$$T_n(t) = G_n \exp\left(-\frac{a^2 n^2 \pi^2}{L^2} t\right).$$
 (8.3.19)

Thus, the functions

$$u_n(x,t) = B_n \sin\left(\frac{n\pi x}{L}\right) \exp\left(-\frac{a^2 n^2 \pi^2}{L^2}t\right), n = 1, 2, 3, \dots,$$
 (8.3.20)

where $B_n = F_n G_n$, are particular solutions of (8.3.1) and satisfy the homogeneous boundary conditions (8.3.3).

As we noted in the case of wave equation, we can solve the x-dependence equation as a regular Sturm-Liouville problem. After finding the eigenvalue λ_n and eigenfunction, we solve for $T_n(t)$. The product solution $u_n(x,t)$ equals the product of the eigenfunction and $T_n(t)$.

Having found particular solutions to our problem, the most general solution equals a linear sum of these particular solutions:

$$u(x,t) = \sum_{n=1}^{\infty} B_n \sin\left(\frac{n\pi x}{L}\right) \exp\left(-\frac{a^2 n^2 \pi^2}{L^2}t\right). \tag{8.3.21}$$

The coefficient B_n is chosen so that (8.3.21) yields the initial condition (8.3.2) if t = 0. Thus, setting t = 0 in (8.3.21), we see from (8.3.2) that the coefficients B_n must satisfy the relationship

$$f(x) = \sum_{n=1}^{\infty} B_n \sin\left(\frac{n\pi x}{L}\right), \qquad 0 < x < L.$$
 (8.3.22)

This is precisely a Fourier half-range sine series for f(x) on the interval (0, L). Therefore, the formula

$$B_n = \frac{2}{L} \int_0^L f(x) \sin\left(\frac{n\pi x}{L}\right) dx, \qquad n = 1, 2, 3, \dots$$
 (8.3.23)

gives the coefficients B_n . For example, if $L = \pi$ and $u(x, 0) = x(\pi - x)$, then

$$B_n = \frac{2}{\pi} \int_0^{\pi} x(\pi - x) \sin(nx) dx$$
 (8.3.24)

$$=2\int_0^{\pi} x \sin(nx) dx - \frac{2}{\pi} \int_0^{\pi} x^2 \sin(nx) dx \qquad (8.3.25)$$

$$=4\frac{1-(-1)^n}{n^3\pi}. (8.3.26)$$

Hence,

$$u(x,t) = \frac{8}{\pi} \sum_{n=1}^{\infty} \frac{\sin[(2n-1)x]}{(2n-1)^3} e^{-(2n-1)^2 a^2 t}.$$
 (8.3.27)

Figure 8.3.1 illustrates (8.3.27) for various times. Note that both ends of the bar satisfy the boundary conditions, namely that the temperature equals zero. As time increases, heat flows out from the center of the bar to both ends where it is removed. This process is reflected in the collapse of the original parabolic shape of the temperature profile towards zero as time increases.

• Example 8.3.2

As a second example, let us solve the heat equation

$$\frac{\partial u}{\partial t} = a^2 \frac{\partial^2 u}{\partial x^2}, \quad 0 < x < L, 0 < t$$
 (8.3.28)

which satisfies the initial condition

$$u(x,0) = x, \quad 0 < x < L$$
 (8.3.29)

and the boundary conditions

$$\frac{\partial u(0,t)}{\partial x} = u(L,t) = 0, \quad 0 < t. \tag{8.3.30}$$

The condition $u_x(0,t) = 0$ expresses mathematically the constraint that no heat flows through the left boundary (insulated end condition).

Once again, we employ separation of variables; as in the previous example, the positive and zero separation constants yield trivial solutions. For a negative separation constant, however,

$$X'' + k^2 X = 0 (8.3.31)$$

with

$$X'(0) = X(L) = 0, (8.3.32)$$

because $u_x(0,t) = X'(0)T(t) = 0$ and u(L,t) = X(L)T(t) = 0. This regular Sturm-Liouville problem has the solution

$$X_n(x) = \cos\left[\frac{(2n-1)\pi x}{2L}\right], \qquad n = 1, 2, 3, \dots$$
 (8.3.33)

The temporal solution then becomes

$$T_n(t) = B_n \exp\left[-\frac{a^2(2n-1)^2\pi^2t}{4L^2}\right].$$
 (8.3.34)

Consequently, a linear superposition of the particular solutions gives the total solution which equals

$$u(x,t) = \sum_{n=1}^{\infty} B_n \cos \left[\frac{(2n-1)\pi x}{2L} \right] \exp \left[-\frac{a^2(2n-1)^2 \pi^2}{4L^2} t \right]. \quad (8.3.35)$$

Our final task remains to find the B_n 's. Evaluating (8.3.35) at t = 0,

$$u(x,0) = x = \sum_{n=1}^{\infty} B_n \cos\left[\frac{(2n-1)\pi x}{2L}\right], \quad 0 < x < L.$$
 (8.3.36)

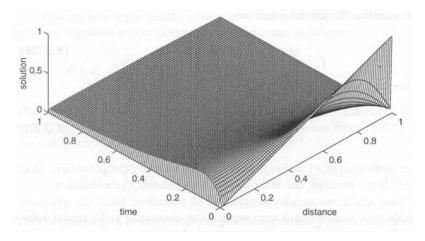


Figure 8.3.2: The temperature u(x,t)/L within a thin bar as a function of position x/L and time a^2t/L^2 when we insulate the left end and hold the right end at the temperature of zero. The initial temperature equals x.

Equation (8.3.36) is not a half-range cosine expansion; it is an expansion in the orthogonal functions $\cos[(2n-1)\pi x/(2L)]$ corresponding to the regular Sturm-Liouville problem (8.3.31)-(8.3.32). Consequently, B_n is given by (6.3.4) with r(x) = 1 as

$$B_{n} = \frac{\int_{0}^{L} x \cos[(2n-1)\pi x/(2L)] dx}{\int_{0}^{L} \cos^{2}[(2n-1)\pi x/(2L)] dx}$$

$$= \frac{\frac{4L^{2}}{(2n-1)^{2}\pi^{2}} \cos\left[\frac{(2n-1)\pi x}{2L}\right] \Big|_{0}^{L} + \frac{2Lx}{(2n-1)\pi} \sin\left[\frac{(2n-1)\pi x}{2L}\right] \Big|_{0}^{L}}{\frac{x}{2}\Big|_{0}^{L} + \frac{L}{2(2n-1)\pi} \sin\left[\frac{(2n-1)\pi x}{L}\right] \Big|_{0}^{L}}$$

$$= \frac{8L}{(2n-1)^{2}\pi^{2}} \left\{ \cos\left[\frac{(2n-1)\pi}{2}\right] - 1 \right\} + \frac{4L}{(2n-1)\pi} \sin\left[\frac{(2n-1)\pi}{2}\right]$$

$$= -\frac{8L}{(2n-1)^{2}\pi^{2}} - \frac{4L(-1)^{n}}{(2n-1)\pi},$$
(8.3.40)

as $\cos[(2n-1)\pi/2] = 0$ and $\sin[(2n-1)\pi/2] = (-1)^{n+1}$. Consequently, the final solution is

$$u(x,t) = -\frac{4L}{\pi} \sum_{n=1}^{\infty} \left[\frac{2}{(2n-1)^2 \pi} + \frac{(-1)^n}{2n-1} \right] \cos \left[\frac{(2n-1)\pi x}{2L} \right] \times \exp \left[-\frac{(2n-1)^2 \pi^2 a^2 t}{4L^2} \right].$$
 (8.3.41)

Figure 8.3.2 illustrates the evolution of the temperature field with time. Initially, heat near the center of the bar flows towards the cooler, insulated end, resulting in an increase of temperature there. On the right side, heat flows out of the bar because the temperature is maintained at zero at x = L. Eventually the heat that has accumulated at the left end flows rightward because of the continual heat loss on the right end. In the limit of $t \to \infty$, all of the heat has left the bar.

• Example 8.3.3

A slight variation on Example 8.3.1 is

$$\frac{\partial u}{\partial t} = a^2 \frac{\partial^2 u}{\partial x^2}, \quad 0 < x < L, 0 < t, \tag{8.3.42}$$

where

$$u(x,0) = u(0,t) = 0$$
 and $u(L,t) = \theta$. (8.3.43)

We begin by blindly employing the technique of separation of variables. Once again, we obtain the ordinary differential equation (8.3.9) and (8.3.10). The initial and boundary conditions become, however,

$$X(0) = T(0) = 0 (8.3.44)$$

and

$$X(L)T(t) = \theta. \tag{8.3.45}$$

Although (8.3.44) is acceptable, (8.3.45) gives us an impossible condition because T(t) cannot be constant. If it were, it would have to equal to zero by (8.3.44).

To find a way around this difficulty, suppose we wanted the solution to our problem at a time long after t=0. From experience we know that heat conduction with time-independent boundary conditions eventually results in an evolution from the initial condition to some time-independent (steady-state) equilibrium. If we denote this steady-state solution by w(x), it must satisfy the heat equation

$$a^2w''(x) = 0 (8.3.46)$$

and the boundary conditions

$$w(0) = 0$$
 and $w(L) = \theta$. (8.3.47)

We can integrate (8.3.46) immediately to give

$$w(x) = A + Bx \tag{8.3.48}$$

and the boundary condition (8.3.47) results in

$$w(x) = \frac{\theta x}{L}. ag{8.3.49}$$

Clearly (8.3.49) cannot hope to satisfy the initial conditions; that was never expected of it. However, if we add a time-varying (transient) solution v(x,t) to w(x) so that

$$u(x,t) = w(x) + v(x,t),$$
 (8.3.50)

we could satisfy the initial condition if

$$v(x,0) = u(x,0) - w(x)$$
(8.3.51)

and v(x,t) tends to zero as $t\to\infty$. Furthermore, because w''(x)=w(0)=0 and $w(L)=\theta$,

$$\frac{\partial v}{\partial t} = a^2 \frac{\partial^2 v}{\partial x^2}, \qquad 0 < x < L, 0 < t$$
 (8.3.52)

with the boundary conditions

$$v(0,t) = 0$$
 and $v(L,t) = 0$, $0 < t$. (8.3.53)

We can solve (8.3.51), (8.3.52), and (8.3.53) by separation of variables; we did it in Example 8.3.1. However, in place of f(x) we now have u(x,0) - w(x) or -w(x) because u(x,0) = 0. Therefore, the solution v(x,t) is

$$v(x,t) = \sum_{n=1}^{\infty} B_n \sin\left(\frac{n\pi x}{L}\right) \exp\left(-\frac{a^2 n^2 \pi^2}{L^2}t\right)$$
 (8.3.54)

with

$$B_n = \frac{2}{L} \int_0^L -w(x) \sin\left(\frac{n\pi x}{L}\right) dx \qquad (8.3.55)$$

$$= \frac{2}{L} \int_0^L -\frac{\theta x}{L} \sin\left(\frac{n\pi x}{L}\right) dx \tag{8.3.56}$$

$$= -\frac{2\theta}{L^2} \left[\frac{L^2}{n^2 \pi^2} \sin\left(\frac{n\pi x}{L}\right) - \frac{xL}{n\pi} \cos\left(\frac{n\pi x}{L}\right) \right]_0^L \quad (8.3.57)$$

$$= (-1)^n \frac{2\theta}{n\pi}.$$
 (8.3.58)

Thus, the entire solution is

$$u(x,t) = \frac{\theta x}{L} + \frac{2\theta}{\pi} \sum_{n=1}^{\infty} \frac{(-1)^n}{n} \sin\left(\frac{n\pi x}{L}\right) \exp\left(-\frac{a^2 n^2 \pi^2}{L^2}t\right). \quad (8.3.59)$$

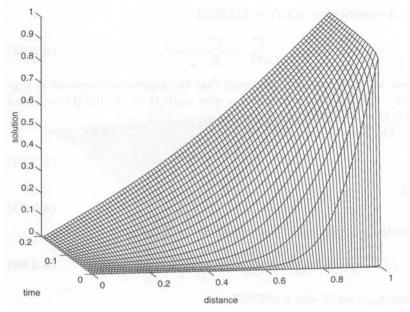


Figure 8.3.3: The temperature $u(x,t)/\theta$ within a thin bar as a function of position x/L and time a^2t/L^2 with the left end held at a temperature of zero and right end held at a temperature θ while the initial temperature of the bar is zero.

The quantity a^2t/L^2 is the Fourier number.

Figure 8.3.3 illustrates our solution. Clearly it satisfies the boundary conditions. Initially, heat flows rapidly from right to left. As time increases, the rate of heat transfer decreases until the final equilibrium (steady-state) is established and no more heat flows.

Example 8.3.4

Let us find the solution to the heat equation

$$\frac{\partial u}{\partial t} = a^2 \frac{\partial^2 u}{\partial x^2}, \quad 0 < x < L, 0 < t$$
 (8.3.60)

subject to the Neumann boundary conditions

$$\frac{\partial u(0,t)}{\partial x} = \frac{\partial u(L,t)}{\partial x} = 0, \qquad 0 < t$$
 (8.3.61)

and the initial condition that

$$u(x,0) = x,$$
 $0 < x < L.$ (8.3.62)

We have now insulated both ends of the bar.

Assuming that u(x,t) = X(x)T(t),

$$\frac{T'}{a^2T} = \frac{X''}{X} = -k^2, (8.3.63)$$

where we have presently assumed that the separation constant is negative. The Neumann conditions give $u_x(0,t) = X'(0)T(t) = 0$ and $u_x(L,t) = X'(L)T(t) = 0$ so that X'(0) = X'(L) = 0.

The Sturm-Liouville problem

$$X'' + k^2 X = 0 (8.3.64)$$

and

$$X'(0) = X'(L) = 0 (8.3.65)$$

gives the x-dependence. The eigenfunction solution is

$$X_n(x) = \cos\left(\frac{n\pi x}{L}\right),\tag{8.3.66}$$

where $k_n = n\pi/L$ and $n = 1, 2, 3, \ldots$

The corresponding temporal part equals the solution of

$$T'_n + a^2 k_n^2 T_n = T'_n + \frac{a^2 n^2 \pi^2}{L^2} T_n = 0,$$
 (8.3.67)

which is

$$T_n(t) = A_n \exp\left(-\frac{a^2 n^2 \pi^2}{L^2} t\right).$$
 (8.3.68)

Thus, the product solution given by a negative separation constant is

$$u_n(x,t) = X_n(x)T_n(t) = A_n \cos\left(\frac{n\pi x}{L}\right) \exp\left(-\frac{a^2 n^2 \pi^2}{L^2}t\right).$$
 (8.3.69)

Unlike our previous problems, there is a nontrivial solution for a separation constant that equals zero. In this instance, the x-dependence equals

$$X(x) = Ax + B. (8.3.70)$$

The boundary conditions X'(0) = X'(L) = 0 force A to be zero but B is completely free. Consequently, the eigenfunction in this particular case is

$$X_0(x) = 1. (8.3.71)$$

Because $T_0'(t) = 0$ in this case, the temporal part equals a constant which we shall take to be $A_0/2$. Therefore, the product solution corresponding to the zero separation constant is

$$u_0(x,t) = X_0(x)T_0(t) = A_0/2.$$
 (8.3.72)

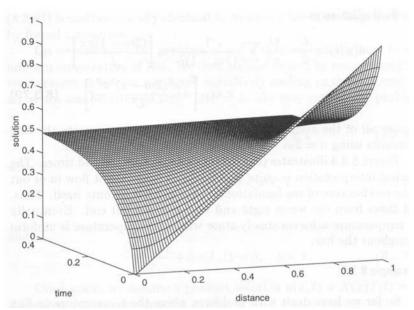


Figure 8.3.4: The temperature u(x,t)/L within a thin bar as a function of position x/L and time a^2t/L^2 when we insulate both ends. The initial temperature of the bar is x.

The most general solution to our problem equals the sum of all of the possible solutions:

$$u(x,t) = \frac{A_0}{2} + \sum_{n=1}^{\infty} A_n \cos\left(\frac{n\pi x}{L}\right) \exp\left(-\frac{a^2 n^2 \pi^2}{L^2}t\right).$$
 (8.3.73)

Upon substituting t = 0 into (8.3.73), we can determine A_n because

$$u(x,0) = x = \frac{A_0}{2} + \sum_{n=1}^{\infty} A_n \cos\left(\frac{n\pi x}{L}\right)$$
 (8.3.74)

is merely a half-range Fourier cosine expansion of the function x over the interval (0, L). From (2.1.23)–(2.1.24),

$$A_0 = \frac{2}{L} \int_0^L x \, dx = L \tag{8.3.75}$$

and

$$A_n = \frac{2}{L} \int_0^L x \cos\left(\frac{n\pi x}{L}\right) dx \tag{8.3.76}$$

$$= \frac{2}{L} \left[\frac{L^2}{n^2 \pi^2} \cos \left(\frac{n \pi x}{L} \right) + \frac{x L}{n \pi} \sin \left(\frac{n \pi x}{L} \right) \right]_0^L \tag{8.3.77}$$

$$=\frac{2L}{n^2\pi^2}\left[(-1)^n-1\right]. \tag{8.3.78}$$

The final solution is

$$u(x,t) = \frac{L}{2} - \frac{4L}{\pi^2} \sum_{m=1}^{\infty} \frac{1}{(2m-1)^2} \cos\left[\frac{(2m-1)\pi x}{L}\right] \times \exp\left[-\frac{a^2(2m-1)^2\pi^2}{L^2}t\right], \quad (8.3.79)$$

because all of the even harmonics vanish and we may rewrite the odd harmonics using n = 2m - 1, where m = 1, 2, 3, 4, ...

Figure 8.3.4 illustrates (8.3.79) for various positions and times. The physical interpretation is quite simple. Since heat cannot flow in or out of the rod because of the insulation, it can only redistribute itself. Thus, heat flows from the warm right end to the cooler left end. Eventually the temperature achieves steady-state when the temperature is uniform throughout the bar.

• Example 8.3.5

So far we have dealt with problems where the temperature or flux of heat has been specified at the ends of the rod. In many physical applications, one or both of the ends may radiate to free space at temperature u_0 . According to Stefan's law, the amount of heat radiated from a given area dA in a given time interval dt is

$$\sigma(u^4 - u_0^4) \, dA \, dt, \tag{8.3.80}$$

where σ is called the Stefan-Boltzmann constant. On the other hand, the amount of heat that reaches the surface from the interior of the body, assuming that we are at the right end of the bar, equals

$$-\kappa \frac{\partial u}{\partial x} dA dt, \qquad (8.3.81)$$

where κ is the thermal conductivity. Because these quantities must be equal,

$$-\kappa \frac{\partial u}{\partial x} = \sigma(u^4 - u_0^4) = \sigma(u - u_0)(u^3 + u^2u_0 + uu_0^2 + u_0^3). \quad (8.3.82)$$

If u and u_0 are nearly equal, we may approximate the second bracketed term on the right side of (8.3.82) as $4u_0^3$. We write this approximate form of (8.3.82) as

$$-\frac{\partial u}{\partial x} = h(u - u_0), \tag{8.3.83}$$

where h, the surface conductance or the coefficient of surface heat transfer, equals $4\sigma u_0^3/\kappa$. Equation (8.3.83) is a "radiation" boundary condition. Sometimes someone will refer to it as "Newton's law" because

(8.3.83) is mathematically identical to Newton's law of cooling of a body by forced convection.

Let us now solve the problem of a rod that we initially heat to the uniform temperature of 100. We then allow it to cool by maintaining the temperature at zero at x=0 and radiatively cooling to the surrounding air at the temperature of zero⁴ at x=L. We may restate the problem as

$$\frac{\partial u}{\partial t} = a^2 \frac{\partial^2 u}{\partial x^2}, \quad 0 < x < L, 0 < t \tag{8.3.84}$$

with

$$u(x,0) = 100, \quad 0 < x < L$$
 (8.3.85)

$$u(0,t) = 0, \quad 0 < t$$
 (8.3.86)

and

$$\frac{\partial u(L,t)}{\partial x} + hu(L,t) = 0, \quad 0 < t.$$
 (8.3.87)

Once again, we assume a product solution u(x,t) = X(x)T(t) with a negative separation constant so that

$$\frac{X''}{X} = \frac{T'}{a^2 T} = -k^2. {(8.3.88)}$$

We obtain for the x-dependence that

$$X'' + k^2 X = 0 (8.3.89)$$

but the boundary conditions are now

$$X(0) = 0$$
 and $X'(L) + hX(L) = 0.$ (8.3.90)

The most general solution of (8.3.89) is

$$X(x) = A\cos(kx) + B\sin(kx).$$
 (8.3.91)

However, A = 0 because X(0) = 0. On the other hand,

$$k\cos(kL) + h\sin(kL) = kL\cos(kL) + hL\sin(kL) = 0,$$
 (8.3.92)

if $B \neq 0$. The nondimensional number hL is the *Biot number* and is completely dependent upon the physical characteristics of the rod.

⁴ Although this would appear to make h = 0, we have merely chosen a temperature scale so that the air temperature is zero and the absolute temperature used in Stefan's law is nonzero.

n	α_n	Approximate α_n	C_n
1	2.0288	2.2074	118.9193
2	4.9132	4.9246	31.3402
3	7.9787	7.9813	27.7554
4	11.0856	11.0865	16.2878
5	14.2075	14.2079	14.9923
6	17.3364	17.3366	10.8359
7	23.6044	23.6043	8.0989
8	26.7410	26.7409	7.7483
9	29.8786	29.8776	6.4625
10	33.0170	33.0170	6.2351

Table 8.3.1: The First Ten Roots of (8.3.93) and C_n for hL = 1.

In Chapter 6 we saw how to find the roots of the transcendental equation

$$\alpha + hL\tan(\alpha) = 0, \tag{8.3.93}$$

where $\alpha = kL$. Consequently, if α_n is the *n*th root of (8.3.93), then the eigenfunction is

$$X_n(x) = \sin(\alpha_n x/L). \tag{8.3.94}$$

In Table 8.3.1, we list the first ten roots of (8.3.93) for hL = 1.

In general, we must solve (8.3.93) either numerically or graphically. If α is large, however, we can find approximate values by noting that

$$\cot(\alpha) = -hL/\alpha \approx 0 \tag{8.3.95}$$

or

$$\alpha_n = (2n - 1)\pi/2, \tag{8.3.96}$$

where n = 1, 2, 3, ... We may obtain a better approximation by setting

$$\alpha_n = (2n-1)\pi/2 - \epsilon_n,$$
 (8.3.97)

where $\epsilon_n \ll 1$. Substituting into (8.3.95),

$$[(2n-1)\pi/2 - \epsilon_n] \cot[(2n-1)\pi/2 - \epsilon_n] + hL = 0.$$
 (8.3.98)

We can simplify (8.3.98) to

$$\epsilon_n^2 + (2n - 1)\pi\epsilon_n/2 + hL = 0 (8.3.99)$$

because $\cot[(2n-1)\pi/2-\theta] = \tan(\theta)$ and $\tan(\theta) \approx \theta$ for $\theta \ll 1$. Solving for ϵ_n ,

$$\epsilon_n \approx -\frac{2hL}{(2n-1)\pi} \tag{8.3.100}$$

and

$$\alpha_n \approx \frac{(2n-1)\pi}{2} + \frac{2hL}{(2n-1)\pi}.$$
 (8.3.101)

In Table 8.3.1 we compare the approximate roots given by (8.3.101) with the actual roots.

The temporal part equals

$$T_n(t) = C_n \exp\left(-k_n^2 a^2 t\right) = C_n \exp\left(-\frac{\alpha_n^2 a^2 t}{L^2}\right).$$
 (8.3.102)

Consequently, the general solution is

$$u(x,t) = \sum_{n=1}^{\infty} C_n \sin\left(\frac{\alpha_n x}{L}\right) \exp\left(-\frac{\alpha_n^2 a^2 t}{L^2}\right), \qquad (8.3.103)$$

where α_n is the *n*th root of (8.3.93).

To determine C_n , we use the initial condition (8.3.85) and find that

$$100 = \sum_{n=1}^{\infty} C_n \sin\left(\frac{\alpha_n x}{L}\right). \tag{8.3.104}$$

Equation (8.3.104) is an eigenfunction expansion of 100 employing the eigenfunctions from the Sturm-Liouville problem

$$X'' + k^2 X = 0 (8.3.105)$$

and

$$X(0) = X'(L) + hX(L) = 0.$$
 (8.3.106)

Thus, the coefficient C_n is given by (6.3.4) or

$$C_n = \frac{\int_0^L 100 \sin(\alpha_n x/L) \, dx}{\int_0^L \sin^2(\alpha_n x/L) \, dx},$$
 (8.3.107)

as r(x) = 1. Performing the integrations,

$$C_n = \frac{100L[1 - \cos(\alpha_n)]/\alpha_n}{\frac{1}{2}[L - L\sin(2\alpha_n)/(2\alpha_n)]} = \frac{200[1 - \cos(\alpha_n)]}{\alpha_n[1 + \cos^2(\alpha_n)/(hL)]}, \quad (8.3.108)$$

because $\sin(2\alpha_n) = 2\cos(\alpha_n)\sin(\alpha_n)$ and $\alpha_n = -hL\tan(\alpha_n)$. The final solution is

$$u(x,t) = \sum_{n=1}^{\infty} \frac{200[1 - \cos(\alpha_n)]}{\alpha_n [1 + \cos^2(\alpha_n)/(hL)]} \sin\left(\frac{\alpha_n x}{L}\right) \exp\left(-\frac{\alpha_n^2 a^2 t}{L^2}\right). \tag{8.3.109}$$

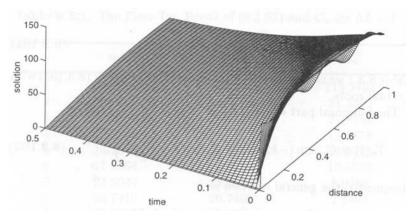


Figure 8.3.5: The temperature u(x,t) within a thin bar as a function of position x/L and time a^2t/L^2 when we allow the bar to radiatively cool at x = L while the temperature is zero at x = 0. Initially the temperature was 100.

Figure 8.3.5 illustrates this solution for hL=1 at various times and positions. It is similar to Example 8.3.1 in that the heat lost to the environment occurs either because the temperature at an end is zero or because it radiates heat to space which has the temperature of zero. The oscillations in the initial temperature distribution arise from Gibbs phenomena. We are using eigenfunctions that satisfy the boundary conditions (8.3.90) to fit a curve that equals 100 for all x.

• Example 8.3.6: Refrigeration of apples

Some decades ago, shiploads of apples, going from Australia to England, deteriorated from a disease called "brown heart," which occurred under insufficient cooling conditions. Apples, when placed on shipboard, are usually warm and must be cooled to be carried in cold storage. They also generate heat by their respiration. It was suspected that this heat generation effectively counteracted the refrigeration of the apples, resulting in the "brown heart."

This was the problem which induced Awberry⁵ to study the heat distribution within a sphere in which heat is being generated. Awberry first assumed that the apples are initially at a uniform temperature. We can take this temperature to be zero by the appropriate choice of temperature scale. At time t=0, the skins of the apples assume the temperature θ immediately when we introduce them into the hold.

⁵ Awberry, J. H., 1927: The flow of heat in a body generating heat. *Philos. Mag.*, Ser. 7, 4, 629-638.

Because of the spherical geometry, the nonhomogeneous heat equation becomes

$$\frac{1}{a^2} \frac{\partial u}{\partial t} = \frac{1}{r^2} \frac{\partial}{\partial r} \left(r^2 \frac{\partial u}{\partial r} \right) + \frac{G}{\kappa}, \quad 0 \le r < b, 0 < t, \tag{8.3.110}$$

where a^2 is the thermal diffusivity, b is the radius of the apple, κ is the thermal conductivity, and G is the heating rate (per unit time per unit volume).

If we try to use separation of variables on (8.3.110), we find that it does not work because of the G/κ term. To circumvent this difficulty, we ask the simpler question of what happens after a very long time. We anticipate that a balance will eventually be established where conduction transports the heat produced within the apple to the surface of the apple where the surroundings absorb it. Consequently, just as we introduced a steady-state solution in Example 8.3.3, we again anticipate a steady-state solution w(r) where the heat conduction removes the heat generated within the apples. The ordinary differential equation

$$\frac{1}{r^2}\frac{d}{dr}\left(r^2\frac{dw}{dr}\right) = -\frac{G}{\kappa} \tag{8.3.111}$$

gives the steady-state. Furthermore, just as we introduced a transient solution which allowed our solution to satisfy the initial condition, we must also have one here and the governing equation is

$$\frac{\partial v}{\partial t} = \frac{a^2}{r^2} \frac{\partial}{\partial r} \left(r^2 \frac{\partial v}{\partial r} \right). \tag{8.3.112}$$

Solving (8.3.111) first,

$$w(r) = C + \frac{D}{r} - \frac{Gr^2}{6\kappa}.$$
 (8.3.113)

The constant D equals zero because the solution must be finite at r=0. Because the steady-state solution must satisfy the boundary condition $w(b)=\theta$,

$$C = \theta + \frac{Gb^2}{6\kappa}. ag{8.3.114}$$

Turning to the transient problem, we introduce a new dependent variable y(r,t) = rv(r,t). This new dependent variable allows us to replace (8.3.112) with

$$\frac{\partial y}{\partial t} = a^2 \frac{\partial^2 y}{\partial r^2},\tag{8.3.115}$$

which we can solve. If we assume that y(r,t) = R(r)T(t) and we only have a negative separation constant, the R(r) equation becomes

$$\frac{d^2R}{dr^2} + k^2R = 0, (8.3.116)$$

which has the solution

$$R(r) = A\cos(kr) + B\sin(kr).$$
 (8.3.117)

The constant A equals zero because the solution (8.3.117) must vanish at r=0 in order that v(0,t) remains finite. However, because $\theta=w(b)+v(b,t)$ for all time and v(b,t)=R(b)T(t)/b=0, then R(b)=0. Consequently, $k_n=n\pi/b$ and

$$v_n(r,t) = \frac{B_n}{r} \sin\left(\frac{n\pi r}{b}\right) \exp\left(-\frac{n^2 \pi^2 a^2 t}{b^2}\right). \tag{8.3.118}$$

Superposition gives the total solution which equals

$$u(r,t) = \theta + \frac{G}{6\kappa}(b^2 - r^2) + \sum_{n=1}^{\infty} \frac{B_n}{r} \sin\left(\frac{n\pi r}{b}\right) \exp\left(-\frac{n^2\pi^2a^2t}{b^2}\right).$$
(8.3.119)

Finally, we determine the B_n 's by the initial condition that u(r,0) = 0. Therefore,

$$B_{n} = -\frac{2}{b} \int_{0}^{b} r \left[\theta + \frac{G}{6\kappa} (b^{2} - r^{2}) \right] \sin \left(\frac{n\pi r}{b} \right) dr \quad (8.3.120)$$
$$= \frac{2\theta b}{n\pi} (-1)^{n} + \frac{2G}{\kappa} \left(\frac{b}{n\pi} \right)^{3} (-1)^{n}. \quad (8.3.121)$$

The final solution is

$$u(r,t) = \theta + \frac{2\theta b}{r\pi} \sum_{n=1}^{\infty} \frac{(-1)^n}{n} \sin\left(\frac{n\pi r}{b}\right) \exp\left(-\frac{n^2 \pi^2 a^2 t}{b^2}\right) + \frac{G}{6\kappa} (b^2 - r^2) + \frac{2Gb^3}{r\kappa \pi^3} \sum_{n=1}^{\infty} \frac{(-1)^n}{n^3} \sin\left(\frac{n\pi r}{b}\right) \exp\left(-\frac{n^2 \pi^2 a^2 t}{b^2}\right).$$
(8.3.122)

The first line of (8.3.122) gives the temperature distribution due to the imposition of the temperature θ on the surface of the apple while the second line gives the rise in the temperature due to the interior heating.

Returning to our original problem of whether the interior heating is strong enough to counteract the cooling by refrigeration, we merely use the second line of (8.3.122) to find how much the temperature deviates from what we normally expect. Because the highest temperature exists at the center of each apple, its value there is the only one of interest in this problem. Assuming b=4 cm as the radius of the apple, $a^2G/\kappa=1.33\times10^{-5}$ °C/s and $a^2=1.55\times10^{-3}$ cm²/s, the temperature effect of the heat generation is very small, only 0.0232 °C when, after about 2 hours, the temperatures within the apples reach equilibrium. Thus, we must conclude that heat generation within the apples is not the cause of brown heart.

We now know that brown heart results from an excessive concentration of carbon dioxide and a deficient amount of oxygen in the storage hold.⁶ Presumably this atmosphere affects the metabolic activities that are occurring in the apple⁷ and leads to low-temperature breakdown.

• Example 8.3.7

In this example we illustrate how separation of variables may be employed in solving the axisymmetric heat equation in an infinitely long cylinder. In circular coordinates the heat equation is

$$\frac{\partial u}{\partial t} = a^2 \left(\frac{\partial^2 u}{\partial r^2} + \frac{1}{r} \frac{\partial u}{\partial r} \right), \quad 0 \le r < b, 0 < t, \tag{8.3.123}$$

where r denotes the radial distance and a^2 denotes the thermal diffusivity. Let us assume that we have heated this cylinder of radius b to the uniform temperature T_0 and then allowed it to cool by having its surface held at the temperature of zero starting from the time t=0.

We begin by assuming that the solution is of the form u(r,t) = R(r)T(t) so that

$$\frac{1}{R} \left(\frac{d^2 R}{dr^2} + \frac{1}{r} \frac{dR}{dr} \right) = \frac{1}{a^2 T} \frac{dT}{dt} = -\frac{k^2}{b^2}.$$
 (8.3.124)

The only values of the separation constant that yield nontrivial solutions are negative. The nontrivial solutions are $R(r) = J_0(kr/b)$, where J_0 is the Bessel function of the first kind and zeroth order. A separation constant of zero gives $R(r) = \ln(r)$ which becomes infinite at the

⁶ Thornton, N. C., 1931: The effect of carbon dioxide on fruits and vegetables in storage. *Contrib. Boyce Thompson Inst.*, 3, 219-244.

⁷ Fidler, J. C. and North, C. J., 1968: The effect of conditions of storage on the respiration of apples. IV. Changes in concentration of possible substrates of respiration, as related to production of carbon dioxide and uptake of oxygen by apples at low temperatures. J. Hortic. Sci., 43, 429-439.

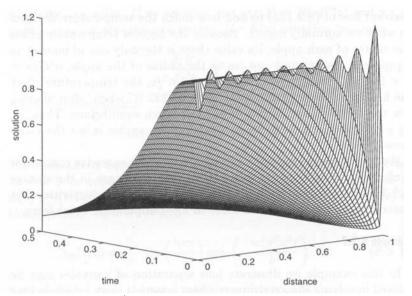


Figure 8.3.6: The temperature $u(r,t)/T_0$ within an infinitely long cylinder at various positions r/b and times a^2t/b^2 that we initially heated to the uniform temperature T_0 and then allowed to cool by forcing its surface to equal zero.

origin. Positive separation constants yield the modified Bessel function $I_0(kr/b)$. Although this function is finite at the origin, it cannot satisfy the boundary condition that u(b,t) = R(b)T(t) = 0 or R(b) = 0.

The boundary condition that R(b) = 0 requires that $J_0(k) = 0$. This transcendental equation yields an infinite number of k_n 's. For each of these k_n 's, the temporal part of the solution satisfies the differential equation

$$\frac{dT_n}{dt} + \frac{k_n^2 a^2}{b^2} T_n = 0, (8.3.125)$$

which has the solution

$$T_n(t) = A_n \exp\left(-\frac{k_n^2 a^2}{b^2}t\right).$$
 (8.3.126)

Consequently, the product solutions are

$$u_n(r,t) = A_n J_0\left(k_n \frac{r}{b}\right) \exp\left(-\frac{k_n^2 a^2}{b^2}t\right).$$
 (8.3.127)

The total solution is a linear superposition of all of the particular solutions or

$$u(r,t) = \sum_{n=1}^{\infty} A_n J_0\left(k_n \frac{r}{b}\right) \exp\left(-\frac{k_n^2 a^2}{b^2} t\right).$$
 (8.3.128)

Our final task remains to determine A_n . From the initial condition that $u(r,0) = T_0$,

$$u(r,0) = T_0 = \sum_{n=1}^{\infty} A_n J_0\left(k_n \frac{r}{b}\right). \tag{8.3.129}$$

From (6.5.35) and (6.5.43),

$$A_n = \frac{2T_0}{J_1^2(k_n)b^2} \int_0^b r J_0\left(k_n \frac{r}{b}\right) dr$$
 (8.3.130)

$$= \frac{2T_0}{k_n^2 J_1^2(k_n)} \left(\frac{k_n r}{b}\right) J_1\left(k_n \frac{r}{b}\right) \Big|_0^b = \frac{2T_0}{k_n J_1(k_n)} \quad (8.3.131)$$

from (6.5.25). Thus, the final solution is

$$u(r,t) = 2T_0 \sum_{n=1}^{\infty} \frac{1}{k_n J_1(k_n)} J_0\left(k_n \frac{r}{b}\right) \exp\left(-\frac{k_n^2 a^2}{b^2} t\right).$$
 (8.3.132)

Figure 8.3.6 illustrates the solution (8.3.132) for various Fourier numbers a^2t/b^2 . It is similar to Example 8.3.1 except that we are in cylindrical coordinates. Heat flows from the interior and is removed at the cylinder's surface where the temperature equals zero. The initial oscillations of the solution result from Gibbs phenomena because we have a jump in the temperature field at r=b.

• Example 8.3.8

In this example we find the evolution of the temperature field within a cylinder of radius b as it radiatively cools from an initial uniform temperature T_0 . The heat equation is

$$\frac{\partial u}{\partial t} = a^2 \left(\frac{\partial^2 u}{\partial r^2} + \frac{1}{r} \frac{\partial u}{\partial r} \right), \quad 0 \le r < b, 0 < t, \tag{8.3.133}$$

which we shall solve by separation of variables u(r,t) = R(r)T(t). Therefore,

$$\frac{1}{R}\left(\frac{d^2R}{dr^2} + \frac{1}{r}\frac{dR}{dr}\right) = \frac{1}{a^2T}\frac{dT}{dt} = -\frac{k^2}{b^2},\tag{8.3.134}$$

because only a negative separation constant yields a R(r) which is finite at the origin and satisfies the boundary condition. This solution is $R(r) = J_0(kr/b)$, where J_0 is the Bessel function of the first kind and zeroth order.

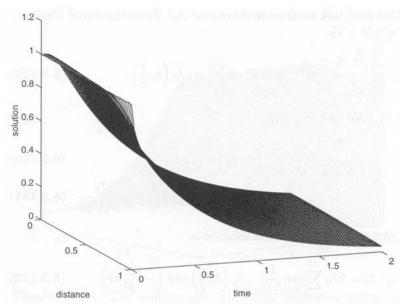


Figure 8.3.7: The temperature $u(r,t)/T_0$ within an infinitely long cylinder at various positions r/b and times a^2t/b^2 that we initially heated to the temperature T_0 and then allowed to radiatively cool with hb = 1.

The radiative boundary condition may be expressed as

$$\frac{\partial u(b,t)}{\partial r} + hu(b,t) = T(t) \left[\frac{dR(b)}{dr} + hR(b) \right] = 0.$$
 (8.3.135)

Because $T(t) \neq 0$,

$$kJ_0'(k) + hbJ_0(k) = -kJ_1(k) + hbJ_0(k) = 0,$$
 (8.3.136)

where the product hb is the Biot number. The solution of the transcendental equation (8.3.136) yields an infinite number of distinct k_n 's. For each of these k_n 's, the temporal part equals the solution of

$$\frac{dT_n}{dt} + \frac{k_n^2 a^2}{b^2} T_n = 0, (8.3.137)$$

or

$$T_n(t) = A_n \exp\left(-\frac{k_n^2 a^2}{b^2}t\right).$$
 (8.3.138)

The product solution is, therefore,

$$u_n(r,t) = A_n J_0\left(k_n \frac{r}{b}\right) \exp\left(-\frac{k_n^2 a^2}{b^2}t\right)$$
 (8.3.139)

and the most general solution is a sum of these product solutions

$$u(r,t) = \sum_{n=1}^{\infty} A_n J_0\left(k_n \frac{r}{b}\right) \exp\left(-\frac{k_n^2 a^2}{b^2}t\right).$$
 (8.3.140)

Finally, we must determine A_n . From the initial condition that $u(r,0) = T_0$,

$$u(r,0) = T_0 = \sum_{n=1}^{\infty} A_n J_0 \left(k_n \frac{r}{b} \right), \qquad (8.3.141)$$

where

$$A_{n} = \frac{2k_{n}^{2}T_{0}}{b^{2}[k_{n}^{2} + b^{2}h^{2}]J_{0}^{2}(k_{n})} \int_{0}^{b} rJ_{0}\left(k_{n}\frac{r}{b}\right) dr$$
 (8.3.142)

$$= \frac{2k_n^2 T_0}{[k_n^2 + b^2 h^2] J_0^2(k_n)} \left(\frac{k_n r}{b}\right) J_1 \left(k_n \frac{r}{b}\right) \Big|_0^b$$
 (8.3.143)

$$=\frac{2k_nT_0J_1(k_n)}{[k_n^2+b^2h^2]J_0^2(k_n)}=\frac{2k_nT_0J_1(k_n)}{k_n^2J_0^2(k_n)+b^2h^2J_0^2(k_n)} \tag{8.3.144}$$

$$=\frac{2k_nT_0J_1(k_n)}{k_n^2J_0^2(k_n)+k_n^2J_1^2(k_n)}=\frac{2T_0J_1(k_n)}{k_n[J_0^2(k_n)+J_1^2(k_n)]},\qquad (8.3.145)$$

which follows from (6.5.25), (6.5.35), (6.5.45), and (8.3.136). Consequently, the final solution is

$$u(r,t) = 2T_0 \sum_{n=1}^{\infty} \frac{J_1(k_n)}{k_n [J_0^2(k_n) + J_1^2(k_n)]} J_0\left(k_n \frac{r}{b}\right) \exp\left(-\frac{k_n^2 a^2}{b^2} t\right).$$
(8.3.146)

Figure 8.3.7 illustrates the solution (8.3.146) for various Fourier numbers a^2t/b^2 with hb=1. It is similar to Example 8.3.5 except that we are in cylindrical coordinates. Heat flows from the interior and is removed at the cylinder's surface where it radiates to space at the temperature zero. Note that we do *not* suffer from Gibbs phenomena in this case because there is no initial jump in the temperature distribution.

• Example 8.3.9: Temperature within an electrical cable

In the design of cable installations we need the temperature reached within an electrical cable as a function of current and other parameters. To this end,⁸ let us solve the nonhomogeneous heat equation in cylindrical coordinates with a radiation boundary condition.

The derivation of the heat equation follows from the conservation of energy:

heat generated = heat dissipated + heat stored

⁸ Iskenderian, H. P. and Horvath, W. J., 1946: Determination of the temperature rise and the maximum safe current through multiconductor electric cables. *J. Appl. Phys.*, 17, 255-262.

or

$$I^{2}RN dt = -\kappa \left[2\pi r \left. \frac{\partial u}{\partial r} \right|_{r} - 2\pi (r + \Delta r) \left. \frac{\partial u}{\partial r} \right|_{r + \Delta r} \right] dt + 2\pi r \Delta r c \rho du,$$

$$(8.3.147)$$

where I is the current through each wire, R is the resistance of each conductor, N is the number of conductors in the shell between radii r and $r + \Delta r = 2\pi mr\Delta r/(\pi b^2)$, b is the radius of the cable, m is the total number of conductors in the cable, κ is the thermal conductivity, ρ is the density, c is the average specific heat, and u is the temperature. In the limit of $\Delta r \to 0$, (8.3.147) becomes

$$\frac{\partial u}{\partial t} = A + a^2 \frac{1}{r} \frac{\partial}{\partial r} \left(r \frac{\partial u}{\partial r} \right), \quad 0 \le r < b, 0 < t, \tag{8.3.148}$$

where $A = I^2 Rm/(\pi b^2 c \rho)$ and $a^2 = \kappa/(\rho c)$.

Equation (8.3.148) is the nonhomogeneous heat equation for an infinitely long, axisymmetric cylinder. From Example 8.3.3, we know that we must write the temperature as the sum of a steady-state and transient solution: u(r,t) = w(r) + v(r,t). The steady-state solution w(r) satisfies

$$\frac{1}{r}\frac{d}{dr}\left(r\frac{dw}{dr}\right) = -\frac{A}{a^2} \tag{8.3.149}$$

or

$$w(r) = T_c - \frac{Ar^2}{4a^2}, (8.3.150)$$

where T_c is the (yet unknown) temperature in the center of the cable. The transient solution v(r,t) is govern by

$$\frac{\partial v}{\partial t} = a^2 \frac{1}{r} \frac{\partial}{\partial r} \left(r \frac{\partial v}{\partial r} \right), \quad 0 \le r < b, 0 < t$$
 (8.3.151)

with the initial condition that $u(r,0) = T_c - Ar^2/(4a^2) + v(0,t) = 0$. At the surface r = b heat radiates to free space so that the boundary condition is $u_r = -hu$, where h is the surface conductance. Because the steady-state temperature must be true when all transient effects die away, it must satisfy this radiation boundary condition regardless of the transient solution. This requires that

$$T_c = \frac{A}{a^2} \left(\frac{b^2}{4} + \frac{b}{2h} \right). \tag{8.3.152}$$

Therefore, v(r,t) must satisfy $v_r(b,t) = -hv(b,t)$ at r = b.

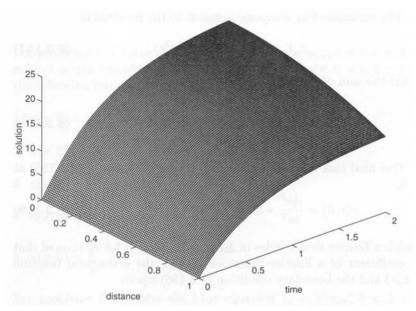


Figure 8.3.8: The temperature field (in degrees Celsius) within an electric copper cable containing 37 wires and a current of 22 amperes at various positions r/b and times a^2t/b^2 . Initially the temperature was zero and then we allow the cable to cool radiatively as it is heated. The parameters are hb=1 and the radius of the cable b=4 cm.

We find the transient solution v(r,t) by separation of variables v(r,t) = R(r)T(t). Substituting into (8.3.151),

$$\frac{1}{rR}\frac{d}{dr}\left(r\frac{dR}{dr}\right) = \frac{1}{a^2T}\frac{dT}{dt} = -k^2$$
 (8.3.153)

or

$$\frac{d}{dr}\left(r\frac{dR}{dr}\right) + k^2 rR = 0 (8.3.154)$$

and

$$\frac{dT}{dt} + k^2 a^2 T = 0, (8.3.155)$$

with R'(b) = -hR(b). The only solution of (8.3.154) which remains finite at r = 0 and satisfies the boundary condition is $R(r) = J_0(kr)$, where J_0 is the zero-order Bessel function of the first kind. Substituting $J_0(kr)$ into the boundary condition, the transcendental equation is

$$kbJ_1(kb) - hbJ_0(kb) = 0.$$
 (8.3.156)

For a given value of h and b, (8.3.156) yields an infinite number of unique zeros k_n .

The corresponding temporal solution to the problem is

$$T_n(t) = A_n \exp(-a^2 k_n^2 t),$$
 (8.3.157)

so that the sum of the product solutions is

$$v(r,t) = \sum_{n=1}^{\infty} A_n J_0(k_n r) \exp(-a^2 k_n^2 t).$$
 (8.3.158)

Our final task remains to compute A_n . By evaluating (8.3.158) at t = 0,

$$v(r,0) = \frac{Ar^2}{4a^2} - T_c = \sum_{n=1}^{\infty} A_n J_0(k_n r),$$
 (8.3.159)

which is a Fourier-Bessel series in $J_0(k_n r)$. In Section 6.5 we showed that the coefficient of a Fourier-Bessel series with the orthogonal function $J_0(k_n r)$ and the boundary condition (8.3.156) equals

$$A_n = \frac{2k_n^2}{(k_n^2 b^2 + h^2 b^2)J_0^2(k_n b)} \int_0^b r \left(\frac{Ar^2}{4a^2} - T_c\right) J_0(k_n r) dr \quad (8.3.160)$$

from (6.5.35) and (6.5.45). Carrying out the indicated integrations,

$$A_{n} = \frac{2}{(k_{n}^{2} + h^{2})J_{0}^{2}(k_{n}b)} \times \left[\left(\frac{Ak_{n}b}{4a^{2}} - \frac{A}{k_{n}ba^{2}} - \frac{T_{c}k_{n}}{b} \right) J_{1}(k_{n}b) + \frac{A}{2a^{2}}J_{0}(k_{n}b) \right]. \quad (8.3.161)$$

We obtained (8.3.161) by using (6.5.25) and integrating by parts in a similar manner as was done in Example 6.5.5.

To illustrate this solution, let us compute it for the typical parameters b=4 cm, hb=1, $a^2=1.14$ cm²/s, A=2.2747 °C/s, and $T_c=23.94$ °C. The value of A corresponds to 37 wires of #6 AWG copper wire within a cable carrying a current of 22 amp.

Figure 8.3.8 illustrates the solution as a function of radius at various times. From an initial temperature of zero, the temperature rises due to the constant electrical heating. After a short period of time, it reaches its steady-state distribution given by (8.3.150). The cable is coolest at the surface where heat is radiating away. Heat flows from the interior to replace the heat lost by radiation.

Problems

For problems 1-5, solve the heat equation $u_t = a^2 u_{xx}$, $0 < x < \pi$, 0 < t subject to the boundary conditions that $u(0,t) = u(\pi,t) = 0$, 0 < t and the following initial conditions for $0 < x < \pi$:

- 1. u(x,0) = A, a constant
- 2. $u(x,0) = \sin^3(x) = [3\sin(x) \sin(3x)]/4$
- 3. u(x,0) = x
- 4. $u(x,0) = \pi x$

5.
$$u(x,0) = \begin{cases} x, & 0 < x < \pi/2 \\ \pi - x, & \pi/2 < x < \pi \end{cases}$$

For problems 6-10, solve the heat equation $u_t = a^2 u_{xx}$, $0 < x < \pi$, 0 < t subject to the boundary conditions that $u_x(0,t) = u_x(\pi,t) = 0$, 0 < t and the following initial conditions for $0 < x < \pi$:

- 6. u(x,0) = 1
- 7. u(x,0) = x
- 8. $u(x,0) = \cos^2(x) = [1 + \cos(2x)]/2$
- 9. $u(x,0) = \pi x$

10.
$$u(x,0) = \begin{cases} T_0, & 0 < x < \pi/2 \\ T_1, & \pi/2 < x < \pi \end{cases}$$

For problems 11-17, solve the heat equation $u_t = a^2 u_{xx}$, $0 < x < \pi$, 0 < t subject to the following boundary conditions and initial condition:

11.
$$u_x(0,t) = u(\pi,t) = 0, 0 < t; u(x,0) = x^2 - \pi^2, 0 < x < \pi$$

12.
$$u(0,t) = u(\pi,t) = T_0, 0 < t; u(x,0) = T_1 \neq T_0, 0 < x < \pi$$

13.
$$u(0,t) = 0$$
, $u_x(\pi,t) = 0$, $0 < t$; $u(x,0) = 1$, $0 < x < \pi$

14.
$$u(0,t) = 0$$
, $u_x(\pi,t) = 0$, $0 < t$; $u(x,0) = x$, $0 < x < \pi$

15.
$$u(0,t) = 0$$
, $u_x(\pi,t) = 0$, $0 < t$; $u(x,0) = \pi - x$, $0 < x < \pi$

16.
$$u(0,t) = T_0$$
, $u_x(\pi,t) = 0$, $0 < t$; $u(x,0) = T_1 \neq T_0$, $0 < x < \pi$

17.
$$u(0,t) = 0, u(\pi,t) = T_0, 0 < t; u(x,0) = T_0, 0 < x < \pi$$

18. It is well known that a room with masonry walls is often very difficult to heat. Consider a wall of thickness L, conductivity κ , and diffusivity a^2 which we heat at a constant rate H. The temperature of the outside (out-of-doors) face of the wall remains constant at T_0 and the entire wall initially has the uniform temperature T_0 . Let us find the temperature of the inside face as a function of time.

We begin by solving the heat conduction problem

$$\frac{\partial u}{\partial t} = a^2 \frac{\partial^2 u}{\partial x^2}, \quad 0 < x < L, 0 < t$$

subject to the boundary conditions that

$$\frac{\partial u(0,t)}{\partial x} = -\frac{H}{\kappa}$$
 and $u(L,t) = T_0$

and the initial condition that $u(x,0) = T_0$. Show that the temperature field equals

$$u(x,t) = T_0 + \frac{HL}{\kappa} \left\{ 1 - \frac{x}{L} - \frac{8}{\pi^2} \sum_{n=1}^{\infty} \frac{1}{(2n-1)^2} \cos \left[\frac{(2n-1)\pi x}{2L} \right] \right.$$
$$\times \exp \left[-\frac{(2n-1)^2 \pi^2 a^2 t}{4L^2} \right] \right\}.$$

Therefore, the rise of temperature at the interior wall x = 0 is

$$\frac{HL}{\kappa} \left\{ 1 - \frac{8}{\pi^2} \sum_{n=1}^{\infty} \frac{1}{(2n-1)^2} \exp\left[-\frac{(2n-1)^2 \pi^2 a^2 t}{4L^2} \right] \right\}$$

or

$$\frac{8HL}{\kappa\pi^2} \sum_{n=1}^{\infty} \frac{1}{(2n-1)^2} \left\{ 1 - \exp\left[-\frac{(2n-1)^2\pi^2 a^2 t}{4L^2} \right] \right\}.$$

For $a^2t/L^2 \leq 1$ this last expression can be approximated 10 by $4Hat^{1/2}/\pi^{1/2}\kappa$. We thus see that the temperature will initially rise as the square

$$f(t) = \sum_{n=1}^{\infty} \frac{1 - \exp[-(2n-1)^2 \pi^2 a^2 t/L^2]}{(2n-1)^2}.$$

⁹ Reproduced with acknowledgement to Taylor and Francis, Publishers, from Dufton, A. F., 1927: The warming of walls. *Philos. Mag.*, Ser. 7, 4, 888-889.

¹⁰ Let us define the function

root of time and diffusivity and inversely with conductivity. For an average rock $\kappa = 0.0042$ g/cm-s and $a^2 = 0.0118$ cm²/s while for wood (Spruce) $\kappa = 0.0003$ g/cm-s and $a^2 = 0.0024$ cm²/s.

The same set of equations applies to heat transfer within a transistor operating at low frequencies.¹¹ At the junction (x = 0) heat is produced at the rate of H and flows to the transistor's supports $(x = \pm L)$ where it is removed. The supports are maintained at the temperature T_0 which is also the initial temperature of the transistor.

19. The linearized Boussinesq equation¹²

$$\frac{\partial u}{\partial t} = \frac{\partial^2 u}{\partial x^2}, \qquad 0 < x < L, 0 < t$$

governs the height of the water table u(x,t) above some reference point, where a^2 is the product of the storage coefficient times the hydraulic coefficient divided by the aquifer thickness. A typical value of a^2 is $10 \text{ m}^2/\text{min}$. Consider the problem of a strip of land of width L that separates two reservoirs of depth h_1 . Initially the height of the water table would be h_1 . Suddenly we lower the reservoir on the right x = L to a depth h_2 $[u(0,t) = h_1, u(L,t) = h_2, \text{ and } u(x,0) = h_1]$. Find the

Then

$$f'(t) = \frac{a^2 \pi^2}{L^2} \sum_{n=1}^{\infty} \exp[-(2n-1)^2 \pi^2 a^2 t/L^2].$$

Consider now the integral

$$\int_0^\infty \exp\left(-\frac{a^2\pi^2t}{L^2}x^2\right)\,dx = \frac{L}{2a\sqrt{\pi t}}.$$

If we approximate this integral by using the trapezoidal rule with $\Delta x = 2$, then

$$\int_0^\infty \exp\left(-\frac{a^2\pi^2t}{L^2}x^2\right) \, dx \approx 2\sum_{n=1}^\infty \exp[-(2n-1)^2\pi^2a^2t/L^2]$$

and $f'(t) \approx a\pi^{3/2}/(4Lt^{1/2})$. Integrating and using f(0) = 0, we finally have $f(t) \approx a\pi^{3/2}t^{1/2}/(2L)$. The smaller a^2t/L^2 is, the smaller the error will be. For example, if $t = L^2/a^2$, then the error is 2.4 %.

Mortenson, K. E., 1957: Transistor junction temperature as a function of time. *Proc. IRE*, 45, 504-513. Eq. (2a) should read $T_x = -F/k$.

¹² See, for example, Van Schilfgaarde, J., 1970: Theory of flow to drains in *Advances in Hydroscience*, Academic Press, New York, pp. 81-85.

height of the water table at any position x within the aquifer and any time t > 0.

20. The equation (see Problem 19)

$$\frac{\partial u}{\partial t} = \frac{\partial^2 u}{\partial x^2}, \qquad 0 < x < L, 0 < t$$

governs the height of the water table u(x,t). Consider the problem¹³ of a piece of land that suddenly has two drains placed at the points x = 0 and x = L so that u(0,t) = u(L,t) = 0. If the water table initially has the profile:

$$u(x,0) = 8H(L^3x - 3L^2x^2 + 4Lx^3 - 2x^4)/L^4,$$

find the height of the water table at any point within the aquifer and any time t > 0.

21. We want to find the rise of the water table of an aquifer which we sandwich between a canal and impervious rocks if we suddenly raise the water level in the canal h_0 units above its initial elevation and then maintain the canal at this level. The linearized Boussinesq equation (see Problem 19)

$$\frac{\partial u}{\partial t} = \frac{\partial^2 u}{\partial x^2}, \qquad 0 < x < L, 0 < t$$

governs the level of the water table with the boundary conditions $u(0,t) = h_0$ and $u_x(L,t) = 0$ and the initial condition u(x,0) = 0. Find the height of the water table at any point in the aquifer and any time t > 0.

22. Solve the nonhomogeneous heat equation

$$\frac{\partial u}{\partial t} - a^2 \frac{\partial^2 u}{\partial x^2} = e^{-x}, \qquad 0 < x < \pi, 0 < t$$

subject to the boundary conditions $u(0,t) = u_x(\pi,t) = 0$, 0 < t, and the initial condition u(x,0) = f(x), $0 < x < \pi$.

23. Solve the nonhomogeneous heat equation

$$\frac{\partial u}{\partial t} - \frac{\partial^2 u}{\partial x^2} = -1, \qquad 0 < x < 1, 0 < t$$

¹³ For a similar problem, see Dumm, L. D., 1954: New formula for determining depth and spacing of subsurface drains in irrigated lands. *Agric. Eng.*, 35, 726-730.

subject to the boundary conditions $u_x(0,t) = u_x(1,t) = 0$, 0 < t, and the initial condition $u(x,0) = \frac{1}{2}(1-x^2)$, 0 < x < 1. [Hint: Note that any function of time satisfies the boundary conditions.]

24. Solve the nonhomogeneous heat equation

$$\frac{\partial u}{\partial t} - a^2 \frac{\partial^2 u}{\partial x^2} = A \cos(\omega t), \qquad 0 < x < \pi, 0 < t$$

subject to the boundary conditions $u_x(0,t) = u_x(\pi,t) = 0$, 0 < t, and the initial condition u(x,0) = f(x), $0 < x < \pi$. [Hint: Note that any function of time satisfies the boundary conditions.]

25. Solve the nonhomogeneous heat equation

$$\frac{\partial u}{\partial t} - \frac{\partial^2 u}{\partial x^2} = \begin{cases} x, & 0 < x \le \pi/2 \\ \pi - x, & \pi/2 \le x < \pi, \end{cases} \quad 0 < x < \pi, 0 < t$$

subject to the boundary conditions $u(0,t) = u(\pi,t) = 0$, 0 < t, and the initial condition u(x,0) = 0, $0 < x < \pi$. [Hint: Represent the forcing function as a half-range Fourier sine expansion over the interval $(0,\pi)$.]

26. A uniform, conducting rod of length L and thermometric diffusivity a^2 is initially at temperature zero. We supply heat uniformly throughout the rod so that the heat conduction equation is

$$a^2 \frac{\partial^2 u}{\partial x^2} = \frac{\partial u}{\partial t} - P, \qquad 0 < x < L, 0 < t,$$

where P is the rate at which the temperature would rise if there was no conduction. If we maintain the ends of the rod at the temperature of zero, find the temperature at any position and subsequent time.

27. Solve the nonhomogeneous heat equation

$$\frac{\partial u}{\partial t} = a^2 \frac{\partial^2 u}{\partial x^2} + \frac{A_0}{c\rho} \qquad 0 < x < L, 0 < t,$$

where $a^2 = \kappa/c\rho$ with the boundary conditions that

$$\frac{\partial u(0,t)}{\partial x} = 0 \quad \text{and} \quad \kappa \frac{\partial u(L,t)}{\partial x} + h u(L,t) = 0, \qquad 0 < t$$

and the initial condition that u(x,0) = 0, 0 < x < L.

28. Find the solution of

$$\frac{\partial u}{\partial t} = \frac{\partial^2 u}{\partial x^2} - u, \qquad 0 < x < L, 0 < t$$

with the boundary conditions u(0,t) = 1 and u(L,t) = 0, 0 < t, and the initial condition u(x,0) = 0, 0 < x < L.

29. Solve the heat equation in spherical coordinates

$$\frac{\partial u}{\partial t} = \frac{a^2}{r^2} \frac{\partial}{\partial r} \left(r^2 \frac{\partial u}{\partial r} \right), \qquad 0 \le r < 1, 0 < t$$

subject to the boundary conditions $\lim_{r\to 0} |u(r,t)| < \infty$ and u(1,t) = 0, 0 < t, and the initial condition u(r,0) = 1, $0 \le r < 1$.

30. Solve the heat equation in cylindrical coordinates

$$\frac{\partial u}{\partial t} = \frac{a^2}{r} \frac{\partial}{\partial r} \left(r \frac{\partial u}{\partial r} \right), \qquad 0 \le r < b, 0 < t$$

subject to the boundary conditions $\lim_{r\to 0} |u(r,t)| < \infty$ and $u(b,t) = \theta$, 0 < t, and the initial condition u(r,0) = 1, $0 \le r < b$.

31. The equation 14

$$\frac{\partial u}{\partial t} = \frac{G}{\rho} + \nu \left(\frac{\partial^2 u}{\partial r^2} + \frac{1}{r} \frac{\partial u}{\partial r} \right), \qquad 0 \leq r < b, 0 < t$$

governs the velocity u(r,t) of an incompressible fluid of density ρ and kinematic viscosity ν flowing in a long circular pipe of radius b with an imposed, constant pressure gradient -G. If the fluid is initially at rest $u(r,0)=0,\ 0\leq r< b$, and there is no slip at the wall $u(b,t)=0,\ 0< t$, find the velocity at any subsequent time and position.

32. Solve the heat equation in cylindrical coordinates

$$\frac{\partial u}{\partial t} = \frac{a^2}{r} \frac{\partial}{\partial r} \left(r \frac{\partial u}{\partial r} \right), \qquad 0 \le r < b, 0 < t$$

subject to the boundary conditions $\lim_{r\to 0} |u(r,t)| < \infty$ and $u_r(b,t) = -hu(b,t)$, 0 < t, and the initial condition $u(r,0) = b^2 - r^2$, $0 \le r < b$.

¹⁴ From Szymanski, P., 1932: Quelques solutions exactes des équations de l'hydrodynamique du fluide visqueux dans le cas d'un tube cylindrique. *J. math. pures appl.*, Ser. 9, 11, 67–107. ©Gauthier-Villars

33. In their study of heat conduction within a thermocouple through which a steady current flows, Reich and Madigan¹⁵ solved the following nonhomogeneous heat conduction problem:

$$\frac{\partial u}{\partial t} - a^2 \frac{\partial^2 u}{\partial x^2} = J - P \, \delta(x - b), \qquad 0 < x < L, 0 < t, 0 < b < L,$$

where J represents the Joule heating generated by the steady current and the P term represents the heat loss from Peltier cooling. Find u(x,t) if both ends are kept at zero [u(0,t)=u(L,t)=0] and initially the temperature is zero [u(x,0)=0]. The interesting aspect of this problem is the presence of the delta function.

Step 1: Assuming that u(x,t) equals the sum of a steady-state solution w(x) and a transient solution v(x,t), show that the steady-state solution is governed by

$$a^2 \frac{d^2 w}{dx^2} = P \, \delta(x - b) - J, \qquad w(0) = w(L) = 0.$$

Step 2: Show that the steady-state solution is

$$w(x) = \begin{cases} Jx(L-x)/2a^2 + Ax, & 0 < x < b \\ Jx(L-x)/2a^2 + B(L-x), & b < x < L. \end{cases}$$

Step 3: The temperature must be continuous at x = b; otherwise, we would have infinite heat conduction there. Use this condition to show that Ab = B(L - b).

Step 4: To find a second relationship between A and B, integrate the steady-state differential equation across the interface at x=b and show that

$$\lim_{\epsilon \to 0} a^2 \left. \frac{dw}{dx} \right|_{b=\epsilon}^{b+\epsilon} = P.$$

Step 5: Using the result from Step 4, show that $A + B = -P/a^2$ and

$$w(x) = \begin{cases} Jx(L-x)/2a^2 - Px(L-b)/a^2L, & 0 < x < b \\ Jx(L-x)/2a^2 - Pb(L-x)/a^2L, & b < x < L. \end{cases}$$

¹⁵ Reich, A. D. and Madigan, J. R., 1961: Transient response of a thermocouple circuit under steady currents. *J. Appl. Phys.*, **32**, 294–301.

¹⁶ In 1834 Jean Charles Athanase Peltier (1785–1845) discovered that there is a heating or cooling effect, quite apart from ordinary resistance heating, whenever an electric current flows through the junction between two different metals.

Step 6: Reexpress w(x) as a half-range Fourier sine expansion and show that

$$w(x) = \frac{4JL^2}{a^2\pi^3} \sum_{m=1}^{\infty} \frac{\sin[(2m-1)\pi x/L]}{(2m-1)^3} - \frac{2LP}{a^2\pi^2} \sum_{n=1}^{\infty} \frac{\sin(n\pi b/L)\sin(n\pi x/L)}{n^2}.$$

Step 7: Use separation of variables to find the transient solution by solving

$$\frac{\partial v}{\partial t} = a^2 \frac{\partial^2 v}{\partial x^2}, \qquad 0 < x < L, 0 < t$$

subject to the boundary conditions v(0,t) = v(L,t) = 0, 0 < t, and the initial condition v(x,0) = -w(x), 0 < x < L.

Step 8: Add the steady-state and transient solutions together and show that

$$u(x,t) = \frac{4JL^2}{a^2\pi^3} \sum_{m=1}^{\infty} \frac{\sin[(2m-1)\pi x/L]}{(2m-1)^3} \left[1 - e^{-a^2(2m-1)^2\pi^2t/L^2} \right]$$
$$- \frac{2LP}{a^2\pi^2} \sum_{n=1}^{\infty} \frac{\sin(n\pi b/L)\sin(n\pi x/L)}{n^2} \left[1 - e^{-a^2n^2\pi^2t/L^2} \right].$$

8.4 THE LAPLACE TRANSFORM METHOD

In the previous chapter we showed that we may solve the wave equation by the method of Laplace transforms. This is also true for the heat equation. Once again, we take the Laplace transform with respect to time. From the definition of Laplace transforms,

$$\mathcal{L}[u(x,t)] = U(x,s), \tag{8.4.1}$$

$$\mathcal{L}[u_t(x,t)] = sU(x,s) - u(x,0)$$
 (8.4.2)

and

$$\mathcal{L}[u_{xx}(x,t)] = \frac{d^2 U(x,s)}{dx^2}.$$
 (8.4.3)

We next solve the resulting ordinary differential equation, known as the auxiliary equation, along with the corresponding Laplace transformed boundary conditions. The initial condition gives us the value of u(x,0). The final step is the inversion of the Laplace transform U(x,s). We typically use the inversion integral.

• Example 8.4.1

To illustrate these concepts, we solve a heat conduction problem¹⁷ in a plane slab of thickness 2L. Initially the slab has a constant temperature of unity. For 0 < t we allow both faces of the slab to radiatively cool in a medium which has a temperature of zero.

If u(x,t) denotes the temperature, a^2 is the thermal diffusivity, h is the relative emissivity, t is the time, and x is the distance perpendicular to the face of the slab and measured from the middle of the slab, then the governing equation is

$$\frac{\partial u}{\partial t} = a^2 \frac{\partial^2 u}{\partial x^2}, \qquad -L < x < L, 0 < t \tag{8.4.4}$$

with the initial condition

$$u(x,0) = 1, -L < x < L (8.4.5)$$

and boundary conditions

$$\frac{\partial u(L,t)}{\partial x} + hu(L,t) = 0 \quad \text{and} \quad \frac{\partial u(-L,t)}{\partial x} + hu(-L,t) = 0, \quad 0 < t.$$
(8.4.6)

Taking the Laplace transform of (8.4.4) and substituting the initial condition,

$$a^{2}\frac{d^{2}U(x,s)}{dx^{2}} - sU(x,s) = -1.$$
 (8.4.7)

If we write $s = a^2q^2$, (8.4.7) becomes

$$\frac{d^2U(x,s)}{dx^2} - q^2U(x,s) = -\frac{1}{a^2}. (8.4.8)$$

From the boundary conditions U(x,s) is an even function in x and we may conveniently write the solution as

$$U(x,s) = \frac{1}{s} + A \cosh(qx).$$
 (8.4.9)

From (8.4.6),

$$qA\sinh(qL) + \frac{h}{s} + hA\cosh(qL) = 0$$
 (8.4.10)

and

$$U(x,s) = \frac{1}{s} - \frac{h \cosh(qx)}{s[q \sinh(qL) + h \cosh(qL)]}.$$
 (8.4.11)

¹⁷ Goldstein, S., 1932: The application of Heaviside's operational method to the solution of a problem in heat conduction. *Zeit. Angew. Math. Mech.*, **12**, 234–243.

The inverse of U(x,s) consists of two terms. The inverse of the first term is simply unity. We will invert the second term by contour integration.

We begin by examining the nature and location of the singularities in the second term. Using the product formulas for the hyperbolic cosine and sine functions, the second term equals

$$\frac{h\left(1+\frac{4q^{2}x^{2}}{\pi^{2}}\right)\left(1+\frac{4q^{2}x^{2}}{9\pi^{2}}\right)\cdots}{s\left[q^{2}L\left(1+\frac{q^{2}L^{2}}{\pi^{2}}\right)\left(1+\frac{q^{2}L^{2}}{4\pi^{2}}\right)\cdots+h\left(1+\frac{4q^{2}L^{2}}{\pi^{2}}\right)\left(1+\frac{4q^{2}L^{2}}{9\pi^{2}}\right)\cdots\right]}.$$
(8.4.12)

Because $q^2 = s/a^2$, (8.4.12) shows that we do not have any \sqrt{s} in the transform and we need not concern ourselves with branch points and cuts. Furthermore, we have only simple poles: one located at s = 0 and the others where

$$q \sinh(qL) + h \cosh(qL) = 0. \tag{8.4.13}$$

If we set $q = i\lambda$, (8.4.13) becomes

$$h\cos(\lambda L) - \lambda\sin(\lambda L) = 0 \tag{8.4.14}$$

or

$$\lambda L \tan(\lambda L) = hL. \tag{8.4.15}$$

From Bromwich's integral,

$$\mathcal{L}^{-1} \left\{ \frac{h \cosh(qx)}{s[q \sinh(qL) + h \cosh(qL)]} \right\}$$

$$= \frac{1}{2\pi i} \oint_C \frac{h \cosh(qx)e^{tz}}{z[q \sinh(qL) + h \cosh(qL)]} dz, \qquad (8.4.16)$$

where $q=z^{1/2}/a$ and the closed contour C consists of Bromwich's contour plus a semicircle of infinite radius in the left half of the z-plane. The residue at z=0 is 1 while at $z_n=-a^2\lambda_n^2$,

$$\operatorname{Res}\left\{\frac{h \cosh(qx)e^{tz}}{z[q \sinh(qL) + h \cosh(qL)]}; z_n\right\}$$

$$= \lim_{z \to z_n} \frac{h(z + a^2 \lambda_n^2) \cosh(qx)e^{tz}}{z[q \sinh(qL) + h \cosh(qL)]}$$
(8.4.17)

$$= \lim_{z \to z_n} \frac{h \cosh(qx)e^{tz}}{z[(1+hL)\sinh(qL) + h \cosh(qL)]/(2a^2q)}$$
 (8.4.18)

$$=\frac{2ha^2\lambda_n i\cosh(i\lambda_n x)\exp(-\lambda_n^2 a^2 t)}{(-a^2\lambda_n^2)[(1+hL)i\sin(\lambda_n L)+i\lambda_n L\cos(\lambda_n L)]}$$
(8.4.19)

$$= -\frac{2h\cos(\lambda_n x)\exp(-a^2\lambda_n^2 t)}{\lambda_n[(1+hL)\sin(\lambda_n L) + \lambda_n L\cos(\lambda_n L)]}.$$
 (8.4.20)

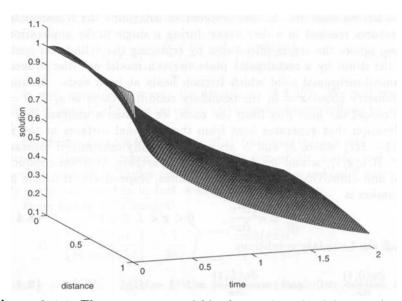


Figure 8.4.1: The temperature within the portion of a slab 0 < x/L < 1 at various times a^2t/L^2 if the faces of the slab radiate to free space at temperature zero and the slab initially has the temperature 1. The parameter hL = 1.

Therefore, the inversion of U(x, s) is

$$u(x,t) = 1 - \left\{ 1 - 2h \sum_{n=1}^{\infty} \frac{\cos(\lambda_n x) \exp(-a^2 \lambda_n^2 t)}{\lambda_n [(1+hL)\sin(\lambda_n L) + \lambda_n L \cos(\lambda_n L)]} \right\}$$
(8.4.21)

or

$$u(x,t) = 2h \sum_{n=1}^{\infty} \frac{\cos(\lambda_n x) \exp(-a^2 \lambda_n^2 t)}{\lambda_n [(1+hL)\sin(\lambda_n L) + \lambda_n L \cos(\lambda_n L)]}.$$
 (8.4.22)

We can further simplify (8.4.22) by using $h/\lambda_n = \tan(\lambda_n L)$ and $hL = \lambda_n L \tan(\lambda_n L)$. Substituting these relationships into (8.4.22) and simplifying,

$$u(x,t) = 2\sum_{n=1}^{\infty} \frac{\sin(\lambda_n L)\cos(\lambda_n x)\exp(-a^2 \lambda_n^2 t)}{\lambda_n L + \sin(\lambda_n L)\cos(\lambda_n L)}.$$
 (8.4.23)

• Example 8.4.2: Heat dissipation in disc brakes

Disc brakes consist of two blocks of frictional material known as pads which press against each side of a rotating annulus, usually made of a ferrous material. In this problem we determine the transient temperatures reached in a disc brake during a single brake application.¹⁸ If we ignore the errors introduced by replacing the cylindrical portion of the drum by a rectangular plate, we can model our disc brakes as a one-dimensional solid which friction heats at both ends. Assuming symmetry about x = 0, the boundary condition there is $u_x(0,t) = 0$. To model the heat flux from the pads, we assume a uniform disc deceleration that generates heat from the frictional surfaces at the rate N(1-Mt), where M and N are experimentally determined constants.

If u(x,t), κ and a^2 denote the temperature, thermal conductivity, and diffusivity of the rotating annulus, respectively, then the heat equation is

$$\frac{\partial u}{\partial t} = a^2 \frac{\partial^2 u}{\partial x^2}, \qquad 0 < x < L, 0 < t$$
 (8.4.24)

with the boundary conditions

$$\frac{\partial u(0,t)}{\partial x} = 0 \quad \text{and} \quad \kappa \frac{\partial u(L,t)}{\partial x} = N(1-Mt), \qquad 0 < t. \quad (8.4.25)$$

The boundary condition at x = L gives the frictional heating of the disc pads.

Introducing the Laplace transform of u(x,t), defined as

$$U(x,s) = \int_0^\infty u(x,t)e^{-st}dt,$$
 (8.4.26)

the equation to be solved becomes

$$\frac{d^2U}{dx^2} - \frac{s}{a^2}U = 0, (8.4.27)$$

subject to the boundary conditions that

$$\frac{dU(0,s)}{dx} = 0 \quad \text{and} \quad \frac{dU(L,s)}{dx} = \frac{N}{\kappa} \left(\frac{1}{s} - \frac{M}{s^2} \right).$$
 8.4.28)

The solution of (8.4.27) is

$$U(x,s) = A\cosh(qx) + B\sinh(qx), \qquad (8.4.29)$$

¹⁸ From Newcomb, T. P., 1958: The flow of heat in a parallel-faced infinite solid. *Br. J. Appl. Phys.*, 9, 370–372. See also Newcomb, T. P., 1958/59: Transient temperatures in brake drums and linings. *Proc. Inst. Mech. Eng., Auto. Div.*, 227–237; Newcomb, T. P., 1959: Transient temperatures attained in disk brakes. *Br. J. Appl. Phys.*, 10, 339–340.

where $q = s^{1/2}/a$. Using the boundary conditions, the solution becomes

$$U(x,s) = \frac{N}{\kappa} \left(\frac{1}{s} - \frac{M}{s^2} \right) \frac{\cosh(qx)}{q \sinh(qL)}.$$
 (8.4.30)

It now remains to invert the transform (8.4.30). We will invert $\cosh(qx)/[sq\sinh(qL)]$; the inversion of the second term follows by analog.

Our first concern is the presence of $s^{1/2}$ because this is a multivalued function. However, when we replace the hyperbolic cosine and sine functions with their Taylor expansions, $\cosh(qx)/[sq\sinh(qL)]$ contains only powers of s and is, in fact, a single-valued function.

From Bromwich's integral,

$$\mathcal{L}^{-1}\left[\frac{\cosh(qx)}{sq\sinh(qL)}\right] = \frac{1}{2\pi i} \int_{c-\infty i}^{c+\infty i} \frac{\cosh(qx)e^{tz}}{zq\sinh(qL)} dz, \tag{8.4.31}$$

where $q=z^{1/2}/a$. Just as in the previous example, we replace the hyperbolic cosine and sine with their product expansion and find that z=0 is a second-order pole. The remaining poles are located where $z_n^{1/2}L/a=n\pi i$ or $z_n=-n^2\pi^2a^2/L^2$, where $n=1,2,3,\ldots$ We have chosen the positive sign because $z^{1/2}$ must be single-valued; if we had chosen the negative sign the answer would have been the same. Our expansion also shows that the poles are simple.

Having classified the poles, we now close Bromwich's contour, which lies slightly to the right of the imaginary axis, with an infinite semicircle in the left half-plane, and use the residue theorem. The values of the residues are

$$\operatorname{Res}\left[\frac{\cosh(qx)e^{tz}}{zq\sinh(qL)};0\right] = \frac{1}{1!} \lim_{z \to 0} \frac{d}{dz} \left\{ \frac{(z-0)^2 \cosh(qx)e^{tz}}{zq\sinh(qL)} \right\}$$

$$= \lim_{z \to 0} \frac{d}{dz} \left\{ \frac{z \cosh(qx)e^{tz}}{q\sinh(qL)} \right\}$$

$$= \frac{a^2}{L} \lim_{z \to 0} \frac{d}{dz} \left\{ \frac{z \left[1 + \frac{zx^2}{2!a^2} + \cdots\right] \left[1 + tz + \frac{t^2z^2}{2!} + \cdots\right]}{z + \frac{L^2z^2}{3!a^2} + \cdots} \right\}$$

$$= \frac{a^2}{L} \lim_{z \to 0} \frac{d}{dz} \left\{ 1 + tz + \frac{zx^2}{2a^2} - \frac{zL^2}{3!a^2} + \cdots \right\}$$

$$= \frac{a^2}{L} \lim_{z \to 0} \frac{d}{dz} \left\{ 1 + tz + \frac{zx^2}{2a^2} - \frac{zL^2}{3!a^2} + \cdots \right\}$$

$$= \frac{a^2}{L} \lim_{z \to 0} \frac{d}{dz} \left\{ 1 + tz + \frac{zx^2}{2a^2} - \frac{zL^2}{3!a^2} + \cdots \right\}$$

$$= \frac{a^2}{L} \lim_{z \to 0} \frac{d}{dz} \left\{ 1 + tz + \frac{zx^2}{2a^2} - \frac{zL^2}{3!a^2} + \cdots \right\}$$

$$= \frac{a^2}{L} \lim_{z \to 0} \frac{d}{dz} \left\{ 1 + tz + \frac{zx^2}{2a^2} - \frac{zL^2}{3!a^2} + \cdots \right\}$$

$$= \frac{a^2}{L} \lim_{z \to 0} \frac{d}{dz} \left\{ 1 + tz + \frac{zx^2}{2a^2} - \frac{zL^2}{3!a^2} + \cdots \right\}$$

$$= \frac{a^2}{L} \lim_{z \to 0} \frac{d}{dz} \left\{ 1 + tz + \frac{zx^2}{2a^2} - \frac{zL^2}{3!a^2} + \cdots \right\}$$

$$= \frac{a^2}{L} \lim_{z \to 0} \frac{d}{dz} \left\{ 1 + tz + \frac{zx^2}{2a^2} - \frac{zL^2}{3!a^2} + \cdots \right\}$$

$$= \frac{a^2}{L} \lim_{z \to 0} \frac{d}{dz} \left\{ 1 + tz + \frac{zx^2}{2a^2} - \frac{zL^2}{3!a^2} + \cdots \right\}$$

$$= \frac{a^2}{L} \lim_{z \to 0} \frac{d}{dz} \left\{ 1 + tz + \frac{zx^2}{2a^2} - \frac{zL^2}{3!a^2} + \cdots \right\}$$

$$=\frac{a^2}{L}\left\{t+\frac{x^2}{2a^2}-\frac{L^2}{6a^2}\right\} \tag{8.4.36}$$

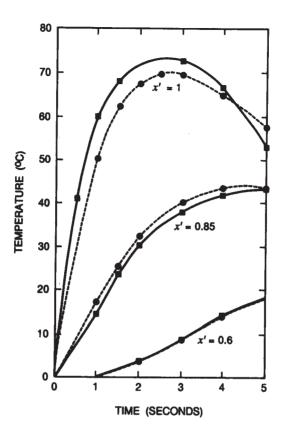


Figure 8.4.2: Typical curves of transient temperature at different locations in a brake lining. Circles denote computed values while squares are experimental measurements. (From Newcomb, T. P., 1958: The flow of heat in a parallel-faced infinite solid. *Br. J. Appl. Phys.*, 9, 372 with permission.)

and

$$\operatorname{Res} \left[\frac{\cosh(qx)e^{tz}}{zq\sinh(qL)}; z_n \right] = \left[\lim_{z \to z_n} \frac{\cosh(qx)}{zq} e^{tz} \right] \left[\lim_{z \to z_n} \frac{z - z_n}{\sinh(qL)} \right]$$
(8.4.37)
$$= \lim_{z \to z_n} \frac{\cosh(qx)e^{tz}}{zq\cosh(qL)L/(2a^2q)}$$
(8.4.38)
$$= \frac{\cosh(n\pi xi/L)\exp(-n^2\pi^2a^2t/L^2)}{(-n^2\pi^2a^2/L^2)\cosh(n\pi i)L/(2a^2)}$$
(8.4.39)
$$= -\frac{2L(-1)^n}{n^2\pi^2} \cos(n\pi x/L)e^{-n^2\pi^2a^2t/L^2}.$$
(8.4.40)

When we sum all of the residues from both inversions, the solution is

$$u(x,t) = \frac{a^2 N}{\kappa L} \left\{ t + \frac{x^2}{2a^2} - \frac{L^2}{6a^2} \right\}$$

$$- \frac{2LN}{\kappa \pi^2} \sum_{n=1}^{\infty} \frac{(-1)^n}{n^2} \cos(n\pi x/L) e^{-n^2 \pi^2 a^2 t/L^2}$$

$$- \frac{a^2 NM}{\kappa L} \left\{ \frac{t^2}{2} + \frac{tx^2}{2a^2} - \frac{tL^2}{6a^2} + \frac{x^4}{24a^4} - \frac{x^2 L^2}{12a^4} + \frac{7L^4}{360a^4} \right\}$$

$$- \frac{2L^3 NM}{a^2 \kappa \pi^4} \sum_{n=1}^{\infty} \frac{(-1)^n}{n^4} \cos(n\pi x/L) e^{-n^2 \pi^2 a^2 t/L^2}.$$
 (8.4.41)

Figure 8.4.2 shows the temperature in the brake lining at various places within the lining [x'=x/L] if $a^2=3.3\times 10^{-3}~{\rm cm}^2/{\rm sec}$, $\kappa=1.8\times 10^{-3}~{\rm cal/(cm~sec}^{\circ}{\rm C})$, $L=0.48~{\rm cm}$ and $N=1.96~{\rm cal/(cm}^2~{\rm sec})$. Initially the frictional heating results in an increase in the disc brake's temperature. As time increases, the heating rate decreases and radiative cooling becomes sufficiently large that the temperature begins to fall.

• Example 8.4.3

In the previous example we showed that Laplace transforms are particularly useful when the boundary conditions are time dependent. Consider now the case when one of the boundaries is moving.

We wish to solve the heat equation

$$\frac{\partial u}{\partial t} = a^2 \frac{\partial^2 u}{\partial x^2}, \qquad \beta t < x < \infty, 0 < t \qquad (8.4.42)$$

subject to the boundary conditions

$$|u(x,t)|_{x=\beta t} = f(t)$$
 and $\lim_{x\to\infty} |u(x,t)| < \infty$, $0 < t$ (8.4.43)

and the initial condition

$$u(x,0) = 0,$$
 $0 < x < \infty.$ (8.4.44)

This type of problems arises in combustion problems where the boundary moves due to the burning of the fuel.

We begin by introducing the coordinate $\eta = x - \beta t$. Then the problem can be reformulated as

$$\frac{\partial u}{\partial t} - \beta \frac{\partial u}{\partial n} = a^2 \frac{\partial^2 u}{\partial n^2}, \qquad 0 < \eta < \infty, 0 < t$$
 (8.4.45)

subject to the boundary conditions

$$u(0,t) = f(t)$$
 and $\lim_{\eta \to \infty} |u(\eta,t)| < \infty$, $0 < t$ (8.4.46)

and the initial condition

$$u(\eta, 0) = 0, \qquad 0 < \eta < \infty.$$
 (8.4.47)

Taking the Laplace transform of (8.4.45), we have that

$$\frac{d^2U(\eta, s)}{d\eta^2} + \frac{\beta}{a^2} \frac{dU(\eta, s)}{d\eta} - \frac{s}{a^2} U(\eta, s) = 0$$
 (8.4.48)

with

$$U(0,s) = F(s)$$
 and $\lim_{n \to \infty} |U(n,s)| < \infty.$ (8.4.49)

The solution to (8.4.48)–(8.4.49) is

$$U(\eta, s) = F(s) \exp\left(-\frac{\beta\eta}{2a^2} - \frac{\eta}{a}\sqrt{s + \frac{\beta^2}{4a^2}}\right).$$
 (8.4.50)

Because

$$\mathcal{L}\left[\Phi(\eta, t)\right] = \exp\left(-\frac{\eta}{a}\sqrt{s + \frac{\beta^2}{4a^2}}\right),\tag{8.4.51}$$

where

$$\Phi(\eta, t) = \frac{1}{2} \left[e^{-\beta \eta / 2a^2} \operatorname{erfc} \left(\frac{\eta}{2a\sqrt{t}} - \frac{\beta \sqrt{t}}{2a} \right) + e^{\beta \eta / 2a^2} \operatorname{erfc} \left(\frac{\eta}{2a\sqrt{t}} + \frac{\beta \sqrt{t}}{2a} \right) \right]$$
(8.4.52)

and

$$\operatorname{erfc}(x) = 1 - \frac{2}{\sqrt{\pi}} \int_0^x e^{-\eta^2} d\eta, \qquad (8.4.53)$$

we have by the convolution theorem that

$$u(\eta, t) = e^{-\beta \eta / 2a^2} \int_0^t f(t - \tau) \Phi(\eta, \tau) d\tau$$
 (8.4.54)

or

$$u(x,t) = e^{-\beta(x-\beta t)/2a^2} \int_0^t f(t-\tau)\Phi(x-\beta \tau,\tau) d\tau.$$
 (8.4.55)

Problems

1. Solve

$$\frac{\partial u}{\partial t} = \frac{\partial^2 u}{\partial x^2} - a^2(u - T_0), \qquad 0 < x < 1, 0 < t$$

subject to the boundary conditions

$$\frac{\partial u(0,t)}{\partial x} = \frac{\partial u(1,t)}{\partial x} = 0, \qquad 0 < t$$

and the initial condition

$$u(x,0) = 0,$$
 $0 < x < 1.$

2. Solve

$$\frac{\partial u}{\partial t} = \frac{\partial^2 u}{\partial x^2}, \qquad 0 < x < 1, 0 < t$$

subject to the boundary conditions

$$\frac{\partial u(0,t)}{\partial x} = 0, \quad u(1,t) = t, \quad 0 < t$$

and the initial condition

$$u(x,0) = 0,$$
 $0 < x < 1.$

3. Solve

$$\frac{\partial u}{\partial t} = \frac{\partial^2 u}{\partial x^2}, \qquad 0 < x < 1, 0 < t$$

subject to the boundary conditions

$$u(0,t) = 0, \quad u(1,t) = 1, \quad 0 < t$$

and the initial condition

$$u(x,0) = 0,$$
 $0 < x < 1.$

4. Solve

$$\frac{\partial u}{\partial t} = \frac{\partial^2 u}{\partial x^2}, \qquad -\frac{1}{2} < x < \frac{1}{2}, 0 < t$$

subject to the boundary conditions

$$u_x(-\frac{1}{2},t) = 0, \quad u_x(\frac{1}{2},t) = \delta(t), \quad 0 < t$$

and the initial condition

$$u(x,0) = 0, \qquad -\frac{1}{2} < x < \frac{1}{2}.$$

5. Solve

$$\frac{\partial u}{\partial t} - \frac{\partial^2 u}{\partial x^2} = 1, \qquad 0 < x < 1, 0 < t$$

subject to the boundary conditions

$$u(0,t) = u(1,t) = 0,$$
 $0 < t$

and the initial condition

$$u(x,0) = 0,$$
 $0 < x < 1.$

6. Solve19

$$\frac{\partial u}{\partial t} = a^2 \frac{\partial^2 u}{\partial x^2}, \qquad 0 < x < \infty, 0 < t$$

subject to the boundary conditions

$$u(0,t) = 1$$
, $\lim_{x \to \infty} |u(x,t)| < \infty$, $0 < t$

and the initial condition

$$u(x,0) = 0, \qquad 0 < x < \infty.$$

[Hint: Use tables to invert the Laplace transform.]

7. Solve

$$\frac{\partial u}{\partial t} = \frac{\partial^2 u}{\partial x^2}, \qquad 0 < x < \infty, 0 < t$$

subject to the boundary conditions

$$\frac{\partial u(0,t)}{\partial x} = 1, \quad \lim_{x \to \infty} |u(x,t)| < \infty, \quad 0 < t$$

and the initial condition

$$u(x,0) = 0, \qquad 0 < x < \infty.$$

¹⁹ If u(x,t) denotes the Eulerian velocity of a viscous fluid in the half space x > 0 and parallel to the wall located at x = 0, then this problem was first solved by Stokes, G. G., 1850: On the effect of the internal friction of fluids on the motions of pendulums. *Proc. Cambridge Philos. Soc.*, 9, Part II, [8]-[106].

[Hint: Use tables to invert the Laplace transform.]

8. Solve

$$\frac{\partial u}{\partial t} = \frac{\partial^2 u}{\partial x^2}, \qquad 0 < x < \infty, 0 < t$$

subject to the boundary conditions

$$u(0,t) = 1$$
, $\lim_{x \to \infty} |u(x,t)| < \infty$, $0 < t$

and the initial condition

$$u(x,0) = e^{-x}, \qquad 0 < x < \infty.$$

[Hint: Use tables to invert the Laplace transform.]

9. Solve

$$\frac{\partial u}{\partial t} = a^2 \left[\frac{\partial^2 u}{\partial x^2} + (1+\delta) \frac{\partial u}{\partial x} + \delta u \right], \qquad 0 < x < \infty, 0 < t,$$

where δ is a constant, subject to the boundary conditions

$$u(0,t) = u_0, \quad \lim_{x \to \infty} |u(x,t)| < \infty, \quad 0 < t$$

and the initial condition

$$u(x,0) = 0, \qquad 0 < x < \infty.$$

Note that

$$\mathcal{L}^{-1} \left[\frac{1}{s} \exp \left(-2\alpha \sqrt{s + \beta^2} \right) \right] = \frac{1}{2} e^{2\alpha \beta} \operatorname{erfc} \left(\frac{\alpha}{\sqrt{t}} + \beta \sqrt{t} \right) + \frac{1}{2} e^{-2\alpha \beta} \operatorname{erfc} \left(\frac{\alpha}{\sqrt{t}} - \beta \sqrt{t} \right),$$

where erfc is the complementary error function.

10. Solve

$$\frac{\partial u}{\partial t} = a^2 \frac{\partial^2 u}{\partial x^2} + Ae^{-kx}, \qquad 0 < x < \infty, 0 < t$$

subject to the boundary conditions

$$\frac{\partial u(0,t)}{\partial x} = 0$$
, $\lim_{x \to \infty} u(x,t) = u_0$, $0 < t$

and the initial condition

$$u(x,0) = u_0, \qquad 0 < x < \infty.$$

11. Solve

$$\frac{\partial u}{\partial t} = \frac{\partial^2 u}{\partial x^2} - P, \qquad 0 < x < L, 0 < t$$

subject to the boundary conditions

$$u(0,t) = t, \quad u(L,t) = 0, \quad 0 < t$$

and the initial condition

$$u(x,0) = 0, \qquad 0 < x < L.$$

12. An electric fuse protects electrical devices by using resistance heating to melt an enclosed wire when excessive current passes through it. A knowledge of the distribution of temperature along the wire is important in the design of the fuse. If the temperature rises to the melting point only over a small interval of the element, the melt will produce a small gap, resulting in an unnecessary prolongation of the fault and a considerable release of energy. Therefore, the desirable temperature distribution should melt most of the wire. For this reason, Guile and Carne²⁰ solved the heat conduction equation

$$\frac{\partial u}{\partial t} = a^2 \frac{\partial^2 u}{\partial x^2} + q(1 + \alpha u), \qquad -L < x < L, 0 < t$$

to understand the temperature structure within the fuse just before meltdown. The second term on the right side of the heat conduction equation gives the resistance heating which is assumed to vary linearly with temperature. If the terminals at $x=\pm L$ remain at a constant temperature, which we can take to be zero, the boundary conditions are

$$u(-L,t) = u(L,t) = 0,$$
 0 < t.

The initial condition is

$$u(x,0) = 0, \qquad -L < x < L.$$

²⁰ From Guile, A. E. and Carne, E. B., 1954: An analysis of an analogue solution applied to the heat conduction problem in a cartridge fuse. *AIEE Trans.*, *Part I*, 72, 861-868. ©AIEE (now IEEE).

Find the temperature field as a function of the parameters a, q, and α .

13. Solve²¹

$$\frac{\partial u}{\partial t} = \frac{\partial^2 u}{\partial r^2} + \frac{2}{r} \frac{\partial u}{\partial r}, \quad 0 \leq r < 1, 0 < t$$

subject to the boundary conditions

$$\lim_{r \to 0} |u(r,t)| < \infty, \quad \frac{\partial u(1,t)}{\partial r} = 1, \quad 0 < t$$

and the initial condition

$$u(r,0) = 0, \qquad 0 \le r < 1.$$

[Hint: Use the new dependent variable v(r,t) = ru(r,t).]

14. Consider²² a viscous fluid located between two fixed walls $x = \pm L$. At x = 0 we introduce a thin, infinitely long rigid barrier of mass m per unit area and let it fall under the force of gravity which points in the direction of positive x. We wish to find the velocity of the fluid u(x,t). The fluid is governed by the partial differential equation

$$\frac{\partial u}{\partial t} = \nu \frac{\partial^2 u}{\partial x^2}, \quad 0 < x < L, 0 < t$$

subject to the boundary conditions

$$u(L,t) = 0$$
 and $\frac{\partial u(0,t)}{\partial t} - \frac{2\mu}{m} \frac{\partial u(0,t)}{\partial x} = g$, $0 < t$

and the initial condition

$$u(x,0) = 0, \qquad 0 < x < L.$$

15. Consider²³ a viscous fluid located between two fixed walls $x = \pm L$. At x = 0 we introduce a thin, infinitely long rigid barrier of mass m per

²¹ From Reismann, H., 1962: Temperature distribution in a spinning sphere during atmospheric entry. *J. Aerosp. Sci.*, **29**, 151-159 with permission.

²² Reproduced with acknowledgement to Taylor and Francis, Publishers, from Havelock, T. H., 1921: The solution of an integral equation occurring in certain problems of viscous fluid motion. *Philos. Mag.*, Ser. 6, 42, 620-628.

²³ Reproduced with acknowledgement to Taylor and Francis, Publishers, from Havelock, T. H., 1921: On the decay of oscillation of a solid body in a viscous fluid. *Philos. Mag., Ser.* 6, **42**, 628-634.

unit area. The barrier is acted upon an elastic force in such a manner that it would vibrate with a frequency ω if the liquid were absent. We wish to find the barrier's deviation from equilibrium, y(t). The fluid is governed by the partial differential equation

$$\frac{\partial u}{\partial t} = \nu \frac{\partial^2 u}{\partial x^2}, \quad 0 < x < L, 0 < t.$$

The boundary conditions are

$$u(L,t) = m\frac{d^2y}{dt^2} - 2\mu\frac{\partial u(0,t)}{\partial x} + m\omega^2 y = 0 \text{ and } \frac{dy}{dt} = u(0,t), \quad 0 < t$$

and the initial conditions are

$$u(x,0) = 0$$
, $0 < x < L$ and $y(0) = A$, $y'(0) = 0$.

16. Solve

$$\frac{\partial u}{\partial t} = \frac{\partial^2 u}{\partial x^2}, \qquad 0 \le x < 1, 0 < t$$

subject to the boundary conditions

$$u(0,t) = 0,$$
 $3a\left[\frac{\partial u(1,t)}{\partial x} - u(1,t)\right] + \frac{\partial u(1,t)}{\partial t} = \delta(t),$ $0 < t$

and the initial condition

$$u(x,0) = 0, \qquad 0 \le x < 1.$$

17. Solve²⁴ the partial differential equation

$$\frac{\partial u}{\partial t} + V \frac{\partial u}{\partial x} = \frac{\partial^2 u}{\partial x^2}, \quad 0 < x < 1, 0 < t,$$

where V is a constant, subject to the boundary conditions

$$u(0,t) = 1$$
 and $u_x(1,t) = 0$, $0 < t$

²⁴ Reprinted from Solar Energy, **56**, Yoo, H., and E.-T. Pak, Analytical solutions to a one-dimensional finite-domain model for stratified thermal storage tanks, 315–322, ©1996, with kind permission from Elsevier Science Ltd, The Boulevard, Langford Lane, Kidlington OX5 1GB, UK.

and the initial condition

$$u(x,0) = 0,$$
 $0 < x < 1.$

18. Solve

$$\frac{1}{r}\frac{\partial}{\partial r}\left(r\frac{\partial u}{\partial r}\right) - \frac{\partial u}{\partial t} = \delta(t), \qquad 0 \le r < a, 0 < t$$

subject to the boundary conditions

$$\lim_{r \to 0} |u(r,t)| < \infty, \qquad u(a,t) = 0, \qquad 0 < t$$

and the initial condition

$$u(r,0) = 0, \qquad 0 \le r < a.$$

Note that $J_n(iz) = i^n I_n(z)$ and $I_n(iz) = i^n J_n(z)$ for all complex z.

19. Solve

$$\frac{\partial u}{\partial t} = \frac{1}{r} \frac{\partial}{\partial r} \left(r \frac{\partial u}{\partial r} \right) + H(t), \qquad 0 \le r < a, 0 < t$$

subject to the boundary conditions

$$\lim_{t \to 0} |u(r,t)| < \infty, \qquad u(a,t) = 0, \qquad 0 < t$$

and the initial condition

$$u(r,0) = 0, \qquad 0 < r < a.$$

Note that $J_n(iz) = i^n I_n(z)$ and $I_n(iz) = i^n J_n(z)$ for all complex z.

20. Solve

$$\frac{\partial u}{\partial t} = \frac{1}{r} \frac{\partial}{\partial r} \left(r \frac{\partial u}{\partial r} \right), \qquad 0 \le r < a, 0 < t$$

subject to the boundary conditions

$$\lim_{r \to 0} |u(r,t)| < \infty, \qquad u(a,t) = e^{-t/\tau_0}, \qquad 0 < t$$

and the initial condition

$$u(r,0) = 1, \qquad 0 \le r < a.$$

Note that $J_n(iz) = i^n I_n(z)$ and $I_n(iz) = i^n J_n(z)$ for all complex z.

21. Solve the nonhomogeneous heat equation for the spherical shell²⁵

$$\frac{\partial u}{\partial t} = a^2 \left(\frac{\partial^2 u}{\partial r^2} + \frac{2}{r} \frac{\partial u}{\partial r} + \frac{A}{r^4} \right), \qquad \alpha < r < \beta, 0 < t$$

subject to the boundary conditions

$$\frac{\partial u(\alpha, t)}{\partial r} = u(\beta, t) = 0, \qquad 0 < t$$

and the initial condition

$$u(r,0) = 0, \qquad \alpha < r < \beta.$$

Step 1: By introducing v(r,t) = r u(r,t), show that the problem simplifies to

$$\frac{\partial v}{\partial t} = a^2 \left(\frac{\partial^2 v}{\partial r^2} + \frac{A}{r^3} \right), \qquad \alpha < r < \beta, 0 < t$$

subject to the boundary conditions

$$\frac{\partial v(\alpha,t)}{\partial r} - \frac{v(\alpha,t)}{\alpha} = v(\beta,t) = 0, \qquad 0 < t$$

and the initial condition

$$v(r,0) = 0, \qquad \alpha < r < \beta.$$

Step 2: Using Laplace transforms and variation of parameters, show that the Laplace transform of u(r,t) is

$$\begin{split} U(r,s) &= \frac{A}{srq} \bigg\{ \frac{\sinh[q(\beta-r)]}{\alpha q \, \cosh(q\ell) + \sinh(q\ell)} \int_0^\ell \frac{\alpha q \, \cosh(q\eta) + \sinh(q\eta)}{(\alpha+\eta)^3} \, d\eta \\ &- \int_0^{\beta-r} \frac{\sinh(q\eta)}{(r+\eta)^3} \, d\eta \bigg\}, \end{split}$$

where $q = \sqrt{s}/a$ and $\ell = \beta - \alpha$.

Step 3: Take the inverse of U(r,s) and show that

$$\begin{split} u(r,t) &= A \bigg\{ \left(\frac{1}{r} - \frac{1}{\beta} \right) \left[\frac{1}{\alpha} - \frac{1}{2} \left(\frac{1}{r} + \frac{1}{\beta} \right) \right] \\ &- \frac{2\alpha^2}{r\ell^2} \sum_{n=0}^{\infty} \frac{\sin[\gamma_n(\beta - r)] \exp(-a^2 \gamma_n^2 t)}{\sin^2(\gamma_n \ell)(\beta + \alpha^2 \ell \gamma_n^2)} \int_0^1 \frac{\sin(\gamma_n \ell \eta)}{(\delta - \eta)^3} \, d\eta \bigg\}, \end{split}$$

where γ_n is the *n*th root of $\alpha \gamma + \tan(\ell \gamma) = 0$ and $\delta = 1 + \alpha/\ell$.

²⁵ Abstracted with permission from Malkovich, R. Sh., 1977: Heating of a spherical shell by a radial current. Sov. Phys. Tech. Phys., 22, 636. ©1977 American Institute of Physics.

8.5 THE FOURIER TRANSFORM METHOD

We now consider the problem of one-dimensional heat flow in a rod of infinite length with insulated sides. Although there are no boundary conditions because the slab is of infinite dimension, we do require that the solution remains bounded as we go to either positive or negative infinity. The initial temperature within the rod is u(x,0) = f(x).

Employing the product solution technique of Section 8.3, u(x,t) = X(x)T(t) with

$$T' + a^2 \lambda T = 0 \tag{8.5.1}$$

and

$$X'' + \lambda X = 0. \tag{8.5.2}$$

Solutions to (8.5.1)–(8.5.2) which remain finite over the entire x-domain are

$$X(x) = E\cos(kx) + F\sin(kx)$$
 (8.5.3)

and

$$T(t) = C \exp(-k^2 a^2 t).$$
 (8.5.4)

Because we do not have any boundary conditions, we must include all possible values of k. Thus, when we sum all of the product solutions according to the principle of linear superposition, we obtain the integral

$$u(x,t) = \int_0^\infty [A(k)\cos(kx) + B(k)\sin(kx)] \exp(-k^2a^2t) \, dk. \quad (8.5.5)$$

We can satisfy the initial condition by choosing

$$A(k) = \frac{1}{\pi} \int_{-\infty}^{\infty} f(x) \cos(kx) dx \qquad (8.5.6)$$

and

$$B(k) = \frac{1}{\pi} \int_{-\infty}^{\infty} f(x) \sin(kx) \, dx,$$
 (8.5.7)

because the initial condition has the form of a Fourier integral

$$f(x) = \int_0^\infty [A(k)\cos(kx) + B(k)\sin(kx)] dk,$$
 (8.5.8)

when t = 0.

Several important results follow by rewriting (8.5.8) as

$$u(x,t) = \frac{1}{\pi} \int_0^\infty \left[\int_{-\infty}^\infty f(\xi) \cos(k\xi) \cos(kx) d\xi + \int_{-\infty}^\infty f(\xi) \sin(k\xi) \sin(kx) d\xi \right] \exp(-k^2 a^2 t) dk.$$
 (8.5.9)

Combining terms,

$$u(x,t) = \frac{1}{\pi} \int_0^\infty \left\{ \int_{-\infty}^\infty f(\xi) [\cos(k\xi)\cos(kx) + \sin(k\xi)\sin(kx)] d\xi \right\} e^{-k^2 a^2 t} dk$$

$$= \frac{1}{\pi} \int_0^\infty \left[\int_0^\infty f(\xi)\cos[k(\xi - x)] d\xi \right] e^{-k^2 a^2 t} dk.$$
 (8.5.11)

Reversing the order of integration,

$$u(x,t) = \frac{1}{\pi} \int_{-\infty}^{\infty} f(\xi) \left[\int_{0}^{\infty} \cos[k(\xi - x)] \exp(-k^{2}a^{2}t) \, dk \right] d\xi. \quad (8.5.12)$$

The inner integral is called the source function. We may compute its value through an integration on the complex plane; it equals

$$\int_0^\infty \cos[k(\xi - x)] \exp(-k^2 a^2 t) dk = \left(\frac{\pi}{4a^2 t}\right)^{1/2} \exp\left[-\frac{(\xi - x)^2}{4a^2 t}\right],$$
(8.5.13)

if 0 < t. This gives the final form for the temperature distribution:

$$u(x,t) = \frac{1}{\sqrt{4a^2\pi t}} \int_{-\infty}^{\infty} f(\xi) \exp\left[-\frac{(\xi - x)^2}{4a^2t}\right] d\xi.$$
 (8.5.14)

• Example 8.5.1

Let us find the temperature field if the initial distribution is

$$u(x,0) = \begin{cases} T_0, & x > 0 \\ -T_0, & x < 0. \end{cases}$$
 (8.5.15)

Then

$$u(x,t) = -\frac{T_0}{\sqrt{4a^2\pi t}} \int_{-\infty}^{0} \exp\left[-\frac{(\xi - x)^2}{4a^2t}\right] d\xi$$

$$+ \frac{T_0}{\sqrt{4a^2\pi t}} \int_{0}^{\infty} \exp\left[-\frac{(\xi - x)^2}{4a^2t}\right] d\xi \qquad (8.5.16)$$

$$= \frac{T_0}{\sqrt{\pi}} \left[\int_{-x/2a\sqrt{t}}^{\infty} e^{-\tau^2} d\tau - \int_{x/2a\sqrt{t}}^{\infty} e^{-\tau^2} d\tau\right] \qquad (8.5.17)$$

$$= \frac{T_0}{\sqrt{\pi}} \int_{-x/2a\sqrt{t}}^{x/2a\sqrt{t}} e^{-\tau^2} d\tau = \frac{2T_0}{\sqrt{\pi}} \int_{0}^{x/2a\sqrt{t}} e^{-\tau^2} d\tau \quad (8.5.18)$$

$$= T_0 \operatorname{erf}\left(\frac{x}{2a\sqrt{t}}\right), \qquad (8.5.19)$$

where erf is the error function.

• Example 8.5.2: Kelvin's estimate of the age of the earth

In the middle of the nineteenth century Lord Kelvin²⁶ estimated the age of the earth using the observed vertical temperature gradient at the earth's surface. He hypothesized that the earth was initially formed at a uniform high temperature T_0 and that its surface was subsequently maintained at the lower temperature of T_S . Assuming that most of the heat conduction occurred near the earth's surface, he reasoned that he could neglect the curvature of the earth, consider the earth's surface planar, and employ our one-dimensional heat conduction model in the vertical direction to compute the observed heat flux.

Following Kelvin, we model the earth's surface as a flat plane with an infinitely deep earth below (z > 0). Initially the earth has the temperature T_0 . Suddenly we drop the temperature at the surface to T_S . We wish to find the heat flux across the boundary at z = 0 from the earth into an infinitely deep atmosphere.

The first step is to redefine our temperature scale $v(z,t) = u(z,t) + T_S$, where v(z,t) is the observed temperature so that u(0,t) = 0 at the surface. Next, in order to use (8.5.14), we must define our initial state for z < 0. To maintain the temperature u(0,t) = 0, f(z) must be an odd function or

$$f(z) = \begin{cases} T_0 - T_S, & z > 0 \\ T_S - T_0, & z < 0. \end{cases}$$
 (8.5.20)

From (8.5.14)

$$u(z,t) = -\frac{T_0 - T_S}{\sqrt{4a^2\pi t}} \int_{-\infty}^0 \exp\left[-\frac{(\xi - z)^2}{4a^2t}\right] d\xi + \frac{T_0 - T_S}{\sqrt{4a^2\pi t}} \int_0^\infty \exp\left[-\frac{(\xi - z)^2}{4a^2t}\right] d\xi$$

$$= (T_0 - T_S) \operatorname{erf}\left(\frac{z}{2a\sqrt{t}}\right),$$
(8.5.22)

following the work in the previous example.

The heat flux q at the surface z=0 is obtained by differentiating (8.5.22) according to Fourier's law and evaluating the result at z=0:

$$q = -\kappa \frac{\partial v}{\partial z} \bigg|_{z=0} = \frac{\kappa (T_S - T_0)}{a\sqrt{\pi t}}.$$
 (8.5.23)

²⁶ Thomson, W., 1863: On the secular cooling of the earth. *Philos. Mag.*, Ser. 4, 25, 157-170.

The surface heat flux is infinite at t=0 because of the sudden application of the temperature T_S at t=0. After that time, the heat flux decreases with time. Consequently, the time t at which we have the temperature gradient $\partial v(0,t)/\partial z$ is

$$t = \frac{(T_0 - T_S)^2}{\pi a^2 [\partial v(0, t) / \partial z]^2}.$$
 (8.5.24)

For the present near-surface thermal gradient of 25 K/km, $T_0 - T_S = 2000$ K and $a^2 = 1$ mm²/s, the age of the earth from (8.5.24) is 65 million years.

Although Kelvin realized that this was a very rough estimate, his calculation showed that the earth had a finite age. This was a direct frontal assault on the contemporary geological principle of uniformitarianism that the earth's surface and upper crust had remained unchanged in temperature and other physical quantities for millions and millions of years. This debate would rage throughout the latter half of the nineteenth century and feature such luminaries as Kelvin, Charles Darwin, Thomas Huxley, and Oliver Heaviside.²⁷ Eventually Kelvin's arguments would prevail and uniformitarianism would fade into history.

Today, Kelvin's estimate is of academic interest because of the discovery of radioactivity at the turn of the twentieth century. The radioactivity was assumed to be uniformly distributed around the globe and restricted to the upper few tens of kilometers of the crust. Then geologists would use observed heat fluxes to discover the distribution of radioactivity within the solid earth.²⁸ Today we know that the interior of the earth is quite dynamic; the oceans and continents are mobile and interconnected according to the theory of plate tectonics. However, geophysicists still use measured surface heat fluxes to infer the interior²⁹ of the earth.

Problems

For problems 1-4, find the solution of the heat equation

$$\frac{\partial u}{\partial t} = a^2 \frac{\partial^2 u}{\partial x^2}, \qquad -\infty < x < \infty, 0 < t$$

²⁷ See Burchfield, J. D., 1975: Lord Kelvin and the Age of the Earth, Science History Publ., 260 pp.

²⁸ See Slichter, L. B., 1941: Cooling of the earth. *Bull. Geol. Soc. Am.*, **52**, 561-600.

²⁹ Sclater, J. G., Jaupart, C., and Galson, D., 1980: The heat flow through oceanic and continental crust and the heat loss of the earth. *Rev. Geophys. Space Phys.*, 18, 269-311.

subject to the stated initial conditions.

1.

$$u(x,0) = \begin{cases} 1, & |x| < b \\ 0, & |x| > b \end{cases}$$

Lovering³⁰ has applied this solution to problems involving the cooling of lava.

2.

$$u(x,0) = e^{-b|x|}$$

3.

$$u(x,0) = \begin{cases} 0, & -\infty < x < 0 \\ T_0, & 0 < x < b \\ 0, & b < x < \infty \end{cases}$$

4.

$$u(x,0) = \delta(x)$$

5. Solve the spherically symmetric equation of diffusion,³¹

$$\frac{\partial u}{\partial t} = a^2 \left(\frac{\partial^2 u}{\partial r^2} + \frac{2}{r} \frac{\partial u}{\partial r} \right), \qquad 0 \le r < \infty, 0 < t$$

with $u(r,0) = u_0(r)$.

Step 1: Assuming v(r,t) = r u(r,t), show that the problem can be recast as

$$\frac{\partial v}{\partial t} = a^2 \frac{\partial^2 v}{\partial r^2}$$
 $0 \le r < \infty, 0 < t$

with $v(r,0) = r u_0(r)$.

Step 2: Using (8.5.14), show that the general solution is

$$u(r,t) = \frac{1}{2ar\sqrt{\pi t}} \int_0^\infty u_0(\rho) \left\{ \exp\left[-\left(\frac{r-\rho}{2a\sqrt{t}}\right)^2 \right] - \exp\left[-\left(\frac{r+\rho}{2a\sqrt{t}}\right)^2 \right] \right\} \rho \, d\rho.$$

³⁰ Lovering, T. S., 1935: Theory of heat conduction applied to geological problems. *Bull. Geol. Soc. Am.*, **46**, 69–94.

³¹ From Shklovskii, I. S. and Kurt, V. G., 1960: Determination of atmospheric density at a height of 430 km by means of the diffusion of sodium vapors. *ARS J.*, 30, 662–667 with permission.

Hint: What is the constraint on (8.5.14) so that the solution remains radially symmetric.

Step 3: For the initial concentration of

$$u_0(r) = \left\{ egin{array}{ll} N_0, & 0 \leq r < r_0 \ 0, & r > r_0, \end{array}
ight.$$

show that

$$\begin{split} u(r,t) &= \frac{1}{2} N_0 \left[\operatorname{erf} \left(\frac{r_0 - r}{2a\sqrt{t}} \right) + \operatorname{erf} \left(\frac{r_0 + r}{2a\sqrt{t}} \right) \right. \\ &+ \left. \frac{2a\sqrt{t}}{r\sqrt{\pi}} \left\{ \exp \left[- \left(\frac{r_0 + r}{2a\sqrt{t}} \right)^2 \right] - \exp \left[- \left(\frac{r_0 - r}{2a\sqrt{t}} \right)^2 \right] \right\} \right], \end{split}$$

where erf is the error function.

8.6 THE SUPERPOSITION INTEGRAL

In our study of Laplace transforms, we showed that we may construct solutions to ordinary differential equations with a general forcing f(t) by first finding the solution to a similar problem where the forcing equals Heaviside's step function. Then we can write the general solution in terms of a superposition integral according to Duhamel's theorem. In this section we show that similar considerations hold in solving the heat equation with time-dependent boundary conditions or forcings.

Let us solve the heat condition problem

$$\frac{\partial u}{\partial t} = a^2 \frac{\partial^2 u}{\partial x^2}, \qquad 0 < x < L, 0 < t$$
 (8.6.1)

with the boundary conditions

$$u(0,t) = 0, \quad u(L,t) = f(t), \quad 0 < t$$
 (8.6.2)

and the initial condition

$$u(x,0) = 0, \quad 0 < x < L.$$
 (8.6.3)

The solution of (8.6.1)-(8.6.3) is difficult because of the time-dependent boundary condition. Instead of solving this system directly, let us solve the easier problem

$$\frac{\partial A}{\partial t} = a^2 \frac{\partial^2 A}{\partial x^2}, \quad 0 < x < L, 0 < t$$
 (8.6.4)

with the boundary conditions

$$A(0,t) = 0, \quad A(L,t) = 1, \quad 0 < t$$
 (8.6.5)

and the initial condition

$$A(x,0) = 0, \quad 0 < x < L.$$
 (8.6.6)

Separation of variables yields the solution

$$A(x,t) = \frac{x}{L} + \frac{2}{\pi} \sum_{n=1}^{\infty} \frac{(-1)^n}{n} \sin\left(\frac{n\pi x}{L}\right) \exp\left(-\frac{a^2 n^2 \pi^2 t}{L^2}\right).$$
 (8.6.7)

Consider the following case. Suppose that we maintain the temperature at zero at the end x=L until $t=\tau_1$ and then raise it to the value of unity. The resulting temperature distribution equals zero everywhere when $t<\tau_1$ and equals $A(x,t-\tau_1)$ for $t>\tau_1$. We have merely shifted our time axis so that the initial condition occurs at $t=\tau_1$.

Consider an analogous, but more complicated, situation of the temperature at the end position x=L held at f(0) from t=0 to $t=\tau_1$ at which time we abruptly change it by the amount $f(\tau_1)-f(0)$ to the value $f(\tau_1)$. This temperature remains until $t=\tau_2$ when we again abruptly change it by an amount $f(\tau_2)-f(\tau_1)$. We can imagine this process continuing up to the instant $t=\tau_n$. Because of linear superposition, the temperature distribution at any given time equals the sum of these temperature increments:

$$u(x,t) = f(0)A(x,t) + [f(\tau_1) - f(0)]A(x,t - \tau_1)$$

$$+ [f(\tau_2) - f(\tau_1)]A(x,t - \tau_2) + \cdots$$

$$+ [f(\tau_n) - f(\tau_{n-1})]A(x,t - \tau_n),$$
(8.6.8)

where τ_n is the time of the most recent temperature change. If we write

$$\Delta f_k = f(\tau_k) - f(\tau_{k-1})$$
 and $\Delta \tau_k = \tau_k - \tau_{k-1}$, (8.6.9)

(8.6.8) becomes

$$u(x,t) = f(0)A(x,t) + \sum_{k=1}^{n} A(x,t-\tau_k) \frac{\Delta f_k}{\Delta \tau_k} \Delta \tau_k.$$
 (8.6.10)

Consequently, in the limit of $\Delta \tau_k \rightarrow 0$, (8.6.10) becomes

$$u(x,t) = f(0)A(x,t) + \int_0^t A(x,t-\tau)f'(\tau) d\tau, \qquad (8.6.11)$$

assuming that f(t) is differentiable. Equation (8.6.11) is the *superposition integral*. We can obtain an alternative form by integration by parts:

$$u(x,t) = f(t)A(x,0) - \int_0^t f(\tau) \frac{\partial A(x,t-\tau)}{\partial \tau} d\tau$$
 (8.6.12)

or

$$u(x,t) = f(t)A(x,0) + \int_0^t f(\tau) \frac{\partial A(x,t-\tau)}{\partial t} d\tau, \qquad (8.6.13)$$

because

$$\frac{\partial A(x,t-\tau)}{\partial \tau} = -\frac{\partial A(x,t-\tau)}{\partial t}.$$
 (8.6.14)

To illustrate the superposition integral, suppose f(t) = t. Then, by (8.6.11),

$$u(x,t) = \int_0^t \left\{ \frac{x}{L} + \frac{2}{\pi} \sum_{n=1}^\infty \frac{(-1)^n}{n} \sin\left(\frac{n\pi x}{L}\right) \exp\left[-\frac{a^2 n^2 \pi^2}{L^2} (t-\tau)\right] \right\} d\tau$$

$$= \frac{xt}{L} - \frac{2L^2}{a^2 \pi^3} \sum_{n=1}^\infty \frac{(-1)^n}{n^3} \sin\left(\frac{n\pi x}{L}\right) \left[1 - \exp\left(-\frac{a^2 n^2 \pi^2 t}{L^2}\right)\right].$$
(8.6.16)

• Example 8.6.1: Temperature oscillations in a wall heated by an alternating current

In addition to finding solutions to heat conduction problems with time-dependent boundary conditions, we may also apply the superposition integral to the nonhomogeneous heat equation when the source is time dependent. Jeglic³² used this technique in obtaining the temperature distribution within a slab heated by alternating electric current. If we assume that the flat plate has a surface area A and depth L, then the heat equation for the plate when electrically heated by an alternating current of frequency ω is

$$\frac{\partial u}{\partial t} - a^2 \frac{\partial^2 u}{\partial x^2} = \frac{2q}{\rho C_p A L} \sin^2 \omega t, \quad 0 < x < L, 0 < t,$$
 (8.6.17)

³² Jeglic, F. A., 1962: An analytical determination of temperature oscillations in a wall heated by alternating current. NASA Tech. Note No. D-1286.

where q is the average heat rate caused by the current, ρ is the density, C_p is the specific heat at constant pressure, and a^2 is the diffusivity of the slab. We will assume that we have insulated the inner wall so that

$$\frac{\partial u(0,t)}{\partial x} = 0, \qquad 0 < t, \tag{8.6.18}$$

while we allow the outer wall to radiatively cool to free space at the temperature of zero

$$\kappa \frac{\partial u(L,t)}{\partial x} + hu(L,t) = 0, \qquad 0 < t, \tag{8.6.19}$$

where κ is the thermal conductivity and h is the heat transfer coefficient. The slab is initially at the temperature of zero

$$u(x,0) = 0,$$
 $0 < x < L.$ (8.6.20)

To solve the heat equation, we first solve the simpler problem of

$$\frac{\partial A}{\partial t} - a^2 \frac{\partial^2 A}{\partial x^2} = 1, \quad 0 < x < L, 0 < t$$
 (8.6.21)

with the boundary conditions

$$\frac{\partial A(0,t)}{\partial x} = 0 \quad \text{and} \quad \kappa \frac{\partial A(L,t)}{\partial x} + hA(L,t) = 0, \quad 0 < t \quad (8.6.22)$$

and the initial condition

$$A(x,0) = 0,$$
 $0 < x < L.$ (8.6.23)

The solution A(x,t) is the *indicial admittance* because it is the response of a system to forcing by the step function H(t).

We will solve (8.6.21)–(8.6.23) by separation of variables. We begin by assuming that A(x,t) consists of a steady-state solution w(x) plus a transient solution v(x,t), where

$$a^2w''(x) = -1$$
, $w'(0) = 0$, $\kappa w'(L) + hw(L) = 0$, (8.6.24)

$$\frac{\partial v}{\partial t} = a^2 \frac{\partial^2 v}{\partial x^2}, \quad \frac{\partial v(0,t)}{\partial x} = 0, \quad \kappa \frac{\partial v(L,t)}{\partial x} + hv(L,t) = 0 \quad (8.6.25)$$

and

$$v(x,0) = -w(x). (8.6.26)$$

Solving (8.6.24),

$$w(x) = \frac{L^2 - x^2}{2a^2} + \frac{\kappa L}{ha^2}.$$
 (8.6.27)

h^*	k_1	k_2	k_3	k_4	k_5	k_6
0.001	0.03162	3.14191	6.28334	9.42488	12.56645	15.70803
0.002	0.04471	3.14223	6.28350	9.42499	12.56653	15.70809
0.005	0.07065	3.14318	6.28398	9.42531	12.56677	15.70828
0.010	0.09830	3.14477	6.28478	9.42584	12.56717	15.70860
0.020	0.14095	3.14795	6.28637	9.42690	12.56796	15.70924
0.050	0.22176	3.15743	6.29113	9.43008	12.57035	15.71115
0.100	0.31105	3.17310	6.29906	9.43538	12.57432	15.71433
0.200	0.43284	3.20393	6.31485	9.44595	12.58226	15.72068
0.500	0.65327	3.29231	6.36162	9.47748	12.60601	15.73972
1.000	0.86033	3.42562	6.43730	9.52933	12.64529	15.77128
2.000	1.07687	3.64360	6.57833	9.62956	12.72230	15.83361
5.000	1.31384	4.03357	6.90960	9.89275	12.93522	16.01066
10.000	1.42887	4.30580	7.22811	10.20026	13.21418	16.25336
20.000	1.49613	4.49148	7.49541	10.51167	13.54198	16.58640
∞	1.57080	4.71239	7.85399	10.99557	14.13717	17.27876

Table 8.6.1: The First Six Roots of the Equation $k_n \tan(k_n) = h^*$.

Turning to the transient solution v(x,t), we use separation of variables and find that

$$v(x,t) = \sum_{n=1}^{\infty} C_n \cos\left(\frac{k_n x}{L}\right) \exp\left(-\frac{a^2 k_n^2 t}{L^2}\right), \qquad (8.6.28)$$

where k_n is the *n*th root of the transcendental equation:

$$k_n \tan(k_n) = hL/\kappa = h^*.$$
 (8.6.29)

Table 8.6.1 gives the first six roots for various values of hL/κ .

Our final task is to compute C_n . After substituting t=0 into (8.6.28), we are left with a orthogonal expansion of -w(x) using the eigenfunctions $\cos(k_n x/L)$. From (6.3.4),

$$C_n = \frac{\int_0^L -w(x)\cos(k_n x/L) dx}{\int_0^L \cos^2(k_n x/L) dx} = \frac{-L^3 \sin(k_n)/(a^2 k_n^3)}{L[k_n + \sin(2k_n)/2]/(2k_n)}$$
(8.6.30)
=
$$-\frac{2L^2 \sin(k_n)}{a^2 k_n^2 [k_n + \sin(2k_n)/2]}.$$
(8.6.31)

Combining (8.6.28) and (8.6.31),

$$v(x,t) = -\frac{2L^2}{a^2} \sum_{n=1}^{\infty} \frac{\sin(k_n)}{k_n^2 [k_n + \sin(2k_n)/2]} \cos\left(\frac{k_n x}{L}\right) \exp\left(-\frac{a^2 k_n^2 t}{L^2}\right).$$
(8.6.32)

Consequently, A(x,t) equals

$$A(x,t) = \frac{L^2 - x^2}{2a^2} + \frac{\kappa L}{ha^2} - \frac{2L^2}{a^2} \sum_{n=1}^{\infty} \frac{\sin(k_n)}{k_n^2 [k_n + \sin(2k_n)/2]} \cos\left(\frac{k_n x}{L}\right) \exp\left(-\frac{a^2 k_n^2 t}{L^2}\right).$$
(8.6.33)

We now wish to use the solution (8.6.33) to find the temperature distribution within the slab when it is heated by a time-dependent source f(t). As in the case of time-dependent boundary conditions, we imagine that we can break the process into an infinite number of small changes to the heating which occur at the times $t = \tau_1$, $t = \tau_2$, etc. Consequently, the temperature distribution at the time t following the change at $t = \tau_n$ and before the change at $t = \tau_{n+1}$ is

$$u(x,t) = f(0)A(x,t) + \sum_{k=1}^{n} A(x,t-\tau_k) \frac{\Delta f_k}{\Delta \tau_k} \Delta \tau_k,$$
 (8.6.34)

where

$$\Delta f_k = f(\tau_k) - f(\tau_{k-1})$$
 and $\Delta \tau_k = \tau_k - \tau_{k-1}$. (8.6.35)

In the limit of $\Delta \tau_k \to 0$,

$$u(x,t) = f(0)A(x,t) + \int_0^t A(x,t-\tau)f'(\tau) d\tau$$
 (8.6.36)

$$= f(t)A(x,0) + \int_0^t f(\tau) \frac{\partial A(x,t-\tau)}{\partial \tau} d\tau.$$
 (8.6.37)

In our present problem,

$$f(t) = \frac{2q}{\rho C_p A L} \sin^2(\omega t), \qquad f'(t) = \frac{2q\omega}{\rho C_p A L} \sin(2\omega t). \tag{8.6.38}$$

Therefore,

$$u(x,t) = \frac{2q\omega}{\rho C_p A L} \int_0^t \sin(2\omega \tau) \left\{ \frac{L^2 - x^2}{2a^2} + \frac{\kappa L}{ha^2} - \frac{2L^2}{a^2} \sum_{n=1}^{\infty} \frac{\sin(k_n)}{k_n^2 [k_n + \sin(2k_n)/2]} \cos\left(\frac{k_n x}{L}\right) \right\} \times \exp\left[-\frac{a^2 k_n^2 (t - \tau)}{L^2} \right] d\tau \quad (8.6.39)$$

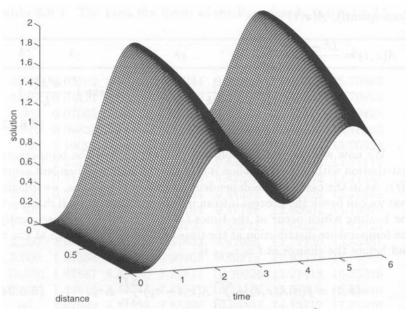


Figure 8.6.1: The nondimensional temperature $a^2A\rho C_p u(x,t)/qL$ within a slab that we heat by alternating electric current as a function of position x/L and time a^2t/L^2 when we insulate the x=0 end and let the x=L end radiate to free space at temperature zero. The initial temperature is zero, $hL/\kappa=1$, and $a^2/(L^2\omega)=1$.

$$u(x,t) = -\frac{q}{\rho C_p A L} \left(\frac{L^2 - x^2}{2a^2} + \frac{\kappa L}{ha^2} \right) \cos(2\omega \tau) \Big|_0^t$$

$$- \frac{4L^2 q \omega}{a^2 \rho C_p A L} \sum_{n=1}^{\infty} \frac{\sin(k_n) \exp(-a^2 k_n^2 t / L^2)}{k_n^2 [k_n + \sin(2k_n) / 2]} \cos\left(\frac{k_n x}{L}\right)$$

$$\times \int_0^t \sin(2\omega \tau) \exp\left(\frac{a^2 k_n^2 \tau}{L^2}\right) d\tau \qquad (8.6.40)$$

$$= \frac{q L}{a^2 A \rho C_p} \left\{ \left[\frac{L^2 - x^2}{2L^2} + \frac{\kappa}{hL} \right] [1 - \cos(2\omega t)] \right.$$

$$- \sum_{n=1}^{\infty} \frac{4 \sin(k_n) \cos(k_n x / L)}{k_n^2 [k_n + \sin(2k_n) / 2] [4 + a^4 k_n^4 / (L^4 \omega^2)]}$$

$$\times \left[\frac{a^2 k_n^2}{\omega L^2} \sin(2\omega t) - 2 \cos(2\omega t) + 2 \exp\left(-\frac{a^2 k_n^2 t}{L^2}\right) \right] \right\} . (8.6.41)$$

Figure 8.6.1 illustrates (8.6.41) for $hL/\kappa=1$ and $a^2/(L^2\omega)=1$. The oscillating solution, reflecting the periodic heating by the alternating current, rapidly reaches equilibrium. Because heat is radiated to space at x=L, the temperature is maximum at x=0 at any given instant as heat flows from x=0 to x=L.

Problems

1. Solve the heat equation³³

$$\frac{\partial u}{\partial t} = a^2 \frac{\partial^2 u}{\partial x^2}, \quad 0 < x < L, 0 < t$$

subject to the boundary conditions u(0,t) = u(L,t) = f(t), 0 < t and the initial condition u(x,0) = 0, 0 < x < L.

Step 1: First solve the heat conduction problem

$$\frac{\partial A}{\partial t} = a^2 \frac{\partial^2 A}{\partial x^2}, \quad 0 < x < L, 0 < t$$

subject to the boundary conditions A(0,t) = A(L,t) = 1, 0 < t and the initial condition A(x,0) = 0, 0 < x < L. Show that

$$A(x,t) = 1 - \frac{4}{\pi} \sum_{n=1}^{\infty} \frac{\sin[(2n-1)\pi x/L]}{2n-1} e^{-a^2(2n-1)^2\pi^2t/L^2}.$$

Step 2: Use Duhamel's theorem and show that

$$u(x,t) = \frac{4\pi a^2}{L^2} \sum_{n=1}^{\infty} (2n-1) \sin\left[\frac{(2n-1)\pi x}{L}\right] e^{-a^2(2n-1)^2\pi^2 t/L^2} \times \int_0^t f(\tau) e^{a^2(2n-1)^2\pi^2\tau/L^2} d\tau.$$

2. A thermometer measures temperature by the thermal expansion of a liquid (usually mercury or alcohol) stored in a bulb into a glass stem containing an empty cylindrical channel. Under normal conditions, temperature changes occur sufficiently slow so that the temperature within the liquid is uniform. However, for rapid temperature changes (such as those that would occur during the rapid ascension of an airplane or meteorological balloon), significant errors could occur. In such situations the recorded temperature would lag behind the actual temperature because of the time needed for the heat to conduct in or out of the bulb.

³³ From Tao, L. N., 1960: Magnetohydrodynamic effects on the formation of Couette flow. J. Aerosp. Sci., 27, 334-338 with permission.

During his investigation of this question, McLeod³⁴ solved

$$\frac{\partial u}{\partial t} = a^2 \frac{1}{r} \frac{\partial}{\partial r} \left(r \frac{\partial u}{\partial r} \right), \qquad 0 \le r < b, 0 < t$$

subject to the boundary conditions $\lim_{r\to 0} |u(r,t)| < \infty$ and $u(b,t) = \varphi(t)$, 0 < t and the initial condition u(r,0) = 0, $0 \le r < b$. The analysis was as follows:

Step 1: First solve the heat conduction problem

$$\frac{\partial A}{\partial t} = a^2 \frac{1}{r} \frac{\partial}{\partial r} \left(r \frac{\partial A}{\partial r} \right), \qquad 0 \le r < b, 0 < t$$

subject to the boundary conditions $\lim_{r\to 0} |A(r,t)| < \infty$ and A(b,t) = 1, 0 < t and the initial condition A(r,0) = 0, $0 \le r < b$. Show that

$$A(r,t) = 1 - 2\sum_{n=1}^{\infty} \frac{J_0(k_n r/b)}{k_n J_1(k_n)} e^{-a^2 k_n^2 t/b^2},$$

where $J_0(k_n) = 0$.

Step 2: Use Duhamel's theorem and show that

$$u(r,t) = \frac{2a^2}{b^2} \sum_{n=1}^{\infty} \frac{k_n J_0(k_n r/b)}{J_1(k_n)} \int_0^t \varphi(\tau) e^{-a^2 k_n^2 (t-\tau)/b^2} d\tau.$$

Step 3: If $\varphi(t) = Gt$, show that

$$u(r,t) = 2G \sum_{n=1}^{\infty} \frac{J_0(k_n r/b)}{k_n J_1(k_n)} \left[t + \frac{b^2}{a^2 k_n^2} \left(e^{-a^2 k_n^2 t/b^2} - 1 \right) \right].$$

McLeod found that for a mercury thermometer of 10-cm length a lag of 0.01°C would occur for a warming rate of 0.032°C s⁻¹ (a warming gradient of 1.9°C per thousand feet and a descent of one thousand feet per minute). Although this is a very small number, when he included

Reproduced with acknowledgement to Taylor and Francis, Publishers, from McLeod, A. R., 1919: On the lags of thermometers with spherical and cylindrical bulbs in a medium whose temperature is changing at a constant rate. *Philos. Mag., Ser. 6*, 37, 134-144. See also Bromwich, T. J. I'A., 1919: Examples of operational methods in mathematical physics. *Philos. Mag., Ser. 6*, 37, 407-419; McLeod, A. R., 1922: On the lags of thermometers. *Philos. Mag., Ser. 6*, 43, 49-70.

the surface conductance of the glass tube, the lag increased to 0.85°C. Similar problems plague bimetal thermometers³⁵ and thermistors³⁶ used in radiosondes (meteorological sounding balloons).

3. A classic problem³⁷ in fluid mechanics is the motion of a semi-infinite viscous fluid that results from the sudden movement of the adjacent wall starting at t = 0. Initially the fluid is at rest. If we denote the velocity of the fluid parallel to the wall by u(x,t), the governing equation is

$$\frac{\partial u}{\partial t} = \nu \frac{\partial^2 u}{\partial x^2}, \qquad 0 < x < \infty, 0 < t$$

with the boundary conditions

$$u(0,t) = V(t),$$
 $\lim_{x \to \infty} u(x,t) \to 0,$ $0 < t$

and the initial condition u(x,0) = 0, $0 < x < \infty$.

Step 1: Find the step response by solving

$$\frac{\partial A}{\partial t} = \nu \frac{\partial^2 A}{\partial x^2}, \quad 0 < x < \infty, 0 < t$$

subject to the boundary conditions

$$A(0,t) = 1$$
 and $\lim_{x \to \infty} A(x,t) \to 0$, $0 < t$

and the initial condition A(x,0) = 0, $0 < x < \infty$. Show that

$$A(x,t) = \operatorname{erfc}\left(\frac{x}{2\sqrt{\nu t}}\right) = \frac{2}{\sqrt{\pi}} \int_{x/2\sqrt{\nu t}}^{\infty} e^{-\eta^2} d\eta,$$

where erf is the error function. Hint: Use Laplace transforms.

Step 2: Use Duhamel's theorem and show that the solution is

$$u(x,t) = \int_0^t V(t-\tau) \frac{x \exp(-x^2/4\nu\tau)}{2\sqrt{\pi\nu\tau^3}} d\tau$$
$$= \frac{2}{\pi} \int_{x/\sqrt{4\nu t}}^{\infty} V\left(t - \frac{x^2}{4\nu\eta^2}\right) e^{-\eta^2} d\eta.$$

³⁵ Mitra, H. and Datta, M. B., 1954: Lag coefficient of bimetal thermometer of chronometric radiosonde. *Indian J. Meteorol. Geophys.*, 5, 257-261.

³⁶ Badgley, F. I., 1957: Response of radiosonde thermistors. *Rev. Sci. Instrum.*, **28**, 1079-1084.

³⁷ This problem was first posed and partially solved by Stokes, G. G., 1850: On the effect of the internal friction of fluids on the motions of pendulums. *Proc. Cambridge Philos. Soc.*, 9, Part II, [8]–[106].

8.7 NUMERICAL SOLUTION OF THE HEAT EQUATION

In the previous chapter we showed how we may use finite difference techniques to solve the wave equation. In this section we show that similar considerations hold for the heat equation.

Starting with the heat equation

$$\frac{\partial u}{\partial t} = a^2 \frac{\partial^2 u}{\partial x^2},\tag{8.7.1}$$

we must first replace the exact derivatives with finite differences. Drawing upon our work in Section 7.6,

$$\frac{\partial u(x_m, t_n)}{\partial t} = \frac{u_m^{n+1} - u_m^n}{\Delta t} + O(\Delta t)$$
 (8.7.2)

and

$$\frac{\partial^2 u(x_m, t_n)}{\partial x^2} = \frac{u_{m+1}^n - 2u_m^n + u_{m-1}^n}{(\Delta x)^2} + O[(\Delta x)^2], \tag{8.7.3}$$

where the notation u_m^n denotes $u(x_m, t_n)$. Figure 8.7.1 illustrates our numerical scheme when we hold both ends at the temperature of zero. Substituting (8.7.2)-(8.7.3) into (8.7.1) and rearranging,

$$u_m^{n+1} = u_m^n + \frac{a^2 \Delta t}{(\Delta x)^2} \left(u_{m+1}^n - 2u_m^n + u_{m-1}^n \right).$$
 (8.7.4)

The numerical integration begins with n=0 and the value of u_{m+1}^0 , u_m^0 and u_{m-1}^0 are given by $f(m\Delta x)$.

Once again we must check the convergence, stability and consistency of our scheme. We begin by writing u_{m+1}^n , u_{m-1}^n and u_m^{n+1} in terms of the exact solution u and its derivatives evaluated at the point $x_m = m\Delta x$ and $t_n = n\Delta t$. By Taylor's expansion,

$$u_{m+1}^{n} = u_{m}^{n} + \Delta x \frac{\partial u}{\partial x} \Big|_{n}^{m} + \frac{1}{2} (\Delta x)^{2} \frac{\partial^{2} u}{\partial x^{2}} \Big|_{n}^{m} + \frac{1}{6} (\Delta x)^{3} \frac{\partial^{3} u}{\partial x^{3}} \Big|_{n}^{m} + \cdots, (8.7.5)$$

$$u_{m-1}^{n} = u_{m}^{n} - \Delta x \frac{\partial u}{\partial x} \bigg|_{n}^{m} + \frac{1}{2} (\Delta x)^{2} \frac{\partial^{2} u}{\partial x^{2}} \bigg|_{n}^{m} - \frac{1}{6} (\Delta x)^{3} \frac{\partial^{3} u}{\partial x^{3}} \bigg|_{n}^{m} + \cdots \quad (8.7.6)$$

and

$$u_m^{n+1} = u_m^n + \Delta t \frac{\partial u}{\partial t} \bigg|_n^m + \frac{1}{2} (\Delta t)^2 \frac{\partial^2 u}{\partial t^2} \bigg|_n^m + \frac{1}{6} (\Delta t)^3 \frac{\partial^3 u}{\partial t^3} \bigg|_n^m + \cdots$$
 (8.7.7)

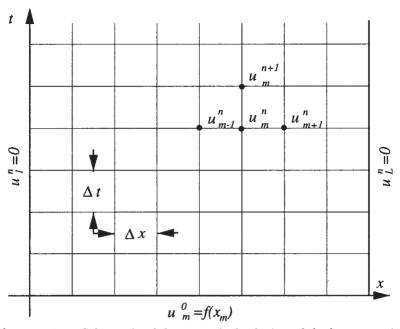


Figure 8.7.1: Schematic of the numerical solution of the heat equation when we hold both ends at a temperature of zero.

Substituting into (8.7.4), we obtain

$$\frac{u_m^{n+1} - u_m^n}{\Delta t} - a^2 \frac{u_{m+1}^n - 2u_m^n + u_{m-1}^n}{(\Delta x)^2} \\
= \left(\frac{\partial u}{\partial t} - a^2 \frac{\partial^2 u}{\partial x^2}\right) \Big|_n^m + \frac{1}{2} \Delta t \frac{\partial^2 u}{\partial t^2} \Big|_n^m - \frac{1}{12} (a\Delta x)^2 \frac{\partial^4 u}{\partial x^4} \Big|_n^m + \cdots \\
(8.7.8)$$

The first term on the right side of (8.7.8) vanishes because u(x,t) satisfies the heat equation. Thus, in the limit of $\Delta x \to 0$, $\Delta t \to 0$, the right side of (8.7.8) vanishes and the scheme is *consistent*.

To determine the *stability* of the explicit scheme, we again use the Fourier method. Assuming a solution of the form:

$$u_n^m = e^{im\theta} e^{in\lambda}, (8.7.9)$$

we substitute (8.7.9) into (8.7.4) and find that

$$\frac{e^{i\lambda} - 1}{\Delta t} = a^2 \frac{e^{i\theta} - 2 + e^{-i\theta}}{(\Delta x)^2}$$
 (8.7.10)

or

$$e^{i\lambda} = 1 - 4 \frac{a^2 \Delta t}{(\Delta x)^2} \sin^2 \left(\frac{\theta}{2}\right). \tag{8.7.11}$$

The quantity $e^{i\lambda}$ will grow exponentially unless

$$-1 \le 1 - 4\frac{a^2 \Delta t}{(\Delta x)^2} \sin^2\left(\frac{\theta}{2}\right) < 1. \tag{8.7.12}$$

The right inequality is trivially satisfied if $a^2 \Delta t/(\Delta x)^2 > 0$ while the left inequality yields

$$\frac{a^2 \Delta t}{(\Delta x)^2} \le \frac{1}{2\sin^2(\theta/2)},$$
 (8.7.13)

leading to the stability condition $0 < a^2 \Delta t / (\Delta x)^2 \le \frac{1}{2}$. This is a rather restrictive condition because doubling the resolution (halfing Δx) requires that we reduce the time step by a quarter. Thus, for many calculations the required time step may be unacceptably small. For this reason, many use an implicit form of the finite differencing (Crank-Nicolson implicit method³⁸):

$$\frac{u_m^{n+1} - u_m^n}{\Delta t} = \frac{a^2}{2} \left[\frac{u_{m+1}^n - 2u_m^n + u_{m-1}^n}{(\Delta x)^2} + \frac{u_{m+1}^{n+1} - 2u_m^{n+1} + u_{m-1}^{n+1}}{(\Delta x)^2} \right], \tag{8.7.14}$$

although it requires the solution of a simultaneous set of linear equations. However, there are several efficient methods for their solution.

Finally we must check and see if our explicit scheme converges to the true solution. If we let e_m^n denote the difference between the exact and our finite differenced solution to the heat equation, we can use (8.7.8) to derive the equation governing e_m^n and find that

$$e_m^{n+1} = e_m^n + \frac{a^2 \Delta t}{(\Delta x)^2} \left(e_{m+1}^n - 2e_m^n + e_{m-1}^n \right) + O[(\Delta t)^2 + \Delta t (\Delta x)^2],$$
(8.7.15)

for m = 1, 2, ..., M. Assuming that $a^2 \Delta t / (\Delta x)^2 \leq \frac{1}{2}$, then

$$\begin{aligned} \left| e_m^{n+1} \right| &\leq \frac{a^2 \Delta t}{(\Delta x)^2} \left| e_{m-1}^n \right| + \left[1 - 2 \frac{a^2 \Delta t}{(\Delta x)^2} \right] \left| e_m^n \right| + \frac{a^2 \Delta t}{(\Delta x)^2} \left| e_{m+1}^n \right| \\ &+ A [(\Delta t)^2 + \Delta t (\Delta x)^2] \\ &\leq \left| \left| e_n \right| \right| + A [(\Delta t)^2 + \Delta t (\Delta x)^2], \end{aligned} \tag{8.7.16}$$

where $||e_n|| = \max_{m=0,1,\ldots,M} |e_m^n|$. Consequently,

$$||e_{n+1}|| \le ||e_n|| + A[(\Delta t)^2 + \Delta t(\Delta x)^2].$$
 (8.7.18)

³⁸ Crank, J. and Nicolson, P., 1947: A practical method for numerical evaluation of solutions of partial differential equations of the heat-conduction type. *Proc. Cambridge. Philos. Soc.*, **43**, 50-67.

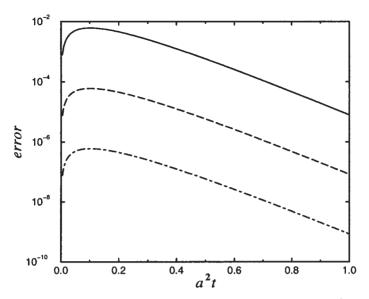


Figure 8.7.2: The growth of error $||e_n||$ as a function of a^2t for various resolutions. For the top line, $\Delta x = 0.1$; for the middle line, $\Delta x = 0.01$; and for the bottom line, $\Delta x = 0.001$.

Because $||e_0|| = 0$ and $n\Delta t \leq t_n$, we find that

$$||e_{n+1}|| \le An[(\Delta t)^2 + \Delta t(\Delta x)^2] \le At_n[\Delta t + (\Delta x)^2].$$
 (8.7.19)

As $\Delta x \to 0$, $\Delta t \to 0$, the errors tend to zero and we have convergence. We have illustrated (8.7.19) in Figure 8.7.2 by using the finite difference equation (8.7.4) to compute $||e_n||$ during a numerical experiment that used $a^2 \Delta t/(\Delta x)^2 = 0.5$ and $f(x) = \sin(\pi x)$. Note how each increase of resolution by 10 results in a drop in the error by 100.

The following examples illustrate the use of numerical methods.

• Example 8.7.1

For our first example, we redo Example 8.3.1 with $a^2\Delta t/(\Delta x)^2=0.499$ and 0.501. As Figure 8.7.3 shows, the solution with $a^2\Delta t/(\Delta x)^2<1/2$ performs well while small-scale, growing disturbances occur for $a^2\Delta t/(\Delta x)^2>1/2$. This is best seen at t'=0.2. It should be noted that for the reasonable $\Delta x=L/100$, it takes approximately 20,000 time steps before we reach $a^2t/L^2=1$.

• Example 8.7.2

In this example, we redo the previous example with an insulated end at x = L. Using the centered differencing formula,

$$u_{L+1}^n - u_{L-1}^n = 0, (8.7.20)$$

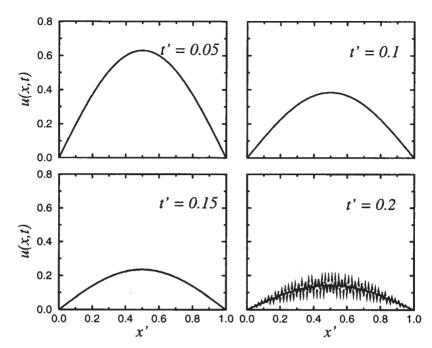


Figure 8.7.3: The numerical solution u(x,t) of the heat equation with $a^2\Delta t/(\Delta x)^2=0.499$ (solid line) and 0.501 (jagged line) at various positions x'=x/L and times $t'=a^2t/L^2$ using (8.7.4). The initial temperature u(x,0) equals 4x'(1-x') and we hold both ends at a temperature of zero.

because $u_x(0,t) = 0$. Also, at i = L,

$$u_L^{n+1} = u_L^n + \frac{a^2 \Delta t}{(\Delta x)^2} \left(u_{L+1}^n - 2u_L^n + u_{L-1}^n \right).$$
 (8.7.21)

Eliminating u_{L+1}^n between the two equations,

$$u_L^{n+1} = u_L^n + \frac{a^2 \Delta t}{(\Delta x)^2} \left(2u_{L-1}^n - 2u_L^n \right). \tag{8.7.22}$$

Figure 8.7.4 illustrates our numerical solution at various positions and times.

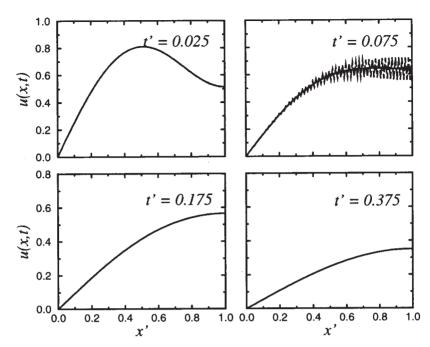


Figure 8.7.4: Same as Figure 8.7.3 except we have an insulated end at x = L. We have not plotted the jagged line in the bottom two frames because the solution has grown very large.

Project: Implicit Numerical Integration of the Heat Equation

The difficulty in using explicit time differencing to solve the heat equation is the very small time step that must be taken at moderate spatial resolutions to ensure stability. This small time step translates into an unacceptably long execution time. In this project you will investigate the Crank-Nicolson implicit scheme which allows for a much more reasonable time step.

Step 1: Develop code to use the Crank-Nicolson equation (8.7.14) to numerically integrate the heat equation. To do this, you will need a tridiagonal solver to find u_m^{n+1} . This is explained at the end of Section 11.1. However, many numerical methods books³⁹ actually have code already developed for your use. You might as well use this code.

Step 2: Test out your code by solving the heat equation given the initial condition $u(x,0) = \sin(\pi x)$ and the boundary conditions u(0,t) =

³⁹ For example, Press, W. H., Flannery, B. P., Teukolsky, S. A., and Vetterling, W. T., 1986: *Numerical Recipes: The Art of Scientific Computing*, Cambridge University Press, Cambridge, Section 2.6.

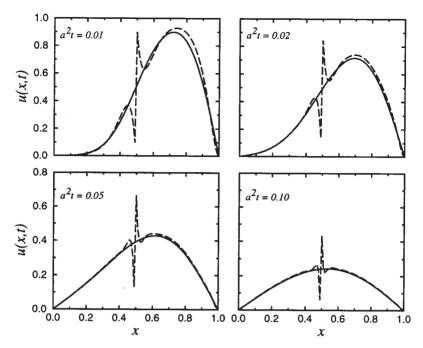


Figure 8.7.5: The numerical solution u(x,t) of the heat equation $u_t = a^2 u_{xx}$ using the Crank-Nicolson method. The solid line gives the numerical solution with $a^2 \Delta t = 0.0005$ while the dashed line gives the solution for $a^2 \Delta t = 0.005$. Both ends are held at zero with an initial condition of u(x,0) = 0 for $0 \le x < \frac{1}{2}$ and u(x,0) = 1 for $\frac{1}{2} < x \le 1$.

u(1,t)=0. Find the solution for various Δt 's with $\Delta x=0.01$. Compare this numerical solution against the exact solution which you can find. How does the error (between the numerical and exact solutions) change with Δt ? For small Δt , the errors should be small. If not, then you have a mistake in your code.

Step 3: Once you have confidence in your code, discuss the behavior of the scheme for various values of Δx and Δt for the initial condition u(x,0)=0 for $0 \le x < \frac{1}{2}$ and u(x,0)=1 for $\frac{1}{2} < x \le 1$ with the boundary conditions u(0,t)=u(1,t)=0. Although you can take quite a large Δt , what happens? Did a similar problem arise in Step 2? Explain your results.

Chapter 9

Laplace's Equation

In the previous chapter we solved the one-dimensional heat equation. Quite often we found that the transient solution died away, leaving a steady state. The partial differential equation that describes the steady state for two-dimensional heat conduction is Laplace's equation:

$$\frac{\partial^2 u}{\partial x^2} + \frac{\partial^2 u}{\partial y^2} = 0. {(9.0.1)}$$

In general, this equation governs physical processes where equilibrium has been reached. It also serves as the prototype for a wider class of elliptic equations:

$$a(x,t)\frac{\partial^{2} u}{\partial x^{2}} + b(x,t)\frac{\partial^{2} u}{\partial x \partial t} + c(x,t)\frac{\partial^{2} u}{\partial t^{2}} = f\left(x,t,u,\frac{\partial u}{\partial x},\frac{\partial u}{\partial t}\right), \quad (9.0.2)$$

where $b^2 < 4ac$. Unlike the heat and wave equations, there are no initial conditions and the boundary conditions completely specify the solution. In this chapter we present some of the common techniques for solving this equation.

9.1 DERIVATION OF LAPLACE'S EQUATION

Let us imagine a thin, flat plate of heat-conducting material between two sheets of insulation. A sufficient time has passed so that the temperature depends only on the spatial coordinates x and y. We now apply the law of conservation of energy (in rate form) to a small rectangle with sides Δx and Δy .

Let $q_x(x, y)$ and $q_y(x, y)$ denote the heat flow rates in the x- and y-direction, respectively. Conservation of energy requires that the heat flow into the slab must equal the heat flow out of the slab if there is no storage or generation of heat. Now

rate in =
$$q_x(x, y + \Delta y/2)\Delta y + q_y(x + \Delta x/2, y)\Delta x$$
 (9.1.1)

and

rate out =
$$q_x(x + \Delta x, y + \Delta y/2)\Delta y + q_y(x + \Delta x/2, y + \Delta y)\Delta x$$
. (9.1.2)

If the plate has unit thickness,

$$[q_x(x, y + \Delta y/2) - q_x(x + \Delta x, y + \Delta y/2)]\Delta y + [q_y(x + \Delta x/2, y) - q_y(x + \Delta x/2, y + \Delta y)]\Delta x = 0.$$
 (9.1.3)

Upon dividing through by $\Delta x \Delta y$, we obtain two differences quotients on the left side of (9.1.3). In the limit as Δx and Δy tend to zero, they become partial derivatives, giving

$$\frac{\partial q_x}{\partial x} + \frac{\partial q_y}{\partial y} = 0 {(9.1.4)}$$

for any point (x, y).

We now employ Fourier's law to eliminate the rates q_x and q_y , yielding

$$\frac{\partial}{\partial x} \left(a^2 \frac{\partial u}{\partial x} \right) + \frac{\partial}{\partial y} \left(a^2 \frac{\partial u}{\partial y} \right) = 0, \tag{9.1.5}$$

if we have an isotropic (same in all directions) material. Finally, if a^2 is constant, (9.1.5) reduces to

$$\frac{\partial^2 u}{\partial x^2} + \frac{\partial^2 u}{\partial y^2} = 0, {(9.1.6)}$$

which is the two-dimensional, steady-state heat equation (i.e., $u_t \approx 0$ as $t \to \infty$).

Solutions of Laplace's equation (called harmonic functions) differ fundamentally from those encountered with the heat and wave equations. These latter two equations describe the evolution of some phenomena. Laplace's equation, on the other hand, describes things at




Figure 9.1.1: Today we best remember Pierre-Simon Laplace (1749–1827) for his work in celestial mechanics and probability. In his five volumes *Traité de Mécanique céleste* (1799–1825), he accounted for the theoretical orbits of the planets and their satellites. Laplace's equation arose during this study of gravitational attraction. (Portrait courtesy of the Archives de l'Académie des sciences, Paris.)

equilibrium. Consequently, any change in the boundary conditions will affect to some degree the *entire* domain because a change to any one point will cause its neighbors to change in order to reestablish the equilibrium. Those points will, in turn, affect others. Because all of these points are in equilibrium, this modification must occur instantaneously.

Further insight follows from the maximum principle. If Laplace's equation governs a region, then its solution cannot have a relative maximum or minimum inside the region unless the solution is constant.¹ If

¹ See Courant, R. and Hilbert, D., 1962: Methods of Mathematical Physics, Vol. II: Partial Differential Equations, Interscience, New York,

we think of the solution as a steady-state temperature distribution, this principle is clearly true because at any one point the temperature cannot be greater than at all other nearby points. If that were so, heat would flow away from the hot point to cooler points nearby, thus eliminating the hot spot when equilibrium was once again restored.

It is often useful to consider the two-dimensional Laplace's equation in other coordinate systems. In polar coordinates, where $x = r \cos(\theta)$, $y = r \sin(\theta)$, and z = z, Laplace's equation becomes

$$\frac{\partial^2 u}{\partial r^2} + \frac{1}{r} \frac{\partial u}{\partial r} + \frac{\partial^2 u}{\partial z^2} = 0, \tag{9.1.7}$$

if the problem possesses axisymmetry. On the other hand, if the solution is independent of z, Laplace's equation becomes

$$\frac{\partial^2 u}{\partial r^2} + \frac{1}{r} \frac{\partial u}{\partial r} + \frac{1}{r^2} \frac{\partial^2 u}{\partial \theta^2} = 0. \tag{9.1.8}$$

In spherical coordinates, $x = r\cos(\varphi)\sin(\theta)$, $y = r\sin(\varphi)\sin(\theta)$, and $z = r\cos(\theta)$, where $r^2 = x^2 + y^2 + z^2$, θ is the angle measured down to the point from the z-axis (colatitude) and φ is the angle made between the x-axis and the projection of the point on the xy plane. In the case of axisymmetry (no φ dependence), Laplace's equation becomes

$$\frac{\partial}{\partial r} \left(r^2 \frac{\partial u}{\partial r} \right) + \frac{1}{\sin(\theta)} \frac{\partial}{\partial \theta} \left[\sin(\theta) \frac{\partial u}{\partial \theta} \right] = 0. \tag{9.1.9}$$

9.2 BOUNDARY CONDITIONS

Because Laplace's equation involves time-independent phenomena, we must only specify boundary conditions. As we discussed in Section 8.2, we may classify these boundary conditions as follows:

- 1. Dirichlet condition: u given
- 2. Neumann condition: $\frac{\partial u}{\partial n}$ given, where n is the unit normal direction
- 3. Robin condition: $u + \alpha \frac{\partial u}{\partial n}$ given

along any section of the boundary. In the case of Laplace's equation, if all of the boundaries have Neumann conditions, then the solution is

³²⁶⁻³³¹ for the proof.

not unique. This follows from the fact that if u(x, y) is a solution, so is u(x, y) + c, where c is any constant.

Finally we note that we must specify the boundary conditions along each side of the boundary. These sides may be at infinity as in problems with semi-infinite domains. We must specify values along the entire boundary because we could not have an equilibrium solution if any portion of the domain was undetermined.

9.3 SEPARATION OF VARIABLES

As in the case of the heat and wave equations, separation of variables is the most popular technique for solving Laplace's equation. Although the same general procedure carries over from the previous two chapters, the following examples fill out the details.

• Example 9.3.1: Groundwater flow in a valley

Over a century ago, a French hydraulic engineer named Henri-Philibert-Gaspard Darcy (1803–1858) published the results of a laboratory experiment on the flow of water through sand. He showed that the apparent fluid velocity \mathbf{q} relative to the sand grains is directly proportional to the gradient of the hydraulic potential $-k\nabla\varphi$, where the hydraulic potential φ equals the sum of the elevation of the point of measurement plus the pressure potential $(p/\rho g)$. In the case of steady flow, the combination of Darcy's law with conservation of mass $\nabla \cdot \mathbf{q} = 0$ yields Laplace's equation $\nabla^2 \varphi = 0$ if the aquifer is isotropic (same in all directions) and homogeneous.

To illustrate how separation of variables may be used to solve Laplace's equation, we shall determine the hydraulic potential within a small drainage basin that lies in a shallow valley. See Figure 9.3.1. Following Tóth,² the governing equation is the two-dimensional Laplace equation

$$\frac{\partial^2 u}{\partial x^2} + \frac{\partial^2 u}{\partial y^2} = 0, \qquad 0 < x < L, 0 < y < z_0$$
 (9.3.1)

along with the boundary conditions

$$u(x, z_0) = gz_0 + gcx,$$
 (9.3.2)

$$u_x(0,y) = u_x(L,y) = 0$$
 and $u_y(x,0) = 0$, (9.3.3)

where u(x, y) is the hydraulic potential, g is the acceleration due to gravity, and c gives the slope of the topography. The conditions $u_x(L, y) = 0$

² Toth, J., J. Geophys. Res., 67, 4375-4387, 1962, copyright by the American Geophysical Union.

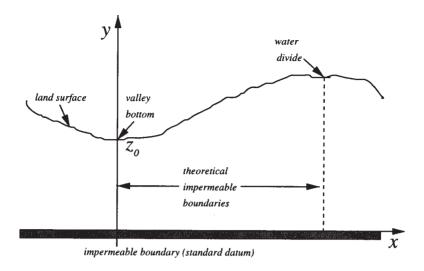


Figure 9.3.1: Cross section of a valley.

and $u_y(x,0) = 0$ specify a no-flow condition through the bottom and sides of the aquifer. The condition $u_x(0,y) = 0$ ensures symmetry about the x = 0 line. Equation (9.3.2) gives the fluid potential at the water table, where z_0 is the elevation of the water table above the standard datum. The term gcx in (9.3.2) expresses the increase of the potential from the valley bottom toward the water divide. On average it closely follows the topography.

Following the pattern set in the previous two chapters, we assume that u(x, y) = X(x)Y(y). Then (9.3.1) becomes

$$X''Y + XY'' = 0. (9.3.4)$$

Separating the variables yields

$$\frac{X''}{X} = -\frac{Y''}{Y}. (9.3.5)$$

Both sides of (9.3.5) must be constant, but the sign of that constant is not obvious. From previous experience we anticipate that the ordinary differential equation in the x-direction will lead to a Sturm-Liouville problem because it possesses homogeneous boundary conditions. Proceeding along this line of reasoning, we consider three separation constants.

Trying a positive constant (say, m^2), (9.3.5) separates into the two ordinary differential equations

$$X'' - m^2 X = 0$$
 and $Y'' + m^2 Y = 0$, (9.3.6)

which have the solutions

$$X(x) = A\cosh(mx) + B\sinh(mx)$$
 (9.3.7)

and

$$Y(y) = C\cos(my) + D\sin(my). \tag{9.3.8}$$

Because the boundary conditions (9.3.3) imply X'(0) = X'(L) = 0, both A and B must be zero, leading to the trivial solution u(x, y) = 0.

When the separation constant equals zero, we find a nontrivial solution given by the eigenfunction $X_0(x) = 1$ and $Y_0(y) = \frac{1}{2}A_0 + B_0y$. However, because $Y_0'(0) = 0$ from (9.3.3), $B_0 = 0$. Thus, the particular solution for a zero separation constant is $u_0(x,y) = A_0/2$.

Finally, taking both sides of (9.3.5) equal to $-k^2$,

$$X'' + k^2 X = 0$$
 and $Y'' - k^2 Y = 0$. (9.3.9)

The first of these equations, along with the boundary conditions X'(0) = X'(L) = 0, gives the eigenfunction $X_n(x) = \cos(k_n x)$, with $k_n = n\pi/L$, $n = 1, 2, 3, \ldots$ The function $Y_n(y)$ for the same separation constant is

$$Y_n(y) = A_n \cosh(k_n y) + B_n \sinh(k_n y). \tag{9.3.10}$$

We must take $B_n = 0$ because $Y'_n(0) = 0$.

We now have the product solution $X_n(x)Y_n(y)$, which satisfies Laplace's equation and all of the boundary conditions except (9.3.2). By the principle of superposition, the general solution is

$$u(x,y) = \frac{A_0}{2} + \sum_{n=1}^{\infty} A_n \cos\left(\frac{n\pi x}{L}\right) \cosh\left(\frac{n\pi y}{L}\right). \tag{9.3.11}$$

Applying (9.3.2), we find that

$$u(x, z_0) = gz_0 + gcx = \frac{A_0}{2} + \sum_{n=1}^{\infty} A_n \cos\left(\frac{n\pi x}{L}\right) \cosh\left(\frac{n\pi z_0}{L}\right), (9.3.12)$$

which we recognize as a Fourier half-range cosine series such that

$$A_0 = \frac{2}{L} \int_0^L (gz_0 + gcx) dx$$
 (9.3.13)

and

$$\cosh\left(\frac{n\pi z_0}{L}\right)A_n = \frac{2}{L}\int_0^L (gz_0 + gcx)\cos\left(\frac{n\pi x}{L}\right) dx. \tag{9.3.14}$$

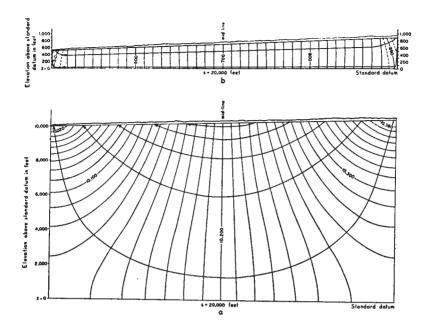


Figure 9.3.2: Two-dimensional potential distribution and flow patterns for different depths of the horizontally impermeable boundary.

Performing the integrations,

$$A_0 = 2gz_0 + gcL (9.3.15)$$

and

$$A_n = -\frac{2gcL[1 - (-1)^n]}{n^2\pi^2 \cosh(n\pi z_0/L)}.$$
 (9.3.16)

Finally, the final solution is

$$u(x,y) = gz_0 + \frac{gcL}{2} - \frac{4gcL}{\pi^2} \sum_{m=1}^{\infty} \frac{\cos[(2m-1)\pi x/L] \cosh[(2m-1)\pi y/L]}{(2m-1)^2 \cosh[(2m-1)\pi z_0/L]}.$$
(9.3.17)

Figure 9.3.2 presents two graphs by Tóth for two different aquifers. We see that the solution satisfies the boundary condition at the bottom and side boundaries. Water flows from the elevated land (on the right) into the valley (on the left), from regions of high to low hydraulic potential.

• Example 9.3.2

In the previous example, we had the advantage of homogeneous boundary conditions along x = 0 and x = L. In a different hydraulic

problem, Kirkham³ solved the more difficult problem of

$$\frac{\partial^2 u}{\partial x^2} + \frac{\partial^2 u}{\partial y^2} = 0 \qquad 0 < x < L, 0 < y < h$$
 (9.3.18)

subject to the Dirichlet boundary conditions

$$u(x,0) = Rx,$$
 $u(x,h) = RL,$ $u(L,y) = RL$ (9.3.19)

and

$$u(0,y) = \begin{cases} 0, & 0 < y < a \\ \frac{RL}{b-a}(y-a), & a < y < b \\ RL, & b < y < h. \end{cases}$$
(9.3.20)

This problem arises in finding the steady flow within an aquifer resulting from the introduction of water at the top due to a steady rainfall and its removal along the sides by drains. The parameter L equals half of the distance between the drains, h is the depth of the aquifer, and R is the rate of rainfall.

The point of this example is We need homogeneous boundary conditions along either the x or y boundaries for separation of variables to work. We achieve this by breaking the original problem into two parts, namely

$$u(x,y) = v(x,y) + w(x,y) + RL,$$
 (9.3.21)

where

$$\frac{\partial^2 v}{\partial x^2} + \frac{\partial^2 v}{\partial y^2} = 0 \qquad 0 < x < L, 0 < y < h$$
 (9.3.22)

with

$$v(0,y) = v(L,y) = 0,$$
 $v(x,h) = 0$ (9.3.23)

and

$$v(x,0) = R(x-L);$$
 (9.3.24)

$$\frac{\partial^2 w}{\partial x^2} + \frac{\partial^2 w}{\partial y^2} = 0, \qquad 0 < x < L, 0 < y < h \tag{9.3.25}$$

with

$$w(x,0) = w(x,h) = 0,$$
 $w(L,y) = 0$ (9.3.26)

and

$$w(0,y) = \begin{cases} -RL, & 0 < y < a \\ \frac{RL}{b-a}(y-a) - RL, & a < y < b \\ 0, & b < y < h. \end{cases}$$
(9.3.27)

³ Kirkham, D., Trans. Am. Geophys. Union, 39, 892-908, 1958, copyright by the American Geophysical Union.

Employing the same technique as in Example 9.3.1, we find that

$$v(x,y) = \sum_{n=1}^{\infty} A_n \sin\left(\frac{n\pi x}{L}\right) \frac{\sinh[n\pi (h-y)/L]}{\sinh(n\pi h/L)},$$
 (9.3.28)

where

$$A_n = \frac{2}{L} \int_0^L R(x - L) \sin\left(\frac{n\pi x}{L}\right) dx = -\frac{2RL}{n\pi}.$$
 (9.3.29)

Similarly, the solution to w(x, y) is found to be

$$w(x,y) = \sum_{n=1}^{\infty} B_n \sin\left(\frac{n\pi y}{h}\right) \frac{\sinh[n\pi (L-x)/h]}{\sinh(n\pi L/h)},$$
 (9.3.30)

where

$$B_n = \frac{2}{h} \left[-RL \int_0^a \sin\left(\frac{n\pi y}{h}\right) dy + RL \int_a^b \left(\frac{y-a}{b-a} - 1\right) \sin\left(\frac{n\pi y}{h}\right) dy \right]$$
(9.3.31)

$$=\frac{2RL}{\pi}\left\{\frac{h}{(b-a)n^2\pi}\left[\sin\left(\frac{n\pi b}{h}\right)-\sin\left(\frac{n\pi a}{h}\right)\right]-\frac{1}{n}\right\}.$$
 (9.3.32)

The final answer consists of substituting (9.3.28) and (9.3.30) into (9.3.21).

Example 9.3.3

The electrostatic potential is defined as the amount of work which must be done against electric forces to bring a unit charge from a reference point to a given point. It is readily shown⁴ that the electrostatic potential is described by Laplace's equation if there is no charge within the domain. Let us find the electrostatic potential u(r, z) inside a closed cylinder of length L and radius a. The base and lateral surfaces have the potential 0 while the upper surface has the potential V.

Because the potential varies in only r and z, Laplace's equation in cylindrical coordinates reduces to

$$\frac{1}{r}\frac{\partial}{\partial r}\left(r\frac{\partial u}{\partial r}\right) + \frac{\partial^2 u}{\partial z^2} = 0, \qquad 0 \le r < a, 0 < z < L \tag{9.3.33}$$

⁴ For static fields, $\nabla \times \mathbf{E} = \mathbf{0}$, where \mathbf{E} is the electric force. From Section 10.4, we can introduce a potential φ such that $\mathbf{E} = \nabla \varphi$. From Gauss' law, $\nabla \cdot \mathbf{E} = \nabla^2 \varphi = 0$.

subject to the boundary conditions

$$u(a, z) = u(r, 0) = 0$$
 and $u(r, L) = V$. (9.3.34)

To solve this problem by separation of variables, let u(r, z) = R(r)Z(z) and

 $\frac{1}{rR}\frac{d}{dr}\left(r\frac{dR}{dr}\right) = -\frac{1}{Z}\frac{d^{2}Z}{dz^{2}} = -\frac{k^{2}}{a^{2}}.$ (9.3.35)

Only a negative separation constant yields nontrivial solutions in the radial direction. In that case, we have that

$$\frac{1}{r}\frac{d}{dr}\left(r\frac{dR}{dr}\right) + \frac{k^2}{a^2}R = 0. \tag{9.3.36}$$

The solutions of (9.3.36) are the Bessel functions $J_0(kr/a)$ and $Y_0(kr/a)$. Because $Y_0(kr/a)$ becomes infinite at r=0, the only permissible solution is $J_0(kr/a)$. The condition that u(a,z)=R(a)Z(z)=0 forces us to choose k's such that $J_0(k)=0$. Therefore, the solution in the radial direction is $J_0(k_nr/a)$, where k_n is the nth root of $J_0(k)=0$.

In the z direction,

$$\frac{d^2 Z_n}{dz^2} + \frac{k_n^2}{a^2} Z_n = 0. {(9.3.37)}$$

The general solution to (9.3.37) is

$$Z_n(z) = A_n \sinh\left(\frac{k_n z}{a}\right) + B_n \cosh\left(\frac{k_n z}{a}\right).$$
 (9.3.38)

Because u(r,0) = R(r)Z(0) = 0 and $\cosh(0) = 1$, B_n must equal zero. Therefore, the general product solution is

$$u(r,z) = \sum_{n=1}^{\infty} A_n J_0\left(\frac{k_n r}{a}\right) \sinh\left(\frac{k_n z}{a}\right). \tag{9.3.39}$$

The condition that u(r, L) = V determines the arbitrary constant A_n . Along z = L,

$$u(r,L) = V = \sum_{n=1}^{\infty} A_n J_0\left(\frac{k_n r}{a}\right) \sinh\left(\frac{k_n L}{a}\right), \qquad (9.3.40)$$

where

$$\sinh\left(\frac{k_n L}{a}\right) A_n = \frac{2V}{a^2 J_1^2(k_n)} \int_0^L r \ J_0\left(\frac{k_n r}{a}\right) dr$$
 (9.3.41)

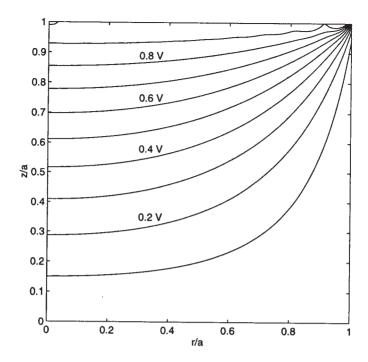


Figure 9.3.3: The steady-state potential within a cylinder of equal radius and height a when the top has the potential V while the lateral side and bottom are at potential 0.

from (6.5.35) and (6.5.43). Thus,

$$\sinh\left(\frac{k_nL}{a}\right)A_n = \frac{2V}{k_n^2J_1^2(k_n)}\left(\frac{k_nr}{a}\right)J_1\left(\frac{k_nr}{a}\right)\Big|_0^a = \frac{2V}{k_nJ_1(k_n)}.$$
(9.3.42)

The solution is then

$$u(r,z) = 2V \sum_{n=1}^{\infty} \frac{J_0(k_n r/a)}{k_n J_1(k_n)} \frac{\sinh(k_n z/a)}{\sinh(k_n L/a)}.$$
 (9.3.43)

Figure 9.3.3 illustrates (9.3.43) for the case when L=a where we have included the first 20 terms of the series. Of particular interest is the convergence of the isolines in the upper right corner. At that point, the solution must jump from 0 along the line r=a to V along the line z=a. For that reason our solution suffers from Gibbs phenomena near the top boundary. Outside of that region the electrostatic potential varies smoothly.

• Example 9.3.4

Let us now consider a similar, but slightly different, version of example 9.3.3, where the ends are held at zero potential while the lateral side has the value V. Once again, the governing equation is (9.3.33) with the boundary conditions

$$u(r, 0) = u(r, L) = 0$$
 and $u(a, z) = V$. (9.3.44)

Separation of variables yields

$$\frac{1}{rR}\frac{d}{dr}\left(r\frac{dR}{dr}\right) = -\frac{1}{Z}\frac{d^2Z}{dz^2} = \frac{k^2}{L^2}$$
 (9.3.45)

with Z(0)=Z(L)=0. We have chosen a positive separation constant because a negative constant would give hyperbolic functions in z which cannot satisfy the boundary conditions. A separation constant of zero would give a straight line for Z(z). Applying the boundary conditions gives a trivial solution. Consequently, the only solution in the z direction which satisfies the boundary conditions is $Z_n(z)=\sin(n\pi z/L)$.

In the radial direction, the differential equation is

$$\frac{1}{r}\frac{d}{dr}\left(r\frac{dR_n}{dr}\right) - \frac{n^2\pi^2}{L^2}R_n = 0.$$
 (9.3.46)

As we showed in Section 6.5, the general solution is

$$R_n(r) = A_n I_0 \left(\frac{n\pi r}{L}\right) + B_n K_0 \left(\frac{n\pi r}{L}\right), \qquad (9.3.47)$$

where I_0 and K_0 are modified Bessel functions of the first and second kind, respectively, of order zero. Because $K_0(x)$ behaves as $-\ln(x)$ as $x \to 0$, we must discard it and our solution in the radial direction becomes $R_n(r) = I_0(n\pi r/L)$. Hence, the product solution is

$$u_n(r,z) = A_n I_0\left(\frac{n\pi r}{L}\right) \sin\left(\frac{n\pi z}{L}\right) \tag{9.3.48}$$

and the general solution is a sum of these particular solutions, namely

$$u(r,z) = \sum_{n=1}^{\infty} A_n I_0\left(\frac{n\pi r}{L}\right) \sin\left(\frac{n\pi z}{L}\right). \tag{9.3.49}$$

Finally, we use the boundary conditions that u(a, z) = V to compute A_n . This condition gives

$$u(a,z) = V = \sum_{n=1}^{\infty} A_n I_0 \left(\frac{n\pi a}{L}\right) \sin\left(\frac{n\pi z}{L}\right)$$
 (9.3.50)

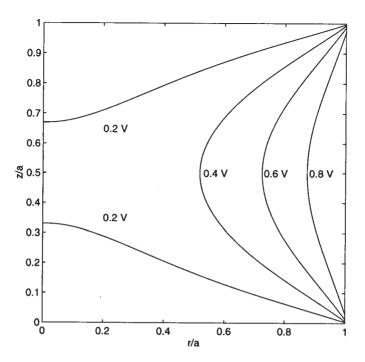


Figure 9.3.4: Potential within a conducting cylinder when the top and bottom have a potential 0 while the lateral side have a potential V.

so that

$$I_0\left(\frac{n\pi a}{L}\right)A_n = \frac{2}{L} \int_0^L V \sin\left(\frac{n\pi z}{L}\right) dz = \frac{2V[1 - (-1)^n]}{n\pi}.$$
 (9.3.51)

Therefore, the final answer is

$$u(r,z) = \frac{4V}{\pi} \sum_{m=1}^{\infty} \frac{I_0[(2m-1)\pi r/L] \sin[(2m-1)\pi z/L]}{(2m-1)I_0[(2m-1)\pi a/L]}.$$
 (9.3.52)

Figure 9.3.4 illustrates the solution (9.3.52) for the case when L=a. Once again, there is a convergence of equipotentials at the corners along the right side. If we had plotted more contours, we would have observed Gibbs phenomena in the solution along the top and bottom of the cylinder.

• Example 9.3.5

Let us find the potential at any point P within a conducting sphere of radius a. At the surface, the potential is held at V_0 in the hemisphere $0 < \theta < \pi/2$ and $-V_0$ for $\pi/2 < \theta < \pi$.

Laplace's equation in spherical coordinates is

$$\frac{\partial}{\partial r} \left(r^2 \frac{\partial u}{\partial r} \right) + \frac{1}{\sin(\theta)} \frac{\partial}{\partial \theta} \left[\sin(\theta) \frac{\partial u}{\partial \theta} \right] = 0, \qquad 0 \le r < a, 0 < \theta < \pi.$$
(9.3.53)

To solve (9.3.53) we use the separation of variables $u(r, \theta) = R(r)\Theta(\theta)$. Substituting into (9.3.53), we have that

$$\frac{1}{R}\frac{d}{dr}\left(r^2\frac{dR}{dr}\right) = -\frac{1}{\sin(\theta)\Theta}\frac{d}{d\theta}\left[\sin(\theta)\frac{d\Theta}{d\theta}\right] = k^2$$
 (9.3.54)

or

$$r^2R'' + 2rR' - k^2R = 0 (9.3.55)$$

and

$$\frac{1}{\sin(\theta)} \frac{d}{d\theta} \left[\sin(\theta) \frac{d\Theta}{d\theta} \right] + k^2 \Theta = 0. \tag{9.3.56}$$

A common substitution replaces θ with $\mu = \cos(\theta)$. Then, as θ varies from 0 to π , μ varies from 1 to -1. With this substitution (9.3.56) becomes

$$\frac{d}{d\mu}\left[(1-\mu^2)\frac{d\Theta}{d\mu}\right] + k^2\Theta = 0. \tag{9.3.57}$$

This is Legendre's equation which we examined in Section 6.4. Consequently, because the solution must remain finite at the poles, $k^2 = n(n+1)$ and

$$\Theta_n(\theta) = P_n(\mu) = P_n[\cos(\theta)], \qquad (9.3.58)$$

where $n = 0, 1, 2, 3, \dots$

Turning to (9.3.55), this equation is the equidimensional or Euler-Cauchy linear differential equation. One method of solving this equation consists of introducing a new independent variable s so that $r = e^s$ or $s = \ln(r)$. Because

$$\frac{d}{dr} = \frac{ds}{dr}\frac{d}{ds} = e^{-s}\frac{d}{ds},\tag{9.3.59}$$

it follows that

$$\frac{d^2}{dr^2} = \frac{d}{dr} \left(e^{-s} \frac{d}{ds} \right) = e^{-s} \frac{d}{ds} \left(e^{-s} \frac{d}{ds} \right) = e^{-2s} \left(\frac{d^2}{ds^2} - \frac{d}{ds} \right). \tag{9.3.60}$$

Substituting into (9.3.55),

$$\frac{d^2R_n}{ds^2} + \frac{dR_n}{ds} - n(n+1)R_n = 0. {(9.3.61)}$$

Equation (9.3.61) is a second-order, constant coefficient ordinary differential equation which has the solution

$$R_n(s) = C_n e^{ns} + D_n e^{-(n+1)s}$$
(9.3.62)

$$R_n(r) = C_n \exp[n \ln(r)] + D_n \exp[-(n+1)\ln(r)]$$
 (9.3.63)

$$= C_n \exp[\ln(r^n)] + D_n \exp[\ln(r^{-1-n})]$$
 (9.3.64)

$$=C_n r^n + D_n r^{-1-n}. (9.3.65)$$

A more convenient form of the solution is

$$R_n(r) = A_n \left(\frac{r}{a}\right)^n + B_n \left(\frac{r}{a}\right)^{-1-n}, \qquad (9.3.66)$$

where $A_n = a^n C_n$ and $B_n = D_n/a^{n+1}$. We introduced the constant a, the radius of the sphere, to simplify future calculations.

Using the results from (9.3.58) and (9.3.66), the solution to Laplace's equation in axisymmetric problems is

$$u(r,\theta) = \sum_{n=0}^{\infty} \left[A_n \left(\frac{r}{a} \right)^n + B_n \left(\frac{r}{a} \right)^{-1-n} \right] P_n[\cos(\theta)]. \tag{9.3.67}$$

In our particular problem we must take $B_n=0$ because the solution becomes infinite at r=0 otherwise. If the problem had involved the domain $a < r < \infty$, then $A_n=0$ because the potential must remain finite as $r \to \infty$.

Finally, we must evaluate A_n . Finding the potential at the surface,

$$u(a,\mu) = \sum_{n=0}^{\infty} A_n P_n(\mu) = \begin{cases} V_0, & 0 < \mu \le 1 \\ -V_0, & -1 \le \mu < 0. \end{cases}$$
 (9.3.68)

Upon examing (9.3.68), it is merely an expansion in Legendre polynomials of the function

$$f(\mu) = \begin{cases} V_0, & 0 < \mu \le 1 \\ -V_0, & -1 \le \mu < 0. \end{cases}$$
 (9.3.69)

Consequently, from (9.3.69),

$$A_n = \frac{2n+1}{2} \int_{-1}^1 f(\mu) P_n(\mu) d\mu. \tag{9.3.70}$$

Because $f(\mu)$ is an odd function, $A_n = 0$ if n is even. When n is odd, however,

$$A_n = (2n+1) \int_0^1 V_0 P_n(\mu) \, d\mu. \tag{9.3.71}$$

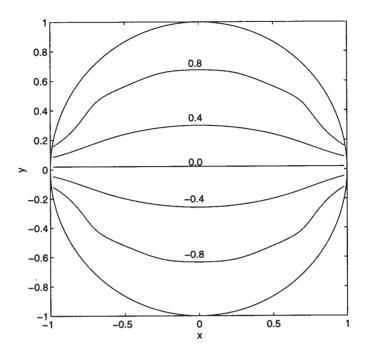


Figure 9.3.5: Electrostatic potential within a conducting sphere when the upper hemispheric surface has the potential 1 and the lower surface has the potential -1.

We can further simplify (9.3.71) by using the relationship that

$$\int_{x}^{1} P_{n}(t) dt = \frac{1}{2n+1} \left[P_{n-1}(x) - P_{n+1}(x) \right], \qquad (9.3.72)$$

where $n \geq 1$. In our problem, then,

$$A_n = \begin{cases} V_0[P_{n-1}(0) - P_{n+1}(0)], & n \text{ odd} \\ 0, & n \text{ even.} \end{cases}$$
 (9.3.73)

This first few terms are $A_1 = 3V_0/2$, $A_3 = -7V_0/8$, and $A_5 = 11V_0/16$.

Figure 9.3.5 illustrates our solution. Here we have the convergence of the equipotentials along the equator and at the surface. The slow rate at which the coefficients are approaching zero suggests that the solution will suffer from Gibbs phenomena along the surface.

• Example 9.3.6

We now find the steady-state temperature field within a metallic sphere of radius a, which we place in direct sunlight and allow to radia-

tively cool. This classic problem, first solved by Rayleigh,⁵ requires the use of spherical coordinates with its origin at the center of sphere and its z-axis pointing toward the sun. With this choice for the coordinate system, the incident sunlight is

$$D(\theta) = \begin{cases} D(0)\cos(\theta), & 0 \le \theta \le \pi/2\\ 0, & \pi/2 \le \theta \le \pi. \end{cases}$$
(9.3.74)

If the heat dissipation takes place at the surface r=a according to Newton's law of cooling and the temperature of the surrounding medium is zero, the solar heat absorbed by the surface dA must balance the Newtonian cooling at the surface plus the energy absorbed into the sphere's interior. This physical relationship is

$$(1 - \rho)D(\theta) dA = \epsilon u(a, \theta) dA + \kappa \frac{\partial u(a, \theta)}{\partial r} dA, \qquad (9.3.75)$$

where ρ is the reflectance of the surface (the albedo), ϵ is the surface conductance or coefficient of surface heat transfer, and κ is the thermal conductivity. Simplifying (9.3.75), we have that

$$\frac{\partial u(a,\theta)}{\partial r} = \frac{1-\rho}{\kappa} D(\theta) - \frac{\epsilon}{\kappa} u(a,\theta)$$
 (9.3.76)

for r=a.

If the sphere has reached thermal equilibrium, Laplace's equation describes the temperature field within the sphere. In the previous example, we showed that the solution to Laplace's equation in axisymmetric problems is

$$u(r,\theta) = \sum_{n=0}^{\infty} \left[A_n \left(\frac{r}{a} \right)^n + B_n \left(\frac{r}{a} \right)^{-1-n} \right] P_n[\cos(\theta)]. \tag{9.3.77}$$

In this problem, $B_n = 0$ because the solution would become infinite at r = 0 otherwise. Therefore,

$$u(r,\theta) = \sum_{n=0}^{\infty} A_n \left(\frac{r}{a}\right)^n P_n[\cos(\theta)]. \tag{9.3.78}$$

Differentiation gives

$$\frac{\partial u}{\partial r} = \sum_{n=0}^{\infty} A_n \frac{nr^{n-1}}{a^n} P_n[\cos(\theta)]. \tag{9.3.79}$$

⁵ Rayleigh, J. W., 1870: On the values of the integral $\int_0^1 Q_n Q_{n'} d\mu$, Q_n , $Q_{n'}$ being Laplace's coefficients of the orders n, n', with application to the theory of radiation. *Philos. Trans. R. Soc.*, London, **160**, 579–590.

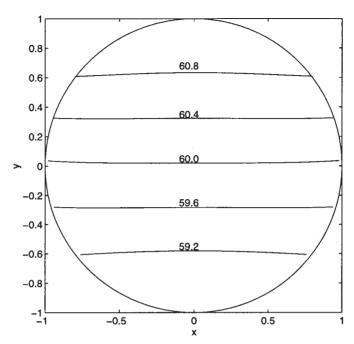


Figure 9.3.6: The difference (in °C) between the temperature field within a blackened iron surface of radius 0.1 m and the surrounding medium when we heat the surface by sunlight and allow it to radiatively cool.

Substituting into the boundary conditions leads to

$$\sum_{n=0}^{\infty} A_n \left(\frac{n}{a} + \frac{\epsilon}{\kappa} \right) P_n[\cos(\theta)] = \left(\frac{1-\rho}{\kappa} \right) D(\theta)$$
 (9.3.80)

or

$$D(\mu) = \sum_{n=0}^{\infty} \left[\frac{n\kappa + \epsilon a}{a(1-\rho)} \right] A_n P_n(\mu) = \sum_{n=0}^{\infty} C_n P_n(\mu),$$
 (9.3.81)

where

$$C_n = \left[\frac{n\kappa + \epsilon a}{a(1-\rho)}\right] A_n \quad \text{and} \quad \mu = \cos(\theta).$$
 (9.3.82)

We determine the coefficients by

$$C_n = \frac{2n+1}{2} \int_{-1}^1 D(\mu) P_n(\mu) d\mu = \frac{2n+1}{2} D(0) \int_{-1}^1 \mu P_n(\mu) d\mu.$$
(9.3.83)

Evaluation of the first few coefficients gives

$$A_0 = \frac{(1-\rho)D(0)}{4\epsilon}, \quad A_1 = \frac{a(1-\rho)D(0)}{2(\kappa+\epsilon a)}, \quad A_2 = \frac{5a(1-\rho)D(0)}{16(2\kappa+\epsilon a)},$$
(9.3.84)

$$A_3 = 0$$
 and $A_4 = -\frac{3a(1-\rho)D(0)}{32(4\kappa + \epsilon a)}$. (9.3.85)

Figure 9.3.6 illustrates the temperature field within the interior of the sphere with $D(0) = 1200 \text{ W/m}^2$, $\kappa = 45 \text{ W/m K}$, $\epsilon = 5 \text{ W/m}^2$ K, $\rho = 0$, and a = 0.1 m. This corresponds to a cast iron sphere with blackened surface in sunlight. The temperature is quite warm with the highest temperature located at the position where the solar radiation is largest; the coolest temperatures are located in the shadow region.

• Example 9.3.7

In this example we will find the potential at any point P which results from a point charge +q placed at z=a on the z-axis when we introduce a conducting, grounded sphere at z=0. See Figure 9.3.7. From the principle of linear superposition, the total potential $u(r,\theta)$ equals the sum of the potential from the point charge and the potential $v(r,\theta)$ due to the induced charge on the sphere

$$u(r,\theta) = \frac{q}{s} + v(r,\theta). \tag{9.3.86}$$

In common with the first term q/s, $v(r,\theta)$ must be a solution of Laplace's equation. In Example 9.3.5 we showed that the general solution to Laplace's equation in axisymmetric problems is

$$v(r,\theta) = \sum_{n=0}^{\infty} \left[A_n \left(\frac{r}{r_0} \right)^n + B_n \left(\frac{r}{r_0} \right)^{-1-n} \right] P_n[\cos(\theta)].$$
 (9.3.87)

Because the solutions must be valid anywhere outside of the sphere, $A_n = 0$; otherwise, the solution would not remain finite as $r \to \infty$. Hence,

$$v(r,\theta) = \sum_{n=0}^{\infty} B_n \left(\frac{r}{r_0}\right)^{-1-n} P_n[\cos(\theta)].$$
 (9.3.88)

We determine the coefficient B_n by the condition that $u(r_0, \theta) = 0$ or

$$\frac{q}{s}\Big|_{\text{on sphere}} + \sum_{n=0}^{\infty} B_n P_n[\cos(\theta)] = 0.$$
 (9.3.89)

We need to expand the first term on the left side of (9.3.89) in terms of Legendre polynomials. From the law of cosines,

$$s = \sqrt{r^2 + a^2 - 2ar\cos(\theta)}. (9.3.90)$$

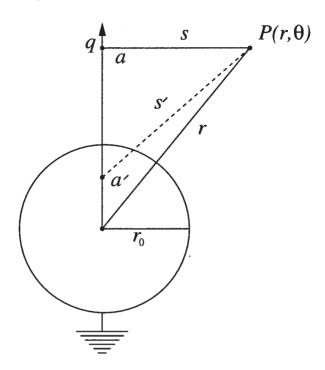


Figure 9.3.7: Point charge +q in the presence of a grounded conducting sphere.

Consequently, if a > r, then

$$\frac{1}{s} = \frac{1}{a} \left[1 - 2\cos(\theta) \frac{r}{a} + \left(\frac{r}{a}\right)^2 \right]^{-1/2}$$
 (9.3.91)

In Section 6.4, we showed that

$$(1 - 2xz + z^2)^{-1/2} = \sum_{n=0}^{\infty} P_n(x)z^n.$$
 (9.3.92)

Therefore,

$$\frac{1}{s} = \frac{1}{a} \sum_{n=0}^{\infty} P_n[\cos(\theta)] \left(\frac{r}{a}\right)^n. \tag{9.3.93}$$

From (9.3.89),

$$\sum_{n=0}^{\infty} \left[\frac{q}{a} \left(\frac{r_0}{a} \right)^n + B_n \right] P_n[\cos(\theta)] = 0.$$
 (9.3.94)

We can only satisfy (9.3.94) if the square-bracketed term vanishes identically so that

$$B_n = -\frac{q}{a} \left(\frac{r_0}{a}\right)^n \tag{9.3.95}$$

On substituting (9.3.95) back into (9.3.88),

$$v(r,\theta) = -\frac{qr_0}{ra} \sum_{n=0}^{\infty} \left(\frac{r_0^2}{ar}\right)^n P_n[\cos(\theta)]. \tag{9.3.96}$$

The physical interpretation of (9.3.96) is as follows. Consider a point, such as a' (see Figure 9.3.7) on the z-axis. If r > a', the expression of 1/s' is

$$\frac{1}{s'} = \frac{1}{r} \sum_{n=0}^{\infty} P_n[\cos(\theta)] \left(\frac{a'}{r}\right)^n, \quad r > a'. \tag{9.3.97}$$

Using (9.3.97), we can rewrite (9.3.96) as

$$v(r,\theta) = -\frac{qr_0}{as'},$$
 (9.3.98)

if we set $a' = r_0^2/a$. Our final result is then

$$u(r,\theta) = \frac{q}{s} - \frac{q'}{s'},$$
 (9.3.99)

provided that q' equals r_0q/a . In other words, when we place a grounded conducting sphere near a point charge +q, it changes the potential in the same manner as would a point charge of the opposite sign and magnitude $q' = r_0q/a$, placed at the point $a' = r_0^2/a$. The charge q' is the image of q.

Figure 9.3.8 illustrates the solution (9.3.96). Because the charge is located above the sphere for any fixed r, the electrostatic potential is largest at the point $\theta = 0$ and weakest at $\theta = \pi$.

• Example 9.3.8: Poisson's integral formula

In this example we find the solution to Laplace's equation within a unit disc. The problem may be posed as

$$\frac{\partial^2 u}{\partial r^2} + \frac{1}{r} \frac{\partial u}{\partial r} + \frac{1}{r^2} \frac{\partial^2 u}{\partial \varphi^2} = 0, \quad 0 \le r < 1, 0 \le \varphi \le 2\pi$$
 (9.3.100)

with the boundary condition $u(1,\varphi) = f(\varphi)$.

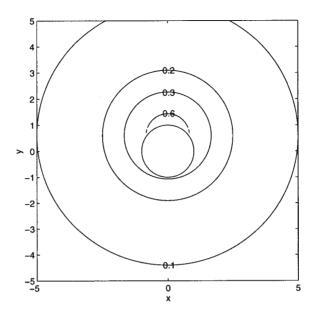


Figure 9.3.8: Electrostatic potential outside of a grounded conducting sphere in the presence of a point charge located at $a/r_0 = 2$. Contours are in units of q/r_0 .

We begin by assuming the separable solution $u(r,\varphi)=R(r)\Phi(\varphi)$ so that

$$\frac{r^2R'' + rR'}{R} = -\frac{\Phi''}{\Phi} = k^2. \tag{9.3.101}$$

The solution to $\Phi'' + k^2 \Phi = 0$ is

$$\Phi(\varphi) = A\cos(k\varphi) + B\sin(k\varphi). \tag{9.3.102}$$

The solution to R(r) is

$$R(r) = Cr^k + Dr^{-k}. (9.3.103)$$

Because the solution must be bounded for all r and periodic is φ , we must take D=0 and k=n, where $n=0,1,2,3,\ldots$ Then, the most general solution is

$$u(r,\varphi) = \frac{1}{2}a_0 + \sum_{n=1}^{\infty} \left[a_n \cos(n\varphi) + b_n \sin(n\varphi) \right] r^n, \qquad (9.3.104)$$

where a_n and b_n are chosen to satisfy

$$u(1,\varphi) = f(\varphi) = \frac{1}{2}a_0 + \sum_{n=1}^{\infty} a_n \cos(n\varphi) + b_n \sin(n\varphi).$$
 (9.3.105)

Because

$$a_n = \frac{1}{\pi} \int_{-\pi}^{\pi} f(\varphi) \cos(n\varphi) d\varphi, \quad b_n = \frac{1}{\pi} \int_{-\pi}^{\pi} f(\varphi) \sin(n\varphi) d\varphi,$$
(9.3.106)

we may write $u(r,\varphi)$ as

$$u(r,\varphi) = \frac{1}{\pi} \int_{-\pi}^{\pi} f(\varphi) \left\{ \frac{1}{2} + \sum_{n=1}^{\infty} r^n \cos[n(\theta - \varphi)] \right\} d\theta.$$
 (9.3.107)

If we let $\alpha = \theta - \varphi$ and $z = r[\cos(\alpha) + i\sin(\alpha)]$, then

$$\sum_{n=0}^{\infty} r^n \cos(n\alpha) = \operatorname{Re}\left(\sum_{n=0}^{\infty} z^n\right) = \operatorname{Re}\left(\frac{1}{1-z}\right) \quad (9.3.108)$$

$$= \operatorname{Re}\left[\frac{1}{1 - r\cos(\alpha) - ir\sin(\alpha)}\right] \quad (9.3.109)$$

$$= \operatorname{Re} \left[\frac{1 - r \cos(\alpha) + i r \sin(\alpha)}{1 - 2r \cos(\alpha) + r^2} \right] \quad (9.3.110)$$

for all r such that |r| < 1. Consequently,

$$\sum_{n=0}^{\infty} r^n \cos(n\alpha) = \frac{1 - r \cos(\alpha)}{1 - 2r \cos(\alpha) + r^2}$$
 (9.3.111)

$$\frac{1}{2} + \sum_{n=1}^{\infty} r^n \cos(n\alpha) = \frac{1 - r \cos(\alpha)}{1 - 2r \cos(\alpha) + r^2} - \frac{1}{2}$$
 (9.3.112)

$$=\frac{1}{2}\frac{1-r^2}{1-2r\cos(\alpha)+r^2}.$$
 (9.3.113)

Substituting (9.3.113) into (9.3.107), we finally have that

$$u(r,\varphi) = \frac{1}{2\pi} \int_{-\pi}^{\pi} f(\varphi) \frac{1 - r^2}{1 - 2r\cos(\theta - \varphi) + r^2} d\theta.$$
 (9.3.114)

This solution to Laplace's equation within the unit circle is referred to as Poisson's integral formula.⁶

⁶ Poisson, S. D., 1820: Mémoire sur la manière d'exprimer les fonctions par des séries de quantités périodiques, et sur l'usage de cette transformation dans la résolution de différens problèmes. *J. École Polytech.*, 18, 417-489.

Problems

Solve Laplace's equation over the rectangular region 0 < x < a, 0 < y < b with the following boundary conditions:

1.
$$u(x,0) = u(x,b) = u(a,y) = 0, u(0,y) = 1$$

2.
$$u(x,0) = u(0,y) = u(a,y) = 0, u(x,b) = x$$

3.
$$u(x,0) = u(0,y) = u(a,y) = 0, u(x,b) = x - a$$

4.
$$u(x,0) = u(0,y) = u(a,y) = 0,$$

$$u(x,b) = \begin{cases} 2x/a, & 0 < x < a/2 \\ 2(a-x)/a, & a/2 < x < a \end{cases}$$

5.
$$u_x(0,y) = u(a,y) = u(x,0) = 0, u(x,b) = 1$$

6.
$$u_y(x,0) = u(x,b) = u(a,y) = 0, u(0,y) = 1$$

7.
$$u_{\nu}(x,0) = u_{\nu}(x,b) = 0, u(0,y) = u(a,y) = 1$$

8.
$$u_x(a,y) = u_y(x,b) = 0, u(0,y) = u(x,0) = 1$$

9.
$$u_v(x,0) = u(x,b) = 0, u(0,y) = u(a,y) = 1$$

10.
$$u(a, y) = u(x, b) = 0, u(0, y) = u(x, 0) = 1$$

11.
$$u_x(0,y) = 0, u(a,y) = u(x,0) = u(x,b) = 1$$

12.
$$u_x(0, y) = u_x(a, y) = 0, u(x, b) = u_1,$$

$$u(x, 0) = \begin{cases} f(x), & 0 < x < \alpha \\ 0, & \alpha < x < a \end{cases}$$

13. Variations in the earth's surface temperature can arise as a result of topographic undulations and the altitude dependence of the atmospheric temperature. These variations, in turn, affect the temperature within the solid earth. To show this, solve Laplace's equation with the surface boundary condition that

$$u(x,0) = T_0 + \Delta T \cos(2\pi x/\lambda),$$

where λ is the wavelength of the spatial temperature variation. What must be the condition on u(x, y) as we go towards the center of the earth (i.e., $y \to \infty$)?

14. Tóth⁷ generalized his earlier analysis of groundwater in an aquifer when the water table follows the topography. Find the groundwater potential if it varies as

$$u(x, z_0) = g[z_0 + cx + a\sin(bx)]$$

at the surface $y=z_0$ while $u_x(0,y)=u_x(L,y)=u_y(x,0)=0$, where g is the acceleration due to gravity. Assume that $bL \neq n\pi$, where $n=1,2,3,\ldots$

15. Solve

$$\frac{\partial^2 u}{\partial r^2} + \frac{1}{r} \frac{\partial u}{\partial r} + \frac{\partial^2 u}{\partial z^2} = 0, \quad 0 \le r < a, -L < z < L$$

with

$$u(a,z) = 0$$
 and $\frac{\partial u(r,-L)}{\partial z} = \frac{\partial u(r,L)}{\partial z} = 1$.

16. Solve

$$\frac{\partial^2 u}{\partial r^2} + \frac{1}{r} \frac{\partial u}{\partial r} + \frac{\partial^2 u}{\partial z^2} = 0, \quad 0 \leq r < a, 0 < z < h$$

with

$$\frac{\partial u(a,z)}{\partial r} = u(r,h) = 0$$

and

$$\frac{\partial u(r,0)}{\partial z} = \begin{cases} 1, & 0 \le r < r_0 \\ 0, & r_0 < r < a. \end{cases}$$

17. Solve

$$\frac{\partial^2 u}{\partial r^2} + \frac{1}{r} \frac{\partial u}{\partial r} + \frac{\partial^2 u}{\partial z^2} = 0, \quad 0 \le r < 1, 0 < z < d$$

with

$$\frac{\partial u(1,z)}{\partial r} = \frac{\partial u(r,0)}{\partial z} = 0$$

and

$$u(r,d) = \begin{cases} -1, & 0 \le r < a, & b < r < 1 \\ 1/(b^2 - a^2) - 1, & a < r < b. \end{cases}$$

⁷ Tóth, J., J. Geophys. Res., 68, 4795-4812, 1963, copyright by the American Geophysical Union.

18. Solve

$$\frac{\partial^2 u}{\partial r^2} + \frac{1}{r} \frac{\partial u}{\partial r} - \frac{u}{r^2} + \frac{\partial^2 u}{\partial z^2} = 0, \quad 0 \le r < a, 0 < z < h$$

with

$$u(r,0) = u(a,z) = 0$$
 and $\frac{\partial u(r,h)}{\partial z} = Ar$.

19. Solve

$$\frac{\partial^2 u}{\partial r^2} + \frac{1}{r} \frac{\partial u}{\partial r} - \frac{u}{r^2} + \frac{\partial^2 u}{\partial z^2} = 0, \quad 0 \leq r < a, 0 < z < 1$$

with

$$u(r,0) = u(r,1) = 0$$
 and $u(a,z) = z$.

20. Solve

$$\frac{\partial^2 u}{\partial r^2} + \frac{1}{r} \frac{\partial u}{\partial r} - \frac{u}{r^2} + \frac{\partial^2 u}{\partial z^2} = 0, \quad 0 \le r < a, 0 < z < h$$

with

$$\frac{\partial u(a,z)}{\partial r} = u(r,0) = 0$$
 and $\frac{\partial u(r,h)}{\partial z} = r$.

21. Solve⁸

$$\frac{\partial^2 u}{\partial r^2} + \frac{1}{r} \frac{\partial u}{\partial r} + \frac{\partial^2 u}{\partial z^2} - \frac{\partial u}{\partial z} = 0, \quad 0 \le r < 1, 0 < z < \infty$$

with the boundary conditions

$$\lim_{r \to 0} |u(r,z)| < \infty, \qquad \frac{\partial u(1,z)}{\partial r} = -Bu(1,z), \qquad z > 0,$$

and

$$u(r,0) = 1,$$
 $\lim_{z \to \infty} |u(r,z)| < \infty,$ $0 \le r < 1,$

where B is a constant.

⁸ Reprinted from *Int. J. Heat Mass Transfer*, **19**, Kern, J., and J. O. Hansen, Transient heat conduction in cylindrical systems with an axially moving boundary, 707–714, ©1976, with kind permission from Elsevier Science Ltd., The Boulevard, Langford Lane, Kidlington OX5 1GB, UK.

- 22. Find the steady-state temperature within a sphere of radius a if the temperature along its surface is maintained at the temperature $u(a, \theta) = 100[\cos(\theta) \cos^5(\theta)]$.
- 23. Find the steady-state temperature within a sphere if the upper half of the exterior surface at radius a is maintained at the temperature 100 while the lower half is maintained at the temperature 0.
- 24. The surface of a sphere of radius a has a temperature of zero everywhere except in a spherical cap at the north pole (defined by the cone $\theta = \alpha$) where it equals T_0 . Find the steady-state temperature within the sphere.
- 25. Using the relationship

$$\int_0^{2\pi} \frac{d\varphi}{1 - b \cos(\varphi)} = \frac{2\pi}{\sqrt{1 - b^2}}, \qquad |b| < 1$$

and Poisson's integral formula, find the solution to Laplace's equation within a unit disc if $u(1, \varphi) = f(\varphi) = T_0$, a constant.

9.4 THE SOLUTION OF LAPLACE'S EQUATION ON THE UPPER HALF-PLANE

In this section we shall use Fourier integrals and convolution to find the solution of Laplace's equation on the upper half-plane y > 0. We require that the solution remains bounded over the entire domain and specify it along the x-axis, u(x,0) = f(x). Under these conditions, we can take the Fourier transform of Laplace's equation and find that

$$\int_{-\infty}^{\infty} \frac{\partial^2 u}{\partial x^2} e^{-i\omega x} dx + \int_{-\infty}^{\infty} \frac{\partial^2 u}{\partial y^2} e^{-i\omega x} dx = 0.$$
 (9.4.1)

If everything is sufficiently differentiable, we may successively integrate by parts the first integral in (9.4.1) which yields

$$\int_{-\infty}^{\infty} \frac{\partial^2 u}{\partial x^2} e^{-i\omega x} dx = \frac{\partial u}{\partial x} e^{-i\omega x} \Big|_{-\infty}^{\infty} + i\omega \int_{-\infty}^{\infty} \frac{\partial u}{\partial x} e^{-i\omega x} dx \qquad (9.4.2)$$

$$= i\omega \ u(x, y) e^{-i\omega x} \Big|_{-\infty}^{\infty} - \omega^2 \int_{-\infty}^{\infty} u(x, y) e^{-i\omega x} dx$$

$$= -\omega^2 \mathcal{U}(\omega, y), \qquad (9.4.4)$$

where

$$\mathcal{U}(\omega, y) = \int_{-\infty}^{\infty} u(x, y) e^{-i\omega x} dx.$$
 (9.4.5)

The second integral becomes

$$\int_{-\infty}^{\infty} \frac{\partial^2 u}{\partial y^2} e^{-i\omega x} dx = \frac{d^2}{dy^2} \left[\int_{-\infty}^{\infty} u(x, y) e^{-i\omega x} dx \right] = \frac{d^2 \mathcal{U}(\omega, y)}{dy^2} \quad (9.4.6)$$

along with the boundary condition that

$$F(\omega) = \mathcal{U}(\omega, 0) = \int_{-\infty}^{\infty} f(x)e^{-i\omega x} dx.$$
 (9.4.7)

Consequently we have reduced Laplace's equation, a partial differential equation, to an ordinary differential equation in y, where ω is merely a parameter:

$$\frac{d^2\mathcal{U}(\omega, y)}{du^2} - \omega^2\mathcal{U}(\omega, y) = 0, \tag{9.4.8}$$

with the boundary condition $\mathcal{U}(\omega,0)=F(\omega)$. The solution to (9.4.8) is

$$\mathcal{U}(\omega, y) = A(\omega)e^{|\omega|y} + B(\omega)e^{-|\omega|y}, \quad y \ge 0.$$
 (9.4.9)

We must discard the $e^{|\omega|y}$ term because it becomes unbounded as we go to infinity along the y-axis. The boundary condition results in $B(\omega) = F(\omega)$. Consequently,

$$\mathcal{U}(\omega, y) = F(\omega)e^{-|\omega|y}. \tag{9.4.10}$$

The inverse of the Fourier transform $e^{-|\omega|y}$ equals

$$\frac{1}{2\pi} \int_{-\infty}^{\infty} e^{-|\omega|y} e^{i\omega x} d\omega = \frac{1}{2\pi} \int_{-\infty}^{0} e^{\omega y} e^{i\omega x} d\omega + \frac{1}{2\pi} \int_{0}^{\infty} e^{-\omega y} e^{i\omega x} d\omega
= \frac{1}{2\pi} \int_{0}^{\infty} e^{-\omega y} e^{-i\omega x} d\omega + \frac{1}{2\pi} \int_{0}^{\infty} e^{-\omega y} e^{i\omega x} d\omega
= \frac{1}{\pi} \int_{0}^{\infty} e^{-\omega y} \cos(\omega x) d\omega
= \frac{1}{\pi} \left\{ \frac{\exp(-\omega y)}{x^2 + y^2} \left[-y \cos(\omega x) + x \sin(\omega x) \right] \right\} \Big|_{0}^{\infty}$$
(9.4.14)
$$= \frac{1}{\pi} \frac{y}{x^2 + y^2}.$$
(9.4.15)

Furthermore, because (9.4.10) is a convolution of two Fourier transforms, its inverse is

$$u(x,y) = \frac{1}{\pi} \int_{-\infty}^{\infty} \frac{yf(t)}{(x-t)^2 + y^2} dt.$$
 (9.4.16)

Equation (9.4.16) is Poisson's integral formula⁹ for the half-plane y > 0 or Schwarz' integral formula.¹⁰

• Example 9.4.1

As an example, let u(x,0) = 1 if |x| < 1 and u(x,0) = 0 otherwise. Then,

$$u(x,y) = \frac{1}{\pi} \int_{-1}^{1} \frac{y}{(x-t)^2 + y^2} dt$$
 (9.4.17)
= $\frac{1}{\pi} \left[\tan^{-1} \left(\frac{1-x}{y} \right) + \tan^{-1} \left(\frac{1+x}{y} \right) \right].$ (9.4.18)

Problems

Find the solution to Laplace's equation in the upper half-plane for the following boundary conditions:

1.

$$u(x,0) = \begin{cases} 1, & 0 < x < 1 \\ 0, & \text{otherwise} \end{cases}$$

2.

$$u(x,0) = \begin{cases} 1, & x > 0 \\ -1, & x < 0 \end{cases}$$

3.

$$u(x,0) = \begin{cases} T_0, & x < 0 \\ 0, & x > 0 \end{cases}$$

4.

$$u(x,0) = \begin{cases} 2T_0, & x < -1 \\ T_0, & -1 < x < 1 \\ 0, & x > 1 \end{cases}$$

⁹ Poisson, S. D., 1823: Suite du mémoire sur les intégrales définies et sur la sommation des séries. *J. École Polytech.*, **19**, 404–509. See pg. 462.

 $^{^{10}}$ Schwarz, H. A., 1870: Über die Integration der partiellen Differentialgleichung $\partial^2 u/\partial x^2 + \partial^2 u/\partial y^2 = 0$ für die Fläche eines Kreises, Vierteljahrsschr. Naturforsch. Ges. Zürich, 15, 113–128.

5.

$$u(x,0) = \begin{cases} T_0, & -1 < x < 0 \\ T_0 + (T_1 - T_0)x, & 0 < x < 1 \\ 0, & \text{otherwise} \end{cases}$$

6.

$$u(x,0) = \begin{cases} T_0, & x < a_1 \\ T_1, & a_1 < x < a_2 \\ T_2, & a_2 < x < a_3 \\ \vdots & \vdots \\ T_n, & a_n < x \end{cases}$$

9.5 POISSON'S EQUATION ON A RECTANGLE

Poisson's equation¹¹ is Laplace's equation with a source term:

$$\frac{\partial^2 u}{\partial x^2} + \frac{\partial^2 u}{\partial y^2} = f(x, y). \tag{9.5.1}$$

It arises in such diverse areas as groundwater flow, electromagnetism, and potential theory. Let us solve it if u(0,y) = u(x,0) = u(x,0) = u(x,b) = 0.

We begin by solving a similar partial differential equation:

$$\frac{\partial^2 u}{\partial x^2} + \frac{\partial^2 u}{\partial y^2} = \lambda u, \qquad 0 < x < a, 0 < y < b$$
 (9.5.2)

by separation of variables. If u(x, y) = X(x)Y(y), then

$$\frac{X''}{X} + \frac{Y''}{Y} = \lambda. \tag{9.5.3}$$

Because we must satisfy the boundary conditions that X(0) = X(a) = Y(0) = Y(b) = 0, we have the following eigenfunction solutions:

$$X_n(x) = \sin\left(\frac{n\pi x}{a}\right), \qquad Y_m(x) = \sin\left(\frac{m\pi y}{b}\right)$$
 (9.5.4)

with $\lambda_{nm} = -n^2\pi^2/a^2 - m^2\pi^2/b^2$; otherwise, we would only have trivial solutions. The corresponding particular solutions are

$$u_{nm} = A_{nm} \sin\left(\frac{n\pi x}{a}\right) \sin\left(\frac{m\pi y}{b}\right),$$
 (9.5.5)

¹¹ Poisson, S. D., 1813: Remarques sur une équation qui se présente dans la théorie des attractions des sphéroïdes. *Nouv. Bull. Soc. Philomath. Paris*, 3, 388-392.




Figure 9.5.1: Siméon-Denis Poisson (1781-1840) was a product as well as a member of the French scientific establishment of his day. Educated at the École Polytechnique, he devoted his life to teaching, both in the classroom and with administrative duties, and to scientific research. Poisson's equation dates from 1813 when Poisson sought to extend Laplace's work on gravitational attraction. (Portrait courtesy of the Archives de l'Académie des sciences, Paris.)

where n = 1, 2, 3, ... and m = 1, 2, 3, ...

For a fixed y, we can expand f(x, y) in the half-range Fourier sine series:

$$f(x,y) = \sum_{n=1}^{\infty} A_n(y) \sin\left(\frac{n\pi x}{a}\right), \qquad (9.5.6)$$

where

$$A_n(y) = \frac{2}{a} \int_0^a f(x, y) \sin\left(\frac{n\pi x}{a}\right) dx. \tag{9.5.7}$$

However, we can also expand $A_n(y)$ in a half-range Fourier sine series:

$$A_n(y) = \sum_{m=1}^{\infty} a_{nm} \sin\left(\frac{m\pi y}{b}\right), \qquad (9.5.8)$$

where

$$a_{nm} = \frac{2}{b} \int_0^b A_n(y) \sin\left(\frac{m\pi y}{b}\right) dy$$

$$= \frac{4}{ab} \int_0^b \int_0^a f(x, y) \sin\left(\frac{n\pi x}{a}\right) \sin\left(\frac{m\pi y}{b}\right) dx dy$$
 (9.5.10)

and

$$f(x,y) = \sum_{n=1}^{\infty} \sum_{m=1}^{\infty} a_{nm} \sin\left(\frac{n\pi x}{a}\right) \sin\left(\frac{m\pi y}{b}\right). \tag{9.5.11}$$

In other words, we have reexpressed f(x, y) in terms of a double Fourier series.

Because (9.5.2) must hold for each particular solution,

$$\frac{\partial^2 u_{nm}}{\partial x^2} + \frac{\partial^2 u_{nm}}{\partial y^2} = \lambda_{nm} u_{nm} = a_{nm} \sin\left(\frac{n\pi x}{a}\right) \sin\left(\frac{m\pi y}{b}\right), \quad (9.5.12)$$

if we now associate (9.5.1) with (9.5.2). Therefore, the solution to Poisson's equation on a rectangle where the boundaries are held at zero is the double Fourier series:

$$u(x,y) = -\sum_{n=1}^{\infty} \sum_{m=1}^{\infty} \frac{a_{nm}}{n^2 \pi^2 / a^2 + m^2 \pi^2 / b^2} \sin\left(\frac{n\pi x}{a}\right) \sin\left(\frac{m\pi y}{b}\right). \tag{9.5.13}$$

Problems

1. The equation

$$\frac{\partial^2 u}{\partial x^2} + \frac{\partial^2 u}{\partial y^2} = -\frac{R}{T}, \qquad -a < x < a, -b < y < b$$

describes the hydraulic potential (elevation of the water table) u(x, y) within a rectangular island on which a recharging well is located at (0, 0). Here R is the rate of recharging and T is the product of the hydraulic conductivity and aquifer thickness. If the water table is at sea level around the island so that u(-a, y) = u(a, y) = u(x, -b) = u(x, b) = 0, find u(x, y) everywhere in the island. [Hint: Use symmetry and redo

the above analysis with the boundary conditions: $u_x(0,y) = u(a,y) = u_y(x,0) = u(x,b) = 0$.]

2. Let us apply the same approach that we used to find the solution of Poisson's equation on a rectangle to solve the axisymmetric Poisson equation inside a circular cylinder

$$\frac{1}{r}\frac{\partial}{\partial r}\left(r\frac{\partial u}{\partial r}\right) + \frac{\partial^2 u}{\partial z^2} = f(r,z), \qquad 0 \le r < a, -b < z < b$$

subject to the boundary conditions

$$\lim_{r \to 0} |u(r,z)| < \infty, \qquad u(a,z) = 0, \qquad -b < z < b$$

and

$$u(r, -b) = u(r, b) = 0,$$
 $0 \le r < a.$

Step 1. Replace the original problem with

$$\frac{1}{r}\frac{\partial}{\partial r}\left(r\frac{\partial u}{\partial r}\right) + \frac{\partial^2 u}{\partial z^2} = \lambda u, \qquad 0 \le r < a, -b < z < b$$

subject to the same boundary conditions. Use separation of variables to show that the solution to this new problem is

$$u_{nm}(r,z) = A_{nm}J_0\left(k_n\frac{r}{a}\right)\cos\left[\frac{\left(m+\frac{1}{2}\right)\pi z}{b}\right],$$

where k_n is the nth zero of $J_0(k) = 0$, $n = 1, 2, 3, \ldots$ and $m = 0, 1, 2, \ldots$

Step 2. Show that f(r, z) can be expressed as

$$f(r,z) = \sum_{n=1}^{\infty} \sum_{m=0}^{\infty} a_{nm} J_0\left(k_n \frac{r}{a}\right) \cos\left[\frac{\left(m + \frac{1}{2}\right)\pi z}{b}\right],$$

where

$$a_{nm} = \frac{2}{a^2 b J_1^2(k_n)} \int_{-b}^{b} \int_{0}^{a} f(r, z) J_0\left(k_n \frac{r}{a}\right) \cos\left[\frac{\left(m + \frac{1}{2}\right) \pi z}{b}\right] r \, dr \, dz.$$

Step 3. Show that the general solution is

$$u(r,z) = -\sum_{n=1}^{\infty} \sum_{m=0}^{\infty} a_{nm} \frac{J_0(k_n r/a) \cos\left[\left(m + \frac{1}{2}\right) \pi z/b\right]}{(k_n/a)^2 + \left[\left(m + \frac{1}{2}\right) \pi/b\right]^2}.$$

9.6 THE LAPLACE TRANSFORM METHOD

Laplace transforms are useful in solving Laplace's or Poisson's equation over a semi-infinite strip. The following problem illustrates this technique.

Let us solve Poisson's equation within an semi-infinite circular cylinder

$$\frac{1}{r}\frac{\partial}{\partial r}\left(r\frac{\partial u}{\partial r}\right) + \frac{\partial^2 u}{\partial z^2} = \frac{2}{b}n(z)\delta(r-b) \quad 0 \le r < a, 0 < z < \infty \quad (9.6.1)$$

subject to the boundary conditions

$$u(r,0) = 0$$
 and $\lim_{z \to \infty} |u(r,z)| < \infty$, $0 \le r < a$ (9.6.2)

and

$$u(a, z) = 0,$$
 $0 < z < \infty,$ (9.6.3)

where 0 < b < a. This problem gives the electrostatic potential within a semi-infinite cylinder of radius a that is grounded and has the charge density of n(z) within an infinitesimally thin shell located at r = b.

Because the domain is semi-infinite in the z direction, we introduce the Laplace transform

$$U(r,s) = \int_0^\infty u(r,z) e^{-sz} dz.$$
 (9.6.4)

Thus, taking the Laplace transform of (9.6.1), we have that

$$\frac{1}{r}\frac{d}{dr}\left[r\frac{dU(r,s)}{dr}\right] + s^2U(r,s) - su(r,0) - u_z(r,0) = \frac{2}{b}N(s)\delta(r-b).$$
(9.6.5)

Although u(r,0) = 0, $u_z(r,0)$ is unknown and we denote its value by f(r). Therefore, (9.6.5) becomes

$$\frac{1}{r}\frac{d}{dr}\left[r\frac{dU(r,s)}{dr}\right] + s^2U(r,s) = f(r) + \frac{2}{b}N(s)\delta(r-b), \quad 0 \le r < a$$

$$(9.6.6)$$

with $\lim_{r\to 0} |U(r,s)| < \infty$ and U(a,s) = 0.

To solve (9.6.6) we first assume that we can rewrite f(r) as the Fourier-Bessel series:

$$f(r) = \sum_{n=1}^{\infty} A_n J_0(k_n r/a), \qquad (9.6.7)$$

where k_n is the *n*th root of the $J_0(k) = 0$ and

$$A_n = \frac{2}{a^2 J_1^2(k_n)} \int_0^a f(r) J_0(k_n r/a) r \, dr. \tag{9.6.8}$$

Similarly, the expansion for the delta function is

$$\delta(r-b) = \frac{2b}{a^2} \sum_{n=1}^{\infty} \frac{J_0(k_n b/a) J_0(k_n r/a)}{J_1^2(k_n)},$$
 (9.6.9)

because

$$\int_0^a \delta(r-b)J_0(k_nr/a)\,r\,dr = b\,J_0(k_nb/a). \tag{9.6.10}$$

Why we have chosen this particular expansion will become apparent shortly.

Thus, (9.6.6) may be rewritten as

$$\frac{1}{r}\frac{d}{dr}\left[r\frac{dU(r,s)}{dr}\right] + s^2U(r,s) = \frac{2}{a^2}\sum_{n=1}^{\infty} \frac{2N(s)J_0(k_nb/a) + a_k}{J_1^2(k_n)}J_0(k_nr/a),$$
(9.6.11)

where $a_k = \int_0^a f(r) J_0(k_n r/a) r dr$. The form of the right side of (9.6.11) suggests that we seek solutions of the form

$$U(r,s) = \sum_{n=1}^{\infty} B_n J_0(k_n r/a), \qquad 0 \le r < a.$$
 (9.6.12)

We now understand why we rewrote the right side of (9.6.6) as a Fourier-Bessel series; the solution U(r,s) automatically satisfies the boundary condition U(a, s) = 0. Substituting (9.6.12) into (9.6.11), we find that

$$U(r,s) = \frac{2}{a^2} \sum_{n=1}^{\infty} \frac{2N(s)J_0(k_nb/a) + a_k}{(s^2 - k_n^2/a^2)J_1^2(k_n)} J_0(k_nr/a), \qquad 0 \le r < a.$$
(9.6.13)

We have not yet determined a_k . Note, however, that in order for the inverse of (9.6.13) not to grow as $e^{k_n z/a}$, the numerator must vanish when $s = k_n/a$. Thus, $a_k = -2N(k_n/a)J_0(k_nb/a)$ and

$$U(r,s) = \frac{4}{a^2} \sum_{n=1}^{\infty} \frac{[N(s) - N(k_n/a)]J_0(k_nb/a)}{(s^2 - k_n^2/a^2)J_1^2(k_n)} J_0(k_nr/a), \quad 0 \le r < a.$$
(9.6.14)

The inverse of U(r,s) then follows directly from simple inversions, the convolution theorem, and the definition of the Laplace transform. The final solution is

$$u(r,z) = \frac{2}{a} \sum_{n=1}^{\infty} \frac{J_0(k_n b/a) J_0(k_n r/a)}{k_n J_1^2(k_n)} \times \left[\int_0^z n(\tau) e^{k_n (z-\tau)/a} d\tau - \int_0^z n(\tau) e^{-k_n (z-\tau)/a} d\tau - \int_0^\infty n(\tau) e^{-k_n \tau/a} e^{k_n z/a} d\tau + \int_0^\infty n(\tau) e^{-k_n \tau/a} e^{-k_n z/a} d\tau \right]$$

$$= \frac{2}{a} \sum_{n=1}^{\infty} \frac{J_0(k_n b/a) J_0(k_n r/a)}{k_n J_1^2(k_n)} \times \left[\int_0^\infty n(\tau) e^{-k_n (z+\tau)/a} d\tau - \int_0^z n(\tau) e^{-k_n (z-\tau)/a} d\tau - \int_z^\infty n(\tau) e^{-k_n (\tau-z)/a} d\tau \right].$$

$$(9.6.16)$$

Problems

1. Use Laplace transforms to solve

$$\frac{\partial^2 u}{\partial x^2} + \frac{\partial^2 u}{\partial y^2} = 0, \qquad 0 < x < \infty, 0 < y < a$$

subject to the boundary conditions

$$u(0,y) = 1,$$
 $\lim_{x \to \infty} |u(x,y)| < \infty,$ $0 < y < a$

and

$$u(x,0) = u(x,a) = 0, \qquad 0 < x < \infty.$$

2. Use Laplace transforms to solve

$$\frac{1}{r}\frac{\partial}{\partial r}\left(r\frac{\partial u}{\partial r}\right) + \frac{\partial^2 u}{\partial z^2} = 0, \quad 0 \le r < a, 0 < z < \infty$$

subject to the boundary conditions

$$u(r,0) = 1,$$
 $\lim_{z \to \infty} |u(r,z)| < \infty,$ $0 < r < a$

and

$$\lim_{r \to 0} |u(r,z)| < \infty \quad \text{and} \quad u(a,z) = 0, \qquad 0 < z < \infty.$$

9.7 NUMERICAL SOLUTION OF LAPLACE'S EQUATION

As in the case of the heat and wave equations, numerical methods can be used to solve elliptic partial differential equations when analytic techniques fail or are too cumbersome. They are also employed when the domain differs from simple geometries.

The numerical analysis of an elliptic partial differential equation begins by replacing the continuous partial derivatives by finite-difference formulas. Employing centered differencing,

$$\frac{\partial^2 u}{\partial x^2} = \frac{u_{m+1,n} - 2u_{m,n} + u_{m-1,n}}{(\Delta x)^2} + O[(\Delta x)^2]$$
 (9.7.1)

and

$$\frac{\partial^2 u}{\partial y^2} = \frac{u_{m,n+1} - 2u_{m,n} + u_{m,n-1}}{(\Delta y)^2} + O[(\Delta y)^2], \tag{9.7.2}$$

where $u_{m,n}$ denote the solution value at the grid point m, n. If $\Delta x = \Delta y$, Laplace's equation becomes the difference equation

$$u_{m+1,n} + u_{m-1,n} + u_{m,n+1} + u_{m,n-1} - 4u_{m,n} = 0. (9.7.3)$$

Thus, we must now solve a set of simultaneous linear equations that yield the value of the solution at each grid point.

The solution of (9.7.3) is best done using techniques developed by algebraist. Later on, in Chapter 11, we will show that a very popular method for directly solving systems of linear equations is Gaussian elimination. However, for many grids at a reasonable resolution, the number of equations are generally in the tens of thousands. Because most of the coefficients in the equations are zero, Gaussian elimination is unsuitable, both from the point of view of computational expense and accuracy. For this reason alternative methods have been developed that generally use successive corrections or iterations. The most common of these point iterative methods are the Jacobi method, unextrapolated Liebmann or Gauss-Seidel method, and extrapolated Liebmann or successive over-relaxation (SOR). None of these approaches is completely satisfactory because of questions involving convergence and efficiency. Because of its simplicity we will focus on the Gauss-Seidel method.

We may illustrate the Gauss-Seidel method by considering the system:

$$10x + y + z = 39 (9.7.4)$$

$$2x + 10y + z = 51 \tag{9.7.5}$$

$$2x + 2y + 10z = 64. (9.7.6)$$

An important aspect of this system is the dominance of the coefficient of x in the first equation of the set and that the coefficients of y and z are dominant in the second and third equations, respectively.

The Gauss-Seidel method may be outlined as follow:

- Assign an initial value for each unknown variable. If possible, make a good first guess. If not, any arbitrarily selected values may be chosen. The initial value will not affect the convergence but will affect the number of iterations until convergence.
- Starting with (9.7.4), solve that equation for a new value of the unknown which has the largest coefficient in that equation, using the assumed values for the other unknowns.
- Go to (9.7.5) and employ the same technique used in the previous step to compute the unknown that has the largest coefficient in that equation. Where possible, use the latest values.
- Proceed to the remaining equations, always solving for the unknown having the largest coefficient in the particular equation and always using the most recently calculated values for the other unknowns in the equation. When the last equation (9.7.6) has been solved, you have completed a single iteration.
- Iterate until the value of each unknown does not change within a predetermined value.

Usually a compromise must be struck between the accuracy of the solution and the desired rate of convergence. The more accurate the solution is, the longer it will take for the solution to converge.

To illustrate this method, let us solve our system (9.7.4)–(9.7.6) with the initial guess x=y=z=0. The first iteration yields x=3.9, y=4.32, and z=4.756. The second iteration yields x=2.9924, y=4.02592, and z=4.996336. As can be readily seen, the solution is converging to the correction solution of x=3, y=4, and z=5.

Applying these techniques to (9.7.3),

$$u_{m,n}^{k+1} = \frac{1}{4} \left(u_{m+1,n}^k + u_{m-1,n}^{k+1} + u_{m,n+1}^k + u_{m,n-1}^{k+1} \right), \tag{9.7.7}$$

where we have assumed that the calculations occur in order of increasing m and n.

• Example 9.7.1

To illustrate the numerical solution of Laplace's equation, let us redo Example 9.3.1 with the boundary condition along y = H simplified to u(x, H) = 1 + x/L.

We begin by finite-differencing the boundary conditions. The condition $u_x(0,y) = u_x(L,y) = 0$ leads to $u_{1,n} = u_{-1,n}$ and $u_{L+1,n} = u_{L-1,n}$ if we employ centered differences at m=0 and m=L. Substituting these values in (9.7.7), we have the following equations for the left and right boundaries:

$$u_{0,n}^{k+1} = \frac{1}{4} \left(2u_{1,n}^k + u_{0,n+1}^k + u_{0,n-1}^{k+1} \right) \tag{9.7.8}$$

and

$$u_{L,n}^{k+1} = \frac{1}{4} \left(2u_{L-1,n}^{k+1} + u_{L,n+1}^k + u_{L,n-1}^{k+1} \right). \tag{9.7.9}$$

On the other hand, $u_y(x,0) = 0$ yields $u_{m,1} = u_{m,-1}$ and

$$u_{m,0}^{k+1} = \frac{1}{4} \left(u_{m+1,0}^k + u_{m-1,0}^{k+1} + 2u_{m,1}^k \right). \tag{9.7.10}$$

At the bottom corners, (9.7.8)-(9.7.10) simplify to

$$u_{0,0}^{k+1} = \frac{1}{2} \left(u_{1,0}^k + u_{0,1}^k \right) \tag{9.7.11}$$

and

$$u_{L,0}^{k+1} = \frac{1}{2} \left(u_{L-1,0}^{k+1} + u_{L,1}^{k} \right). \tag{9.7.12}$$

These equations along with (9.7.7) were solved using the Gauss-Seidel method. The initial guess everywhere except along the top boundary was zero. In Figure 9.7.1 we illustrate the numerical solution after 100 and 300 iterations where we have taken 101 grid points in the x and y directions.

Project: Successive Over-Relaxation

The fundamental difficulty with relaxation methods used in solving Laplace's equation is the rate of convergence. Assuming $\Delta x = \Delta y$, the most popular method for accelerating convergence of these techniques is successive over-relaxation:

$$u_{m,n}^{k+1} = u_{m,n}^k + \omega R_{m,n},$$

where

$$R_{m,n} = \frac{1}{4} \left(u_{m+1,n}^k + u_{m-1,n}^{k+1} + u_{m,n+1}^k + u_{m,n-1}^{k+1} \right).$$

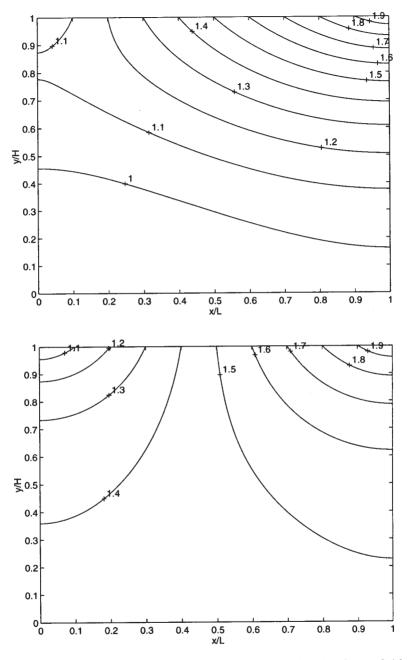


Figure 9.7.1: The solution to Laplace's equation by the Gauss-Seidel method after 100 (top) and 300 (bottom) iterations. The boundary conditions are $u_x(0,y) = u_x(L,y) = u_y(x,0) = 0$ and u(x,H) = 1+x/L.

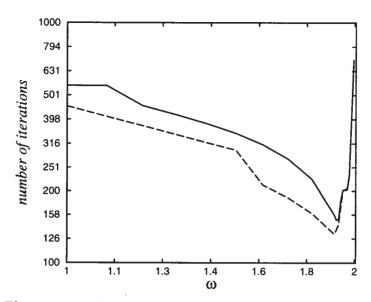


Figure 9.7.2: The number of iterations required so that $|R_{m,n}| \leq 10^{-3}$ as a function of ω during the iterative solution of the problem posed in the project. We used $\Delta x = \Delta y = 0.01$ and $L = z_0 = 1$. The iteration count for the boundary conditions stated in Step 1 are given by the solid line while the iteration count for the boundary conditions given in Step 2 are shown by the dotted line. The initial guess equaled zero.

Most numerical methods dealing with partial differential equations will discuss the theoretical reasons behind this technique;¹² the optimum value always lies between one and two.

Step 1: Solve Laplace's equation numerically $0 \le x \le L$, $0 \le y \le z_0$ with the following boundary conditions:

$$u(x,0) = 0, u(x,z_0) = 1 + x/L, u(0,y) = y/z_0, \text{ and } u(L,y) = 2y/z_0.$$

Count the number of iterations until $|R_{m,n}| \leq 10^{-3}$ for all m and n. Plot this number of iterations as a function of ω . How does the curve change with resolution Δx ?

Step 2: Redo Step 1 with the exception of u(0, y) = u(L, y) = 0. How has the convergence rate changed? Can you explain why? How sensitive are your results to the first guess?

¹² For example, Young, D. M., 1971: Iterative Solution of Large Linear Systems, Academic Press, New York.

Chapter 10 Vector Calculus

Physicists invented vectors and vector operations to facilitate their mathematical expression of such diverse topics as mechanics and electromagnetism. In this chapter we focus on multivariable differentiations and integrations of vector fields, such as the velocity of a fluid, where the vector field is solely a function of its position.

10.1 REVIEW

The physical sciences and engineering abound with vectors and scalars. Scalars are physical quantities which only possess magnitude. Examples include mass, temperature, density, and pressure. Vectors are physical quantities that possess both magnitude and direction. Examples include velocity, acceleration, and force. We shall denote vectors by boldface letters.

Two vectors are equal if they have the same magnitude and direction. From the limitless number of possible vectors, two special cases are the zero vector 0 which has no magnitude and unspecified direction and the unit vector which has unit magnitude.

The most convenient method for expressing a vector analytically is in terms of its components. A vector \mathbf{a} in three-dimensional real space is any order triplet of real numbers (components) a_1 , a_2 , and a_3 such that $\mathbf{a} = a_1\mathbf{i} + a_2\mathbf{j} + a_3\mathbf{k}$, where $a_1\mathbf{i}$, $a_2\mathbf{j}$, and $a_3\mathbf{k}$ are vectors

which lie along the coordinate axes and have their origin at a common initial point. The magnitude, length, or norm of a vector \mathbf{a} , $|\mathbf{a}|$, equals $\sqrt{a_1^2 + a_2^2 + a_3^2}$. A particularly important vector is the position vector, defined by $\mathbf{r} = x\mathbf{i} + y\mathbf{j} + z\mathbf{k}$.

As in the case of scalars, certain arithmetic rules hold. Addition and subtraction are very similar to their scalar counterparts:

$$\mathbf{a} + \mathbf{b} = (a_1 + b_1)\mathbf{i} + (a_2 + b_2)\mathbf{j} + (a_3 + b_3)\mathbf{k}$$
 (10.1.1)

and

$$\mathbf{a} - \mathbf{b} = (a_1 - b_1)\mathbf{i} + (a_2 - b_2)\mathbf{j} + (a_3 - b_3)\mathbf{k}.$$
 (10.1.2)

In contrast to its scalar counterpart, there are two types of multiplication. The *dot product* is defined as

$$\mathbf{a} \cdot \mathbf{b} = |\mathbf{a}| |\mathbf{b}| \cos(\theta) = a_1 b_1 + a_2 b_2 + a_3 b_3,$$
 (10.1.3)

where θ is the angle between the vector such that $0 \le \theta \le \pi$. The dot product yields a scalar answer. A particularly important case is $\mathbf{a} \cdot \mathbf{b} = 0$ with $|\mathbf{a}| \ne 0$ and $|\mathbf{b}| \ne 0$. In this case the vectors are orthogonal (perpendicular) to each other.

The other form of multiplication is the *cross product* which is defined by $\mathbf{a} \times \mathbf{b} = |\mathbf{a}| |\mathbf{b}| \sin(\theta) \mathbf{n}$, where θ is the angle between the vectors such that $0 \le \theta \le \pi$ and \mathbf{n} is a unit vector perpendicular to the plane of \mathbf{a} and \mathbf{b} with the direction given by the right-hand rule. A convenient method for computing the cross product from the scalar components of \mathbf{a} and \mathbf{b} is

$$\mathbf{a} \times \mathbf{b} = \begin{vmatrix} \mathbf{i} & \mathbf{j} & \mathbf{k} \\ a_1 & a_2 & a_3 \\ b_1 & b_2 & b_3 \end{vmatrix} = \begin{vmatrix} a_2 & a_3 \\ b_2 & b_3 \end{vmatrix} \mathbf{i} - \begin{vmatrix} a_1 & a_3 \\ b_1 & b_3 \end{vmatrix} \mathbf{j} + \begin{vmatrix} a_1 & a_2 \\ b_1 & b_2 \end{vmatrix} \mathbf{k}. (10.1.4)$$

Two nonzero vectors \mathbf{a} and \mathbf{b} are parallel if and only if $\mathbf{a} \times \mathbf{b} = \mathbf{0}$.

Most of the vectors that we will use are vector-valued functions. These functions are vectors that vary either with a single parametric variable t or multiple variables, say x, y, and z.

The most commonly encountered example of a vector-valued function which varies with a single independent variable involves the trajectory of particles. If a space curve is parameterized by the equations x = f(t), y = g(t), and z = h(t) with $a \le t \le b$, the position vector $\mathbf{r}(t) = f(t)\mathbf{i} + g(t)\mathbf{j} + h(t)\mathbf{k}$ gives the location of a point P as it moves from its initial position to its final position. Furthermore, because the increment quotient $\Delta \mathbf{r}/\Delta t$ is in the direction of a secant line, then the limit of this quotient as $\Delta t \to 0$, $\mathbf{r}'(t)$, gives the tangent to the curve at P.

Vector Calculus 509

• Example 10.1.1: Foucault pendulum

One of the great experiments of mid-nineteenth century physics was the demonstration by J. B. L. Foucault (1819–1868) in 1851 of the earth's rotation by designing a (spherical) pendulum, supported by a long wire, that essentially swings in an nonaccelerating coordinate system. This problem demonstrates many of the fundamental concepts of vector calculus.

The total force¹ acting on the bob of the pendulum is $\mathbf{F} = \mathbf{T} + m\mathbf{G}$, where \mathbf{T} is the tension in the pendulum and \mathbf{G} is the gravitational attraction per unit mass. Using Newton's second law,

$$\frac{d^2\mathbf{r}}{dt^2}\Big|_{\text{inertial}} = \frac{\mathbf{T}}{m} + \mathbf{G},\tag{10.1.5}$$

where r is the position vector from a fixed point in an inertial coordinate system to the bob. This system is inconvenient because we live in a rotating coordinate system. Employing the conventional geographic coordinate system,² (10.1.5) becomes

$$\frac{d^2\mathbf{r}}{dt^2} + 2\Omega \times \frac{d\mathbf{r}}{dt} + \Omega \times (\Omega \times \mathbf{r}) = \frac{\mathbf{T}}{m} + \mathbf{G}, \tag{10.1.6}$$

where Ω is the angular rotation vector of the earth and \mathbf{r} now denotes a position vector in the rotating reference system with its origin at the center of the earth and terminal point at the bob. If we define the gravity vector $\mathbf{g} = \mathbf{G} - \mathbf{\Omega} \times (\mathbf{\Omega} \times \mathbf{r})$, then the dynamical equation is

$$\frac{d^2\mathbf{r}}{dt^2} + 2\Omega \times \frac{d\mathbf{r}}{dt} = \frac{\mathbf{T}}{m} + \mathbf{g},\tag{10.1.7}$$

where the second term on the left side of (10.1.7) is called the *Corrolis* force.

Because the equation is *linear*, let us break the position vector \mathbf{r} into two separate vectors: \mathbf{r}_0 and \mathbf{r}_1 , where $\mathbf{r} = \mathbf{r}_0 + \mathbf{r}_1$. The vector \mathbf{r}_0 extends from the center of the earth to the pendulum's point of support and \mathbf{r}_1 extends from the support point to the bob. Because \mathbf{r}_0 is a constant in the geographic system,

$$\frac{d^2\mathbf{r}_1}{dt^2} + 2\Omega \times \frac{d\mathbf{r}_1}{dt} = \frac{\mathbf{T}}{m} + \mathbf{g}.$$
 (10.1.8)

¹ From Broxmeyer, C., 1960: Foucault pendulum effect in a Schulertuned system. J. Aerosp. Sci., 27, 343-347 with permission.

² For the derivation, see Marion, J. B., 1965: Classical Dynamics of Particles and Systems, Academic Press, New York, Sections 12.2–12.3.

If the length of the pendulum is L, then for small oscillations $\mathbf{r}_1 \approx x\mathbf{i} + y\mathbf{j} + L\mathbf{k}$ and the equations of motion are

$$\frac{d^2x}{dt^2} + 2\Omega\sin(\lambda)\frac{dy}{dt} = \frac{T_x}{m},$$
(10.1.9)

$$\frac{d^2y}{dt^2} - 2\Omega\sin(\lambda)\frac{dx}{dt} = \frac{T_y}{m}$$
 (10.1.10)

and

$$2\Omega\cos(\lambda)\frac{dy}{dt} - g = \frac{T_z}{m},$$
 (10.1.11)

where λ denotes the latitude of the point and Ω is the rotation rate of the earth. The relationships between the components of tension are $T_x = xT_z/L$ and $T_y = yT_z/L$. From (10.1.11),

$$\frac{T_z}{m} + g = 2\Omega \cos(\lambda) \frac{dy}{dt} \approx 0.$$
 (10.1.12)

Substituting the definitions of T_x , T_y and (10.1.12) into (10.1.9) and (10.1.10),

$$\frac{d^2x}{dt^2} + \frac{g}{L}x + 2\Omega\sin(\lambda)\frac{dy}{dt} = 0$$
 (10.1.13)

and

$$\frac{d^2y}{dt^2} + \frac{g}{L}y - 2\Omega\sin(\lambda)\frac{dx}{dt} = 0.$$
 (10.1.14)

The approximate solution to these coupled differential equations is

$$x(t) = A_0 \cos[\Omega \sin(\lambda)t] \sin\left(\sqrt{g/L} \ t\right)$$
 (10.1.15)

and

$$y(t) = A_0 \sin[\Omega \sin(\lambda)t] \sin\left(\sqrt{g/L} t\right)$$
 (10.1.16)

if $\Omega^2 \ll g/L$. Thus, we have a pendulum that swings with an angular frequency $\sqrt{g/L}$. However, depending upon the *latitude* λ , the direction in which the pendulum swings changes counterclockwise with time, completing a full cycle in $2\pi/[\Omega\sin(\lambda)]$. This result is most clearly seen when $\lambda = \pi/2$ and we are at the North Pole. There the earth is turning underneath the pendulum. If initially we set the pendulum swinging along the 0° longitude, the pendulum will shift with time to longitudes east of the Greenwich median. Eventually, after 24 hours, the process will repeat itself.

Consider now vector-valued functions that vary with several variables. A vector function of position assigns a vector value for every value

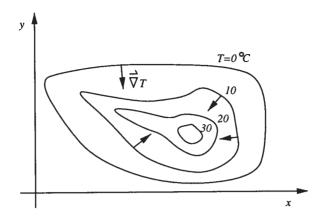


Figure 10.1.1: A graphical example of the gradient: A vector that is perpendicular to the isotherms T(x, y) = constant and points in the direction of most rapidly increasing temperatures.

of x, y, and z within some domain. Examples include the velocity field of a fluid at a given instant:

$$\mathbf{v} = u(x, y, z)\mathbf{i} + v(x, y, z)\mathbf{j} + w(x, y, z)\mathbf{k}.$$
 (10.1.17)

Another example arises in electromagnetism where electric and magnetic fields often vary as a function of the space coordinates. For us, however, probably the most useful example involves the vector differential operator, del or nabla,

$$\nabla = \frac{\partial}{\partial x}\mathbf{i} + \frac{\partial}{\partial y}\mathbf{j} + \frac{\partial}{\partial z}\mathbf{k}$$
 (10.1.18)

which we apply to the multivariable differentiable scalar function F(x, y, z) to give the gradient ∇F .

An important geometric interpretation of the gradient – one which we shall use frequently – is the fact that ∇f is perpendicular (normal) to the level surface at a given point P. To prove this, let the equation F(x,y,z)=c describe a three-dimensional surface. If the differentiable functions $x=f(t),\ y=g(t),$ and z=h(t) are the parametric equations of a curve on the surface, then the derivative of F[f(t),g(t),h(t)]=c is

$$\frac{\partial F}{\partial x}\frac{dx}{dt} + \frac{\partial F}{\partial y}\frac{dy}{dt} + \frac{\partial F}{\partial z}\frac{dz}{dt} = 0$$
 (10.1.19)

or

$$\nabla F \cdot \mathbf{r}' = 0. \tag{10.1.20}$$

When $\mathbf{r}' \neq \mathbf{0}$, the vector ∇F is orthogonal to the tangent vector. Because our argument holds for any differentiable curve that passes through the arbitrary point (x, y, z), then ∇F is normal to the level surface at that point.

Figure 10.1.1 gives a common application of the gradient. Consider a two-dimensional temperature field T(x,y). The level curves T(x,y) =constant are lines that connect points where the temperature is the same (isotherms). The gradient in this case ∇T is a vector that is perpendicular or normal to these isotherms and points in the direction of most rapidly increasing temperature.

• Example 10.1.2

Let us find the gradient of the function $f(x, y, z) = x^2 z^2 \sin(4y)$. Using the definition of gradient,

$$\nabla f = \frac{\partial [x^2 z^2 \sin(4y)]}{\partial x} \mathbf{i} + \frac{\partial [x^2 z^2 \sin(4y)]}{\partial y} \mathbf{j} + \frac{\partial [x^2 z^2 \sin(4y)]}{\partial z} \mathbf{k} (10.1.21)$$
$$= 2xz^2 \sin(4y) \mathbf{i} + 4x^2 z^2 \cos(4y) \mathbf{j} + 2x^2 z \sin(4y) \mathbf{k}. \tag{10.1.22}$$

• Example 10.1.3

Let us find the unit normal to the unit sphere at any arbitrary point (x, y, z).

The surface of a unit sphere is defined by the equation $f(x, y, z) = x^2 + y^2 + z^2 = 1$. Therefore, the normal is given by the gradient

$$\mathbf{N} = \nabla f = 2x\mathbf{i} + 2y\mathbf{j} + 2z\mathbf{k} \tag{10.1.23}$$

and the unit normal

$$\mathbf{n} = \frac{\nabla f}{|\nabla f|} = \frac{2x\mathbf{i} + 2y\mathbf{j} + 2z\mathbf{k}}{\sqrt{4x^2 + 4y^2 + 4z^2}} = x\mathbf{i} + y\mathbf{j} + z\mathbf{k},$$
 (10.1.24)

because $x^2 + y^2 + z^2 = 1$.

A popular method for visualizing a vector field \mathbf{F} is to draw space curves which are tangent to the vector field at each x, y, z. In fluid mechanics these lines are called *streamlines* while in physics they are generally called *lines of force* or *flux lines* for an electric, magnetic, or gravitational field. For a fluid with a velocity field that does not vary with time, the streamlines give the paths along which small parcels of the fluid move.

To find the streamlines of a given vector field \mathbf{F} with components P(x,y,z), Q(x,y,z), and R(x,y,z), we assume that we can parameterize the streamlines in the form $\mathbf{r}(t) = x(t)\mathbf{i} + y(t)\mathbf{j} + z(t)\mathbf{k}$. Then the tangent line is $\mathbf{r}'(t) = x'(t)\mathbf{i} + y'(t)\mathbf{j} + z'(t)\mathbf{k}$. Because the streamline must be parallel to the vector field at any t, $\mathbf{r}'(t) = \lambda \mathbf{F}$ or

$$\frac{dx}{dt} = \lambda P(x, y, z), \frac{dy}{dt} = \lambda Q(x, y, z)$$
 and $\frac{dz}{dt} = \lambda R(x, y, z)$ (10.1.25)

or

$$\frac{dx}{P(x,y,z)} = \frac{dy}{Q(x,y,z)} = \frac{dz}{R(x,y,z)}.$$
 (10.1.26)

The solution of this system of differential equations yields the streamlines.

• Example 10.1.4

Let us find the streamlines for the vector field $\mathbf{F} = \sec(x)\mathbf{i} - \cot(y)\mathbf{j} + \mathbf{k}$ that passes through the point $(\pi/4, \pi, 1)$. In this particular example, \mathbf{F} represents a measured or computed fluid's velocity at a particular instant.

From (10.1.26),

$$\frac{dx}{\sec(x)} = -\frac{dy}{\cot(y)} = \frac{dz}{1}.$$
 (10.1.27)

This yields two differential equations:

$$\cos(x) dx = -\frac{\sin(y)}{\cos(y)} dy \quad \text{and} \quad dz = -\frac{\sin(y)}{\cos(y)} dy. \tag{10.1.28}$$

Integrating these equations yields

$$\sin(x) = \ln|\cos(y)| + c_1$$
 and $z = \ln|\cos(y)| + c_2$. (10.1.29)

Substituting for the given point, we finally have that

$$\sin(x) = \ln|\cos(y)| + \sqrt{2}/2$$
 and $z = \ln|\cos(y)| + 1$. (10.1.30)

• Example 10.1.5

Let us find the streamlines for the vector field $\mathbf{F} = \sin(z)\mathbf{j} + e^{y}\mathbf{k}$ that passes through the point (2,0,0).

From (10.1.26),

$$\frac{dx}{0} = \frac{dy}{\sin(z)} = \frac{dz}{e^y}. (10.1.31)$$

This yields two differential equations:

$$dx = 0$$
 and $\sin(z) dz = e^y dy$. (10.1.32)

Integrating these equations gives

$$x = c_1$$
 and $e^y = -\cos(z) + c_2$. (10.1.33)

Substituting for the given point, we finally have that

$$x = 2$$
 and $e^y = 2 - \cos(z)$. (10.1.34)

Note that (10.1.34) only applies for a certain strip in the yz-plane.

Problems

Given the following vectors \mathbf{a} and \mathbf{b} , verify that $\mathbf{a} \cdot (\mathbf{a} \times \mathbf{b}) = 0$ and $\mathbf{b} \cdot (\mathbf{a} \times \mathbf{b}) = 0$:

1.
$$a = 4i - 2j + 5k$$
, $b = 3i + j - k$

2.
$$a = i - 3j + k$$
, $b = 2i + 4k$

3.
$$a = i + j + k$$
, $b = -5i + 2j + 3k$

4.
$$a = 8i + j - 6k$$
, $b = i - 2j + 10k$

5.
$$a = 2i + 7j - 4k$$
, $b = i + j - k$.

6. Prove
$$\mathbf{a} \times (\mathbf{b} \times \mathbf{c}) = (\mathbf{a} \cdot \mathbf{c})\mathbf{b} - (\mathbf{a} \cdot \mathbf{b})\mathbf{c}$$
.

7. Prove
$$\mathbf{a} \times (\mathbf{b} \times \mathbf{c}) + \mathbf{b} \times (\mathbf{c} \times \mathbf{a}) + \mathbf{c} \times (\mathbf{a} \times \mathbf{b}) = \mathbf{0}$$
.

Find the gradient of the following functions:

8.
$$f(x, y, z) = xy^2/z^3$$
 9. $f(x, y, z) = xy\cos(yz)$

10.
$$f(x, y, z) = \ln(x^2 + y^2 + z^2)$$
 11. $f(x, y, z) = x^2y^2(2z + 1)^2$

12.
$$f(x, y, z) = 2x - y^2 + z^2$$
.

Sketch the following surfaces. For each of these surfaces, find a mathematical expression for the unit normal and then sketch it.

13.
$$z = 3$$
 14. $x^2 + y^2 = 4$ 15. $z = x^2 + y^2$

16.
$$z = \sqrt{x^2 + y^2}$$
 17. $z = y$ 18. $x + y + z = 1$

19.
$$z = x^2$$
.

Find the streamlines for the following vector fields that pass through the specified point:

20.
$$\mathbf{F} = \mathbf{i} + \mathbf{j} + \mathbf{k}$$
; (0, 1, 1)

21.
$$\mathbf{F} = 2\mathbf{i} - y^2\mathbf{j} + z\mathbf{k}$$
; (1, 1, 1)

22.
$$\mathbf{F} = 3x^2\mathbf{i} - y^2\mathbf{j} + z^2\mathbf{k}$$
; (2, 1, 3)

23.
$$\mathbf{F} = x^2 \mathbf{i} + y^2 \mathbf{j} - z^3 \mathbf{k}$$
; (1, 1, 1)

24.
$$\mathbf{F} = (1/x)\mathbf{i} + e^y\mathbf{j} - \mathbf{k}$$
; (2, 0, 4)

- 25. Solve the differential equations (10.1.13)-(10.1.14) with the initial conditions x(0) = y(0) = y'(0) = 0 and $x'(0) = A_0 \sqrt{g/L}$ assuming that $\Omega^2 \ll g/L$.
- 26. If a fluid is bounded by a fixed surface f(x, y, z) = c, show that the fluid must satisfy the boundary condition $\mathbf{v} \cdot \nabla f = 0$, where \mathbf{v} is the velocity of the fluid.
- 27. A sphere of radius a is moving in a fluid with the constant velocity \mathbf{u} . Show that the fluid satisfies the boundary condition $(\mathbf{v} \mathbf{u}) \cdot (\mathbf{r} \mathbf{u}t) = 0$ at the surface of the sphere, if the center of the sphere coincides with the origin at t = 0 and \mathbf{v} denotes the velocity of the fluid.

10.2 DIVERGENCE AND CURL

Consider a vector field \mathbf{v} defined in some region of three-dimensional space. The function $\mathbf{v}(\mathbf{r})$ can be resolved into components along the \mathbf{i} , \mathbf{j} , and \mathbf{k} directions or

$$\mathbf{v}(\mathbf{r}) = u(x, y, z)\mathbf{i} + v(x, y, z)\mathbf{j} + w(x, y, z)\mathbf{k}.$$
 (10.2.1)

If \mathbf{v} is a fluid's velocity field, then we can compute the flow rate through a small (differential) rectangular box defined by increments $(\Delta x, \Delta y, \Delta z)$ centered at the point (x, y, z). See Figure 10.2.1. The flow out from the box through the face with the outwardly pointing normal $\mathbf{n} = -\mathbf{j}$ is

$$\mathbf{v} \cdot (-\mathbf{j}) = -v(x, y - \Delta y/2, z) \Delta x \Delta z \tag{10.2.2}$$

and the flow through the face with the outwardly pointing normal n = j is

$$\mathbf{v} \cdot \mathbf{j} = v(x, y + \Delta y/2, z) \Delta x \Delta z. \tag{10.2.3}$$

The net flow through the two faces is

$$[v(x, y + \Delta y/2, z) - v(x, y - \Delta y/2, z)] \Delta x \Delta z \approx v_y(x, y, z) \Delta x \Delta y \Delta z.$$
(10.2.4)

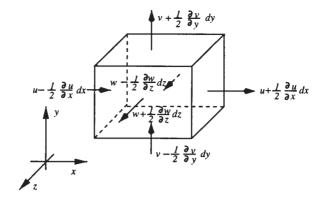


Figure 10.2.1: Divergence of a vector function $\mathbf{v}(x, y, z)$.

A similar analysis of the other faces and combination of the results give the approximate total flow from the box as

$$[u_x(x,y,z) + v_y(x,y,z) + w_z(x,y,z)]\Delta x \Delta y \Delta z.$$
 (10.2.5)

Dividing by the volume $\Delta x \Delta y \Delta z$ and taking the limit as the dimensions of the box tend to zero yield $u_x + v_y + w_z$ as the flow out from (x, y, z) per unit volume per unit time. This scalar quantity is called the *divergence* of the vector \mathbf{v} :

$$\operatorname{div}(\mathbf{v}) = \nabla \cdot \mathbf{v} = \left(\frac{\partial}{\partial x}\mathbf{i} + \frac{\partial}{\partial y}\mathbf{j} + \frac{\partial}{\partial z}\mathbf{k}\right) \cdot (u\mathbf{i} + v\mathbf{j} + w\mathbf{k}) = u_x + v_y + w_z.$$
(10.2.6)

Thus, if the divergence is positive, either the fluid is expanding and its density at the point is falling with time, or the point is a *source* at which fluid is entering the field. When the divergence is negative, either the fluid is contracting and its density is rising at the point, or the point is a negative source or *sink* at which fluid is leaving the field.

If the divergence of a vector field is zero everywhere within a domain, then the flux entering any element of space exactly equals that leaving it and the vector field is called *nondivergent* or *solenoidal* (from a Greek word meaning a tube). For a fluid, if there are no sources or sinks, then its density cannot change.

Some useful properties of the divergence operator are

$$\nabla \cdot (\mathbf{F} + \mathbf{G}) = \nabla \cdot \mathbf{F} + \nabla \cdot \mathbf{G}, \tag{10.2.7}$$

$$\nabla \cdot (\varphi \mathbf{F}) = \varphi \nabla \cdot \mathbf{F} + \mathbf{F} \cdot \nabla \varphi \tag{10.2.8}$$

and

$$\nabla^2 \varphi = \nabla \cdot \nabla \varphi = \varphi_{xx} + \varphi_{yy} + \varphi_{zz}. \tag{10.2.9}$$

The expression (10.2.9) is very important in physics and is given the special name of the Laplacian.³

³ Some mathematicians write Δ instead of ∇^2 .

Vector Calculus 517

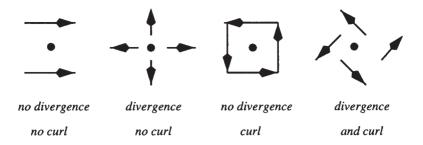


Figure 10.2.2: Examples of vector fields with and without divergence and curl.

• Example 10.2.1

If $\mathbf{F} = x^2 z \mathbf{i} - 2y^3 z^2 \mathbf{j} + xy^2 z \mathbf{k}$, compute the divergence of \mathbf{F} .

$$\nabla \cdot \mathbf{F} = \frac{\partial}{\partial x} (x^2 z) + \frac{\partial}{\partial y} (-2y^3 z^2) + \frac{\partial}{\partial z} (xy^2 z) \qquad (10.2.10)$$
$$= 2xz - 6y^2 z^2 + xy^2. \qquad (10.2.11)$$

• Example 10.2.2

If $\mathbf{r} = x\mathbf{i} + y\mathbf{j} + z\mathbf{k}$, show that $\mathbf{r}/|\mathbf{r}|^3$ is nondivergent.

$$\nabla \cdot \left(\frac{\mathbf{r}}{|\mathbf{r}|^3}\right) = \frac{\partial}{\partial x} \left[\frac{x}{(x^2 + y^2 + z^2)^{3/2}} \right] + \frac{\partial}{\partial y} \left[\frac{y}{(x^2 + y^2 + z^2)^{3/2}} \right]$$

$$+ \frac{\partial}{\partial z} \left[\frac{z}{(x^2 + y^2 + z^2)^{3/2}} \right]$$

$$= \frac{3}{(x^2 + y^2 + z^2)^{3/2}} - \frac{3x^2 + 3y^2 + 3z^2}{(x^2 + y^2 + z^2)^{5/2}} = 0.$$
 (10.2.13)

Another important vector function involving the vector field \mathbf{v} is the curl of \mathbf{v} , written $\operatorname{curl}(\mathbf{v})$ or $\operatorname{rot}(\mathbf{v})$ in some older textbooks. In fluid flow problems it is proportional to the instantaneous angular velocity of a fluid element. In rectangular coordinates,

$$\operatorname{curl}(\mathbf{v}) = \nabla \times \mathbf{v} = (w_y - v_z)\mathbf{i} + (u_z - w_x)\mathbf{j} + (v_x - u_y)\mathbf{k}, \quad (10.2.14)$$

where $\mathbf{v} = u\mathbf{i} + v\mathbf{j} + w\mathbf{k}$ as before. However, it is best remembered in the mnemonic form:

$$\nabla \times \mathbf{F} = \begin{vmatrix} \mathbf{i} & \mathbf{j} & \mathbf{k} \\ \frac{\partial}{\partial x} & \frac{\partial}{\partial y} & \frac{\partial}{\partial z} \\ u & v & w \end{vmatrix} = (w_y - v_z)\mathbf{i} + (u_z - w_x)\mathbf{j} + (v_x - u_y)\mathbf{k}.$$
 (10.2.15)

If the curl of a vector field is zero everywhere within a region, then the field is *irrotational*.

Figure 10.2.2 illustrates graphically some vector fields that do and do not possess divergence and curl. Let the vectors that are illustrated represent the motion of fluid particles. In the case of divergence only, fluid is streaming from the point, at which the density is falling. Alternatively the point could be a source. In the case where there is only curl, the fluid rotates about the point and the fluid is incompressible. Finally, the point that possesses both divergence and curl is a compressible fluid with rotation.

Some useful computational formulas exist for both the divergence and curl operations:

$$\nabla \times (\mathbf{F} + \mathbf{G}) = \nabla \times \mathbf{F} + \nabla \times \mathbf{G}, \tag{10.2.16}$$

$$\nabla \times \nabla \varphi = \mathbf{0},\tag{10.2.17}$$

$$\nabla \cdot \nabla \times \mathbf{F} = 0, \tag{10.2.18}$$

$$\nabla \times (\varphi \mathbf{F}) = \varphi \nabla \times \mathbf{F} + \nabla \varphi \times \mathbf{F}, \qquad (10.2.19)$$

$$\nabla(\mathbf{F}\cdot\mathbf{G}) = (\mathbf{F}\cdot\nabla)\mathbf{G} + (\mathbf{G}\cdot\nabla)\mathbf{F} + \mathbf{F}\times(\nabla\times\mathbf{G}) + \mathbf{G}\times(\nabla\times\mathbf{F}), (10.2.20)$$

$$\nabla\times(\mathbf{F}\times\mathbf{G})=(\mathbf{G}\cdot\nabla)\mathbf{F}-(\mathbf{F}\cdot\nabla)\mathbf{G}+\mathbf{F}(\nabla\cdot\mathbf{G})-\mathbf{G}(\nabla\cdot\mathbf{F}),\ (\mathbf{10.2.21})$$

$$\nabla \times (\nabla \times \mathbf{F}) \stackrel{\cdot}{=} \nabla (\nabla \cdot \mathbf{F}) - (\nabla \cdot \nabla) \mathbf{F}$$
 (10.2.22)

and

$$\nabla \cdot (\mathbf{F} \times \mathbf{G}) = \mathbf{G} \cdot \nabla \times \mathbf{F} - \mathbf{F} \cdot \nabla \times \mathbf{G}. \tag{10.2.23}$$

In this book the operation $\nabla \mathbf{F}$ is undefined.

• Example 10.2.3

If $\mathbf{F} = xz^3\mathbf{i} - 2x^2yz\mathbf{j} + 2yz^4\mathbf{k}$, compute the curl of \mathbf{F} and verify that $\nabla \cdot \nabla \times \mathbf{F} = 0$.

From the definition of curl,

$$\nabla \times \mathbf{F} = \begin{vmatrix} \mathbf{i} & \mathbf{j} & \mathbf{k} \\ \frac{\partial}{\partial x} & \frac{\partial}{\partial y} & \frac{\partial}{\partial z} \\ xz^3 & -2x^2yz & 2yz^4 \end{vmatrix}$$

$$= \left[\frac{\partial}{\partial y} \left(2yz^4 \right) - \frac{\partial}{\partial z} \left(-2x^2yz \right) \right] \mathbf{i} - \left[\frac{\partial}{\partial x} \left(2yz^4 \right) - \frac{\partial}{\partial z} \left(xz^3 \right) \right] \mathbf{j}$$

$$+ \left[\frac{\partial}{\partial x} \left(-2x^2yz \right) - \frac{\partial}{\partial y} \left(xz^3 \right) \right] \mathbf{k}$$

$$= (2z^4 + 2x^2y)\mathbf{i} - (0 - 3xz^2)\mathbf{j} + (-4xyz - 0)\mathbf{k}$$

$$= (2z^4 + 2x^2y)\mathbf{i} + 3xz^2\mathbf{i} - 4xyz\mathbf{k}.$$

$$(10.2.27)$$

From the definition of divergence and (10.2.27),

$$\nabla \cdot \nabla \times \mathbf{F} = \frac{\partial}{\partial x} (2z^4 + 2x^2y) + \frac{\partial}{\partial y} (3xz^2) + \frac{\partial}{\partial z} (-4xyz) = 4xy + 0 - 4xy = 0.$$
(10.2.28)

Vector Calculus 519

• Example 10.2.4: Potential flow theory

One of the topics in most elementary fluid mechanics courses is the study of irrotational and nondivergent fluid flows. Because the fluid is irrotational, the velocity vector field \mathbf{v} satisfies $\nabla \times \mathbf{v} = \mathbf{0}$. From (10.2.17) we can introduce a potential φ such that $\mathbf{v} = \nabla \varphi$. Because the flow field is nondivergent, $\nabla \cdot \mathbf{v} = \nabla^2 \varphi = 0$. Thus, the fluid flow can be completely described in terms of solutions to Laplace's equation. This area of fluid mechanics is called *potential flow theory*.

Problems

Compute $\nabla \cdot \mathbf{F}$, $\nabla \times \mathbf{F}$, $\nabla \cdot (\nabla \times \mathbf{F})$ and $\nabla (\nabla \cdot \mathbf{F})$ for the following vector fields:

1.
$$\mathbf{F} = x^2 z \mathbf{i} + y z^2 \mathbf{j} + x y^2 \mathbf{k}$$

2.
$$\mathbf{F} = 4x^2y^2\mathbf{i} + (2x + 2yz)\mathbf{j} + (3z + y^2)\mathbf{k}$$

3.
$$\mathbf{F} = (x - y)^2 \mathbf{i} + e^{-xy} \mathbf{j} + xze^{2y} \mathbf{k}$$

4.
$$\mathbf{F} = 3xy\mathbf{i} + 2xz^2\mathbf{j} + y^3\mathbf{k}$$

$$5. \mathbf{F} = 5yz\mathbf{i} + x^2z\mathbf{j} + 3x^3\mathbf{k}$$

6.
$$\mathbf{F} = y^3 \mathbf{i} + (x^3 y^2 - xy) \mathbf{j} - (x^3 yz - xz) \mathbf{k}$$

7.
$$\mathbf{F} = xe^{-y}\mathbf{i} + yz^2\mathbf{j} + 3e^{-z}\mathbf{k}$$

8.
$$\mathbf{F} = y \ln(x)\mathbf{i} + (2 - 3yz)\mathbf{j} + xyz^3\mathbf{k}$$

9.
$$\mathbf{F} = xyz\mathbf{i} + x^3yze^z\mathbf{j} + xye^z\mathbf{k}$$

10.
$$\mathbf{F} = (xy^3 - z^4)\mathbf{i} + 4x^4y^2z\mathbf{j} - y^4z^5\mathbf{k}$$
.

11.
$$\mathbf{F} = xy^2\mathbf{i} + xyz^2\mathbf{j} + xy\cos(z)\mathbf{k}$$

12.
$$\mathbf{F} = xy^2\mathbf{i} + xyz^2\mathbf{j} + xy\sin(z)\mathbf{k}$$

13.
$$\mathbf{F} = xy^2\mathbf{i} + xyz\mathbf{j} + xy\cos(z)\mathbf{k}.$$

14. (a) Assuming continuity of all partial derivatives, show that

$$\nabla \times (\nabla \times \mathbf{F}) = \nabla(\nabla \cdot \mathbf{F}) - \nabla^2 \mathbf{F}.$$

(b) Using $\mathbf{F} = 3xy\mathbf{i} + 4yz\mathbf{j} + 2xz\mathbf{k}$, verify the results in part (a).

15. If $\mathbf{E} = \mathbf{E}(x, y, z, t)$ and $\mathbf{B} = \mathbf{B}(x, y, z, t)$ represent the electric and magnetic fields in a vacuum, Maxwell's field equations are

$$\nabla \cdot \mathbf{E} = 0 \qquad \qquad \nabla \times \mathbf{E} = -\frac{1}{c} \frac{\partial \mathbf{B}}{\partial t}$$

$$\nabla \cdot \mathbf{B} = 0 \qquad \qquad \nabla \times \mathbf{B} = \frac{1}{c} \frac{\partial \mathbf{E}}{\partial t},$$

where c is the speed of light. Using the results from Problem 14, show that E and B satisfy

$$\nabla^2 \mathbf{E} = \frac{1}{c^2} \frac{\partial^2 \mathbf{E}}{\partial t^2}$$
 and $\nabla^2 \mathbf{B} = \frac{1}{c^2} \frac{\partial^2 \mathbf{B}}{\partial t^2}$.

- 16. If f and g are continuously differentiable scalar fields, show that $\nabla f \times \nabla g$ is solenoidal. Hint: Show that $\nabla f \times \nabla g = \nabla \times (f \nabla g)$.
- 17. An inviscid (frictionless) fluid in equilibrium obeys the relationship $\nabla p = \rho \mathbf{F}$, where ρ denotes the density of the fluid, p denotes the pressure, and \mathbf{F} denotes the body forces (such as gravity). Show that $\mathbf{F} \cdot \nabla \times \mathbf{F} = 0$.

10.3 LINE INTEGRALS

Line integrals are ubiquitous in physics. In mechanics they are used to compute work. In electricity and magnetism, they provide simple methods for computing the electric and magnetic fields for simple geometries.

The line integral most frequently encountered is an *oriented* one in which the path C is directed and the integrand is the dot product between the vector function $\mathbf{F}(\mathbf{r})$ and the tangent of the path $d\mathbf{r}$. It is usually written in the economical form

$$\int_{C} \mathbf{F} \cdot d\mathbf{r} = \int_{C} P(x, y, z) \, dx + Q(x, y, z) \, dy + R(x, y, z) \, dz, \quad (10.3.1)$$

where $\mathbf{F} = P(x, y, z)\mathbf{i} + Q(x, y, z)\mathbf{j} + R(x, y, z)\mathbf{k}$. If the starting and terminal points are the same so that the contour is closed, then this closed contour integral will be denoted by \oint_C . In the following examples we show how to evaluate the line integrals along various types of curves.

• Example 10.3.1

If $\mathbf{F} = (3x^2 + 6y)\mathbf{i} - 14yz\mathbf{j} + 20xz^2\mathbf{k}$, let us evaluate the line integral $\int_C \mathbf{F} \cdot d\mathbf{r}$ along the parametric curves x(t) = t, $y(t) = t^2$, and $z(t) = t^3$ from the point (0,0,0) to (1,1,1). See Figure 10.3.1.

Vector Calculus 521

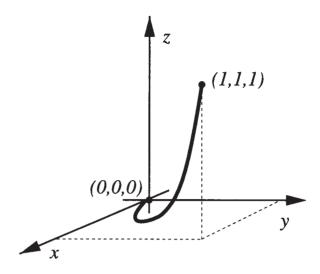


Figure 10.3.1: Diagram for the line integration in Example 10.3.1.

We begin by finding the values of t which give the corresponding end points. A quick check shows that t=0 gives (0,0,0) while t=1 yields (1,1,1). It should be noted that the same value of t must give the correct coordinates in each direction. Failure to do so suggests an error in the parameterization. Therefore,

$$\int_C \mathbf{F} \cdot d\mathbf{r} = \int_0^1 (3t^2 + 6t^2) dt - 14t^2(t^3) d(t^2) + 20t(t^3)^2 d(t^3) \quad (\mathbf{10.3.2})$$

$$= \int_0^1 9t^2 dt - 28t^6 dt + 60t^9 dt \qquad (\mathbf{10.3.3})$$

$$= (3t^3 - 4t^7 + 6t^{10})\big|_0^1 = 5. (10.3.4)$$

Example 10.3.2

Let us redo the previous example with a contour that consists of three "dog legs", namely straight lines from (0,0,0) to (1,0,0), from (1,0,0) to (1,1,0), and from (1,1,0) to (1,1,1). See Figure 10.3.2.

In this particular problem we break the integration down into three distinct integrals:

$$\int_{C} \mathbf{F} \cdot d\mathbf{r} = \int_{C_{1}} \mathbf{F} \cdot d\mathbf{r} + \int_{C_{2}} \mathbf{F} \cdot d\mathbf{r} + \int_{C_{3}} \mathbf{F} \cdot d\mathbf{r}.$$
 (10.3.5)

For C_1 , y = z = dy = dz = 0 and

$$\int_{C_1} \mathbf{F} \cdot d\mathbf{r} = \int_0^1 (3x^2 + 6 \cdot 0) \, dx - 14 \cdot 0 \cdot 0 \cdot 0 + 20x \cdot 0^2 \cdot 0 = \int_0^1 3x^2 \, dx = 1.$$
(10.3.6)

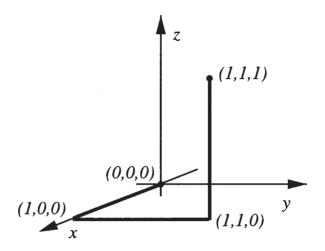


Figure 10.3.2: Diagram for the line integration in Example 10.3.2.

For C_2 , x = 1 and z = dx = dz = 0 so that

$$\int_{C_2} \mathbf{F} \cdot d\mathbf{r} = \int_0^1 (3 \cdot 1^2 + 6y) \cdot 0 - 14y \cdot 0 \cdot dy + 20 \cdot 1 \cdot 0^2 \cdot 0 = 0.$$
 (10.3.7)

For C_3 , x = y = 1 and dx = dy = 0 so that

$$\int_{C_3} \mathbf{F} \cdot d\mathbf{r} = \int_0^1 (3 \cdot 1^2 + 6 \cdot 1) \cdot 0 - 14 \cdot 1 \cdot z \cdot 0 + 20 \cdot 1 \cdot z^2 \, dz = \int_0^1 20 z^2 \, dz = \frac{20}{3}.$$
 (10.3.8)

Therefore,

$$\int_C \mathbf{F} \cdot d\mathbf{r} = \frac{23}{3}.\tag{10.3.9}$$

• Example 10.3.3

For our third calculation, we redo the first example where the contour is a straight line. The parameterization in this case is x = y = z = t with $0 \le t \le 1$. See Figure 10.3.3. Then,

$$\int_C \mathbf{F} \cdot d\mathbf{r} = \int_0^1 (3t^2 + 6t) \, dt - 14(t)(t) \, dt + 20t(t)^2 \, dt \qquad (10.3.10)$$
$$= \int_0^1 (3t^2 + 6t - 14t^2 + 20t^3) \, dt = \frac{13}{3}. \qquad (10.3.11)$$

An interesting aspect of these three examples is that, although we used a common vector field and moved from (0,0,0) to (1,1,1) in each

Vector Calculus 523

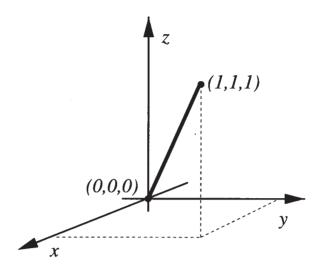


Figure 10.3.3: Diagram for the line integration in Example 10.3.3.

case, we obtained a different answer in each case. Thus, for this vector field, the line integral is path dependent. This is generally true. In the next section we will meet conservative vector fields where the results will be path independent.

• Example 10.3.4

If $\mathbf{F} = (x^2 + y^2)\mathbf{i} - 2xy\mathbf{j} + x\mathbf{k}$, let us evaluate $\int_C \mathbf{F} \cdot d\mathbf{r}$ if the contour is that portion of the circle $x^2 + y^2 = a^2$ from the point (a,0,3) to (-a,0,3). See Figure 10.3.4.

The parametric equations for this example are $x = a\cos(\theta)$, $y = a\sin(\theta)$, z = 3 with $0 \le \theta \le \pi$. Therefore,

$$\int_{C} \mathbf{F} \cdot d\mathbf{r} = \int_{0}^{\pi} [a^{2} \cos^{2}(\theta) + a^{2} \sin^{2}(\theta)] [-a \sin(\theta) d\theta]$$

$$- 2a^{2} \cos(\theta) \sin(\theta) [a \cos(\theta) d\theta] + a \cos(\theta) \cdot 0 \quad (\mathbf{10.3.12})$$

$$= -a^{3} \int_{0}^{\pi} \sin(\theta) d\theta - 2a^{3} \int_{0}^{\pi} \cos^{2}(\theta) \sin(\theta) d\theta \quad (\mathbf{10.3.13})$$

$$= a^{3} \cos(\theta) \Big|_{0}^{\pi} + \frac{2}{3} a^{3} \cos^{3}(\theta) \Big|_{0}^{\pi} \qquad (\mathbf{10.3.14})$$

$$= -2a^{3} - \frac{4}{2} a^{3} = -\frac{10}{2} a^{3}. \qquad (\mathbf{10.3.15})$$

• Example 10.3.5: Circulation

Let $\mathbf{v}(x, y, z)$ denote the velocity at the point (x, y, z) in a moving fluid. If it varies with time, this is the velocity at a particular instant

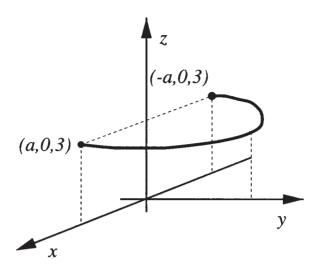


Figure 10.3.4: Diagram for the line integration in Example 10.3.4.

of time. The integral $\oint_C \mathbf{v} \cdot d\mathbf{r}$ around a closed path C is called the *circulation* around that path. The average component of velocity along the path is

$$\overline{v}_s = \frac{\oint_C v_s \, ds}{s} = \frac{\oint_C \mathbf{v} \cdot d\mathbf{r}}{s}, \qquad (10.3.16)$$

where s is the total length of the path. The circulation is thus $\oint_C \mathbf{v} \cdot d\mathbf{r} = \overline{u}_s s$, the product of the length of the path and the average velocity along the path. When the circulation is positive, the flow is more in the direction of integration than opposite to it. Circulation is thus an indication and to some extent a measure of motion around the path.

Problems

Evaluate $\int_C \mathbf{F} \cdot d\mathbf{r}$ for the following vector fields and curves:

- 1. $\mathbf{F} = y \sin(\pi z)\mathbf{i} + x^2 e^y \mathbf{j} + 3xz\mathbf{k}$ and C is the curve x = t, $y = t^2$ and $z = t^3$ from (0, 0, 0) to (1, 1, 1).
- 2. $\mathbf{F} = y\mathbf{i} + z\mathbf{j} + x\mathbf{k}$ and C consists of the line segments (0,0,0) to (2,3,0) and from (2,3,0) to (2,3,4).
- 3. $\mathbf{F} = e^x \mathbf{i} + x e^{xy} \mathbf{j} + x y e^{xyz} \mathbf{k}$ and C is the curve x = t, $y = t^2$ and $z = t^3$ with $0 \le t \le 2$.
- 4. $\mathbf{F} = yz\mathbf{i} + xz\mathbf{j} + xy\mathbf{k}$ and C is the curve $x = t^3$, $y = t^2$ and z = t with $1 \le t \le 2$.

5. $\mathbf{F} = y\mathbf{i} - x\mathbf{j} + 3xy\mathbf{k}$ and C consists of the semicircle $x^2 + y^2 = 4$, z = 0, y > 0 and the line segment from (-2, 0, 0) to (2, 0, 0).

- 6. $\mathbf{F} = (x+2y)\mathbf{i} + (6y-2x)\mathbf{j}$ and C consists of the sides of the triangle with vertices at (0,0,0), (1,1,1) and (1,1,0). Proceed from (0,0,0) to (1,1,1) to (1,1,0) and back to (0,0,0).
- 7. $\mathbf{F} = 2xz\mathbf{i} + 4y^2\mathbf{j} + x^2\mathbf{k}$ and C is taken counterclockwise around the ellipse $x^2/4 + y^2/9 = 1$, z = 1.
- 8. $\mathbf{F} = 2x\mathbf{i} + y\mathbf{j} + z\mathbf{k}$ and C is the contour x = t, $y = \sin(t)$ and $z = \cos(t) + \sin(t)$ with $0 \le t \le 2\pi$.
- 9. $\mathbf{F} = (2y^2 + z)\mathbf{i} + 4xy\mathbf{j} + x\mathbf{k}$ and C is the spiral $x = \cos(t)$, $y = \sin(t)$ and z = t with $0 \le t \le 2\pi$ between the points (1, 0, 0) and $(1, 0, 2\pi)$.
- 10. $\mathbf{F} = x^2 \mathbf{i} + y^2 \mathbf{j} + (z^2 + 2xy)\mathbf{k}$ and C consists of the edges of the triangle with vertices at (0,0,0), (1,1,0), and (0,1,0). Proceed from (0,0,0) to (1,1,0) to (0,1,0) and back to (0,0,0).

10.4 THE POTENTIAL FUNCTION

In Section 10.2 we showed that the curl operation applied to a gradient produces the zero vector: $\nabla \times \nabla \varphi = \mathbf{0}$. Consequently, if we have a vector field \mathbf{F} such that $\nabla \times \mathbf{F} \equiv \mathbf{0}$ everywhere, then that vector field is called a *conservative* field and we may compute a potential φ such that $\mathbf{F} = \nabla \varphi$.

• Example 10.4.1

Let us show that the vector field $\mathbf{F} = ye^{xy}\cos(z)\mathbf{i} + xe^{xy}\cos(z)\mathbf{j} - e^{xy}\sin(z)\mathbf{k}$ is conservative and then find the corresponding potential function.

To show that the field is conservative, we compute the curl of ${\bf F}$ or

$$\nabla \times \mathbf{F} = \begin{vmatrix} \mathbf{i} & \mathbf{j} & \mathbf{k} \\ \frac{\partial}{\partial z} & \frac{\partial}{\partial y} & \frac{\partial}{\partial z} \\ y e^{xy} \cos(z) & x e^{xy} \cos(z) & -e^{xy} \sin(z) \end{vmatrix} = \mathbf{0}. \quad (10.4.1)$$

To find the potential we must solve three partial differential equations:

$$\varphi_x = ye^{xy}\cos(z) = \mathbf{F} \cdot \mathbf{i}, \qquad (10.4.2)$$

$$\varphi_y = xe^{xy}\cos(z) = \mathbf{F} \cdot \mathbf{j} \tag{10.4.3}$$

and

$$\varphi_z = -e^{xy}\sin(z) = \mathbf{F} \cdot \mathbf{k}. \tag{10.4.4}$$

We begin by integrating any one of these three equations. Choosing (10.4.2),

$$\varphi(x, y, z) = e^{xy} \cos(z) + f(y, z). \tag{10.4.5}$$

To find f(y, z) we differentiate (10.4.5) with respect to y and find that

$$\varphi_y = xe^{xy}\cos(z) + f_y(y, z) = xe^{xy}\cos(z)$$
 (10.4.6)

from (10.4.3). Thus, $f_y = 0$ and f(y, z) can only be a function of z, say g(z). Then,

$$\varphi(x, y, z) = e^{xy} \cos(z) + g(z). \tag{10.4.7}$$

Finally,

$$\varphi_z = -e^{xy}\sin(z) + g'(z) = -e^{xy}\sin(z)$$
 (10.4.8)

from (10.4.4) and g'(z) = 0. Therefore, the potential is

$$\varphi(x, y, z) = e^{xy} \cos(z) + \text{constant.}$$
 (10.4.9)

Potentials can be very useful in computing line integrals because

$$\int_{C} \mathbf{F} \cdot d\mathbf{r} = \int_{C} \varphi_{x} \, dx + \varphi_{y} \, dy + \varphi_{z} \, dz = \int_{C} d\varphi = \varphi(B) - \varphi(A), \ (\mathbf{10.4.10})$$

where the point B is the terminal point of the integration while the point A is the starting point. Thus, any path integration between any two points is path independent.

Finally, if we close the path so that A and B coincide, then

$$\oint_C \mathbf{F} \cdot d\mathbf{r} = 0. \tag{10.4.11}$$

It should be noted that the converse is *not* true. Just because $\oint_C \mathbf{F} \cdot d\mathbf{r} = 0$, we do not necessarily have a conservative field \mathbf{F} .

In summary then, an irrotational vector in a given region has three fundamental properties: (1) its integral around every simply connected circuit is zero, (2) its curl equals zero, (3) it is the gradient of a scalar function. For continuously differentiable vectors these properties are equivalent. For vectors which are only piece-wise differentiable, this is not true. Generally the first property is the most fundamental and taken as the definition of irrotationality.

• Example 10.4.2

Using the potential found in Example 10.4.1, let us find the value of the line integral $\int_C \mathbf{F} \cdot d\mathbf{r}$ from the point (0,0,0) to $(-1,2,\pi)$.

From (10.4.9),

$$\int_{C} \mathbf{F} \cdot d\mathbf{r} = \left[e^{xy} \cos(z) + \text{constant} \right]_{(0,0,0)}^{(-1,2,\pi)} = -1 - e^{-2}. \quad (\mathbf{10.4.12})$$

Problems

Verify that the following vector fields are conservative and then find the corresponding potential:

1.
$$\mathbf{F} = 2xy\mathbf{i} + (x^2 + 2yz)\mathbf{j} + (y^2 + 4)\mathbf{k}$$

2.
$$\mathbf{F} = (2x + 2ze^{2x})\mathbf{i} + (2y - 1)\mathbf{j} + e^{2x}\mathbf{k}$$

$$3. \mathbf{F} = yz\mathbf{i} + xz\mathbf{j} + xy\mathbf{k}$$

4.
$$\mathbf{F} = 2x\mathbf{i} + 3y^2\mathbf{j} + 4z^3\mathbf{k}$$

5.
$$\mathbf{F} = [2x\sin(y) + e^{3z}]\mathbf{i} + x^2\cos(y)\mathbf{j} + (3xe^{3z} + 4)\mathbf{k}$$

6.
$$\mathbf{F} = (2x+5)\mathbf{i} + 3y^2\mathbf{j} + (1/z)\mathbf{k}$$
 7. $\mathbf{F} = e^{2z}\mathbf{i} + 3y^2\mathbf{j} + 2xe^{2z}\mathbf{k}$

8.
$$\mathbf{F} = y\mathbf{i} + (x+z)\mathbf{j} + y\mathbf{k}$$

$$9. \mathbf{F} = (z+y)\mathbf{i} + x\mathbf{j} + x\mathbf{k}.$$

10.5 SURFACE INTEGRALS

Surface integrals appear in such diverse fields as electromagnetism and fluid mechanics. For example, if we were oceanographers we might be interested in the rate of volume of seawater through an instrument which has the curved surface S. The volume rate equals $\iint_S \mathbf{v} \cdot \mathbf{n} \, d\sigma$, where \mathbf{v} is the velocity and $\mathbf{n} \, d\sigma$ is an infinitesimally small element on the surface of the instrument. The surface element $\mathbf{n} \, d\sigma$ must have an orientation (given by \mathbf{n}) because it makes a considerable difference whether the flow is directly through the surface or at right angles. More generally, if the surface encloses a three-dimensional volume, then we have a closed surface integral.

To illustrate the concept of computing a surface integral, we will do three examples with simple geometries. Later we will show how to use surface coordinates to do more complicated geometries.

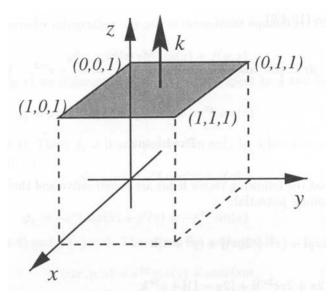


Figure 10.5.1: Diagram for the surface integration in Example 10.5.1.

• Example 10.5.1

Let us find the flux out the top of a unit cube if the vector field is $\mathbf{F} = x\mathbf{i} + y\mathbf{j} + z\mathbf{k}$. See Figure 10.5.1.

The top of a unit cube consists of the surface z = 1 with $0 \le x \le 1$ and $0 \le y \le 1$. By inspection the unit normal to this surface is n = k or n = -k. Because we are interested in the flux *out* of the unit cube, n = k, and

$$\iint_{S} \mathbf{F} \cdot \mathbf{n} \, d\sigma = \int_{0}^{1} \int_{0}^{1} (x\mathbf{i} + y\mathbf{j} + \mathbf{k}) \cdot \mathbf{k} \, dx \, dy = 1$$
 (10.5.1)

because z = 1.

• Example 10.5.2

Let us find the flux out of that portion of the cylinder $y^2 + z^2 = 4$ in the first octant bounded by x = 0, x = 3, y = 0, and z = 0. The vector field is $\mathbf{F} = x\mathbf{i} + 2z\mathbf{j} + y\mathbf{k}$. See Figure 10.5.2.

Because we are dealing with a cylinder, cylindrical coordinates are appropriate. Let $y=2\cos(\theta)$, $z=2\sin(\theta)$, and x=x with $0 \le \theta \le \pi/2$. To find **n**, we use the gradient in conjunction with the definition of the surface of the cylinder $f(x,y,z)=y^2+z^2=4$. Then

$$\mathbf{n} = \frac{\nabla f}{|\nabla f|} = \frac{2y\mathbf{j} + 2z\mathbf{k}}{\sqrt{4y^2 + 4z^2}} = \frac{y}{2}\mathbf{j} + \frac{z}{2}\mathbf{k}$$
(10.5.2)

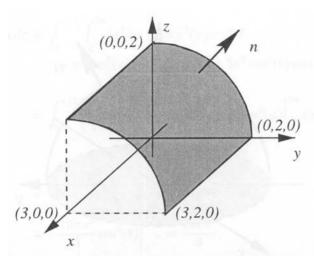


Figure 10.5.2: Diagram for the surface integration in Example 10.5.2.

because $y^2 + z^2 = 4$ along the surface. Because we want the flux *out* of the surface, then $\mathbf{n} = y\mathbf{j}/2 + z\mathbf{k}/2$ whereas the flux *into* the surface would require $\mathbf{n} = -y\mathbf{j}/2 - z\mathbf{k}/2$. Therefore,

$$\mathbf{F} \cdot \mathbf{n} = (x\mathbf{i} + 2z\mathbf{j} + y\mathbf{k}) \cdot \left(\frac{y}{2}\mathbf{j} + \frac{z}{2}\mathbf{k}\right) = \frac{3yz}{2} = 6\cos(\theta)\sin(\theta). \quad (10.5.3)$$

What is $d\sigma$? Our infinitesimal surface area has a side in the x direction of length dx and a side in the θ direction of length $2 d\theta$ because the radius equals 2. Therefore, $d\sigma = 2 dx d\theta$.

Bringing all of these elements together,

$$\iint_{S} \mathbf{F} \cdot \mathbf{n} \, d\sigma = \int_{0}^{3} \int_{0}^{\pi/2} 12 \cos(\theta) \sin(\theta) \, d\theta \, dx \qquad (10.5.4)$$
$$= 6 \int_{0}^{3} \left[\sin^{2}(\theta) \Big|_{0}^{\pi/2} \right] \, dx = 6 \int_{0}^{3} dx = 18. \, (10.5.5)$$

As counterpoint to this example, let us find the flux out of the pie-shaped surface at x=3. In this case, $y=r\cos(\theta)$ and $z=r\sin(\theta)$ and

$$\iint_{S} \mathbf{F} \cdot \mathbf{n} \, d\sigma = \int_{0}^{\pi/2} \int_{0}^{2} \left[3\mathbf{i} + 2r \sin(\theta) \mathbf{j} + r \cos(\theta) \mathbf{k} \right] \cdot \mathbf{i} \, r \, dr \, d\theta \quad (10.5.6)$$
$$= 3 \int_{0}^{\pi/2} \int_{0}^{2} r \, dr \, d\theta = 3\pi. \quad (10.5.7)$$

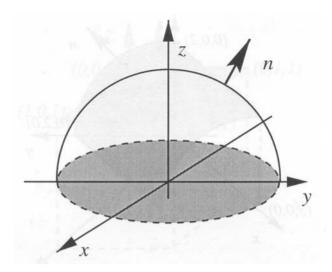


Figure 10.5.3: Diagram for the surface integration in Example 10.5.3.

• Example 10.5.3

Let us find the flux of the vector field $\mathbf{F} = y^2\mathbf{i} + x^2\mathbf{j} + 5z\mathbf{k}$ out of the hemispheric surface $x^2 + y^2 + z^2 = a^2$, z > 0. See Figure 10.5.3.

We begin by finding the outwardly pointing normal. Because the surface is defined by $f(x, y, z) = x^2 + y^2 + z^2 = a^2$,

$$\mathbf{n} = \frac{\nabla f}{|\nabla f|} = \frac{2x\mathbf{i} + 2y\mathbf{j} + 2z\mathbf{k}}{\sqrt{4x^2 + 4y^2 + 4z^2}} = \frac{x}{a}\mathbf{i} + \frac{y}{a}\mathbf{j} + \frac{z}{a}\mathbf{k}$$
(10.5.8)

because $x^2 + y^2 + z^2 = a^2$. This is also the outwardly pointing normal because $\mathbf{n} = \mathbf{r}/a$, where \mathbf{r} is the radial vector.

Using spherical coordinates, $x=a\cos(\varphi)\sin(\theta), y=a\sin(\varphi)\sin(\theta),$ and $z=a\cos(\theta),$ where φ is the angle made by the projection of the point onto the equatorial plane, measured from the x-axis, and θ is the colatitude or "cone angle" measured from the z-axis. To compute $d\sigma$, the infinitesimal length in the θ direction is $ad\theta$ while in the φ direction it is $a\sin(\theta)d\varphi$, where the $\sin(\theta)$ factor takes into account the convergence of the meridians. Therefore, $d\sigma=a^2\sin(\theta)d\theta$ and

$$\iint_{S} \mathbf{F} \cdot \mathbf{n} \, d\sigma = \int_{0}^{\pi/2} \int_{0}^{2\pi} \left[a^{4} \cos(\varphi) \sin^{2}(\varphi) \sin^{4}(\theta) + a^{4} \cos^{2}(\varphi) \sin(\varphi) \sin^{4}(\theta) + 5a^{3} \cos^{2}(\theta) \sin(\theta) \right] \, d\varphi \, d\theta$$
(10.5.11)

$$= \int_0^{\pi/2} \left[\frac{a^4}{3} \sin^3(\varphi) \Big|_0^{2\pi} \sin^4(\theta) - \frac{a^4}{3} \cos^3(\varphi) \Big|_0^{2\pi} \sin^4(\theta) + 5a^3 \cos^2(\theta) \sin(\theta) \varphi \Big|_0^{2\pi} \right] d\theta$$
 (10.5.12)

$$= 10\pi a^3 \int_0^{\pi/2} \cos^2(\theta) \sin(\theta) d\theta$$
 (10.5.13)

$$= -\frac{10\pi a^3}{3}\cos^3(\theta)\bigg|_0^{\pi/2} = \frac{10\pi a^3}{3}.$$
 (10.5.14)

Although these techniques apply for simple geometries such as a cylinder or sphere, we would like a *general* method for treating any arbitrary surface. We begin by noting that a surface is an aggregate of points whose coordinates are functions of two variables. For example, in the previous example, the surface was described by the coordinates φ and θ . Let us denote these surface coordinates in general by u and v. Consequently, on any surface we can reexpress x, y, and z in terms of u and v: x = x(u, v), y = y(u, v), and z = z(u, v).

Next, we must find an infinitesimal element of area. The position vector to the surface is $\mathbf{r} = x(u,v)\mathbf{i} + y(u,v)\mathbf{j} + z(u,v)\mathbf{k}$. Therefore, the tangent vectors along v = constant, \mathbf{r}_u , and along u = constant, \mathbf{r}_v , equal

$$\mathbf{r}_u = x_u \mathbf{i} + y_u \mathbf{j} + z_u \mathbf{k} \tag{10.5.15}$$

and

$$\mathbf{r}_v = x_v \mathbf{i} + y_v \mathbf{j} + z_v \mathbf{k}. \tag{10.5.16}$$

Consequently, the sides of the infinitesimal area is $\mathbf{r}_u du$ and $\mathbf{r}_v dv$. Therefore, the vectorial area of the parallelogram that these vectors form is

$$\mathbf{n} d\sigma = \mathbf{r}_u \times \mathbf{r}_v du dv \qquad (10.5.17)$$

and is called the vector element of area on the surface. Thus, we may convert $\mathbf{F} \cdot \mathbf{n} d\sigma$ into an expression involving only u and v and then evaluate the surface integral by integrating over the appropriate domain in the uv-plane. Of course, we are in trouble if $\mathbf{r}_u \times \mathbf{r}_v = \mathbf{0}$. Therefore, we only treat regular points where $\mathbf{r}_u \times \mathbf{r}_v \neq \mathbf{0}$. In the next few examples, we show how to use these surface coordinates to evaluate surface integrals.

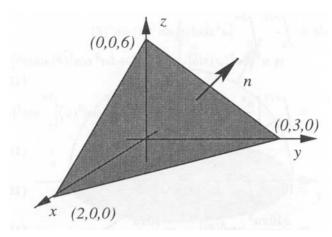


Figure 10.5.5: Diagram for the surface integration in Example 10.5.4.

• Example 10.5.4

Let us find the flux of the vector field $\mathbf{F} = x\mathbf{i} + y\mathbf{j} + z\mathbf{k}$ through the top of the plane 3x + 2y + z = 6 which lies in the first octant. See Figure 10.5.5.

Our parametric equations are x = u, y = v, and z = 6 - 3u - 2v. Therefore,

$$\mathbf{r} = u\mathbf{i} + v\mathbf{j} + (6 - 3u - 2v)\mathbf{k}$$
 (10.5.18)

so that

$$\mathbf{r}_u = \mathbf{i} - 3\mathbf{k}, \quad \mathbf{r}_v = \mathbf{j} - 2\mathbf{k} \tag{10.5.19}$$

and

$$\mathbf{r}_u \times \mathbf{r}_v = 3\mathbf{i} + 2\mathbf{j} + \mathbf{k}. \tag{10.5.20}$$

Bring all of these elements together,

$$\iint_{S} \mathbf{F} \cdot \mathbf{n} \, d\sigma = \int_{0}^{2} \int_{0}^{3-3u/2} (3u + 2v + 6 - 3u - 2v) \, dv \, du \quad (\mathbf{10.5.21})$$

$$= 6 \int_{0}^{2} \int_{0}^{3-3u/2} \, dv \, du = 6 \int_{0}^{2} (3 - 3u/2) \, du \quad (\mathbf{10.5.22})$$

$$= 6 \left(3u - \frac{3}{4}u^{2} \right) \Big|_{0}^{2} = 18. \quad (\mathbf{10.5.23})$$

To set up the limits of integration, we note that the area in u, v space corresponds to the xy-plane. On the xy-plane, z = 0 and 3u + 2v = 6, along with boundaries u = v = 0.

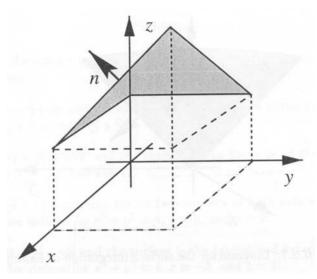


Figure 10.5.6: Diagram for the surface integration in Example 10.5.5.

Example 10.5.5

Let us find the flux of the vector field $\mathbf{F} = x\mathbf{i} + y\mathbf{j} + z\mathbf{k}$ through the top of the surface z = xy + 1 which covers the square $0 \le x \le 1$, $0 < y \le 1$ in the xy-plane. See Figure 10.5.6.

Our parametric equations are x=u, y=v, and z=uv+1 with $0 \le u \le 1$ and $0 \le v \le 1$. Therefore,

$$\mathbf{r} = u\mathbf{i} + v\mathbf{j} + (uv + 1)\mathbf{k}$$
 (10.5.24)

so that

$$\mathbf{r}_u = \mathbf{i} + v\mathbf{k}, \qquad \mathbf{r}_v = \mathbf{j} + u\mathbf{k} \tag{10.5.25}$$

and

$$\mathbf{r}_u \times \mathbf{r}_v = -v\mathbf{i} - u\mathbf{j} + \mathbf{k}. \tag{10.5.26}$$

Bring all of these elements together,

$$\iint_{S} \mathbf{F} \cdot \mathbf{n} \, d\sigma = \int_{0}^{1} \int_{0}^{1} \left[u\mathbf{i} + v\mathbf{j} + (uv + 1)\mathbf{k} \right] \cdot \left(-v\mathbf{i} - u\mathbf{j} + \mathbf{k} \right) du \, dv$$

$$(10.5.27)$$

$$= \int_{0}^{1} \int_{0}^{1} (1 - uv) \, du \, dv = \int_{0}^{1} \left(u - \frac{1}{2}u^{2}v \right) \Big|_{0}^{1} \, dv \, (10.5.28)$$

$$= \int_{0}^{1} \left(1 - \frac{1}{2}v \right) \, dv = \left(v - \frac{1}{4}v^{2} \right) \Big|_{0}^{1} = \frac{3}{4}.$$

$$(10.5.29)$$

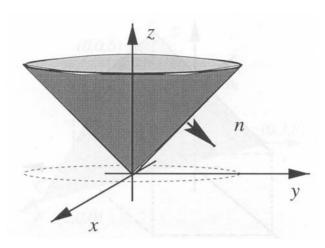


Figure 10.5.7: Diagram for the surface integration in Example 10.5.6.

• Example 10.5.6

Let us find the flux of the vector field $\mathbf{F} = 4xz\mathbf{i} + xyz^2\mathbf{j} + 3z\mathbf{k}$ through the exterior surface of the cone $z^2 = x^2 + y^2$ above the xy-plane and below z = 4. See Figure 10.5.7.

A natural choice for the surface coordinates is polar coordinates r and θ . Because $x = r \cos(\theta)$ and $y = r \sin(\theta)$, z = r. Then

$$\mathbf{r} = r\cos(\theta)\mathbf{i} + r\sin(\theta)\mathbf{j} + r\mathbf{k}$$
 (10.5.30)

with $0 \le r \le 4$ and $0 \le \theta \le 2\pi$ so that

$$\mathbf{r}_r = \cos(\theta)\mathbf{i} + \sin(\theta)\mathbf{j} + \mathbf{k}, \mathbf{r}_\theta = -r\sin(\theta)\mathbf{i} + r\cos(\theta)\mathbf{j}$$
 (10.5.31)

and

$$\mathbf{r}_r \times \mathbf{r}_\theta = -r\cos(\theta)\mathbf{i} - r\sin(\theta)\mathbf{j} + r\mathbf{k}.$$
 (10.5.32)

This is the unit area *inside* the cone. Because we want the exterior surface, we must take the negative of (10.5.32). Bring all of these elements together,

$$\iint_{S} \mathbf{F} \cdot \mathbf{n} \, d\sigma = \int_{0}^{4} \int_{0}^{2\pi} \left\{ [4r \cos(\theta)] r [r \cos(\theta)] + [r^{2} \sin(\theta) \cos(\theta)] r^{2} [r \sin(\theta)] - 3r^{2} \right\} d\theta \, dr \qquad (\mathbf{10.5.33})$$

$$= \int_{0}^{4} \left\{ 2r^{3} \left[\theta + \frac{1}{2} \sin(2\theta) \right] \Big|_{0}^{2\pi} + r^{5} \frac{1}{3} \sin^{3}(\theta) \Big|_{0}^{2\pi} - 3r^{2} \theta \Big|_{0}^{2\pi} \right\} dr \qquad (\mathbf{10.5.34})$$

$$= \int_{0}^{4} \left(4\pi r^{3} - 6\pi r^{2} \right) dr = \left(\pi r^{4} - 2\pi r^{3} \right) \Big|_{0}^{4} = 128\pi \cdot (\mathbf{10.5.35})$$

Problems

Compute the surface integral $\iint_S \mathbf{F} \cdot \mathbf{n} \, d\sigma$ for the following vector fields and surfaces:

- 1. $\mathbf{F} = x\mathbf{i} z\mathbf{j} + y\mathbf{k}$ and the surface is the top portion of the z = 1 plane where $0 \le x \le 1$ and $0 \le y \le 1$.
- 2. $\mathbf{F} = x\mathbf{i} + y\mathbf{j} + xz\mathbf{k}$ and the surface is the top side of the cylinder $x^2 + y^2 = 9$, z = 0, and z = 1.
- 3. $\mathbf{F} = xy\mathbf{i} + z\mathbf{j} + xz\mathbf{k}$ and the surface consists of both exterior *ends* of the cylinder defined by $x^2 + y^2 = 4$, z = 0, and z = 2.
- 4. $\mathbf{F} = x\mathbf{i} + z\mathbf{j} + y\mathbf{k}$ and the surface is the lateral and exterior side of the cylinder defined by $x^2 + y^2 = 4$, z = -3, and z = 3.
- 5. $\mathbf{F} = xy\mathbf{i} + z^2\mathbf{j} + y\mathbf{k}$ and the surface is the curved exterior side of the cylinder $y^2 + z^2 = 9$ in the first octant bounded by x = 0, x = 1, y = 0, and z = 0.
- 6. $\mathbf{F} = y\mathbf{j} + z^2\mathbf{k}$ and the surface is the exterior of the semicircular cylinder $y^2 + z^2 = 4$, $z \ge 0$ cut by the planes x = 0 and x = 1.
- 7. $\mathbf{F} = z\mathbf{i} + x\mathbf{j} + y\mathbf{k}$ and the surface is the curved exterior side of the cylinder $x^2 + y^2 = 4$ in the first octant cut by the planes z = 1 and z = 2.
- 8. $\mathbf{F} = x^2 \mathbf{i} z^2 \mathbf{j} + yz\mathbf{k}$ and the surface is the exterior of the hemispheric surface of $x^2 + y^2 + z^2 = 16$ above the plane z = 2.
- 9. $\mathbf{F} = y\mathbf{i} + x\mathbf{j} + y\mathbf{k}$ and the surface is the top of the surface z = x + 1 where $-1 \le x \le 1$ and $-1 \le y \le 1$.
- 10. $\mathbf{F} = z\mathbf{i} + x\mathbf{j} 3z\mathbf{k}$ and the surface is the top of the plane x + y + z = 2a that lies above the square $0 \le x \le a$, $0 \le y \le a$ in the xy-plane.
- 11. $\mathbf{F} = (y^2 + z^2)\mathbf{i} + (x^2 + z^2)\mathbf{j} + (x^2 + y^2)\mathbf{k}$ and the surface is the top of the surface $z = 1 x^2$ with $-1 \le x \le 1$ and $-2 \le y \le 2$.
- 12. $\mathbf{F} = y^2 \mathbf{i} + xz \mathbf{j} \mathbf{k}$ and the surface is the cone $z = \sqrt{x^2 + y^2}$, $0 \le z \le 1$ with the normal pointing away from the z-axis.
- 13. $\mathbf{F} = y^2 \mathbf{i} + x^2 \mathbf{j} + 5z \mathbf{k}$ and the surface is the top of the plane z = y + 1 where $-1 \le x \le 1$ and $-1 \le y \le 1$.

14. $\mathbf{F} = -y\mathbf{i} + x\mathbf{j} + z\mathbf{k}$ and the surface is the exterior or bottom of the paraboloid $z = x^2 + y^2$ where $0 \le z \le 1$.

15. $\mathbf{F} = -y\mathbf{i} + x\mathbf{j} + 6z^2\mathbf{k}$ and the surface is the exterior of the paraboloids $z = 4 - x^2 - y^2$ and $z = x^2 + y^2$.

10.6 GREEN'S LEMMA

Consider a rectangle in the xy-plane which is bounded by the lines $x=a, \ x=b, \ y=c,$ and y=d. We assume that the boundary of the rectangle is a piece-wise smooth curve which we denote by C. If we have a continuously differentiable vector function $\mathbf{F}=P(x,y)\mathbf{i}+Q(x,y)\mathbf{j}$ at each point of enclosed region R, then

$$\iint_{R} \frac{\partial Q}{\partial x} dA = \int_{c}^{d} \left[\int_{a}^{b} \frac{\partial Q}{\partial x} dx \right] dy$$
 (10.6.1)

$$= \int_{c}^{d} Q(b, y) dy - \int_{c}^{d} Q(a, y) dy \qquad (10.6.2)$$

$$= \oint_C Q(x, y) \, dy, \tag{10.6.3}$$

where the last integral is a closed line integral counterclockwise around the rectangle because the horizontal sides vanish since dy = 0. By similar arguments,

$$\iint_{R} \frac{\partial P}{\partial y} dA = -\oint_{C} P(x, y) dx$$
 (10.6.4)

so that

$$\iint_{R} \left(\frac{\partial Q}{\partial x} - \frac{\partial P}{\partial y} \right) dA = \oint_{C} P(x, y) dx + Q(x, y) dy.$$
 (10.6.5)

This result, often known as Green's lemma, may be expressed in vector form as

$$\oint_C \mathbf{F} \cdot d\mathbf{r} = \iint_R \nabla \times \mathbf{F} \cdot \mathbf{k} \, dA. \tag{10.6.6}$$

Although this proof was for a rectangular area, it can be generalized to any simply closed region on the xy-plane as follows. Consider

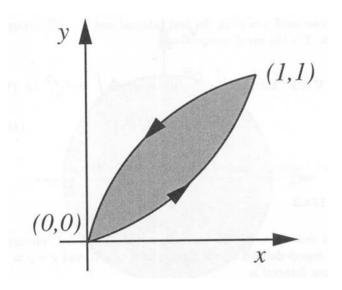


Figure 10.6.1: Diagram for the verification of Green's lemma in Example 10.6.1.

an area which is surrounded by simply closed curves. Within the closed contour we can divide the area into an infinite number of infinitesimally small rectangles and apply (10.6.6) to each rectangle. When we sum up all of these rectangles, we find $\iint_R \nabla \times \mathbf{F} \cdot \mathbf{k} \, dA$, where the integration is over the entire surface area. On the other hand, away from the boundary, the line integral along any one edge of a rectangle cancels the line integral along the same edge in a contiguous rectangle. Thus, the only nonvanishing contribution from the line integrals arises from the outside boundary of the domain $\oint_C \mathbf{F} \cdot d\mathbf{r}$.

• Example 10.6.1

Let us verify Green's lemma using the vector field $\mathbf{F} = (3x^2 - 8y^2)\mathbf{i} + (4y - 6xy)\mathbf{j}$ and the enclosed area lies between the curves $y = \sqrt{x}$ and $y = x^2$. The two curves intersect at x = 0 and x = 1. See Figure 10.6.1. We begin with the line integral:

$$\oint_C \mathbf{F} \cdot d\mathbf{r} = \int_0^1 (3x^2 - 8x^4) \, dx + (4x^2 - 6x^3)(2x \, dx)
+ \int_1^0 (3x^2 - 8x) \, dx + (4x^{1/2} - 6x^{3/2})(\frac{1}{2}x^{-1/2} \, dx) \mathbf{10.6.7})
= \int_0^1 (-20x^4 + 8x^3 + 11x - 2) \, dx = \frac{3}{2}.$$
(10.6.8)

In (10.6.7) we used $y = x^2$ in the first integral and $y = \sqrt{x}$ in our return integration. For the areal integration,

$$\iint_{R} \nabla \times \mathbf{F} \cdot \mathbf{k} \, dA = \int_{0}^{1} \int_{x^{2}}^{\sqrt{x}} 10y \, dy \, dx = \int_{0}^{1} 5y^{2} \Big|_{x^{2}}^{\sqrt{x}} \, dx \quad (10.6.9)$$
$$= 5 \int_{0}^{1} (x - x^{4}) \, dx = \frac{3}{2} \qquad (10.6.10)$$

and Green's lemma is verified in this particular case.

• Example 10.6.2

Let us redo Example 10.6.1 except that the closed contour is the triangular region defined by the lines x = 0, y = 0, and x + y = 1.

The line integral is

$$\oint_{C} \mathbf{F} \cdot d\mathbf{r} = \int_{0}^{1} (3x^{2} - 8 \cdot 0^{2}) dx + (4 \cdot 0 - 6x \cdot 0) \cdot 0$$

$$+ \int_{0}^{1} [3(1 - y)^{2} - 8y^{2}] (-dy) + [4y - 6(1 - y)y] dy$$

$$+ \int_{1}^{0} (3 \cdot 0^{2} - 8y^{2}) \cdot 0 + (4y - 6 \cdot 0 \cdot y) dy \qquad (\mathbf{10.6.11})$$

$$= \int_{0}^{1} 3x^{2} dx - \int_{0}^{1} 4y dy + \int_{0}^{1} (-3 + 4y + 11y^{2}) dy \quad (\mathbf{10.6.12})$$

$$= x^{3} \Big|_{0}^{1} - 2y^{2} \Big|_{0}^{1} + (-3y + 2y^{2} + \frac{11}{3}y^{3}) \Big|_{0}^{1} = \frac{5}{3}. \qquad (\mathbf{10.6.13})$$

On the other hand, the areal integration is

$$\iint_{R} \nabla \times \mathbf{F} \cdot \mathbf{k} \, dA = \int_{0}^{1} \int_{0}^{1-x} 10y \, dy \, dx = \int_{0}^{1} 5y^{2} \Big|_{0}^{1-x} \, dx \qquad (10.6.14)$$
$$= 5 \int_{0}^{1} (1-x)^{2} \, dx = -\frac{5}{3} (1-x)^{3} \Big|_{0}^{1} = \frac{5}{3} \qquad (10.6.15)$$

and Green's lemma is verified in this particular case.

• Example 10.6.3

Let us verify Green's lemma using the vector field $\mathbf{F} = (3x + 4y)\mathbf{i} + (2x - 3y)\mathbf{j}$ and the closed contour is a circle of radius two centered at the origin of the xy-plane. See Figure 10.6.2.

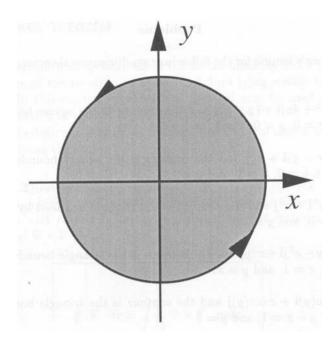


Figure 10.6.2: Diagram for the verification of Green's lemma in Example 10.6.3.

Beginning with the line integration,

$$\oint_{C} \mathbf{F} \cdot d\mathbf{r} = \int_{0}^{2\pi} [6\cos(\theta) + 8\sin(\theta)][-2\sin(\theta) \, d\theta]
+ [4\cos(\theta) - 6\sin(\theta)][2\cos(\theta) \, d\theta]$$

$$= \int_{0}^{2\pi} [-24\cos(\theta)\sin(\theta) - 16\sin^{2}(\theta) + 8\cos^{2}(\theta)] \, d\theta$$

$$= 12\cos^{2}(\theta)|_{0}^{2\pi} - 8\left[\theta - \frac{1}{2}\sin(2\theta)\right]|_{0}^{2\pi} + 4\left[\theta + \frac{1}{2}\sin(2\theta)\right]|_{0}^{2\pi}$$

$$= -8\pi.$$
(10.6.19)

For the areal integration,

$$\iint_{R} \nabla \times \mathbf{F} \cdot \mathbf{k} \, dA = \int_{0}^{2} \int_{0}^{2\pi} -2 \, r \, d\theta \, dr = -8\pi \tag{10.6.20}$$

and Green's lemma is verified in the special case.

Problems

Verify Green's lemma for the following two-dimensional vector fields and contours:

- 1. $\mathbf{F} = (x^2 + 4y)\mathbf{i} + (y x)\mathbf{j}$ and the contour is the square bounded by the lines x = 0, y = 0, x = 1, and y = 1.
- 2. $\mathbf{F} = (x y)\mathbf{i} + xy\mathbf{j}$ and the contour is the square bounded by the lines x = 0, y = 0, x = 1, and y = 1.
- 3. $\mathbf{F} = -y^2\mathbf{i} + x^2\mathbf{j}$ and the contour is the triangle bounded by the lines x = 1, y = 0, and y = x.
- 4. $\mathbf{F} = (xy x^2)\mathbf{i} + x^2y\mathbf{j}$ and the contour is the triangle bounded by the line y = 0, x = 1, and y = x.
- 5. $\mathbf{F} = \sin(y)\mathbf{i} + x\cos(y)\mathbf{j}$ and the contour is the triangle bounded by x + y = 1, y x = 1, and y = 0.
- 6. $\mathbf{F} = y^2 \mathbf{i} + x^2 \mathbf{j}$ and the contour is the same contour used in problem 4.
- 7. $\mathbf{F} = -y^2 \mathbf{i} + x^2 \mathbf{j}$ and the contour is the circle $x^2 + y^2 = 4$.
- 8. $\mathbf{F} = -x^2\mathbf{i} + xy^2\mathbf{j}$ and the contour is the closed circle of radius a.
- 9. $\mathbf{F} = (6y+x)\mathbf{i} + (y+2x)\mathbf{j}$ and the contour is the circle $(x-1)^2 + (y-2)^2 = 4$.
- 10. $\mathbf{F} = (x+y)\mathbf{i} + (2x^2 y^2)\mathbf{j}$ and the contour is the boundary of the region determined by the graphs of $y = x^2$ and y = 4.
- 11. $\mathbf{F} = 3y\mathbf{i} + 2x\mathbf{j}$ and the contour is the boundary of the region determined by the graphs of y = 0 and $y = \sin(x)$ with $0 \le x \le \pi$.
- 12. $\mathbf{F} = -16y\mathbf{i} + (4e^y + 3x^2)\mathbf{j}$ and the contour is the pie wedge defined by the lines y = x, y = -x, $x^2 + y^2 = 4$, and y > 0.

10.7 STOKES' THEOREM

In Section 10.2 we introduced the vector quantity $\nabla \times \mathbf{v}$ which gives a measure of the rotation of a parcel of fluid lying within the velocity field \mathbf{v} . In this section we show how the curl may be used to simplify the calculation of certain closed line integrals.

This relationship between a closed line integral and a surface integral involving the curl is

Stokes' Theorem: The circulation of $\mathbf{F} = P\mathbf{i} + Q\mathbf{j} + R\mathbf{k}$ around the closed boundary C of an oriented surface S in the direction counterclockwise with respect to the surface's unit normal vector \mathbf{n} equals the integral of $\nabla \times \mathbf{F} \cdot \mathbf{n}$ over S or

$$\oint_C \mathbf{F} \cdot d\mathbf{r} = \iint_S \nabla \times \mathbf{F} \cdot \mathbf{n} \, d\sigma. \tag{10.7.1}$$

Stokes' theorem requires that all of the functions and derivatives be continuous.

The proof of Stokes' theorem is as follows: Consider a finite surface S whose boundary is the loop C. We divide this surface into a number of small elements $\mathbf{n} \, d\sigma$ and compute the circulation $d\Gamma = \oint_L \mathbf{F} \cdot d\mathbf{r}$ around each element. When we add all of the circulations together, the contribution from an integration along a boundary line between two adjoining elements cancels out because the boundary is transversed once in each direction. For this reason, the only contributions that survive are those parts where the element boundaries form part of C. Thus, the sum of all circulations equals $\oint_C \mathbf{F} \cdot d\mathbf{r}$, the circulation around the edge of the whole surface.

Next, let us compute the circulation another way. We begin by finding the Taylor expansion for P(x, y, z) about the arbitrary point (x_0, y_0, z_0) :

$$P(x, y, z) = P(x_0, y_0, z_0) + (x - x_0) \frac{\partial P(x_0, y_0, z_0)}{\partial x} + (y - y_0) \frac{\partial P(x_0, y_0, z_0)}{\partial y} + (z - z_0) \frac{\partial P(x_0, y_0, z_0)}{\partial z} + \cdots$$
(10.7.2)




Figure 10.7.1: Sir George Gabriel Stokes (1819–1903) was Lucasian Professor of Mathematics at Cambridge University from 1849 until his death. Having learned of an integral theorem from his friend Lord Kelvin, Stokes included it a few years later among his questions on an examination that he wrote for the Smith prize. It is this integral theorem that we now call Stokes' theorem. (Portrait courtesy of the Royal Society of London.)

with similar expansions for Q(x, y, z) and R(x, y, z). Then

$$d\Gamma = \oint_{L} \mathbf{F} \cdot d\mathbf{r} = P(x_{0}, y_{0}, z_{0}) \oint_{L} dx + \frac{\partial P(x_{0}, y_{0}, z_{0})}{\partial x} \oint_{L} (x - x_{0}) dx$$

$$+ \frac{\partial P(x_{0}, y_{0}, z_{0})}{\partial y} \oint_{L} (y - y_{0}) dy + \cdots$$

$$+ \frac{\partial Q(x_{0}, y_{0}, z_{0})}{\partial x} \oint_{L} (x - x_{0}) dy + \cdots, \qquad (10.7.3)$$

where L denotes some small loop located in the surface S. Note that integrals such as $\oint_L dx$ and $\oint_L (x - x_0) dx$ will vanish.

If we now require that the loop integrals be in the *clockwise* or *positive* sense so that we preserve the right-hand screw convention, then

$$\mathbf{n} \cdot \mathbf{k} \,\delta \sigma = \oint_L (x - x_0) \, dy = -\oint_L (y - y_0) \, dx, \qquad (10.7.4)$$

$$\mathbf{n} \cdot \mathbf{j} \,\delta \sigma = \oint_L (z - z_0) \, dx = -\oint_L (x - x_0) \, dz, \qquad (10.7.5)$$

$$\mathbf{n} \cdot \mathbf{i} \,\delta \sigma = \oint_L (y - y_0) \, dz = -\oint_L (z - z_0) \, dy \tag{10.7.6}$$

and

$$d\Gamma = \left(\frac{\partial R}{\partial y} - \frac{\partial Q}{\partial z}\right) \mathbf{i} \cdot \mathbf{n} \,\delta \sigma + \left(\frac{\partial P}{\partial z} - \frac{\partial R}{\partial x}\right) \mathbf{j} \cdot \mathbf{n} \,\delta \sigma$$
$$+ \left(\frac{\partial Q}{\partial x} - \frac{\partial P}{\partial y}\right) \mathbf{k} \cdot \mathbf{n} \,\delta \sigma = \nabla \times \mathbf{F} \cdot \mathbf{n} \,\delta \sigma \tag{10.7.7}$$

Therefore, the sum of all circulations in the limit when all elements are made infinitesimally small becomes the surface integral $\iint_S \nabla \times \mathbf{F} \cdot \mathbf{n} \, d\sigma$ and Stokes' theorem is proven.

In the following examples we first apply Stokes' theorem to a few simple geometries. We then show how to apply this theorem to more complicated geometries.⁴

• Example 10.7.1

Let us verify Stokes' theorem using the vector field $\mathbf{F} = x^2\mathbf{i} + 2x\mathbf{j} + z^2\mathbf{k}$ and the closed curve is a square with vertices at (0,0,3), (1,0,3), (1,1,3) and (0,1,3). See Figure 10.7.2.

We begin with the line integral:

$$\oint_C \mathbf{F} \cdot d\mathbf{r} = \int_{C_1} \mathbf{F} \cdot d\mathbf{r} + \int_{C_2} \mathbf{F} \cdot d\mathbf{r} + \int_{C_3} \mathbf{F} \cdot d\mathbf{r} + \int_{C_4} \mathbf{F} \cdot d\mathbf{r}, \quad (10.7.8)$$

where C_1 , C_2 , C_3 , and C_4 represent the four sides of the square. Along C_1 , x varies while y = 0 and z = 3. Therefore,

$$\int_{C_1} \mathbf{F} \cdot d\mathbf{r} = \int_0^1 x^2 \, dx + 2x \cdot 0 + 9 \cdot 0 = \frac{1}{3}, \tag{10.7.9}$$

because dy = dz = 0 and z = 3. Along C_2 , y varies with x = 1 and z = 3. Therefore,

$$\int_{C_2} \mathbf{F} \cdot d\mathbf{r} = \int_0^1 1^2 \cdot 0 + 2 \cdot 1 \cdot dy + 9 \cdot 0 = 2.$$
 (10.7.10)

⁴ Thus, different Stokes for different folks.

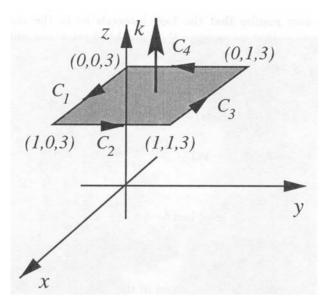


Figure 10.7.2: Diagram for the verification of Stokes' theorem in Example 10.7.1.

Along C_3 , x again varies with y = 1 and z = 3, and so,

$$\int_{C_3} \mathbf{F} \cdot d\mathbf{r} = \int_1^0 x^2 \, dx + 2x \cdot 0 + 9 \cdot 0 = -\frac{1}{3}.$$
 (10.7.11)

Note how the limits run from 1 to 0 because x is decreasing. Finally, for C_4 , y again varies with x = 0 and z = 3. Hence,

$$\int_{C_4} \mathbf{F} \cdot d\mathbf{r} = \int_1^0 0^2 \cdot 0 + 2 \cdot 0 \cdot dy + 9 \cdot 0 = 0.$$
 (10.7.12)

Hence,

$$\oint_C \mathbf{F} \cdot d\mathbf{r} = 2. \tag{10.7.13}$$

Turning to the other side of the equation,

$$\nabla \times \mathbf{F} = \begin{vmatrix} \mathbf{i} & \mathbf{j} & \mathbf{k} \\ \frac{\partial}{\partial x} & \frac{\partial}{\partial y} & \frac{\partial}{\partial z} \\ x^2 & 2x & z^2 \end{vmatrix} = 2\mathbf{k}.$$
 (10.7.14)

Our line integral has been such that the normal vector must be n = k. Therefore,

$$\iint_{S} \nabla \times \mathbf{F} \cdot \mathbf{n} \, d\sigma = \int_{0}^{1} \int_{0}^{1} 2\mathbf{k} \cdot \mathbf{k} \, dx \, dy = 2$$
 (10.7.15)

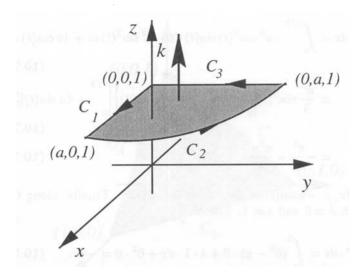


Figure 10.7.3: Diagram for the verification of Stokes' theorem in Example 10.7.2.

and Stokes' theorem is verified for this special case.

• Example 10.7.2

Let us verify Stokes' theorem using the vector field $\mathbf{F} = (x^2 - y)\mathbf{i} + 4z\mathbf{j} + x^2\mathbf{k}$, where the closed contour consists of the x and y coordinate axes and that portion of the circle $x^2 + y^2 = a^2$ that lies in the first quadrant with z = 1. See Figure 10.7.3.

The line integral consists of three parts:

$$\oint_C \mathbf{F} \cdot d\mathbf{r} = \int_{C_1} \mathbf{F} \cdot d\mathbf{r} + \int_{C_2} \mathbf{F} \cdot d\mathbf{r} + \int_{C_3} \mathbf{F} \cdot d\mathbf{r}.$$
 (10.7.16)

Along C_1 , x varies while y = 0 and z = 1. Therefore,

$$\int_{C_1} \mathbf{F} \cdot d\mathbf{r} = \int_0^a (x^2 - 0) \, dx + 4 \cdot 1 \cdot 0 + x^2 \cdot 0 = \frac{a^3}{3}. \tag{10.7.17}$$

Along the circle C_2 , we use polar coordinates with $x = a\cos(t)$, $y = a\sin(t)$ and z = 1. Therefore,

$$\int_{C_2} \mathbf{F} \cdot d\mathbf{r} = \int_0^{\pi/2} [a^2 \cos^2(t) - a \sin(t)] [-a \sin(t) dt] + 4 \cdot 1 \cdot a \cos(t) dt + a^2 \cos^2(t) \cdot 0$$
(10.7.18)

(10.7.21)

$$\int_{C_2} \mathbf{F} \cdot d\mathbf{r} = \int_0^{\pi/2} -a^3 \cos^2(t) \sin(t) \, dt + a^2 \sin^2(t) \, dt + 4a \cos(t) \, dt$$

$$= \frac{a^3}{3} \cos^3(t) \Big|_0^{\pi/2} + \frac{a^2}{2} \left[t - \frac{1}{2} \sin(2t) \right] \Big|_0^{\pi/2} + 4a \sin(t) \Big|_0^{\pi/2}$$

$$= -\frac{a^3}{2} + \frac{a^2 \pi}{4} + 4a,$$
(10.7.21)

because $dx = -a\sin(t) dt$ and $dy = a\cos(t) dt$. Finally, along C_3 , yvaries with x = 0 and z = 1. Therefore,

$$\int_{C_3} \mathbf{F} \cdot d\mathbf{r} = \int_a^0 (0^2 - y) \cdot 0 + 4 \cdot 1 \cdot dy + 0^2 \cdot 0 = -4a.$$
 (10.7.22)

so that

$$\oint_C \mathbf{F} \cdot d\mathbf{r} = \frac{a^2 \pi}{4}.$$
 (10.7.23)

Turning to the other side of the equation,

$$\nabla \times \mathbf{F} = \begin{vmatrix} \mathbf{i} & \mathbf{j} & \mathbf{k} \\ \frac{\partial}{\partial x} & \frac{\partial}{\partial y} & \frac{\partial}{\partial z} \\ x^2 - y & 4z & x^2 \end{vmatrix} = -4\mathbf{i} - 2x\mathbf{j} + \mathbf{k}.$$
 (10.7.24)

From the path of our line integral, our unit normal vector must be $\mathbf{n} = \mathbf{k}$. Then,

$$\iint_{S} \nabla \times \mathbf{F} \cdot \mathbf{n} \, d\sigma = \int_{0}^{a} \int_{0}^{\pi/2} \left[-4\mathbf{i} - 2r\cos(\theta)\mathbf{j} + \mathbf{k} \right] \cdot \mathbf{k} \, r \, d\theta \, dr = \frac{\pi a^{2}}{4}$$
(10.7.25)

and Stokes' theorem is verified for this case.

• Example 10.7.3

Let us verify Stokes' theorem using the vector field $\mathbf{F} = 2yz\mathbf{i} - (x + yz)\mathbf{i}$ $(3y-2)\mathbf{j} + (x^2+z)\mathbf{k}$, where the closed triangular region is that portion of the plane x + y + z = 1 that lies in the first octant.

As shown in Figure 10.7.4, the closed line integration consists of three line integrals:

$$\oint_C \mathbf{F} \cdot d\mathbf{r} = \int_{C_1} \mathbf{F} \cdot d\mathbf{r} + \int_{C_2} \mathbf{F} \cdot d\mathbf{r} + \int_{C_3} \mathbf{F} \cdot d\mathbf{r}.$$
 (10.7.26)

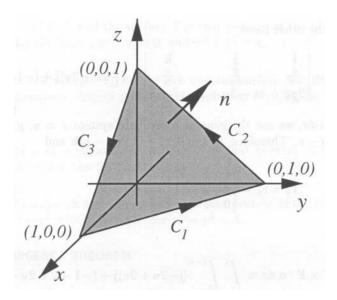


Figure 10.7.4: Diagram for the verification of Stokes' theorem in Example 10.7.3.

Along C_1 , z = 0 and y = 1 - x. Therefore, using x as the independent variable,

$$\int_{C_1} \mathbf{F} \cdot d\mathbf{r} = \int_1^0 2(1-x) \cdot 0 \cdot dx - (x+3-3x-2)(-dx) + (x^2+0) \cdot 0$$
$$= -x^2 \Big|_1^0 + x \Big|_1^0 = 0. \tag{10.7.27}$$

Along C_2 , x = 0 and y = 1 - z. Thus,

$$\int_{C_2} \mathbf{F} \cdot d\mathbf{r} = \int_0^1 2(1-z)z \cdot 0 - (0+3-3z-2)(-dz) + (0^2+z) dz$$
$$= -\frac{3}{2}z^2 + z + \frac{1}{2}z^2 \Big|_0^1 = 0.$$
(10.7.28)

Finally, along C_3 , y = 0 and z = 1 - x. Hence,

$$\int_{C_3} \mathbf{F} \cdot d\mathbf{r} = \int_0^1 2 \cdot 0 \cdot (1 - x) \, dx - (x + 0 - 2) \cdot 0 + (x^2 + 1 - x)(-dx)$$
$$= -\frac{1}{3}x^3 - x + \frac{1}{2}x^2 \Big|_0^1 = -\frac{5}{6}. \tag{10.7.29}$$

Thus,

$$\oint_C \mathbf{F} \cdot d\mathbf{r} = -\frac{5}{6}.\tag{10.7.30}$$

On the other hand,

$$\nabla \times \mathbf{F} = \begin{vmatrix} \mathbf{i} & \mathbf{j} & \mathbf{k} \\ \frac{\partial}{\partial x} & \frac{\partial}{\partial y} & \frac{\partial}{\partial z} \\ 2yz & -x - 3y + 2 & x^2 + z \end{vmatrix} = (-2x + 2y)\mathbf{j} + (-1 - 2z)\mathbf{k}.$$
(10.7.31)

To find $\mathbf{n} d\sigma$, we use the general coordinate system x = u, y = v, and z = 1 - u - v. Therefore, $\mathbf{r} = u\mathbf{i} + v\mathbf{j} + (1 - u - v)\mathbf{k}$ and

$$\mathbf{r}_{u} \times \mathbf{r}_{v} = \begin{vmatrix} \mathbf{i} & \mathbf{j} & \mathbf{k} \\ 1 & 0 & -1 \\ 0 & 1 & -1 \end{vmatrix} = \mathbf{i} + \mathbf{j} + \mathbf{k}. \tag{10.7.32}$$

Thus,

$$\iint_{S} \nabla \times \mathbf{F} \cdot \mathbf{n} \, d\sigma = \int_{0}^{1} \int_{0}^{1-u} \left[(-2u + 2v)\mathbf{j} + (-1 - 2 + 2u + 2v)\mathbf{k} \right] \cdot \left[\mathbf{i} + \mathbf{j} + \mathbf{k} \right] dv \, du \qquad (10.7.33)$$

$$= \int_0^1 \int_0^{1-u} (4v - 3) \, dv \, du \tag{10.7.34}$$

$$= \int_0^1 \left[2(1-u)^2 - 3(1-u) \right] du$$
 (10.7.35)

$$= \int_0^1 (-1 - u + 2u^2) du = -\frac{5}{6}$$
 (10.7.36)

and Stokes' theorem is verified for this case.

Problems

Verify Stokes' theorem using the following vector fields and surfaces:

- 1. $\mathbf{F} = 5y\mathbf{i} 5x\mathbf{j} + 3z\mathbf{k}$ and the surface S is that portion of the plane z = 1 with the square at the vertices (0,0,1), (1,0,1), (1,1,1), and (0,1,1).
- 2. $\mathbf{F} = x^2 \mathbf{i} + y^2 \mathbf{j} + z^2 \mathbf{k}$ and the surface S is the rectangular portion of the plane z = 2 defined by the corners (0,0,2), (2,0,2), (2,1,2), and (0,1,2).
- 3. $\mathbf{F} = z\mathbf{i} + x\mathbf{j} + y\mathbf{k}$ and the surface S is the triangular portion of the plane z = 1 defined by the vertices (0, 0, 1), (2, 0, 1), and (0, 2, 1).
- 4. $\mathbf{F} = 2z\mathbf{i} 3x\mathbf{j} + 4y\mathbf{k}$ and the surface S is that portion of the plane z = 5 within the cylinder $x^2 + y^2 = 4$.

Vector Calculus 549

5. $\mathbf{F} = z\mathbf{i} + x\mathbf{j} + y\mathbf{k}$ and the surface S is that portion of the plane z = 3 bounded by the lines y = 0, x = 0, and $x^2 + y^2 = 4$.

- 6. $\mathbf{F} = (2z + x)\mathbf{i} + (y z)\mathbf{j} + (x + y)\mathbf{k}$ and the surface S is the interior of the triangularly shaped plane with vertices at (1,0,0), (0,1,0), and (0,0,1).
- 7. $\mathbf{F} = z\mathbf{i} + x\mathbf{j} + y\mathbf{k}$ and the surface S is that portion of the plane 2x + y + 2z = 6 in the first octant.
- 8. $\mathbf{F} = x\mathbf{i} + xz\mathbf{j} + y\mathbf{k}$ and the surface S is that portion of the paraboloid $z = 9 x^2 y^2$ within the cylinder $x^2 + y^2 = 4$.

10.8 DIVERGENCE THEOREM

Although Stokes' theorem is useful in computing closed line integrals, it is usually very difficult to go the other way and convert a surface integral into a closed line integral because the integrand must have a very special form, namely $\nabla \times \mathbf{F} \cdot \mathbf{n}$. In this section we introduce a theorem that allows with equal facility the conversion of a closed surface integral into a volume integral and *vice versa*. Furthermore, if we can convert a given surface integral into a closed one by the introduction of a simple surface (for example, closing a hemispheric surface by adding an equatorial plate), it may be easier to use the divergence theorem and subtract off the contribution from the new surface integral rather than do the original problem.

This relationship between a closed surface integral and a volume integral involving the divergence operator is

The Divergence or Gauss' Theorem: Let V be a closed and bounded region in three dimensional space with a piece-wise smooth boundary S that is oriented outward. Let $\mathbf{F} = P(x,y,z)\mathbf{i} + Q(x,y,z)\mathbf{j} + R(x,y,z)\mathbf{k}$ be a vector field for which P, Q, and R are continuous and have continuous first partial derivatives in a region of three dimensional space containing V. Then

$$\iint_{S} \mathbf{F} \cdot \mathbf{n} \, d\sigma = \iiint_{V} \nabla \cdot \mathbf{F} \, dV. \tag{10.8.1}$$




Figure 10.8.1: Carl Friedrich Gauss (1777-1855), the prince of mathematicians, must be on the list of the greatest mathematicians who ever lived. Gauss, a child prodigy, is almost as well known for what he did not publish during his lifetime as for what he did. This is true of Gauss' divergence theorem which he proved while working on the theory of gravitation. It was only when his notebooks were published in 1898 that his precedence over the published work of Ostrogradsky (1801-1862) was established. (Portrait courtesy of Photo AKG, London.)

Here, the circle on the double integral signs denotes a closed surface integral.

A nonrigorous proof of Gauss' theorem is as follows. Imagine that our volume V is broken down into small elements $d\tau$ of volume of any shape so long as they include all of the original volume. In general, the surfaces of these elements are composed of common interfaces between adjoining elements. However, for the elements at the periphery of V, part of their surface will be part of the surface S that encloses V. Now $d\Phi = \nabla \cdot \mathbf{F} d\tau$ is the net flux of the vector \mathbf{F} out from the element $d\tau$.

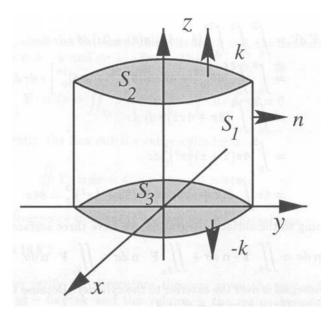


Figure 10.8.2: Diagram for the verification of the divergence theorem in Example 10.8.1.

At the common interface between elements, the flux out of one element equals the flux into its neighbor. Therefore, the sum of all such terms yields

$$\Phi = \iiint_V \nabla \cdot \mathbf{F} \, d\tau \tag{10.8.2}$$

and all the contributions from these common interfaces cancel; only the contribution from the parts on the outer surface S will be left. These contributions, when added together, give $\oiint_S \mathbf{F} \cdot \mathbf{n} \, d\sigma$ over S and the proof is completed.

• Example 10.8.1

Let us verify the divergence theorem using the vector field $\mathbf{F} = 4x\mathbf{i} - 2y^2\mathbf{j} + z^2\mathbf{k}$ and the enclosed surface is the cylinder $x^2 + y^2 = 4$, z = 0, and z = 3. See Figure 10.8.2.

We begin by computing the volume integration. Because

$$\nabla \cdot \mathbf{F} = \frac{\partial (4x)}{\partial x} + \frac{\partial (-2y^2)}{\partial y} + \frac{\partial (z^2)}{\partial z} = 4 - 4y + 2z, \qquad (10.8.3)$$

$$\iiint_{V} \nabla \cdot \mathbf{F} \, dV = \iiint_{V} (4 - 4y + 2z) \, dV \tag{10.8.4}$$

$$\iiint_{V} \nabla \cdot \mathbf{F} \, dV = \int_{0}^{3} \int_{0}^{2} \int_{0}^{2\pi} \left[4 - 4r \sin(\theta) + 2z \right] d\theta \, r \, dr \, dz \qquad (10.8.5)$$

$$= \int_{0}^{3} \int_{0}^{2} \left[4\theta \Big|_{0}^{2\pi} + 4r \cos(\theta) \Big|_{0}^{2\pi} + 2z\theta \Big|_{0}^{2\pi} \right] r \, dr \, dz \quad (10.8.6)$$

$$= \int_{0}^{3} \int_{0}^{2} (8\pi + 4\pi z) \, r \, dr \, dz \qquad (10.8.7)$$

$$= \int_{0}^{3} 4\pi (2 + z) \frac{1}{2} r^{2} \Big|_{0}^{2} \, dz \qquad (10.8.8)$$

$$= 4\pi \int_{0}^{3} 2(2 + z) \, dz = 8\pi (2z + \frac{1}{2}z^{2}) \Big|_{0}^{3} = 84\pi. \quad (10.8.9)$$

Turning to the surface integration, we have three surfaces:

$$\oint _{S} \mathbf{F} \cdot \mathbf{n} \, d\sigma = \iint_{S_{1}} \mathbf{F} \cdot \mathbf{n} \, d\sigma + \iint_{S_{2}} \mathbf{F} \cdot \mathbf{n} \, d\sigma + \iint_{S_{3}} \mathbf{F} \cdot \mathbf{n} \, d\sigma. \quad (10.8.10)$$

The first integral is over the exterior to the cylinder. Because the surface is defined by $f(x, y, z) = x^2 + y^2 = 4$,

$$\mathbf{n} = \frac{\nabla f}{|\nabla f|} = \frac{2x\mathbf{i} + 2y\mathbf{j}}{\sqrt{4x^2 + 4y^2}} = \frac{x}{2}\mathbf{i} + \frac{y}{2}\mathbf{j}.$$
 (10.8.11)

Therefore,

$$\iint_{S_1} \mathbf{F} \cdot \mathbf{n} \, d\sigma = \iint_{S_1} (2x^2 - y^3) \, d\sigma \qquad (10.8.12)$$

$$= \int_0^3 \int_0^{2\pi} \left\{ 2[2\cos(\theta)]^2 - [2\sin(\theta)]^3 \right\} 2 \, d\theta \, dz \qquad (10.8.13)$$

$$= 8 \int_0^3 \int_0^{2\pi} \left\{ \frac{1}{2} [1 + \cos(2\theta)] - \sin(\theta) + \cos^2(\theta) \sin(\theta) \right\} 2 \, d\theta \, dz \qquad (10.8.14)$$

$$= 16 \int_0^3 \left[\frac{1}{2}\theta + \frac{1}{4}\sin(2\theta) + \cos(\theta) - \frac{1}{3}\cos^3(\theta) \right] \Big|_0^{2\pi} \, dz \qquad (10.8.15)$$

$$= 16\pi \int_0^3 dz = 48\pi, \qquad (10.8.16)$$

because $x=2\cos(\theta),\ y=2\sin(\theta)$ and $d\sigma=2\,d\theta\,dz$ in cylindrical coordinates.

Along the top of the cylinder, z = 3, the outward pointing normal is $\mathbf{n} = \mathbf{k}$ and $d\sigma = r dr d\theta$. Then,

$$\iint_{S_2} \mathbf{F} \cdot \mathbf{n} \, d\sigma = \iint_{S_2} z^2 \, d\sigma = \int_0^{2\pi} \int_0^2 9 \, r \, dr \, d\theta = 2\pi \times 9 \times 2 = 36\pi.$$
(10.8.17)

Vector Calculus 553

However, along the bottom of the cylinder, z=0, the outward pointing normal is $\mathbf{n} = -\mathbf{k}$ and $d\sigma = r dr d\theta$. Then,

$$\iint_{S_3} \mathbf{F} \cdot \mathbf{n} \, d\sigma = \iint_{S_3} z^2 \, d\sigma = \int_0^{2\pi} \int_0^2 0 \, r \, dr \, d\theta = 0.$$
 (10.8.18)

Consequently, the flux out the entire cylinder is

$$\oint \mathbf{F} \cdot \mathbf{n} \, d\sigma = 48\pi + 36\pi + 0 = 84\pi \tag{10.8.19}$$

and the divergence theorem is verified for this special case.

Example 10.8.2

Let us verify the divergence theorem given the vector field $\mathbf{F} =$ $3x^2y^2\mathbf{i} + y\mathbf{j} - 6xy^2z\mathbf{k}$ and the volume is the region bounded by the paraboloid $z = x^2 + y^2$ and the plane z = 2y. See Figure 10.8.3.

Computing the divergence,

$$\nabla \cdot \mathbf{F} = \frac{\partial (3x^2y^2)}{\partial x} + \frac{\partial (y)}{\partial y} + \frac{\partial (-6xy^2z)}{\partial z} = 6xy^2 + 1 - 6xy^2 = 1. \quad (\mathbf{10.8.20})$$

Then,

$$F = \frac{\partial (3x^{2}y^{2})}{\partial x} + \frac{\partial (y)}{\partial y} + \frac{\partial (-6xy^{2}z)}{\partial z} = 6xy^{2} + 1 - 6xy^{2} = 1. \quad (10.8.20)$$
en,
$$\iiint_{V} \nabla \cdot \mathbf{F} \, dV = \iiint_{V} \, dV \qquad (10.8.21)$$

$$= \int_{0}^{\pi} \int_{0}^{2\sin(\theta)} \int_{r^{2}}^{2r\sin(\theta)} \, dz \, r \, dr \, d\theta \qquad (10.8.22)$$

$$= \int_{0}^{\pi} \int_{0}^{2\sin(\theta)} \left[2r\sin(\theta) - r^{2} \right] r \, dr \, d\theta \qquad (10.8.23)$$

$$= \int_{0}^{\pi} \left[\frac{2}{3}r^{3} \Big|_{0}^{2\sin(\theta)} \sin(\theta) - \frac{1}{4}r^{4} \Big|_{0}^{2\sin(\theta)} \right] \, d\theta \qquad (10.8.24)$$

$$= \int_{0}^{\pi} \left[\frac{16}{3}\sin^{4}(\theta) - 4\sin^{4}(\theta) \right] \, d\theta \qquad (10.8.25)$$

$$= \int_{0}^{\pi} \frac{4}{3}\sin^{4}(\theta) \, d\theta \qquad (10.8.26)$$

$$= \frac{1}{3} \int_{0}^{\pi} \left[1 - 2\cos(2\theta) + \cos^{2}(2\theta) \right] \, d\theta \qquad (10.8.27)$$

$$= \frac{1}{3} \left[\theta \Big|_{0}^{\pi} - \sin(2\theta) \Big|_{0}^{\pi} + \frac{1}{2}\theta \Big|_{0}^{\pi} + \frac{1}{8}\sin(4\theta) \Big|_{0}^{\pi} \right] = \frac{\pi}{2}.$$

(10.8.28)

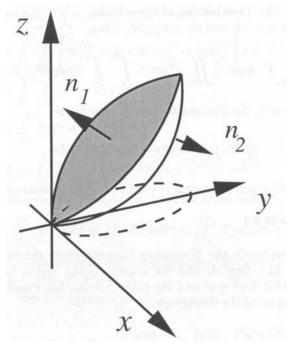


Figure 10.8.3: Diagram for the verification of the divergence theorem in Example 10.8.2. The curve $r = 2\sin(\theta)$ is denoted by a dashed line.

The limits in the radial direction are given by the intersection of the paraboloid and plane: $r^2 = 2r\sin(\theta)$ or $r = 2\sin(\theta)$ and y is greater than zero.

Turning to the surface integration, we have two surfaces:

$$\oint _{S} \mathbf{F} \cdot \mathbf{n} \, d\sigma = \iint_{S_{1}} \mathbf{F} \cdot \mathbf{n} \, d\sigma + \iint_{S_{2}} \mathbf{F} \cdot \mathbf{n} \, d\sigma, \tag{10.8.29}$$

where S_1 is the plane z=2y and S_2 is the paraboloid. For either surface, polar coordinates are best so that $x=r\cos(\theta)$, $y=r\sin(\theta)$. For the integration over the plane, $z=2r\sin(\theta)$. Therefore,

$$\mathbf{r} = r\cos(\theta)\mathbf{i} + r\sin(\theta)\mathbf{j} + 2r\sin(\theta)\mathbf{k}$$
 (10.8.30)

so that

$$\dot{\mathbf{r}}_r = \cos(\theta)\mathbf{i} + \sin(\theta)\mathbf{j} + 2\sin(\theta)\mathbf{k}$$
 (10.8.31)

and

$$\mathbf{r}_{\theta} = -r\sin(\theta)\mathbf{i} + r\cos(\theta)\mathbf{j} + 2r\cos(\theta)\mathbf{k}.$$
 (10.8.32)

Then.

$$\mathbf{r}_r \times \mathbf{r}_\theta = \begin{vmatrix} \mathbf{i} & \mathbf{j} & \mathbf{k} \\ \cos(\theta) & \sin(\theta) & 2\sin(\theta) \\ -r\sin(\theta) & r\cos(\theta) & 2r\cos(\theta) \end{vmatrix} = -2r\mathbf{j} + r\mathbf{k}. \quad (10.8.33)$$

This is an outwardly pointing normal so that we can immediately set up the surface integral:

$$\iint_{S_{1}} \mathbf{F} \cdot \mathbf{n} \, d\sigma = \int_{0}^{\pi} \int_{0}^{2\sin(\theta)} \left\{ 3r^{4} \cos^{2}(\theta) \sin^{2}(\theta) \mathbf{i} + r \sin(\theta) \mathbf{j} - 6[2r \sin(\theta)][r \cos(\theta)][r^{2} \sin^{2}(\theta)] \mathbf{k} \right\} \cdot (-2r \mathbf{j} + r \mathbf{k}) \, dr \, d\theta \tag{10.8.34}$$

$$= \int_{0}^{\pi} \int_{0}^{2\sin(\theta)} \left[-2r^{2} \sin(\theta) - 12r^{5} \sin^{3}(\theta) \cos(\theta) \right] \, dr \, d\theta \tag{10.8.35}$$

$$= \int_{0}^{\pi} \left[-\frac{2}{3}r^{3} \Big|_{0}^{2\sin(\theta)} \sin(\theta) - 2r^{6} \Big|_{0}^{2\sin(\theta)} \sin^{3}(\theta) \cos(\theta) \right] \, d\theta \tag{10.8.36}$$

$$= \int_{0}^{\pi} \left[-\frac{16}{3} \sin^{4}(\theta) - 128 \sin^{9}(\theta) \cos(\theta) \right] \, d\theta \tag{10.8.37}$$

$$= -\frac{4}{3} \left[\theta \Big|_{0}^{\pi} - \sin(2\theta) \Big|_{0}^{\pi} + \frac{1}{2}\theta \Big|_{0}^{\pi} + \frac{1}{8} \sin(4\theta) \Big|_{0}^{\pi} \right] - \frac{64}{5} \sin^{10}(\theta) \Big|_{0}^{\pi} \tag{10.8.38}$$

$$= -2\pi. \tag{10.8.39}$$

For the surface of the paraboloid,

$$\mathbf{r} = r\cos(\theta)\mathbf{i} + r\sin(\theta)\mathbf{j} + r^2\mathbf{k}$$
 (10.8.40)

so that

$$\mathbf{r}_r = \cos(\theta)\mathbf{i} + \sin(\theta)\mathbf{j} + 2r\mathbf{k} \tag{10.8.41}$$

and

$$\mathbf{r}_{\theta} = -r\sin(\theta)\mathbf{i} + r\cos(\theta)\mathbf{j}.$$
 (10.8.42)

Then,

$$\mathbf{r}_{r} \times \mathbf{r}_{\theta} = \begin{vmatrix} \mathbf{i} & \mathbf{j} & \mathbf{k} \\ \cos(\theta) & \sin(\theta) & 2r \\ -r\sin(\theta) & r\cos(\theta) & 0 \end{vmatrix}$$

$$= -2r^{2}\cos(\theta)\mathbf{i} - 2r^{2}\sin(\theta)\mathbf{j} + r\mathbf{k}. \qquad (10.8.44)$$

This is an inwardly pointing normal so that we must take the negative of it before we do the surface integral. Then,

$$\iint_{S_2} \mathbf{F} \cdot \mathbf{n} \, d\sigma = \int_0^{\pi} \int_0^{2\sin(\theta)} \left\{ 3r^4 \cos^2(\theta) \sin^2(\theta) \mathbf{i} + r \sin(\theta) \mathbf{j} - 6r^2 [r \cos(\theta)] [r^2 \sin^2(\theta)] \mathbf{k} \right\}$$

$$[2r^{2}\cos(\theta)\mathbf{i} + 2r^{2}\sin(\theta)\mathbf{j} - r\mathbf{k}] dr d\theta$$

$$(10.8.45)$$

$$\iint_{S_{2}} \mathbf{F} \cdot \mathbf{n} d\sigma = \int_{0}^{\pi} \int_{0}^{2\sin(\theta)} [6r^{6}\cos^{3}(\theta)\sin^{2}(\theta) + 2r^{3}\sin^{2}(\theta)$$

$$+ 6r^{6}\cos(\theta)\sin^{2}(\theta)] dr d\theta$$

$$(10.8.46)$$

$$= \int_{0}^{\pi} \left[\frac{6}{7}r^{7} \Big|_{0}^{2\sin(\theta)}\cos^{3}(\theta)\sin^{2}(\theta) + \frac{1}{2}r^{4} \Big|_{0}^{2\sin(\theta)}\sin^{2}(\theta)$$

$$+ \frac{6}{7}r^{7} \Big|_{0}^{2\sin(\theta)}\cos(\theta)\sin^{2}(\theta) \right] d\theta$$

$$(10.8.47)$$

$$= \int_{0}^{\pi} \left\{ \frac{768}{7}\sin^{9}(\theta)\left[1 - \sin^{2}(\theta)\right]\cos(\theta) + 8\sin^{6}(\theta)$$

$$+ \frac{768}{7}\sin^{9}(\theta)\cos(\theta) \right\} d\theta$$

$$(10.8.48)$$

$$= \frac{1536}{70}\sin^{10}(\theta) \Big|_{0}^{\pi} - \frac{64}{7}\sin^{12}(\theta) \Big|_{0}^{\pi} + \int_{0}^{\pi} \left[1 - \cos(2\theta)\right]^{3} d\theta$$

$$(10.8.49)$$

$$= \int_{0}^{\pi} \left\{ 1 - 3\cos(2\theta) + 3\cos^{2}(2\theta) - \cos(2\theta)\left[1 - \sin^{2}(2\theta)\right] \right\} d\theta$$

$$(10.8.50)$$

$$= \theta \Big|_{0}^{\pi} - \frac{3}{2}\sin(2\theta) \Big|_{0}^{\pi} + \frac{3}{2}\left[\theta + \frac{1}{4}\sin(4\theta)\right] \Big|_{0}^{\pi}$$

$$- \frac{1}{2}\sin(2\theta) \Big|_{0}^{\pi} + \frac{1}{3}\sin^{3}(2\theta) \Big|_{0}^{\pi}$$

$$(10.8.51)$$

$$= \pi + \frac{3}{2}\pi = \frac{5}{2}\pi.$$

$$(10.8.52)$$

Consequently,

$$\oint_{\mathcal{S}} \mathbf{F} \cdot \mathbf{n} \, d\sigma = -2\pi + \frac{5}{2}\pi = \frac{1}{2}\pi \tag{10.8.53}$$

and the divergence theorem is verified for this special case.

• Example 10.8.3: Archimedes' Principle

Consider a solid⁵ of volume V and surface S that is immersed in a vessel filled with a fluid of density ρ . The pressure field p in the fluid is a function of the distance from the liquid/air interface and equals

$$p = p_0 - \rho g z, \tag{10.8.54}$$

⁵ Adapted from Altintas, A., 1990: Archimedes' principle as an application of the divergence theorem. *IEEE Trans. Educ.*, 33, 222. ©IEEE.

Vector Calculus 557

where g is the gravitational acceleration, z is the vertical distance measured from the interface (increasing in the k direction), and p_0 is the constant pressure along the liquid/air interface.

If we define $\mathbf{F} = -p\mathbf{k}$, then $\mathbf{F} \cdot \mathbf{n} d\sigma$ is the vertical component of the force on the surface due to the pressure and $\oiint_{S} \mathbf{F} \cdot \mathbf{n} d\sigma$ is the total lift. Using the divergence theorem and noting that $\nabla \cdot \mathbf{F} = \rho g$, the total lift also equals

$$\iiint_{V} \nabla \cdot \mathbf{F} \, dV = \rho g \iiint_{V} \, dV = \rho g V, \tag{10.8.55}$$

which is the weight of the displaced liquid. This is Archimedes' principle: the buoyant force on a solid immersed in a fluid of constant density equals the weight of the fluid displaced.

• Example 10.8.4: Conservation of charge

Let a charge of density ρ flow with an average velocity \mathbf{v} . Then the charge crossing the element $d\mathbf{S}$ per unit time is $\rho \mathbf{v} \cdot d\mathbf{S} = \mathbf{J} \cdot d\mathbf{S}$, where \mathbf{J} is defined as the conduction current vector or current density vector. The current across any surface drawn in the medium is $\oiint_{\mathbf{S}} \mathbf{J} \cdot d\mathbf{S}$.

The total charge inside the closed surface is $\iiint_V \rho \, dV$. If there are no sources or sinks inside the surface, the rate at which the charge is decreasing is $-\iiint_V \rho_t \, dV$. Because this change is due to the outward flow of charge,

$$-\iiint_{V} \frac{\partial \rho}{\partial t} dV = \oiint_{S} \mathbf{J} \cdot d\mathbf{S}.$$
 (10.8.56)

Applying the divergence theorem,

$$\iiint_{V} \left(\frac{\partial \rho}{\partial t} + \nabla \cdot \mathbf{J} \right) dV = 0.$$
 (10.8.57)

Because the result holds true for any arbitrary volume, the integrand must vanish identically and we have the equation of continuity or the equation of conservation of charge:

$$\frac{\partial \rho}{\partial t} + \nabla \cdot \mathbf{J} = 0. \tag{10.8.58}$$

Problems

Verify the divergence theorem using the following vector fields and volumes:

1. $\mathbf{F} = x^2 \mathbf{i} + y^2 \mathbf{j} + z^2 \mathbf{k}$ and the volume V is the cube cut from the first octant by the planes x = 1, y = 1, and z = 1.

- 2. $\mathbf{F} = xy\mathbf{i} + yz\mathbf{j} + xz\mathbf{k}$ and the volume V is the cube bounded by $0 \le x \le 1$, $0 \le y \le 1$, and $0 \le z \le 1$.
- 3. $\mathbf{F} = (y-x)\mathbf{i} + (z-y)\mathbf{j} + (y-x)\mathbf{k}$ and the volume V is the cube bounded by $-1 \le x \le 1$, $-1 \le y \le 1$, and $-1 \le z \le 1$.
- 4. $\mathbf{F} = x^2 \mathbf{i} + y \mathbf{j} + z \mathbf{k}$ and the volume V is the cylinder defined by the surfaces $x^2 + y^2 = 1$, z = 0, and z = 1.
- 5. $\mathbf{F} = x^2 \mathbf{i} + y^2 \mathbf{j} + z^2 \mathbf{k}$ and the volume V is the cylinder defined by the surfaces $x^2 + y^2 = 4$, z = 0, and z = 1.
- 6. $\mathbf{F} = y^2 \mathbf{i} + xz^3 \mathbf{j} + (z-1)^2 \mathbf{k}$ and the volume V is the cylinder bounded by the surface $x^2 + y^2 = 4$ and the planes z = 1 and z = 5.
- 7. $\mathbf{F} = 6xy\mathbf{i} + 4yz\mathbf{j} + xe^{-y}\mathbf{k}$ and the volume V is that region created by the plane x + y + z = 1 and the three coordinate planes.
- 8. $\mathbf{F} = y\mathbf{i} + xy\mathbf{j} z\mathbf{k}$ and the volume V is that solid created by the paraboloid $z = x^2 + y^2$ and plane z = 1.

Chapter 11 Linear Algebra

Linear algebra involves the systematic solving of linear algebraic or differential equations. These equations arise in a wide variety of situations. They usually involve some system, either electrical, mechanical, or even human, where two or more components are interacting with each other. In this chapter we present efficient techniques for expressing these systems and their solution.

11.1 FUNDAMENTALS OF LINEAR ALGEBRA

In this chapter we shall study the solution of m simultaneous linear equations in n unknowns $x_1, x_2, x_3, \ldots, x_n$ of the form:

$$a_{11}x_1 + a_{12}x_2 + \dots + a_{1n}x_n = b_1$$

$$a_{21}x_1 + a_{22}x_2 + \dots + a_{2n}x_n = b_2$$

$$\vdots \qquad (11.1.1)$$

$$\vdots$$

$$a_{m1}x_1 + a_{m2}x_2 + \dots + a_{mn}x_n = b_m,$$

where the a's and b's are known real or complex numbers. Matrix algebra allows us to solve these systems. First, succinct notation is introduced so that we can replace (11.1.1) with rather simple expressions. Then a set of rules is used to manipulate these simple expressions. In this section we focus on developing these simple expressions.

The fundamental quantity in linear algebra is the *matrix*. A matrix is an ordered rectangular array of numbers or mathematical expressions. We shall use upper case letters to denote them. The $m \times n$ matrix

has m rows and n columns. The order (or size) of a matrix is determined by the number of rows and columns; (11.1.2) is of order m by n. If m=n, the matrix is a square matrix; otherwise, A is rectangular. The numbers or expressions in the array a_{ij} are the elements of A and may be either real or complex. When all of the elements are real, A is a real matrix. If some or all of the elements are complex, then A is a complex matrix. For a square matrix, the diagonal from the top left corner to the bottom right corner is the principal diagonal.

From the limitless number of possible matrices, certain ones appear with sufficient regularity that they are given special names. A zero matrix (sometimes called a null matrix) has all of its elements equal to zero. It fulfills the role in matrix algebra that is analogous to that of zero in scalar algebra. The unit or identity matrix is a $n \times n$ matrix having 1's along its principal diagonal and zero everywhere else. The unit matrix serves essentially the same purpose in matrix algebra as does the number one in scalar algebra. A symmetric matrix is one where $a_{ij} = a_{ji}$ for all i and j.

• Example 11.1.1

Examples of zero, identity, and symmetric matrices are

$$O = \begin{pmatrix} 0 & 0 & 0 \\ 0 & 0 & 0 \\ 0 & 0 & 0 \end{pmatrix}, I = \begin{pmatrix} 1 & 0 \\ 0 & 1 \end{pmatrix}, \text{ and } A = \begin{pmatrix} 3 & 2 & 4 \\ 2 & 1 & 0 \\ 4 & 0 & 5 \end{pmatrix}, \quad (11.1.3)$$

respectively.

A special class of matrices are column vectors and row vectors:

$$\mathbf{x} = \begin{pmatrix} x_1 \\ x_2 \\ \vdots \\ x_m \end{pmatrix}, \qquad \mathbf{y} = (y_1 \quad y_2 \quad \cdots \quad y_n). \tag{11.1.4}$$

We denote row and column vectors by lower case, boldface letters. The length or norm of the vector \mathbf{x} of n elements is

$$||\mathbf{x}|| = \left(\sum_{k=1}^{n} x_k^2\right)^{1/2}.$$
 (11.1.5)

Two matrices A and B are equal if and only if $a_{ij} = b_{ij}$ for all possible i and j and they have the same dimensions.

Having defined a matrix, let us explore some of its arithmetic properties. For two matrices A and B with the same dimensions (conformable for addition), the matrix C = A + B contains the elements $c_{ij} = a_{ij} + b_{ij}$. Similarly, C = A - B contains the elements $c_{ij} = a_{ij} - b_{ij}$. Because the order of addition does not matter, addition is *commutative*: A + B = B + A.

Consider now a scalar constant k. The product kA is formed by multiplying every element of A by k. Thus the matrix kA has elements ka_{ij} .

So far the rules for matrix arithmetic have conformed to their scalar counterparts. However, there are several possible ways of multiplying two matrices together. For example, we might simply multiply together the corresponding elements from each matrix. As we will see, the multiplication rule is designed to facilitate the solution of linear equations.

We begin by requiring that the dimensions of A be $m \times n$ while for B they are $n \times p$. That is, the number of columns in A must equal the number of rows in B. The matrices A and B are then said to be conformable for multiplication. If this is true, then C = AB will be a matrix $m \times p$, where its elements equal

$$c_{ij} = \sum_{k=1}^{n} a_{ik} b_{kj}. {(11.1.6)}$$

The right side of (11.1.6) is referred to as an *inner product* of the *i*th row of A and the *j*th column of B. Although (11.1.6) is the method used with a computer, an easier method for human computation is as a running sum of the products given by successive elements of the *i*th row of A and the corresponding elements of the *j*th column of B.

The product AA is usually written A^2 ; the product AAA, A^3 , and so forth.

• Example 11.1.2

If

$$A = \begin{pmatrix} -1 & 4 \\ 2 & -3 \end{pmatrix} \quad \text{and} \quad B = \begin{pmatrix} 1 & 2 \\ 3 & 4 \end{pmatrix}, \tag{11.1.7}$$

then

$$AB = \begin{pmatrix} [(-1)(1) + (4)(3)] & [(-1)(2) + (4)(4)] \\ [(2)(1) + (-3)(3)] & [(2)(2) + (-3)(4)] \end{pmatrix}$$
(11.1.8)

$$= \begin{pmatrix} 11 & 14 \\ -7 & -8 \end{pmatrix}. \tag{11.1.9}$$

Matrix multiplication is associative and distributive with respect to addition:

$$(kA)B = k(AB) = A(kB),$$
 (11.1.10)

$$A(BC) = (AB)C,$$
 (11.1.11)

$$(A+B)C = AC + BC$$
 (11.1.12)

and

$$C(A+B) = CA + CB.$$
 (11.1.13)

On the other hand, matrix multiplication is not commutative. In general, $AB \neq BA$.

• Example 11.1.3

Does AB = BA if

$$A = \begin{pmatrix} 1 & 0 \\ 0 & 0 \end{pmatrix} \quad \text{and} \quad B = \begin{pmatrix} 1 & 1 \\ 1 & 0 \end{pmatrix}? \tag{11.1.14}$$

Because

$$AB = \begin{pmatrix} 1 & 0 \\ 0 & 0 \end{pmatrix} \begin{pmatrix} 1 & 1 \\ 1 & 0 \end{pmatrix} = \begin{pmatrix} 1 & 1 \\ 0 & 0 \end{pmatrix}$$
 (11.1.15)

and

$$BA = \begin{pmatrix} 1 & 1 \\ 1 & 0 \end{pmatrix} \begin{pmatrix} 1 & 0 \\ 0 & 0 \end{pmatrix} = \begin{pmatrix} 1 & 0 \\ 1 & 0 \end{pmatrix}, \tag{11.1.16}$$

$$AB \neq BA. \tag{11.1.17}$$

• Example 11.1.4

Given

$$A = \begin{pmatrix} 1 & 1 \\ 3 & 3 \end{pmatrix} \quad \text{and} \quad B = \begin{pmatrix} -1 & 1 \\ 1 & -1 \end{pmatrix}, \tag{11.1.18}$$

find the product AB.

Performing the calculation, we find that

$$AB = \begin{pmatrix} 1 & 1 \\ 3 & 3 \end{pmatrix} \begin{pmatrix} -1 & 1 \\ 1 & -1 \end{pmatrix} = \begin{pmatrix} 0 & 0 \\ 0 & 0 \end{pmatrix}. \tag{11.1.19}$$

The point here is that just because AB = 0, this does *not* imply that either A or B equals the zero matrix.

We cannot properly speak of division when we are dealing with matrices. Nevertheless, a matrix A is said to be nonsingular or invertible if there exists a matrix B such that AB = BA = I. This matrix B is the multiplicative inverse of A or simply the inverse of A, written A^{-1} . A $n \times n$ matrix is singular if it does not have a multiplicative inverse.

• Example 11.1.5

If

$$A = \begin{pmatrix} 1 & 0 & 1 \\ 3 & 3 & 4 \\ 2 & 2 & 3 \end{pmatrix}, \tag{11.1.20}$$

let us verify that its inverse is

$$A^{-1} = \begin{pmatrix} 1 & 2 & -3 \\ -1 & 1 & -1 \\ 0 & -2 & 3 \end{pmatrix}.$$
 (11.1.21)

We perform the check by finding AA^{-1} or $A^{-1}A$,

$$AA^{-1} = \begin{pmatrix} 1 & 0 & 1 \\ 3 & 3 & 4 \\ 2 & 2 & 3 \end{pmatrix} \begin{pmatrix} 1 & 2 & -3 \\ -1 & 1 & -1 \\ 0 & -2 & 3 \end{pmatrix} = \begin{pmatrix} 1 & 0 & 0 \\ 0 & 1 & 0 \\ 0 & 0 & 1 \end{pmatrix}.$$
 (11.1.22)

In a later section we will show how to compute the inverse, given A.

Another matrix operation is transposition. The *transpose* of a matrix A with dimensions $m \times n$ is another matrix, written A^T , where we have interchanged the rows and columns from A. Clearly, $(A^T)^T = A$ as well as $(A+B)^T = A^T + B^T$ and $(kA)^T = kA^T$. If A and B are

conformable for multiplication, then $(AB)^T = B^T A^T$. Note the reversal of order between the two sides. To prove this last result, we first show that the results are true for two 3×3 matrices A and B and then generalize to larger matrices.

Having introduced some of the basic concepts of linear algebra, we are ready to rewrite (11.1.1) in a canonical form so that we may present techniques for its solution. We begin by writing (11.1.1) as a single column vector:

$$\begin{pmatrix} a_{11}x_1 & + & a_{12}x_2 & + & \cdots & + & a_{1n}x_n \\ a_{21}x_1 & + & a_{22}x_2 & + & \cdots & + & a_{2n}x_n \\ \vdots & & \vdots & & \vdots & & \vdots \\ \vdots & & \vdots & & \vdots & & \vdots \\ a_{m1}x_1 & + & a_{m2}x_2 & + & \cdots & + & a_{mn}x_n \end{pmatrix} = \begin{pmatrix} b_1 \\ b_2 \\ \vdots \\ \vdots \\ b_m \end{pmatrix}. \quad (11.1.23)$$

On the left side of (11.1.23) we can use the multiplication rule to write

$$\begin{pmatrix} a_{11} & a_{12} & \cdots & a_{1n} \\ a_{21} & a_{22} & \cdots & a_{2n} \\ \vdots & \vdots & \vdots & \vdots \\ \vdots & \vdots & \vdots & \vdots \\ a_{m1} & a_{m2} & \cdots & a_{mn} \end{pmatrix} \begin{pmatrix} x_1 \\ x_2 \\ \vdots \\ \vdots \\ x_n \end{pmatrix} = \begin{pmatrix} b_1 \\ b_2 \\ \vdots \\ \vdots \\ b_m \end{pmatrix}$$
(11.1.24)

or

$$A\mathbf{x} = \mathbf{b},\tag{11.1.25}$$

where x is the solution vector. If b = 0, we have a homogeneous set of equations; otherwise, we have a nonhomogeneous set. In the next few sections, we will give a number of methods for finding x.

• Example 11.1.6: Solution of a tridiagonal system

A common problem in linear algebra involves solving systems such as

$$b_1 y_1 + c_1 y_2 = d_1 (11.1.26)$$

$$b_1y_1 + c_1y_2 = d_1$$
 (11.1.26)
 $a_2y_1 + b_2y_2 + c_2y_3 = d_2$ (11.1.27)

$$a_{N-1}y_{N-2} + b_{N-1}y_{N-1} + c_{N-1}y_N = d_{N-1}$$
 (11.1.28)

$$b_N y_{N-1} + c_N y_N = d_N.$$
 (11.1.29)

Such systems arise in the numerical solution of ordinary and partial differential equations.

We begin our analysis by rewriting (11.1.26)-(11.1.29) in the matrix notation:

$$\begin{pmatrix} b_1 & c_1 & 0 & \cdots & 0 & 0 & 0 \\ a_2 & b_2 & c_2 & \cdots & 0 & 0 & 0 \\ 0 & a_3 & b_3 & \cdots & 0 & 0 & 0 \\ \vdots & \vdots \\ 0 & 0 & 0 & \cdots & a_{N-1} & b_{N-1} & c_{N-1} \\ 0 & 0 & 0 & \cdots & 0 & a_N & b_N \end{pmatrix} \begin{pmatrix} y_1 \\ y_2 \\ y_3 \\ \vdots \\ y_{N-1} \\ y_N \end{pmatrix} = \begin{pmatrix} d_1 \\ d_2 \\ d_3 \\ \vdots \\ d_{N-1} \\ d_N \end{pmatrix}.$$

$$(11.1.30)$$

The matrix in (11.1.30) is an example of a banded matrix: a matrix where all of the elements in each row are zero except for the diagonal element and a limited number on either side of it. In our particular case, we have a tridiagonal matrix in which only the diagonal element and the elements immediately to its left and right in each row are nonzero.

Consider the *n*th equation. We can eliminate a_n by multiplying the (n-1)th equation by a_n/b_{n-1} and subtracting this new equation from the *n*th equation. The values of b_n and d_n become

$$b'_n = b_n - a_n c_{n-1} / b_{n-1} (11.1.31)$$

and

$$d'_{n} = d_{n} - a_{n}d_{n-1}/b_{n-1}$$
 (11.1.32)

for $n=2,3,\ldots,N$. The coefficient c_n is unaffected. Because elements a_1 and c_N are never involved, their values can be anything or they can be left undefined. The new system of equations may be written

$$\begin{pmatrix} b'_1 & c_1 & 0 & \cdots & 0 & 0 & 0 \\ 0 & b'_2 & c_2 & \cdots & 0 & 0 & 0 \\ 0 & 0 & b'_3 & \cdots & 0 & 0 & 0 \\ \vdots & \vdots \\ 0 & 0 & 0 & \cdots & 0 & b'_{N-1} & c_{N-1} \\ 0 & 0 & 0 & \cdots & 0 & 0 & b'_{N} \end{pmatrix} \begin{pmatrix} y_1 \\ y_2 \\ y_3 \\ \vdots \\ y_{N-1} \\ y_N \end{pmatrix} = \begin{pmatrix} d'_1 \\ d'_2 \\ d'_3 \\ \vdots \\ d'_{N-1} \\ d'_N \\ (11.1.33)$$

The matrix in (11.1.33) is in upper triangular form because all of the elements below the principal diagonal are zero. This is particularly useful because y_n may be computed by back substitution. That is, we first compute y_N . Next, we calculate y_{N-1} in terms of y_N . The solution y_{N-2} may then be computed in terms of y_N and y_{N-1} . We continue this process until we find y_1 in terms of $y_N, y_{N-1}, \ldots, y_2$. In the present case, we have the rather simple:

$$y_N = d_N'/b_N' (11.1.34)$$

and

$$y_n = (d'_n - c_n d'_{n+1})/b'_n (11.1.35)$$

for
$$n = N - 1, N - 2, \dots, 2, 1$$
.

As we shall show shortly, this is an example of solving a system of linear equations by Gaussian elimination. For a tridiagonal case, we have the advantage that the solution can be expressed in terms of a recurrence relationship, a very convenient feature from a computational point of view. This algorithm is very robust, being stable as long as $|a_i + c_i| < |b_i|$. By stability, we mean that if we change b by $\Delta \mathbf{b}$ so that **x** changes by $\Delta \mathbf{x}$, then $||\Delta \mathbf{x}|| < M\epsilon$, where $\epsilon \ge ||\Delta \mathbf{b}||$, $0 < M < \infty$, for any N.

Problems

Given
$$A = \begin{pmatrix} 3 & 4 \\ 1 & 2 \end{pmatrix}$$
 and $B = \begin{pmatrix} 1 & 1 \\ 2 & 2 \end{pmatrix}$, find

1.
$$A + B$$
. $B + A$

2.
$$A - B$$
. $B - A$

1.
$$A + B$$
, $B + A$ 2. $A - B$, $B - A$ 3. $3A - 2B$, $3(2A - B)$

4.
$$A^T, B^T, (B^T)^T$$

4.
$$A^T, B^T, (B^T)^T$$
 5. $(A+B)^T, A^T+B^T$ 6. $B+B^T, B-B^T$

7.
$$AB, A^TB, BA, B^TA$$
 8. A^2, B^2

9.
$$BB^T$$
, B^TB

10.
$$A^2 - 3A + I$$

11.
$$A^3 + 2A$$

12.
$$A^4 - 4A^2 + 2I$$

Can multiplication occur between the following matrices? If so, compute it.

$$13. \begin{pmatrix} 3 & 5 & 1 \\ -2 & 1 & 2 \end{pmatrix} \begin{pmatrix} 2 & 1 \\ 4 & 1 \\ 1 & 3 \end{pmatrix}$$

14.
$$\begin{pmatrix} -2 & 4 \\ -4 & 6 \\ -6 & 1 \end{pmatrix}$$
 (1 2 3)

15.
$$\begin{pmatrix} 1 & 4 & 2 \\ 0 & 0 & 4 \\ 0 & 1 & 2 \end{pmatrix} \begin{pmatrix} 3 & 2 \\ 1 & 1 \\ 2 & 1 \end{pmatrix}$$

16.
$$\begin{pmatrix} 4 & 6 \\ 1 & 2 \end{pmatrix} \begin{pmatrix} 1 & 3 & 6 \\ 1 & 2 & 5 \end{pmatrix}$$

17.
$$\begin{pmatrix} 6 & 4 & 2 \\ 1 & 2 & 3 \end{pmatrix} \begin{pmatrix} 3 & 1 & 4 \\ 2 & 0 & 6 \end{pmatrix}$$

If
$$A = \begin{pmatrix} 1 & 1 \\ 1 & 2 \\ 3 & 1 \end{pmatrix}$$
 verify that

18.
$$7A = 4A + 3A$$
, 19. $10A = 5(2A)$,

19.
$$10A = 5(2A)$$

$$20. \ (A^T)^T = A.$$

Torii, T., 1966: Inversion of tridiagonal matrices and the stability of tridiagonal systems of linear systems. Tech. Rep. Osaka Univ., 16, 403 - 414.

If
$$A = \begin{pmatrix} 2 & 1 \\ 3 & 1 \end{pmatrix}$$
, $B = \begin{pmatrix} 1 & -2 \\ 4 & 0 \end{pmatrix}$, and $C = \begin{pmatrix} 1 & 1 \\ 1 & 1 \end{pmatrix}$, verify that

21.
$$(A + B) + C = A + (B + C)$$
, 22. $(AB)C = A(BC)$, 23. $A(B + C) = AB + AC$, 24. $(A + B)C = AC + BC$.

Verify that the following A^{-1} are indeed the inverse of A:

25.
$$A = \begin{pmatrix} 3 & -1 \\ -5 & 2 \end{pmatrix}$$
 $A^{-1} = \begin{pmatrix} 2 & 1 \\ 5 & 3 \end{pmatrix}$
26. $A = \begin{pmatrix} 0 & 1 & 0 \\ 1 & 0 & 0 \\ 0 & 0 & 1 \end{pmatrix}$ $A^{-1} = \begin{pmatrix} 0 & 1 & 0 \\ 1 & 0 & 0 \\ 0 & 0 & 1 \end{pmatrix}$

Write the following linear systems of equations in matrix form: Ax = b.

27.

$$x_1 - 2x_2 = 5$$
$$3x_1 + x_2 = 1$$

28.

$$2x_1 + x_2 + 4x_3 = 2$$
$$4x_1 + 2x_2 + 5x_3 = 6$$
$$6x_1 - 3x_2 + 5x_3 = 2$$

29.

$$x_2 + 2x_3 + 3x_4 = 2$$
$$3x_1 - 4x_3 - 4x_4 = 5$$
$$x_1 + x_2 + x_3 + x_4 = -3$$
$$2x_1 - 3x_2 + x_3 - 3x_4 = 7.$$

11.2 DETERMINANTS

Determinants appear naturally during the solution of simultaneous equations. Consider, for example, two simultaneous equations with two unknowns x_1 and x_2 ,

$$a_{11}x_1 + a_{12}x_2 = b_1 (11.2.1)$$

and

$$a_{21}x_1 + a_{22}x_2 = b_2. (11.2.2)$$

The solution to these equations for the value of x_1 and x_2 is

$$x_1 = \frac{b_1 a_{22} - a_{12} b_2}{a_{11} a_{22} - a_{12} a_{21}} \tag{11.2.3}$$

and

$$x_2 = \frac{b_2 a_{11} - a_{21} b_1}{a_{11} a_{22} - a_{12} a_{21}}. (11.2.4)$$

Note that the denominator of (11.2.3) and (11.2.4) are the same. This term, which will always appear in the solution of 2×2 systems, is formally given the name of *determinant* and written

$$\det(A) = \begin{vmatrix} a_{11} & a_{12} \\ a_{21} & a_{22} \end{vmatrix} = a_{11}a_{22} - a_{12}a_{21}. \tag{11.2.5}$$

Although determinants have their origin in the solution of systems of equations, any square array of numbers or expressions possesses a unique determinant, independent of whether it is involved in a system of equations or not. This determinant is evaluated (or expanded) according to a formal rule known as Laplace's expansion of cofactors. The process revolves around expanding the determinant using any arbitrary column or row of A. If the ith row or jth column is chosen, the determinant is given by

$$\det(A) = a_{i1}A_{i1} + a_{i2}A_{i2} + \dots + a_{in}A_{in}$$
 (11.2.6)

$$= a_{1j}A_{1j} + a_{2j}A_{2j} + \dots + a_{nj}A_{nj}, \qquad (11.2.7)$$

where A_{ij} , the cofactor of a_{ij} , equals $(-1)^{i+j}M_{ij}$. The minor M_{ij} is the determinant of the $(n-1)\times(n-1)$ submatrix obtained by deleting row i, column j of A. This rule, of course, was chosen so that determinants are still useful in solving systems of equations.

• Example 11.2.1

Let us evaluate

$$\begin{vmatrix}
2 & -1 & 2 \\
1 & 3 & 2 \\
5 & 1 & 6
\end{vmatrix}$$

by an expansion in cofactors.

Using the first column,

$$\begin{vmatrix} 2 & -1 & 2 \\ 1 & 3 & 2 \\ 5 & 1 & 6 \end{vmatrix} = 2(-1)^2 \begin{vmatrix} 3 & 2 \\ 1 & 6 \end{vmatrix} + 1(-1)^3 \begin{vmatrix} -1 & 2 \\ 1 & 6 \end{vmatrix} + 5(-1)^4 \begin{vmatrix} -1 & 2 \\ 3 & 2 \end{vmatrix}$$
(11.2.8)

$$= 2(16) - 1(-8) + 5(-8) = 0. (11.2.9)$$

² Laplace, P. S., 1772: Recherches sur le calcul intégral et sur le système du monde. Hist. Acad. R. Sci., II^e Partie, 267-376. Œuvres, 8, pp. 369-501. See Muir, T., 1960: The Theory of Determinants in the Historical Order of Development, Vol. I, Part 1, General Determinants Up to 1841, Dover Publishers, Mineola, NY, pp. 24-33.

The greatest source of error is forgetting to take the factor $(-1)^{i+j}$ into account during the expansion.

Although Laplace's expansion does provide a method for calculating $\det(A)$, the number of calculations equals (n!). Consequently, for hand calculations, an obvious strategy is to select the column or row that has the greatest number of zeros. An even better strategy would be to manipulate a determinant with the goal of introducing zeros into a particular column or row. In the remaining portion of section, we show some operations that may be performed on a determinant to introduce the desired zeros. Most of the properties follow from the expansion of determinants by cofactors.

• Rule 1: For every square matrix A, $det(A^T) = det(A)$.

The proof is left as an exercise.

• Rule 2: If any two rows or columns of A are identical, det(A) = 0.

To see that this is true, consider the following 3×3 matrix:

$$\begin{vmatrix} b_1 & b_1 & c_1 \\ b_2 & b_2 & c_2 \\ b_3 & b_3 & c_3 \end{vmatrix} = c_1(b_2b_3 - b_3b_2) - c_2(b_1b_3 - b_3b_1) + c_3(b_1b_2 - b_2b_1) = 0.$$
 (11.2.10)

• Rule 3: The determinant of a triangular matrix is equal to the product of its diagonal elements.

If A is lower triangular, successive expansions by elements in the first column give

$$\det(A) = \begin{vmatrix} a_{11} & 0 & \cdots & 0 \\ a_{21} & a_{22} & \cdots & 0 \\ \vdots & \vdots & \vdots & \vdots \\ a_{n1} & a_{n2} & \cdots & a_{nn} \end{vmatrix} = a_{11} \begin{vmatrix} a_{22} & \cdots & 0 \\ \vdots & \vdots & \vdots \\ a_{n2} & \cdots & a_{nn} \end{vmatrix}$$
 (11.2.11)
$$= \cdots = a_{11} a_{22} \cdots a_{nn}.$$
 (11.2.12)

If A is upper triangular, successive expansions by elements of the first row proves the property.

• Rule 4: If a square matrix A has either a row or a column of all zeros, then det(A) = 0.

The proof is left as an exercise.

• Rule 5: If each element in one row (column) of a determinant is multiplied by a number c, the value of the determinant is multiplied by c.

Suppose |B| has been obtained from |A| by multiplying row i (column j) of |A| by c. Upon expanding |B| in terms of row i (column j) each term in the expansion contains c as a factor. Factor out the common c, the result is just c times the expansion |A| by the same row (column).

• Rule 6 : If each element of a row (or a column) of a determinant can be expressed as a binomial, the determinant can be written as the sum of two determinants.

To understand this property, consider the following 3×3 determinant:

$$\begin{vmatrix} a_1 + d_1 & b_1 & c_1 \\ a_2 + d_2 & b_2 & c_2 \\ a_3 + d_3 & b_3 & c_3 \end{vmatrix} = \begin{vmatrix} a_1 & b_1 & c_1 \\ a_2 & b_2 & c_2 \\ a_3 & b_3 & c_3 \end{vmatrix} + \begin{vmatrix} d_1 & b_1 & c_1 \\ d_2 & b_2 & c_2 \\ d_3 & b_3 & c_3 \end{vmatrix}.$$
 (11.2.13)

The proof follows by expanding the determinant by the row (or column) that contains the binomials.

• Rule 7: If B is a matrix obtained by interchanging any two rows (columns) of a square matrix A, then det(B) = -det(A).

The proof is by induction. It is easily shown for any 2×2 matrix. Assume that this rule holds of any $(n-1) \times (n-1)$ matrix. If A is $n \times n$, then let B be a matrix formed by interchanging rows i and j. Expanding |B| and |A| by a different row, say k, we have that

$$|B| = \sum_{s=1}^{n} (-1)^{k+s} b_{ks} M_{ks}$$
 and $|A| = \sum_{s=1}^{n} (-1)^{k+s} a_{ks} N_{ks}$, (11.2.14)

where M_{ks} and N_{ks} are the minors formed by deleting row k, column s from |B| and |A|, respectively. For $s=1,2,\ldots,n$, we obtain N_{ks} and M_{ks} by interchanging rows i and j. By the induction hypothesis and recalling that N_{ks} and M_{ks} are $(n-1)\times(n-1)$ determinants, $N_{ks}=-M_{ks}$ for $s=1,2,\ldots,n$. Hence, |B|=-|A|. Similar arguments hold if two columns are interchanged.

• Rule 8: If one row (column) of a square matrix A equals to a number c times some other row (column), then det(A) = 0.

Suppose one row of a square matrix A is equal to c times some other row. If c = 0, then |A| = 0. If $c \neq 0$, then |A| = c|B|, where |B| = 0 because |B| has two identical rows. A similar argument holds for two columns.

• Rule 9: The value of det(A) is unchanged if any arbitrary multiple of any line (row or column) is added to any other line.

To see that this is true, consider the simple example:

$$\begin{vmatrix} a_1 & b_1 & c_1 \\ a_2 & b_2 & c_2 \\ a_3 & b_3 & c_3 \end{vmatrix} + \begin{vmatrix} cb_1 & b_1 & c_1 \\ cb_2 & b_2 & c_2 \\ cb_3 & b_3 & c_3 \end{vmatrix} = \begin{vmatrix} a_1 + cb_1 & b_1 & c_1 \\ a_2 + cb_2 & b_2 & c_2 \\ a_3 + cb_3 & b_3 & c_3 \end{vmatrix}, \quad (11.2.15)$$

where $c \neq 0$. The first determinant on the left side is our original determinant. In the second determinant, we can again expand the first column and find that

$$\begin{vmatrix} cb_1 & b_1 & c_1 \\ cb_2 & b_2 & c_2 \\ cb_3 & b_3 & c_3 \end{vmatrix} = c \begin{vmatrix} b_1 & b_1 & c_1 \\ b_2 & b_2 & c_2 \\ b_3 & b_3 & c_3 \end{vmatrix} = 0.$$
 (11.2.16)

• Example 11.2.2

Let us evaluate

$$\begin{vmatrix} 1 & 2 & 3 & 4 \\ -1 & 1 & 2 & 3 \\ 1 & -1 & 1 & 2 \\ -1 & 1 & -1 & 5 \end{vmatrix}$$

using a combination of the properties stated above and expansion by cofactors.

By adding or subtracting the first row to the other rows, we have that

$$\begin{vmatrix} 1 & 2 & 3 & 4 \\ -1 & 1 & 2 & 3 \\ 1 & -1 & 1 & 2 \\ -1 & 1 & -1 & 5 \end{vmatrix} = \begin{vmatrix} 1 & 2 & 3 & 4 \\ 0 & 3 & 5 & 7 \\ 0 & -3 & -2 & -2 \\ 0 & 3 & 2 & 9 \end{vmatrix}$$
 (11.2.17)

$$= \begin{vmatrix} 3 & 5 & 7 \\ -3 & -2 & -2 \\ 3 & 2 & 9 \end{vmatrix} = \begin{vmatrix} 3 & 5 & 7 \\ 0 & 3 & 5 \\ 0 & -3 & 2 \end{vmatrix}$$
 (11.2.18)

$$= 3 \begin{vmatrix} 3 & 5 \\ -3 & 2 \end{vmatrix} = 3 \begin{vmatrix} 3 & 5 \\ 0 & 7 \end{vmatrix} = 63.$$
 (11.2.19)

Problems

Evaluate the following determinants:

$$\begin{vmatrix} 3 & 5 \\ -2 & -1 \end{vmatrix}$$

$$\begin{bmatrix} 5 & -1 \\ -8 & 4 \end{bmatrix}$$

$$\begin{vmatrix}
3 & 1 & 2 \\
2 & 4 & 5 \\
1 & 4 & 5
\end{vmatrix}$$

$$\begin{vmatrix}
4 & 3 & 0 \\
3 & 2 & 2 \\
5 & -2 & -4
\end{vmatrix}$$

$$\begin{vmatrix}
2 & -1 & 2 \\
1 & 3 & 3 \\
5 & 1 & 6
\end{vmatrix}$$

5.
$$\begin{vmatrix} 1 & 3 & 2 \\ 4 & 1 & 1 \\ 2 & 1 & 3 \end{vmatrix}$$
7.
$$\begin{vmatrix} 2 & 0 & 0 & 1 \\ 0 & 1 & 0 & 0 \\ 1 & 6 & 1 & 0 \\ 1 & 1 & -2 & 3 \end{vmatrix}$$

$$8. \qquad \begin{vmatrix} 2 & 1 & 2 & 1 \\ 3 & 0 & 2 & 2 \\ -1 & 2 & -1 & 1 \\ -3 & 2 & 3 & 1 \end{vmatrix}$$

9. Using the properties of determinants, show that

$$\begin{vmatrix} 1 & 1 & 1 & 1 \\ a & b & c & d \\ a^2 & b^2 & c^2 & d^2 \\ a^3 & b^3 & c^3 & d^3 \end{vmatrix} = (b-a)(c-a)(d-a)(c-b)(d-b)(d-c).$$

This determinant is called Vandermonde's determinant.

10. Show that

$$\begin{vmatrix} a & b+c & 1 \\ b & a+c & 1 \\ c & a+b & 1 \end{vmatrix} = 0.$$

- 11. Show that if all of the elements of a row or column are zero, then $\det(A) = 0.$
- 12. Prove that $det(A^T) = det(A)$.

11.3 CRAMER'S RULE

One of the most popular methods for solving simple systems of linear equations is Cramer's rule.³ It is very useful for 2×2 systems, acceptable for 3×3 systems, and of doubtful use for 4×4 or larger systems.

Let us have n equations with n unknowns, $A\mathbf{x} = \mathbf{b}$. Cramer's rule states that

$$x_1 = \frac{\det(A_1)}{\det(A)}, \quad x_2 = \frac{\det(A_2)}{\det(A)}, \quad \cdots, \quad x_n = \frac{\det(A_n)}{\det(A)}, \quad (11.3.1)$$

where A_i is a matrix obtained from A by replacing the *i*th column with **b** and $n = 1, 2, 3, \dots$ Obviously, $\det(A) \neq 0$ if Cramer's rule is to work.

To prove Cramer's rule, consider

$$x_1 \det(A) = \begin{vmatrix} a_{11}x_1 & a_{12} & a_{13} & \cdots & a_{1n} \\ a_{21}x_1 & a_{22} & a_{23} & \cdots & a_{2n} \\ a_{31}x_1 & a_{32} & a_{33} & \cdots & a_{3n} \\ \vdots & \vdots & \vdots & \vdots & \vdots \\ a_{n1}x_1 & a_{n2} & a_{n3} & \cdots & a_{nn} \end{vmatrix}$$
(11.3.2)

by Rule 5 from the previous section. By adding x_2 times the second column to the first column,

$$x_1 \det(A) = \begin{vmatrix} a_{11}x_1 + a_{12}x_2 & a_{12} & a_{13} & \cdots & a_{1n} \\ a_{21}x_1 + a_{22}x_2 & a_{22} & a_{23} & \cdots & a_{2n} \\ a_{31}x_1 + a_{32}x_2 & a_{32} & a_{33} & \cdots & a_{3n} \\ \vdots & \vdots & \vdots & \vdots & \vdots \\ a_{n1}x_1 + a_{n2}x_2 & a_{n2} & a_{n3} & \cdots & a_{nn} \end{vmatrix} .$$
 (11.3.3)

Multiplying each of the columns by the corresponding x_i and adding it to the first column yields,

$$x_1 \det(A) = \begin{vmatrix} a_{11}x_1 + a_{12}x_2 + \dots + a_{1n}x_n & a_{12} & a_{13} & \dots & a_{1n} \\ a_{21}x_1 + a_{22}x_2 + \dots + a_{2n}x_n & a_{22} & a_{23} & \dots & a_{2n} \\ a_{31}x_1 + a_{32}x_2 + \dots + a_{3n}x_n & a_{32} & a_{33} & \dots & a_{3n} \\ & \vdots & & \vdots & \vdots & \vdots & \vdots \\ a_{n1}x_1 + a_{n2}x_2 + \dots + a_{nn}x_n & a_{n2} & a_{n3} & \dots & a_{nn} \end{vmatrix}.$$

$$(11.3.4)$$

³ Cramer, G., 1750: Introduction à l'analyse des lignes courbes algébriques, Geneva, p. 657.

The first column of (11.3.4) equals Ax and we replace it with b. Thus,

$$x_1 \det(A) = \begin{vmatrix} b_1 & a_{12} & a_{13} & \cdots & a_{1n} \\ b_2 & a_{22} & a_{23} & \cdots & a_{2n} \\ b_3 & a_{32} & a_{33} & \cdots & a_{3n} \\ \vdots & \vdots & \vdots & \vdots & \vdots \\ b_n & a_{n2} & a_{n3} & \cdots & a_{nn} \end{vmatrix} = \det(A_1)$$
 (11.3.5)

or

$$x_1 = \frac{\det(A_1)}{\det(A)} \tag{11.3.6}$$

provided $det(A) \neq 0$. To complete the proof we do exactly the same procedure to the jth column.

• Example 11.3.1

Let us solve the following system of equations by Cramer's rule:

$$2x_1 + x_2 + 2x_3 = -1, (11.3.7)$$

$$x_1 + x_3 = -1 \tag{11.3.8}$$

and

$$-x_1 + 3x_2 - 2x_3 = 7. (11.3.9)$$

From the matrix form of the equations,

$$\begin{pmatrix} 2 & 1 & 2 \\ 1 & 0 & 1 \\ -1 & 3 & -2 \end{pmatrix} \begin{pmatrix} x_1 \\ x_2 \\ x_3 \end{pmatrix} = \begin{pmatrix} -1 \\ -1 \\ 7 \end{pmatrix}, \tag{11.3.10}$$

we have that

$$\det(A) = \begin{vmatrix} 2 & 1 & 2 \\ 1 & 0 & 1 \\ -1 & 3 & -2 \end{vmatrix} = 1,$$
 (11.3.11)

$$\det(A_1) = \begin{vmatrix} -1 & 1 & 2 \\ -1 & 0 & 1 \\ 7 & 3 & -2 \end{vmatrix} = 2,$$
 (11.3.12)

$$\det(A_2) = \begin{vmatrix} 2 & -1 & 2 \\ 1 & -1 & 1 \\ -1 & 7 & -2 \end{vmatrix} = 1 \tag{11.3.13}$$

and

$$\det(A_3) = \begin{vmatrix} 2 & 1 & -1 \\ 1 & 0 & -1 \\ -1 & 3 & 7 \end{vmatrix} = -3. \tag{11.3.14}$$

Finally,

$$x_1 = \frac{2}{1} = 2$$
, $x_2 = \frac{1}{1} = 1$ and $x_3 = \frac{-3}{1} = -3$. (11.3.15)

Problems

Solve the following systems of equations by Cramer's rule:

- 1. $x_1 + 2x_2 = 3$, $3x_1 + x_2 = 6$
- $2. 2x_1 + x_2 = -3, x_1 x_2 = 1$
- 3. $x_1 + 2x_2 2x_3 = 4$, $2x_1 + x_2 + x_3 = -2$, $-x_1 + x_2 x_3 = 2$
- 4. $2x_1 + 3x_2 x_3 = -1$, $-x_1 2x_2 + x_3 = 5$, $3x_1 x_2 = -2$.

11.4 ROW ECHELON FORM AND GAUSSIAN ELIMINATION

So far, we have assumed that every system of equations has a unique solution. This is not necessary true as the following examples show.

• Example 11.4.1

Consider the system

$$x_1 + x_2 = 2 \tag{11.4.1}$$

and

$$2x_1 + 2x_2 = -1. (11.4.2)$$

This system is inconsistent because the second equation does not follow after multiplying the first by 2. Geometrically (11.4.1) and (11.4.2) are parallel lines; they never intersect to give a unique x_1 and x_2 .

• Example 11.4.2

Even if a system is consistent, it still may not have a unique solution. For example, the system

$$x_1 + x_2 = 2 \tag{11.4.3}$$

and

$$2x_1 + 2x_2 = 4 \tag{11.4.4}$$

is consistent, the second equation formed by multiplying the first by 2. However, there are an infinite number of solutions.

Our examples suggest the following:

Theorem: A system of m linear equation in n unknowns may: (1) have no solution, in which case it is called an inconsistent system, or (2) have exactly one solution (called a unique solution), or (3) have an infinite number of solutions. In the latter two cases, the system is said to be consistent.

Before we can prove this theorem at the end of this section, we need to introduce some new concepts.

The first one is equivalent systems. Two systems of equations involving the same variables are equivalent if they have the same solution set. Of course, the only reason for introducing equivalent systems is the possibility of transforming one system of linear systems into another which is easier to solve. But what operations are permissible? Also what is the ultimate goal of our transformation?

From a complete study of possible operations, there are only three operations for transforming one system of linear equations into another. These three elementary row operations are

- (1) interchanging any two rows in the matrix,
- (2) multiplying any row by a nonzero scalar, and
- (3) adding any arbitrary multiple of any row to any other row.

Armed with our elementary row operations, let us now solve the following set of linear equations:

$$x_1 - 3x_2 + 7x_3 = 2, (11.4.5)$$

$$2x_1 + 4x_2 - 3x_3 = -1 (11.4.6)$$

and

$$-x_1 + 13x_2 - 21x_3 = 2. (11.4.7)$$

We begin by writing (11.4.5)-(11.4.7) in matrix notation:

$$\begin{pmatrix} 1 & -3 & 7 \\ 2 & 4 & -3 \\ -1 & 13 & -21 \end{pmatrix} \begin{pmatrix} x_1 \\ x_2 \\ x_3 \end{pmatrix} = \begin{pmatrix} 2 \\ -1 \\ 2 \end{pmatrix}.$$
 (11.4.8)

The matrix in (11.4.8) is called the coefficient matrix of the system.

We now introduce the concept of the augmented matrix: a matrix B composed of A plus the column vector b or

$$B = \begin{pmatrix} 1 & -3 & 7 & 2 \\ 2 & 4 & -3 & -1 \\ -1 & 13 & -21 & 2 \end{pmatrix}.$$
 (11.4.9)

We can solve our original system by performing elementary row operations on the augmented matrix. Because the x_i 's function essentially as placeholders, we can omit them until the end of the computation.

Returning to the problem, the first row may be used to eliminate the elements in the first column of the remaining rows. For this reason the first row is called the *pivotal* row and the element a_{11} is the *pivot*. By using the third elementary row operation twice (to eliminate the 2 and -1 in the first column), we finally have the equivalent system

$$B = \begin{pmatrix} 1 & -3 & 7 & 2 \\ 0 & 10 & -17 & -5 \\ 0 & 10 & -14 & 4 \end{pmatrix}.$$
 (11.4.10)

At this point we choose the second row as our new pivotal row and again apply the third row operation to eliminate the last element in the second column. This yields

$$B = \begin{pmatrix} 1 & -3 & 7 & 2 \\ 0 & 10 & -17 & -5 \\ 0 & 0 & 3 & 9 \end{pmatrix}.$$
 (11.4.11)

Thus, elementary row operations have transformed (11.4.5)-(11.4.7) into the triangular system:

$$x_1 - 3x_2 + 7x_3 = 2, (11.4.12)$$

$$10x_2 - 17x_3 = -5, (11.4.13)$$

$$3x_3 = 9, (11.4.14)$$

which is equivalent to the original system. The final solution is obtained by back substitution, solving from (11.4.14) back to (11.4.12). In the present case, $x_3 = 3$. Then, $10x_2 = 17(3) - 5$ or $x_2 = 4.6$. Finally, $x_1 = 3x_2 - 7x_3 + 2 = -5.2$.

In general, if an $n \times n$ linear system can be reduced to triangular form, then it will have a unique solution that we can obtain by performing back substitution. This reduction involves n-1 steps. In the first step, a pivot element, and thus the pivotal row, is chosen from the nonzero entries in the first column of the matrix. We interchange rows (if necessary) so that the pivotal row is the first row. Multiples of the pivotal row are then subtracted from each of the remaining n-1 rows so that there are 0's in the (2,1),...,(n,1) positions. In the second step, a pivot element is chosen from the nonzero entries in column 2, rows 2 through n, of the matrix. The row containing the pivot is then interchanged with the second row (if necessary) of the matrix and is used as the pivotal row. Multiples of the pivotal row are then subtracted from the remaining n-2 rows, eliminating all entries below the diagonal

in the second column. The same procedure is repeated for columns 3 through n-1. Note that in the second step, row 1 and column 1 remain unchanged, in the third step the first two rows and first two columns remain unchanged, and so on.

If elimination is carried out as described, we will arrive at an equivalent upper triangular system after n-1 steps. However, the procedure will fail if, at any step, all possible choices for a pivot element equal zero. Let us now examine such cases.

Consider now the system

$$x_1 + 2x_2 + x_3 = -1, (11.4.15)$$

$$2x_1 + 4x_2 + 2x_3 = -2, (11.4.16)$$

$$x_1 + 4x_2 + x_3 = 2. (11.4.17)$$

Its augmented matrix is

$$B = \begin{pmatrix} 1 & 2 & 1 & | & -1 \\ 2 & 4 & 2 & | & -2 \\ 1 & 4 & 2 & | & 2 \end{pmatrix}. \tag{11.4.18}$$

Choosing the first row as our pivotal row, we find that

$$B = \begin{pmatrix} 1 & 2 & 1 & -1 \\ 0 & 0 & 0 & 0 \\ 0 & 2 & 1 & 3 \end{pmatrix}$$
 (11.4.19)

or

$$B = \begin{pmatrix} 1 & 2 & 1 & -1 \\ 0 & 2 & 1 & 3 \\ 0 & 0 & 0 & 0 \end{pmatrix}.$$
 (11.4.20)

The difficulty here is the presence of the zeros in the third row. Clearly any finite numbers will satisfy the equation $0x_1 + 0x_2 + 0x_3 = 0$ and we have an infinite number of solutions. Closer examination of the original system shows a underdetermined system; (11.4.15) and (11.4.16) differ by a factor of 2. An important aspect of this problem is the fact that the final augmented matrix is of the form of a staircase or echelon form rather than of triangular form.

Let us modify (11.4.15)-(11.4.17) to read

$$x_1 + 2x_2 + x_3 = -1,$$
 (11.4.21)

$$2x_1 + 4x_2 + 2x_3 = 3, (11.4.22)$$

$$x_1 + 4x_2 + x_3 = 2, (11.4.23)$$

then the final augmented matrix is

$$B = \begin{pmatrix} 1 & 2 & 1 & | & -1 \\ 0 & 2 & 1 & | & 3 \\ 0 & 0 & 0 & | & 5 \end{pmatrix}.$$
 (11.4.24)

We again have a problem with the third row because $0x_1+0x_2+0x_3=5$, which is impossible. There is no solution in this case and we have an overdetermined system. Note, once again, that our augmented matrix has a row echelon form rather than a triangular form.

In summary, to include all possible situations in our procedure, we must rewrite the augmented matrix in row echelon form. Row echelon form consists of:

- (1) The first nonzero entry in each row is 1.
- (2) If row k does not consist entirely of zeros, the number of leading zero entries in row k+1 is greater than the number of leading zero entries in row k.
- (3) If there are rows whose entries are all zero, they are below the rows having nonzero entries.

The number of nonzero rows in the row echelon form of a matrix is known as its rank. Gaussian elimination is the process of using elementary row operations to transform a linear system into one whose augmented matrix is in row echelon form.

• Example 11.4.3

Each of the following matrices is *not* of row echelon form because they violate one of the conditions for row echelon form:

$$\begin{pmatrix} 2 & 2 & 3 \\ 0 & 2 & 1 \\ 0 & 0 & 4 \end{pmatrix}, \begin{pmatrix} 0 & 0 & 0 \\ 0 & 2 & 0 \end{pmatrix}, \begin{pmatrix} 0 & 1 \\ 1 & 0 \end{pmatrix}.$$
 (11.4.25)

Example 11.4.4

The following matrices are in row echelon form:

$$\begin{pmatrix} 1 & 2 & 3 \\ 0 & 1 & 1 \\ 0 & 0 & 1 \end{pmatrix}, \begin{pmatrix} 1 & 4 & 6 \\ 0 & 0 & 1 \\ 0 & 0 & 0 \end{pmatrix}, \begin{pmatrix} 1 & 3 & 4 & 0 \\ 0 & 0 & 1 & 3 \\ 0 & 0 & 0 & 0 \end{pmatrix}.$$
 (11.4.26)

• Example 11.4.5

Gaussian elimination may also be used to solve the general problem AX = B. One of the most common applications is in finding the inverse. For example, let us find the inverse of the matrix

$$A = \begin{pmatrix} 4 & -2 & 2 \\ -2 & -4 & 4 \\ -4 & 2 & 8 \end{pmatrix}$$
 (11.4.27)

by Gaussian elimination.

Because the inverse is defined by $AA^{-1} = I$, our augmented matrix is

$$\begin{pmatrix}
4 & -2 & 2 & 1 & 0 & 0 \\
-2 & -4 & 4 & 0 & 1 & 0 \\
-4 & 2 & 8 & 0 & 0 & 1
\end{pmatrix}.$$
(11.4.28)

Then, by elementary row operations,

$$\begin{pmatrix} 4 & -2 & 2 & 1 & 0 & 0 \\ -2 & -4 & 4 & 0 & 1 & 0 \\ -4 & 2 & 8 & 0 & 0 & 1 \end{pmatrix} = \begin{pmatrix} -2 & -4 & 4 & 0 & 1 & 0 \\ 4 & -2 & 2 & 1 & 0 & 0 \\ -4 & 2 & 8 & 0 & 0 & 1 \end{pmatrix} \quad (11.4.29)$$

$$= \begin{pmatrix} -2 & -4 & 4 & 0 & 1 & 0 \\ 4 & -2 & 2 & 1 & 0 & 0 \\ 0 & 0 & 10 & 1 & 0 & 1 \end{pmatrix} \quad (11.4.30)$$

$$= \begin{pmatrix} -2 & -4 & 4 & 0 & 1 & 0 \\ 0 & -10 & 10 & 1 & 2 & 0 \\ 0 & 0 & 10 & 1 & 0 & 1 \end{pmatrix} \quad (11.4.31)$$

$$= \begin{pmatrix} -2 & -4 & 4 & 0 & 1 & 0 \\ 0 & -10 & 0 & 0 & 2 & -1 \\ 0 & 0 & 10 & 1 & 0 & 1 \end{pmatrix} \quad (11.4.32)$$

$$= \begin{pmatrix} -2 & -4 & 4 & 0 & 1 & 0 \\ 0 & -10 & 0 & 0 & 2 & -1 \\ 0 & 0 & 10 & 1 & 0 & 1 \end{pmatrix} \quad (11.4.33)$$

$$= \begin{pmatrix} -2 & -4 & 0 & -2/5 & 1 & -2/5 \\ 0 & -10 & 0 & 0 & 2 & -1 \\ 0 & 0 & 10 & 1 & 0 & 1 \end{pmatrix} \quad (11.4.34)$$

$$= \begin{pmatrix} -2 & 0 & 0 & -2/5 & 1/5 & 0 \\ 0 & -10 & 0 & 0 & 2 & -1 \\ 0 & 0 & 10 & 1 & 0 & 1 \end{pmatrix} \quad (11.4.34)$$

$$= \begin{pmatrix} 1 & 0 & 0 & 1/5 & -1/10 & 0 \\ 0 & 1 & 0 & 0 & -1/5 & 1/10 \\ 0 & 0 & 1 & 1/10 & 0 & 1/10 \end{pmatrix}.$$

Thus, the right half of the augmented matrix yields the inverse and it equals

$$A^{-1} = \begin{pmatrix} 1/5 & -1/10 & 0\\ 0 & -1/5 & 1/10\\ 1/10 & 0 & 1/10 \end{pmatrix}.$$
 (11.4.36)

Of course, we can always check our answer by multiplying A^{-1} by A.

Gaussian elimination may be used with overdetermined systems. Overdetermined systems are linear systems where there are more equations than unknowns (m > n). These systems are usually (but not always) inconsistent.

• Example 11.4.6

Consider the linear system

$$x_1 + x_2 = 1, (11.4.37)$$

$$-x_1 + 2x_2 = -2, (11.4.38)$$

$$x_1 - x_2 = 4. (11.4.39)$$

After several row operations, the augmented matrix

$$\begin{pmatrix} 1 & 1 & 1 \\ -1 & 2 & -2 \\ 1 & -1 & 4 \end{pmatrix} \tag{11.4.40}$$

becomes

$$\begin{pmatrix} 1 & 1 & 1 \\ 0 & 1 & 2 \\ 0 & 0 & -7 \end{pmatrix}. \tag{11.4.41}$$

From the last row of the augmented matrix (11.4.41) we see that the system is inconsistent. However, if we change the system to

$$x_1 + x_2 = 1, (11.4.42)$$

$$-x_1 + 2x_2 = 5, (11.4.43)$$

$$x_1 = -1, (11.4.44)$$

the final form of the augmented matrix is

$$\begin{pmatrix}
1 & 1 & | & 1 \\
0 & 1 & | & 2 \\
0 & 0 & | & 0
\end{pmatrix}.$$
(11.4.45)

which has the unique solution $x_1 = -1$ and $x_2 = 2$.

Finally, by introducing the set:

$$x_1 + x_2 = 1, (11.4.46)$$

$$2x_1 + 2x_2 = 2, (11.4.47)$$

$$3x_1 + 3x_3 = 3, (11.4.48)$$

the final form of the augmented matrix is

$$\begin{pmatrix}
1 & 1 & | & 1 \\
0 & 0 & | & 0 \\
0 & 0 & | & 0
\end{pmatrix}.$$
(11.4.49)

There are an infinite number of solutions: $x_1 = 1 - \alpha$ and $x_2 = \alpha$.

Gaussian elimination can also be employed with underdetermined systems. An underdetermined linear system is one where there are fewer equations than unknowns (m < n). These systems usually have an infinite number of solutions although they can be inconsistent.

• Example 11.4.7

Consider the underdetermined system:

$$2x_1 + 2x_2 + x_3 = -1, (11.4.50)$$

$$4x_1 + 4x_2 + 2x_3 = 3. (11.4.51)$$

Its augmented matrix may be transformed into the form:

$$\left(\begin{array}{cc|c}
2 & 2 & 1 & -1 \\
0 & 0 & 0 & 4
\end{array}\right).$$
(11.4.52)

Clearly this case corresponds to an inconsistent set of equations. On the other hand, if (11.4.51) is changed to

$$4x_1 + 4x_2 + 2x_3 = -2, (11.4.53)$$

then the final form of the augmented matrix is

$$\begin{pmatrix}
2 & 2 & 1 & | & -1 \\
0 & 0 & 0 & | & 0
\end{pmatrix}$$
(11.4.54)

and we have an infinite number of solutions, namely $x_3 = \alpha$, $x_2 = \beta$, and $2x_1 = -1 - \alpha - 2\beta$.

Consider now one of most important classes of linear equations: the homogeneous equations $A\mathbf{x} = \mathbf{0}$. If $\det(A) \neq 0$, then by Cramer's rule

 $x_1 = x_2 = x_3 = \cdots = x_n = 0$. Thus, the only possibility for a nontrivial solution is det(A) = 0. In this case, A is singular, no inverse exists, and nontrivial solutions exist but they are not unique.

• Example 11.4.8

Consider the two homogeneous equations:

$$x_1 + x_2 = 0 \tag{11.4.55}$$

$$x_1 - x_2 = 0. (11.4.56)$$

Note that det(A) = -2. Solving this system yields $x_1 = x_2 = 0$.

However, if we change the system to

$$x_1 + x_2 = 0 (11.4.57)$$

$$x_1 + x_2 = 0 (11.4.58)$$

which has the det(A) = 0 so that A is singular. Both equations yield $x_1 = -x_2 = \alpha$, any constant. Thus, there is an infinite number of solutions for this set of homogeneous equations.

We close this section by outlining the proof of the theorem which we introduced at the beginning.

Consider the system $A\mathbf{x} = \mathbf{b}$. By elementary row operations, the first equation in this system can be reduced to

$$x_1 + \alpha_{12}x_2 + \dots + \alpha_{1n}x_n = \beta_1. \tag{11.4.59}$$

The second equation has the form

$$x_p + \alpha_{2,p+1}x_{p+1} + \dots + \alpha_{2n}x_n = \beta_2,$$
 (11.4.60)

where p > 1. The third equation has the form

$$x_q + \alpha_{3,q+1}x_{q+1} + \dots + \alpha_{3n}x_n = \beta_3, \qquad (11.4.61)$$

where q > p, and so on. To simplify the notation, we introduce z_i where we choose the first k values so that $z_1 = x_1$, $z_2 = x_p$, $z_3 = x_q$, ... Thus, the question of the existence of solutions depends upon the three integers: m, n, and k. The resulting set of equations have the form:

$$\begin{pmatrix} 1 & \gamma_{12} & \cdots & \gamma_{1,k} & \gamma_{1,k+1} & \cdots & \gamma_{1n} \\ 0 & 1 & \cdots & \gamma_{2,k} & \gamma_{2,k+1} & \cdots & \gamma_{2n} \\ & & & \vdots & & & & \\ 0 & 0 & \cdots & 1 & \gamma_{k,k+1} & \cdots & \gamma_{kn} \\ 0 & 0 & \cdots & 0 & 0 & \cdots & 0 \\ & & & \vdots & & & & \\ 0 & 0 & \cdots & 0 & 0 & \cdots & 0 \end{pmatrix} \begin{pmatrix} z_1 \\ z_2 \\ \vdots \\ z_n \end{pmatrix} = \begin{pmatrix} \beta_1 \\ \beta_2 \\ \vdots \\ \beta_k \\ \beta_{k+1} \\ \vdots \\ \beta_m \end{pmatrix}.$$

$$(11.4.62)$$

Note that $\beta_{k+1}, \ldots, \beta_m$ need not be all zero.

There are three possibilities:

(a) k < m and at least one of the elements $\beta_{k+1}, \ldots, \beta_m$ is nonzero. Suppose that an element β_p is nonzero (p > k). Then the pth equation is

$$0z_1 + 0z_2 + \dots + 0z_n = \beta_p \neq 0.$$
 (11.4.63)

However, this is a contradiction and the equations are inconsistent.

- (b) k = n and either (i) k < m and all of the elements $\beta_{k+1}, \ldots, \beta_m$ are zero, or (ii) k = m. Then the equations have a unique solution which can be obtained by back-substitution.
- (c) k < n and either (i) k < m and all of the elements $\beta_{k+1}, \ldots, \beta_m$ are zero, or (ii) k = m. Then, arbitrary values can be assigned to the n-k variables z_{k+1}, \ldots, z_n . The equations can be solved for z_1, z_2, \ldots, z_k and there is an infinity of solutions.

For homogeneous equations $\mathbf{b} = \mathbf{0}$, all of the β_i are zero. In this case, we have only two cases:

- (b') k = n, then (11.4.62) has the solution z = 0 which leads to the trivial solution for the original system Ax = 0.
- (c') k < n, the equations possess an infinity of solutions given by assigning arbitrary values to z_{k+1}, \ldots, z_n .

Problems

Solve the following systems of linear equations by Gaussian elimination:

1.
$$2x_1 + x_2 = 4$$
, $5x_1 - 2x_2 = 1$

$$2. \ x_1 + x_2 = 0, \qquad 3x_1 - 4x_2 = 1$$

3.
$$-x_1 + x_2 + 2x_3 = 0$$
, $3x_1 + 4x_2 + x_3 = 0$, $-x_1 + x_2 + 2x_3 = 0$

4.
$$4x_1 + 6x_2 + x_3 = 2$$
, $2x_1 + x_2 - 4x_3 = 3$, $3x_1 - 2x_2 + 5x_3 = 8$

5.
$$3x_1 + x_2 - 2x_3 = -3$$
, $x_1 - x_2 + 2x_3 = -1$, $-4x_1 + 3x_2 - 6x_3 = 4$

6.
$$x_1 - 3x_2 + 7x_3 = 2$$
, $2x_1 + 4x_2 - 3x_3 = -1$, $-3x_1 + 7x_2 + 2x_3 = 3$

7.
$$x_1 - x_2 + 3x_3 = 5$$
, $2x_1 - 4x_2 + 7x_3 = 7$, $4x_1 - 9x_2 + 2x_3 = -15$

8.
$$x_1 + x_2 + x_3 + x_4 = -1$$
, $2x_1 - x_2 + 3x_3 = 1$, $2x_2 + 3x_4 = 15$, $-x_1 + 2x_2 + x_4 = -2$

Find the inverse of each of the following matrices by Gaussian elimination:

9.
$$\begin{pmatrix} -3 & 5 \\ 2 & 1 \end{pmatrix}$$
 10. $\begin{pmatrix} 3 & -1 \\ -5 & 2 \end{pmatrix}$

11.
$$\begin{pmatrix} 19 & 2 & -9 \\ -4 & -1 & 2 \\ -2 & 0 & 1 \end{pmatrix}$$
 12.
$$\begin{pmatrix} 1 & 2 & 5 \\ 0 & -1 & 2 \\ 2 & 4 & 11 \end{pmatrix}$$

13. Does $(A^2)^{-1} = (A^{-1})^2$? Justify your answer.

11.5 EIGENVALUES AND EIGENVECTORS

One of the classic problems of linear algebra⁴ is finding all of the λ 's which satisfy the $n \times n$ system

$$A\mathbf{x} = \lambda \mathbf{x}.\tag{11.5.1}$$

The nonzero quantity λ is the eigenvalue or characteristic value of A. The vector \mathbf{x} is the eigenvector or characteristic vector belonging to λ . The set of the eigenvalues of A is called the spectrum of A. The largest of the absolute values of the eigenvalues of A is called the spectral radius of A.

To find λ and \mathbf{x} , we first rewrite (11.5.1) as a set of homogeneous equations:

$$(A - \lambda I)\mathbf{x} = \mathbf{0}. (11.5.2)$$

From the theory of linear equations, (11.5.2) has trivial solutions unless its determinant equals zero. On the other hand, if

$$\det(A - \lambda I) = 0, \tag{11.5.3}$$

there are an infinity of solutions.

The expansion of the determinant (11.5.3) yields an nth-degree polynomial in λ , the characteristic polynomial. The roots of the characteristic polynomial are the eigenvalues of A. Because the characteristic polynomial has exactly n roots, A will have n eigenvalues, some of which may be repeated (with multiplicity $k \leq n$) and some of which may be complex numbers. For each eigenvalue λ_i , there will be a corresponding eigenvector \mathbf{x}_i . This eigenvector is the solution of the homogeneous equations $(A - \lambda_i I)\mathbf{x}_i = \mathbf{0}$.

An important property of eigenvectors is their linear independence if there are n distinct eigenvalues. Vectors are linearly independent if the equation

$$\alpha_1 \mathbf{x}_1 + \alpha_2 \mathbf{x}_2 + \dots + \alpha_n \mathbf{x}_n = 0 \tag{11.5.4}$$

can be satisfied only by taking all of the α 's equal to zero.

⁴ The standard reference is Wilkinson, J. H., 1965: The Algebraic Eigenvalue Problem, Clarendon Press, Oxford.

To show that this is true in the case of n distinct eigenvalues $\lambda_1, \lambda_2, \ldots, \lambda_n$, each eigenvalue λ_i having a corresponding eigenvector \mathbf{x}_i , we first write down the linear dependence condition

$$\alpha_1 \mathbf{x}_1 + \alpha_2 \mathbf{x}_2 + \dots + \alpha_n \mathbf{x}_n = 0. \tag{11.5.5}$$

Premultiplying (11.5.5) by A,

$$\alpha_1 A \mathbf{x}_1 + \alpha_2 A \mathbf{x}_2 + \dots + \alpha_n A \mathbf{x}_n = \alpha_1 \lambda_1 \mathbf{x}_1 + \alpha_2 \lambda_2 \mathbf{x}_2 + \dots + \alpha_n \lambda_n \mathbf{x}_n = 0.$$
(11.5.6)

Premultiplying (11.5.5) by A^2 ,

$$\alpha_1 A^2 \mathbf{x}_1 + \alpha_2 A^2 \mathbf{x}_2 + \dots + \alpha_n A^2 \mathbf{x}_n = \alpha_1 \lambda_1^2 \mathbf{x}_1 + \alpha_2 \lambda_2^2 \mathbf{x}_2 + \dots + \alpha_n \lambda_n^2 \mathbf{x}_n = 0.$$
(11.5.7)

In similar manner, we obtain the system of equations:

$$\begin{pmatrix} 1 & 1 & \cdots & 1 \\ \lambda_1 & \lambda_2 & \cdots & \lambda_n \\ \lambda_1^2 & \lambda_2^2 & \cdots & \lambda_n^2 \\ \vdots & \vdots & \vdots & \vdots \\ \lambda_1^{n-1} & \lambda_2^{n-1} & \cdots & \lambda_n^{n-1} \end{pmatrix} \begin{pmatrix} \alpha_1 \mathbf{x}_1 \\ \alpha_2 \mathbf{x}_2 \\ \alpha_3 \mathbf{x}_3 \\ \vdots \\ \alpha_n \mathbf{x}_n \end{pmatrix} = \begin{pmatrix} 0 \\ 0 \\ 0 \\ \vdots \\ 0 \end{pmatrix}. \tag{11.5.8}$$

Because

$$\begin{vmatrix} 1 & 1 & \cdots & 1 \\ \lambda_1 & \lambda_2 & \cdots & \lambda_n \\ \lambda_1^2 & \lambda_2^2 & \cdots & \lambda_n^2 \\ \vdots & \vdots & \vdots & \vdots \\ \lambda_1^{n-1} & \lambda_2^{n-1} & \cdots & \lambda_n^{n-1} \end{vmatrix} = \frac{(\lambda_2 - \lambda_1)(\lambda_3 - \lambda_2)(\lambda_3 - \lambda_1)(\lambda_4 - \lambda_3)}{(\lambda_4 - \lambda_2)\cdots(\lambda_n - \lambda_1) \neq 0},$$

(11.5.9)

since it is a Vandermonde determinant, $\alpha_1 \mathbf{x}_1 = \alpha_2 \mathbf{x}_2 = \alpha_3 \mathbf{x}_3 = \cdots = \alpha_n \mathbf{x}_n = 0$. Because the eigenvectors are nonzero, $\alpha_1 = \alpha_2 = \alpha_3 = \cdots = \alpha_n = 0$ and the eigenvectors are linearly independent.

This property of eigenvectors allows us to express any arbitrary vector \mathbf{x} as a linear sum of the eigenvectors \mathbf{x}_i or

$$\mathbf{x} = c_1 \mathbf{x}_1 + c_2 \mathbf{x}_2 + \dots + c_n \mathbf{x}_n. \tag{11.5.10}$$

We will make good use of this property in Example 11.5.3.

• Example 11.5.1

Let us find the eigenvalues and corresponding eigenvectors of the matrix

$$A = \begin{pmatrix} -4 & 2 \\ -1 & -1 \end{pmatrix}. \tag{11.5.11}$$

We begin by setting up the characteristic equation:

$$\det(A - \lambda I) = \begin{vmatrix} -4 - \lambda & 2 \\ -1 & -1 - \lambda \end{vmatrix} = 0.$$
 (11.5.12)

Expanding the determinant,

$$(-4 - \lambda)(-1 - \lambda) + 2 = \lambda^2 + 5\lambda + 6 = (\lambda + 3)(\lambda + 2) = 0.$$
 (11.5.13)

Thus, the eigenvalues of the matrix A are $\lambda_1 = -3$ and $\lambda_2 = -2$.

To find the corresponding eigenvectors, we must solve the linear system:

$$\begin{pmatrix} -4 - \lambda & 2 \\ -1 & -1 - \lambda \end{pmatrix} \begin{pmatrix} x_1 \\ x_2 \end{pmatrix} = \begin{pmatrix} 0 \\ 0 \end{pmatrix}. \tag{11.5.14}$$

For example, for $\lambda_1 = -3$,

$$\begin{pmatrix} -1 & 2 \\ -1 & 2 \end{pmatrix} \begin{pmatrix} x_1 \\ x_2 \end{pmatrix} = \begin{pmatrix} 0 \\ 0 \end{pmatrix} \tag{11.5.15}$$

or

$$x_1 = 2x_2. (11.5.16)$$

Thus, any nonzero multiple of the vector $\begin{pmatrix} 2 \\ 1 \end{pmatrix}$ is an eigenvector belonging to $\lambda_1 = -3$. Similarly, for $\lambda_2 = -2$, the eigenvector is any nonzero multiple of the vector $\begin{pmatrix} 1 \\ 1 \end{pmatrix}$.

• Example 11.5.2

Let us now find the eigenvalues and corresponding eigenvectors of the matrix

$$A = \begin{pmatrix} -4 & 5 & 5 \\ -5 & 6 & 5 \\ -5 & 5 & 6 \end{pmatrix}. \tag{11.5.17}$$

Setting up the characteristic equation:

$$\det(A - \lambda I)$$

$$= \begin{vmatrix} -4 - \lambda & 5 & 5 \\ -5 & 6 - \lambda & 5 \\ -5 & 5 & 6 - \lambda \end{vmatrix} = \begin{vmatrix} -4 - \lambda & 5 & 5 \\ -5 & 6 - \lambda & 5 \\ 0 & \lambda - 1 & 1 - \lambda \end{vmatrix}$$

$$= (\lambda - 1) \begin{vmatrix} -4 - \lambda & 5 & 5 \\ -5 & 6 - \lambda & 5 \\ 0 & 1 & -1 \end{vmatrix} = (\lambda - 1)^2 \begin{vmatrix} -1 & (1) & 0 \\ -5 & 6 - \lambda & (5) \\ 0 & 1 & -1 \end{vmatrix}$$

$$= (\lambda - 1)^2 \begin{vmatrix} -1 & (0) & 0 \\ -5 & 6 - \lambda & (0) \\ 0 & 1 & -1 \end{vmatrix} = (\lambda - 1)^2 (6 - \lambda) = 0. \quad (11.5.20)$$

Thus, the eigenvalues of the matrix A are $\lambda_{1,2} = 1$ (twice) and $\lambda_3 = 6$. To find the corresponding eigenvectors, we must solve the linear system:

$$(-4 - \lambda)x_1 + 5x_2 + 5x_3 = 0, (11.5.21)$$

$$-5x_1 + (6 - \lambda)x_2 + 5x_3 = 0 (11.5.22)$$

and

$$-5x_1 + 5x_2 + (6 - \lambda)x_3 = 0. (11.5.23)$$

For $\lambda_3 = 6$, (11.5.21)–(11.5.23) become

$$-10x_1 + 5x_2 + 5x_3 = 0, (11.5.24)$$

$$-5x_1 + 5x_3 = 0 (11.5.25)$$

and

$$-5x_1 + 5x_2 = 0. (11.5.26)$$

Thus, $x_1 = x_2 = x_3$ and the eigenvector is any nonzero multiple of the vector $\begin{pmatrix} 1 \\ 1 \\ 1 \end{pmatrix}$.

The interesting aspect of this example involves finding the eigenvector for the eigenvalue $\lambda_{1,2} = 1$. If $\lambda_{1,2} = 1$, then (11.5.21)-(11.5.23) collapses into one equation

$$-x_1 + x_2 + x_3 = 0 (11.5.27)$$

and we have two free parameters at our disposal. Let us take $x_2 = \alpha$ and $x_3 = \beta$. Then the eigenvector equals $\alpha \begin{pmatrix} 1 \\ 1 \\ 0 \end{pmatrix} + \beta \begin{pmatrix} 1 \\ 0 \\ 1 \end{pmatrix}$ for $\lambda_{1,2} = 1$.

In this example our 3×3 matrix has three linearly independent eigenvectors: $\begin{pmatrix} 1 \\ 1 \\ 0 \end{pmatrix}$ associated with $\lambda_1 = 1$, $\begin{pmatrix} 1 \\ 0 \\ 1 \end{pmatrix}$ associated with

 $\lambda_2 = 1$, and $\begin{pmatrix} 1\\1\\1 \end{pmatrix}$ associated with $\lambda_3 = 6$. However, with repeated eigenvalues this is not always true. For example,

$$A = \begin{pmatrix} 1 & -1 \\ 0 & 1 \end{pmatrix} \tag{11.5.28}$$

has the repeated eigenvalues $\lambda_{1,2}=1$. However, there is only a single eigenvector $\begin{pmatrix} 1 \\ 0 \end{pmatrix}$ for both λ_1 and λ_2 .

• Example 11.5.3

When we discussed the stability of numerical schemes for the wave equation in Section 7.6, we examined the behavior of a prototypical Fourier harmonic to variation in the parameter $c\Delta t/\Delta x$. In this example we shall show another approach to determining the stability of a numerical scheme via matrices.

Consider the explicit scheme for the numerical integration of the wave equation (7.6.11). We can rewrite that single equation as the coupled difference equations:

$$u_m^{n+1} = 2(1-r^2)u_m^n + r^2(u_{m+1}^n + u_{m-1}^n) - v_m^n$$
 (11.5.29)

and

$$v_m^{n+1} = u_m^n, (11.5.30)$$

where $r=c\Delta t/\Delta x$. Let $u_{m+1}^n=e^{i\beta\Delta x}u_m^n$ and $u_{m-1}^n=e^{-i\beta\Delta x}u_m^n$, where β is real. Then (11.5.29)–(11.5.30) becomes

$$u_m^{n+1} = 2\left[1 - 2r^2\sin^2\left(\frac{\beta\Delta x}{2}\right)\right]u_m^n - v_m^n$$
 (11.5.31)

and

$$v_m^{n+1} = u_m^n (11.5.32)$$

or in the matrix form

$$\mathbf{u}_m^{n+1} = \begin{pmatrix} 2\left[1 - 2r^2\sin^2\left(\frac{\beta\Delta x}{2}\right)\right] & -1\\ 1 & 0 \end{pmatrix} \mathbf{u}_m^n, \tag{11.5.33}$$

where $\mathbf{u}_m^n = \begin{pmatrix} u_m^n \\ v_m^n \end{pmatrix}$. The eigenvalues λ of this amplification matrix are given by

$$\lambda^2 - 2\left[1 - 2r^2\sin^2\left(\frac{\beta\Delta x}{2}\right)\right]\lambda + 1 = 0 \tag{11.5.34}$$

or

$$\lambda_{1,2} = 1 - 2r^2 \sin^2\left(\frac{\beta \Delta x}{2}\right) \pm 2r \sin\left(\frac{\beta \Delta x}{2}\right) \sqrt{r^2 \sin^2\left(\frac{\beta \Delta x}{2}\right) - 1}.$$
(11.5.35)

Because each successive time step consists of multiplying the solution from the previous time step by the amplification matrix, the solution will be stable only if \mathbf{u}_m^n remains bounded. This will occur only if all of the eigenvalues have a magnitude less or equal to one because

$$\mathbf{u}_{m}^{n} = \sum_{k} c_{k} A^{n} \mathbf{x}_{k} = \sum_{k} c_{k} \lambda_{k}^{n} \mathbf{x}_{k}, \qquad (11.5.36)$$

where A denotes the amplification matrix and \mathbf{x}_k denotes the eigenvectors corresponding to the eigenvalues λ_k . Equation (11.5.36) follows from our ability to express any initial condition in terms of an eigenvector expansion:

$$\mathbf{u}_{m}^{0} = \sum_{k} c_{k} \mathbf{x}_{k}. \tag{11.5.37}$$

In our particular example, two cases arise. If $r^2 \sin^2(\beta \Delta x/2) \le 1$,

$$\lambda_{1,2} = 1 - 2r^2 \sin^2\left(\frac{\beta \Delta x}{2}\right) \pm 2ri \sin\left(\frac{\beta \Delta x}{2}\right) \sqrt{1 - r^2 \sin^2\left(\frac{\beta \Delta x}{2}\right)}$$
(11.5.38)

and $|\lambda_{1,2}| = 1$. On the other hand, if $r^2 \sin^2(\beta \Delta x/2) > 1$, $|\lambda_{1,2}| > 1$. Thus, we will have stability only if $c\Delta t/\Delta x \leq 1$.

Problems

Find the eigenvalues and corresponding eigenvectors for the following matrices:

1.
$$A = \begin{pmatrix} 3 & 2 \\ 3 & -2 \end{pmatrix}$$
2. $A = \begin{pmatrix} 3 & -1 \\ 1 & 1 \end{pmatrix}$
3. $A = \begin{pmatrix} 2 & -3 & 1 \\ 1 & -2 & 1 \\ 1 & -3 & 2 \end{pmatrix}$
4. $A = \begin{pmatrix} 0 & 1 & 0 \\ 0 & 0 & 1 \\ 0 & 0 & 0 \end{pmatrix}$
5. $A = \begin{pmatrix} 1 & 1 & 1 \\ 0 & 2 & 1 \\ 0 & 0 & 1 \end{pmatrix}$
6. $A = \begin{pmatrix} 1 & 2 & 1 \\ 0 & 3 & 1 \\ 0 & 5 & -1 \end{pmatrix}$
7. $A = \begin{pmatrix} 4 & -5 & 1 \\ 1 & 0 & -1 \\ 0 & 1 & -1 \end{pmatrix}$
8. $A = \begin{pmatrix} -2 & 0 & 1 \\ 3 & 0 & -1 \\ 0 & 1 & 1 \end{pmatrix}$

Project: Numerical Solution of the Sturm-Liouville Problem

You may have been struck by the similarity of the algebraic eigenvalue problem to the Sturm-Liouville problem. In both cases nontrivial solutions exist only for characteristic values of λ . The purpose of this project is to further deepen your insight into these similarities.

Consider the Sturm-Liouville problem:

$$y'' + \lambda y = 0,$$
 $y(0) = y(\pi) = 0.$ (11.5.39)

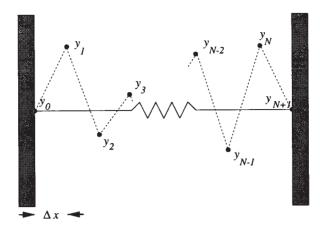


Figure 11.5.1: Schematic for finite-differencing a Sturm-Liouville problem into a set of difference equations.

We know that it has the nontrivial solutions $\lambda_m = m^2$, $y_m(x) = \sin(mx)$, where m = 1, 2, 3, ...

Step 1: Let us solve this problem numerically. Introducing centered finite differencing and the grid shown in Figure 11.5.1, show that

$$y'' \approx \frac{y_{n+1} - 2y_n + y_{n-1}}{\Delta x}, \qquad n = 1, 2, \dots, N,$$
 (11.5.40)

where $\Delta x = \pi/(N+1)$. Show that the finite-differenced form of (11.5.39) is

$$-h^2 y_{n+1} + 2h^2 y_n - h^2 y_{n-1} = \lambda y_n$$
 (11.5.41)

with $y_0 = y_{N+1} = 0$ and $h = 1/(\Delta x)$.

Step 2: Solve (11.5.41) as an algebraic eigenvalue problem using $N = 1, 2, \ldots$ Show that (11.5.41) can be written in the matrix form of

$$\begin{pmatrix} 2h^2 & -h^2 & 0 & \cdots & 0 & 0 & 0 \\ -h^2 & 2h^2 & -h^2 & \cdots & 0 & 0 & 0 \\ 0 & -h^2 & 2h^2 & \cdots & 0 & 0 & 0 \\ \vdots & \vdots \\ 0 & 0 & 0 & \cdots & -h^2 & 2h^2 & -h^2 \\ 0 & 0 & 0 & \cdots & 0 & -h^2 & 2h^2 \end{pmatrix} \begin{pmatrix} y_1 \\ y_2 \\ y_3 \\ \vdots \\ y_{N-1} \\ y_N \end{pmatrix} = \lambda \begin{pmatrix} y_1 \\ y_2 \\ y_3 \\ \vdots \\ y_{N-1} \\ y_N \end{pmatrix}.$$

$$(11.5.42)$$

Note that the coefficient matrix is symmetric. Except for very small N, computing the values of λ using determinants is very difficult. Consequently you must use one of the numerical schemes that have been

Table 11.5.1:	Eigenvalues	computed	from	(11.5.42)	as a	numerical
approximation of	of the Sturm-	Liouville p	roblem	n (11.5.39)).	

\overline{N}	λ_1	λ_2	λ_3	λ_4	λ_5	λ_6	λ_7
1	0.81057						
2	0.91189	2.73567					
3	0.94964	3.24228	5.53491				
4	0.96753	3.50056	6.63156	9.16459			
5	0.97736	3.64756	7.29513	10.94269	13.61289		
6	0.98333	3.73855	7.71996	12.13899	16.12040	18.87563	
7	0.98721	3.79857	8.00605	12.96911	17.93217	22.13966	24.95100
8	0.98989	3.84016	8.20702	13.56377	19.26430	24.62105	28.98791
20	0.99813	3.97023	8.84993	15.52822	23.85591	33.64694	44.68265
50	0.99972	3.99498	8.97438	15.91922	24.80297	35.59203	48.24538

developed for the efficient solution of the algebraic eigenvalue problem.⁵ Packages for numerically solving the algebraic eigenvalue problem may already exist on your system or you may find code in a numerical methods book.

In Table 11.5.1 I have given the computed values of λ as a function of N using the IMSL routine EVLSF so that you may check your answers. How do your computed eigenvalues compare to the eigenvalues given by the Sturm-Liouville problem? What happens as you increase N? Which computed eigenvalues agree best with those given by the Sturm-Liouville problem? Which ones compare the worst?

Step 3: Let us examine the eigenfunctions now. First, reorder (if necessary) your eigenvectors so that each consecutive eigenvalue increases in magnitude. Starting with the smallest eigenvalue, construct an xy plot for each consecutive eigenvectors where $x_i = i\Delta x$, i = 1, 2, ..., N, and y_i are the corresponding element from the eigenvector. On the same plot, graph $y_m(x) = \sin(mx)$. Which eigenvectors and eigenfunctions agree the best? Which eigenvectors and eigenfunctions agree the worst? Why? Why are there N eigenvectors and an infinite number of eigenfunctions?

Step 4: The most important property of eigenfunctions is orthogonality. But what do we mean by orthogonality in the case of eigenvectors? Recall from three-dimensional vectors we had the scalar dot product:

$$\mathbf{a} \cdot \mathbf{b} = a_1 b_1 + a_2 b_2 + a_3 b_3.$$
 (11.5.43)

⁵ See Press, W. H., Flannery, B. F., Teukolsky, S. A., and Vetterling, W. T., 1986: *Numerical Recipes: The Art of Scientific Computing*, Cambridge University Press, Cambridge, chap. 11.

For n-dimensional vectors, this dot product is generalized to the inner product

$$\mathbf{x} \cdot \mathbf{y} = \sum_{k=1}^{n} x_k y_k. \tag{11.5.44}$$

Orthogonality implies that $\mathbf{x} \cdot \mathbf{y} = 0$ if $\mathbf{x} \neq \mathbf{y}$. Are your eigenvectors orthogonal? How might you use this property with eigenvectors?

11.6 SYSTEMS OF LINEAR DIFFERENTIAL EQUATIONS

In this section we show how we may apply the classic algebraic eigenvalue problem to solve a system of ordinary differential equations.

Let us solve the following system:

$$x_1' = x_1 + 3x_2 \tag{11.6.1}$$

and

$$x_2' = 3x_1 + x_2, \tag{11.6.2}$$

where the primes denote the time derivative.

We begin by rewriting (11.6.1)–(11.6.2) in linear algebra notation:

$$\mathbf{x}' = A\mathbf{x},\tag{11.6.3}$$

where

$$\mathbf{x} = \begin{pmatrix} x_1 \\ x_2 \end{pmatrix}$$
 and $A = \begin{pmatrix} 1 & 3 \\ 3 & 1 \end{pmatrix}$. (11.6.4)

Note that

$$\begin{pmatrix} x_1' \\ x_2' \end{pmatrix} = \frac{d}{dt} \begin{pmatrix} x_1 \\ x_2 \end{pmatrix} = \mathbf{x}'. \tag{11.6.5}$$

Assuming a solution of the form

$$\mathbf{x} = \mathbf{x}_0 e^{\lambda t}, \quad \text{where} \quad \mathbf{x}_0 = \begin{pmatrix} a \\ b \end{pmatrix}$$
 (11.6.6)

is a constant vector, we substitute (11.6.6) into (11.6.3) and find that

$$\lambda e^{\lambda t} \mathbf{x}_0 = A e^{\lambda t} \mathbf{x}_0. \tag{11.6.7}$$

Because $e^{\lambda t}$ does not generally equal zero, we have that

$$(A - \lambda I)\mathbf{x}_0 = \mathbf{0},\tag{11.6.8}$$

which we solved in the previous section. This set of homogeneous equations is the *classic eigenvalue problem*. In order for this set not to have trivial solutions,

$$\det(A - \lambda I) = \begin{vmatrix} 1 - \lambda & 3 \\ 3 & 1 - \lambda \end{vmatrix} = 0.$$
 (11.6.9)

Expanding the determinant,

$$(1-\lambda)^2 - 9 = 0$$
 or $\lambda = -2, 4.$ (11.6.10)

Thus, we have two real and distinct eigenvalues: $\lambda = -2$ and 4.

We must now find the corresponding \mathbf{x}_0 or eigenvector for each eigenvalue. From (11.6.8),

$$(1 - \lambda)a + 3b = 0 \tag{11.6.11}$$

and

$$3a + (1 - \lambda)b = 0. (11.6.12)$$

If $\lambda = 4$, these equations are consistent and yield $a = b = c_1$. If $\lambda = -2$, we have that $a = -b = c_2$. Therefore, the general solution in matrix notation is

$$\mathbf{x} = c_1 \begin{pmatrix} 1 \\ 1 \end{pmatrix} e^{4t} + c_2 \begin{pmatrix} 1 \\ -1 \end{pmatrix} e^{-2t}.$$
 (11.6.13)

To evaluate c_1 and c_2 , we must have initial conditions. For example, if $x_1(0) = x_2(0) = 1$, then

$$\begin{pmatrix} 1 \\ 1 \end{pmatrix} = c_1 \begin{pmatrix} 1 \\ 1 \end{pmatrix} + c_2 \begin{pmatrix} 1 \\ -1 \end{pmatrix}. \tag{11.6.14}$$

Solving for c_1 and c_2 , $c_1 = 1$ and $c_2 = 0$ and the solution with this particular set of initial conditions is

$$\mathbf{x} = \begin{pmatrix} 1 \\ 1 \end{pmatrix} e^{4t}. \tag{11.6.15}$$

Example 11.6.1

Let us solve the following set of linear ordinary differential equations:

$$x_1' = -x_2 + x_3, (11.6.16)$$

$$x_2' = 4x_1 - x_2 - 4x_3 \tag{11.6.17}$$

and

$$x_3' = -3x_1 - x_2 + 4x_3; (11.6.18)$$

or in matrix form,

$$\mathbf{x}' = \begin{pmatrix} 0 & -1 & 1 \\ 4 & -1 & -4 \\ -3 & -1 & 4 \end{pmatrix} \mathbf{x}, \qquad \mathbf{x} = \begin{pmatrix} x_1 \\ x_2 \\ x_3 \end{pmatrix}. \tag{11.6.19}$$

Assuming the solution $\mathbf{x} = \mathbf{x}_0 e^{\lambda t}$,

$$\begin{pmatrix} 0 & -1 & 1 \\ 4 & -1 & -4 \\ -3 & -1 & 4 \end{pmatrix} \mathbf{x}_0 = \lambda \mathbf{x}_0$$
 (11.6.20)

or

$$\begin{pmatrix} -\lambda & -1 & 1\\ 4 & -1 - \lambda & -4\\ -3 & -1 & 4 - \lambda \end{pmatrix} \mathbf{x}_0 = \mathbf{0}.$$
 (11.6.21)

For nontrivial solutions,

$$\begin{vmatrix} -\lambda & -1 & 1\\ 4 & -1 - \lambda & -4\\ -3 & -1 & 4 - \lambda \end{vmatrix} = \begin{vmatrix} 0 & 0 & 1\\ 4 - 4\lambda & -5 - \lambda & -4\\ -3 + 4\lambda - \lambda^2 & 3 - \lambda & 4 - \lambda \end{vmatrix} = 0$$
(11.6.22)

and

$$(\lambda - 1)(\lambda - 3)(\lambda + 1) = 0$$
 or $\lambda = -1, 1, 3.$ (11.6.23)

To determine the eigenvectors, we rewrite (11.6.21) as

$$-\lambda a - b + c = 0, (11.6.24)$$

$$4a - (1+\lambda)b - 4c = 0 (11.6.25)$$

and

$$-3a - b + (4 - \lambda)c = 0. (11.6.26)$$

For example, if $\lambda = 1$,

$$-a - b + c = 0, (11.6.27)$$

$$4a - 2b - 4c = 0 (11.6.28)$$

and

$$-3a - b + 3c = 0; (11.6.29)$$

or a = c and b = 0. Thus, the eigenfunction for $\lambda = 1$ is $\mathbf{x}_0 = \begin{pmatrix} 1 \\ 0 \\ 1 \end{pmatrix}$.

Similarly, for $\lambda = -1$, $\mathbf{x}_0 = \begin{pmatrix} 1 \\ 2 \\ 1 \end{pmatrix}$ and for $\lambda = 3$, $\mathbf{x}_0 = \begin{pmatrix} 1 \\ -1 \\ 2 \end{pmatrix}$. Thus,

the most general solution is

$$\mathbf{x} = c_1 \begin{pmatrix} 1 \\ 0 \\ 1 \end{pmatrix} e^t + c_2 \begin{pmatrix} 1 \\ 2 \\ 1 \end{pmatrix} e^{-t} + c_3 \begin{pmatrix} 1 \\ -1 \\ 2 \end{pmatrix} e^{3t}.$$
 (11.6.30)

• Example 11.6.2

Let us solve the following set of linear ordinary differential equations:

$$x_1' = x_1 - 2x_2 \tag{11.6.31}$$

and

$$x_2' = 2x_1 - 3x_2; (11.6.32)$$

or in matrix form,

$$\mathbf{x}' = \begin{pmatrix} 1 & -2 \\ 2 & -3 \end{pmatrix} \mathbf{x}, \qquad \mathbf{x} = \begin{pmatrix} x_1 \\ x_2 \end{pmatrix}. \tag{11.6.33}$$

Assuming the solution $\mathbf{x} = \mathbf{x}_0 e^{\lambda t}$,

$$\begin{pmatrix} 1 - \lambda & -2 \\ 2 & -3 - \lambda \end{pmatrix} \mathbf{x}_0 = \mathbf{0}. \tag{11.6.34}$$

For nontrivial solutions,

$$\begin{vmatrix} 1 - \lambda & -2 \\ 2 & -3 - \lambda \end{vmatrix} = (\lambda + 1)^2 = 0.$$
 (11.6.35)

Thus, we have the solution

$$\mathbf{x} = c_1 \begin{pmatrix} 1 \\ 1 \end{pmatrix} e^{-t}. \tag{11.6.36}$$

The interesting aspect of this example is the single solution that the traditional approach yields because we have repeated roots. To find the second solution, we try a solution of the form

$$\mathbf{x} = \begin{pmatrix} a + ct \\ b + dt \end{pmatrix} e^{-t}.$$
 (11.6.37)

Equation (11.6.37) was guessed based upon our knowledge of solutions to differential equations when the characteristic polynomial has repeated roots. Substituting (11.6.37) into (11.6.33), we find that $c=d=2c_2$ and $a-b=c_2$. Thus, we have one free parameter, which we will choose to be b, and set it equal to zero. This is permissible because (11.6.37) can be broken into two terms: $b\begin{pmatrix} 1\\1 \end{pmatrix}e^{-t}$ and $c_2\begin{pmatrix} 1+2t\\2t \end{pmatrix}e^{-t}$. The

first term may be incorporated into the $c_1 \begin{pmatrix} 1 \\ 1 \end{pmatrix} e^{-t}$ term. Thus, the general solution is

$$\mathbf{x} = c_1 \begin{pmatrix} 1 \\ 1 \end{pmatrix} e^{-t} + c_2 \begin{pmatrix} 1 \\ 0 \end{pmatrix} e^{-t} + 2c_2 \begin{pmatrix} 1 \\ 1 \end{pmatrix} t e^{-t}.$$
 (11.6.38)

• Example 11.6.3

Let us solve the system of linear differential equations:

$$x_1' = 2x_1 - 3x_2 \tag{11.6.39}$$

and

$$x_2' = 3x_1 + 2x_2; (11.6.40)$$

or in matrix form,

$$\mathbf{x}' = \begin{pmatrix} 2 & -3 \\ 3 & 2 \end{pmatrix} \mathbf{x}, \qquad \mathbf{x} = \begin{pmatrix} x_1 \\ x_2 \end{pmatrix}. \tag{11.6.41}$$

Assuming the solution $\mathbf{x} = \mathbf{x}_0 e^{\lambda t}$,

$$\begin{pmatrix} 2 - \lambda & -3 \\ 3 & 2 - \lambda \end{pmatrix} \mathbf{x}_0 = \mathbf{0}. \tag{11.6.42}$$

For nontrivial solutions,

$$\begin{vmatrix} 2 - \lambda & -3 \\ 3 & 2 - \lambda \end{vmatrix} = (2 - \lambda)^2 + 9 = 0$$
 (11.6.43)

and $\lambda = 2 \pm 3i$. If $\mathbf{x}_0 = \begin{pmatrix} a \\ b \end{pmatrix}$, then b = -ai if $\lambda = 2 + 3i$ and b = ai if $\lambda = 2 - 3i$. Thus, the general solution is

$$\mathbf{x} = c_1 \begin{pmatrix} 1 \\ -i \end{pmatrix} e^{2t+3it} + c_2 \begin{pmatrix} 1 \\ i \end{pmatrix} e^{2t-3it}, \tag{11.6.44}$$

where c_1 and c_2 are arbitrary complex constants. Using Euler relationships, we can rewrite (11.6.44) as

$$\mathbf{x} = c_3 \begin{bmatrix} \cos(3t) \\ \sin(3t) \end{bmatrix} e^{2t} + c_4 \begin{bmatrix} \sin(3t) \\ -\cos(3t) \end{bmatrix} e^{2t}, \tag{11.6.45}$$

where $c_3 = c_1 + c_2$ and $c_4 = i(c_1 - c_2)$.

Problems

Find the general solution of the following sets of ordinary differential equations using matrix techniques:

1.
$$x_1' = x_1 + 2x_2$$
 $x_2' = 2x_1 + x_2$.

$$2. \ x_1' = x_1 - 4x_2 \qquad \qquad x_2' = 3x_1 - 6x_2.$$

3.
$$x_1' = x_1 + x_2$$

4.
$$x_1' = x_1 + 5x_2$$

$$5. \ x_1' = -\frac{3}{2}x_1 - 2x_2$$

6.
$$x_1' = -3x_1 - 2x_2$$

7.
$$x_1' = x_1 - x_2$$

8.
$$x_1' = 3x_1 + 2x_2$$

9.
$$x_1' = -2x_1 - 13x_2$$

10.
$$x_1' = 3x_1 - 2x_2$$

11.
$$x_1' = 4x_1 - 2x_2$$

12.
$$x_1' = -3x_1 - 4x_2$$

13.
$$x_1' = 3x_1 + 4x_2$$

14.
$$x'_1 + 5x_1 + x'_2 + 3x_2 = 0$$
 $2x'_1 + x_1 + x'_2 + x_2 = 0$.

15.
$$x_1' - x_1 + x_2' - 2x_2 = 0$$
 $x_1' - 5x_1 + 2x_2' - 7x_2 = 0$.

$$5. \ x_1' - x_1 + x_2' - 2x_2 = 0$$

16.
$$x'_1 = x_1 - 2x_2$$
 $x'_2 = 0$
17. $x'_1 = 2x_1$ $x'_2 = x_1$

$$x_2' = x_1 + 2x_3$$

18.
$$x'_1 = 3x_1 - 2x_3$$
 $x'_2 = -x_1 + 2x_2 + x_3$ $x'_3 = 4x_1 - 3x_3$.

19.
$$x_1' = 3x_1 - x_3$$
 $x_2' = -2x_1 + 2x_2 + x_3$ $x_3' = 8x_1 - 3x_3$.

$$x_2' = 4x_1 + x_2.$$

$$x_2' = -2x_1 - 6x_2.$$

$$x_2' = 2x_1 + \frac{5}{2}x_2.$$

$$x_2' = 2x_1 + x_2.$$

$$x_2' = x_1 + 3x_2.$$

$$x_2' = -2x_1 - x_2.$$

$$x_2' = x_1 + 4x_2$$

$$x_2' = 5x_1 - 3x_2.$$

$$x_2' = 25x_1 - 10x_2.$$

$$x_2' = 2x_1 + x_2.$$

$$x_2' = -2x_1 - x_2.$$

$$2x_1' + x_1 + x_2' + x_2 = 0.$$

$$c_1' - 5x_1 + 2x_2' - 7x_2 = 0.$$

$$x_3' = -5x_1 + 7x_3.$$
$$x_3' = x_3.$$

$$r' - 4r - 3r$$

$$x_3' = 8x_1 - 3x_3.$$

Answers

To the Odd-Numbered Problems

Section 1.1

$$1. 1 + 2i$$

$$3. -2/5$$

5.
$$2 + 2i\sqrt{3}$$

7.
$$4e^{\pi i}$$

9.
$$5\sqrt{2}e^{3\pi i/4}$$

11.
$$2e^{2\pi i/3}$$

Section 1.2

$$\pm\sqrt{2}$$
, $\pm\sqrt{2}\left[\frac{1}{2}+\frac{\sqrt{3}i}{2}\right]$, $\pm\sqrt{2}\left[-\frac{1}{2}+\frac{\sqrt{3}i}{2}\right]$

$$i, \qquad -\frac{\sqrt{3}}{2} - \frac{i}{2}, \qquad z_2 = \frac{\sqrt{3}}{2} - \frac{i}{2}$$

$$w_1 = \frac{1}{\sqrt{2}} \left[-\sqrt{\sqrt{a^2 + b^2} + a} + i\sqrt{\sqrt{a^2 + b^2} + a} \right], \qquad w_2 = -w_1.$$

7.
$$z_{1,2} = \pm (1+i); z_{3,4} = \pm 2(1-i)$$

Section 1.3

1.
$$u = 2 - y$$
, $v = x$

3.
$$u = x^3 - 3xy^2$$
, $v = 3x^2y - y^3$

5.
$$f'(z) = 3z(1+z^2)^{1/2}$$

7.
$$f'(z) = 2(1+4i)z - 3$$

9.
$$f'(z) = -3i(iz - 1)^{-4}$$

13.
$$v(x, y) = 2xy + constant$$

15.
$$v(x, y) = x \sin(x)e^{-y} + ye^{-y} \cos(x) + \text{constant}.$$

Section 1.4

$$3. \ 2i$$

5.
$$14/15 - i/3$$

Section 1.5

1.
$$(e^{-2}-e^{-4})/2$$

3.
$$\pi/2$$

Section 1.6

1.
$$\pi i/32$$

$$3. \pi i/2$$

$$5. -2\pi i$$

7.
$$2\pi i$$

9.
$$-6\pi$$

Section 1.7

1.

$$\sum_{n=0}^{\infty} (n+1)z^n.$$

$$f(z) = z^{10} - z^9 + \frac{z^8}{2} - \frac{z^7}{6} + \dots - \frac{1}{11!z} + \dots$$

We have an essential singularity and the residue equals -1/11!

5.

$$f(z) = \frac{1}{2!} + \frac{z^2}{4!} + \frac{z^4}{6!} + \cdots$$

We have a removable singularity where the value of the residue equals zero.

$$f(z) = -\frac{2}{z} - 2 - \frac{7z}{6} - \frac{z^2}{2} - \cdots$$

We have a simple pole and the residue equals -2.

9.

$$f(z) = \frac{1}{2} \frac{1}{z-2} - \frac{1}{4} + \frac{z-2}{8} - \cdots$$

We have a simple pole and the residue equals 1/2.

Section 1.8

1. $-3\pi i/4$

 $3. -2\pi i.$

 $5.2\pi i$

7. $2\pi i$

Section 2.1

1.

$$f(t) = \frac{1}{2} - \frac{2}{\pi} \sum_{m=1}^{\infty} \frac{\sin[(2m-1)t]}{2m-1}$$

3.

$$f(t) = -\frac{\pi}{4} + \sum_{n=1}^{\infty} \frac{(-1)^n - 1}{n^2 \pi} \cos(nt) + \frac{1 - 2(-1)^n}{n} \sin(nt)$$

5.

$$f(t) = \frac{4}{\pi^2} \sum_{m=1}^{\infty} \frac{\cos[(2m-1)\pi t]}{(2m-1)^2}$$

7.

$$f(t) = \frac{1}{\pi} + \frac{1}{2}\sin(t) - \frac{2}{\pi} \sum_{m=1}^{\infty} \frac{\cos(2mt)}{4m^2 - 1}$$

9.

$$f(t) = -\frac{4}{\pi^2} \sum_{m=1}^{\infty} \frac{(-1)^m}{(2m-1)^2} \sin[(2m-1)\pi t]$$

$$f(t) = \frac{a}{2} - \frac{4a}{\pi^2} \sum_{m=1}^{\infty} \frac{1}{(2m-1)^2} \cos\left[\frac{(2m-1)\pi t}{a}\right]$$
$$-\frac{2a}{\pi} \sum_{n=1}^{\infty} \frac{(-1)^n}{n} \sin\left(\frac{n\pi t}{a}\right)$$

$$f(t) = \frac{L}{2\pi} \sin\left(\frac{\pi t}{L}\right) - \frac{2L}{\pi} \sum_{n=2}^{\infty} \frac{(-1)^n n}{n^2 - 1} \sin\left(\frac{n\pi t}{L}\right)$$

15.

$$f(t) = \frac{4a\cosh(a\pi/2)}{\pi} \sum_{m=1}^{\infty} \frac{\cos[(2m-1)t]}{a^2 + (2m-1)^2}.$$

Section 2.3

1.

$$f(x) = \frac{\pi}{2} - \frac{4}{\pi} \sum_{m=1}^{\infty} \frac{\cos[(2m-1)x]}{(2m-1)^2}$$

$$f(x) = \frac{2}{\pi} \sum_{n=1}^{\infty} \frac{(-1)^{n+1} \sin(nx)}{n}$$

3.

$$f(x) = \frac{1}{4} - \frac{2}{\pi^2} \sum_{m=1}^{\infty} \frac{\cos[2(2m-1)\pi x]}{(2m-1)^2}$$

$$f(x) = \frac{4}{\pi^2} \sum_{m=1}^{\infty} \frac{(-1)^{m+1} \sin[(2m-1)\pi x]}{(2m-1)^2}$$

5.

$$f(x) = \frac{3}{4} + \frac{8}{\pi^2} \sum_{n=1}^{\infty} \frac{1}{n^2} \cos^2\left(\frac{n\pi}{4}\right) \cos\left(\frac{n\pi x}{2}\right)$$

$$f(x) = \frac{4}{\pi^2} \sum_{m=1}^{\infty} \frac{(-1)^{m+1}}{(2m-1)^2} \sin\left[\frac{(2m-1)\pi x}{2}\right] - \frac{2}{\pi} \sum_{n=1}^{\infty} \frac{(-1)^n}{n} \sin\left(\frac{n\pi x}{2}\right)$$

$$f(x) = \frac{3}{4} + \frac{1}{\pi} \sum_{m=1}^{\infty} \frac{(-1)^m}{2m-1} \cos \left[\frac{(2m-1)\pi x}{a} \right]$$

$$f(x) = \frac{1}{\pi} \sum_{n=1}^{\infty} \frac{1 + \cos(n\pi/2) - 2(-1)^n}{n} \sin\left(\frac{n\pi x}{a}\right)$$

$$f(x) = \frac{3a}{8} + \frac{2a}{\pi^2} \sum_{n=1}^{\infty} \frac{\cos(n\pi/2) - 1}{n^2} \cos\left(\frac{n\pi x}{a}\right)$$

$$f(x) = \frac{a}{\pi} \sum_{n=1}^{\infty} \left[\frac{2}{n^2 \pi} \sin\left(\frac{n\pi}{2}\right) - \frac{(-1)^n}{n} \right] \sin\left(\frac{n\pi x}{a}\right)$$

11.

$$f(x) = \frac{1}{2} + \frac{2}{\pi} \sum_{m=1}^{\infty} \frac{(-1)^m}{m} \sin\left(\frac{m\pi}{2}\right) \cos\left(\frac{2m\pi x}{a}\right)$$

$$f(x) = \frac{4}{\pi} \sum_{m=1}^{\infty} \frac{(-1)^{m+1}}{2m-1} \sin\left[\frac{(2m-1)\pi}{4}\right] \sin\left[\frac{(2m-1)\pi x}{a}\right]$$

13.

$$f(x) = \frac{e^{ak} - 1}{ak} + 2ka \sum_{n=1}^{\infty} \frac{(-1)^n e^{ka} - 1}{k^2 a^2 + n^2 \pi^2} \cos\left(\frac{n\pi x}{a}\right)$$

$$f(x) = -2\pi \sum_{n=1}^{\infty} \frac{n[(-1)^n e^{ka} - 1]}{k^2 a^2 + n^2 \pi^2} \sin\left(\frac{n\pi x}{a}\right)$$

Section 2.4

1.

$$f(t) = \frac{1}{2} + \frac{2}{\pi} \sum_{n=1}^{\infty} \frac{\sin[(2n-1)t]}{2n-1}$$

$$f(t) = \frac{1}{2} + \frac{2}{\pi} \sum_{n=1}^{\infty} \frac{\cos[(2n-1)t - \pi/2]}{2n-1}$$

$$f(t) = 2\sum_{n=1}^{\infty} \frac{1}{n} \cos\left[nt + (-1)^n \frac{\pi}{2}\right]$$

$$f(t) = 2\sum_{n=1}^{\infty} \frac{1}{n} \sin\left\{nt + [1 + (-1)^n]\frac{\pi}{2}\right\}$$

Section 2.5

1.

$$f(t) = \frac{\pi}{2} - \frac{2}{\pi} \sum_{m=-\infty}^{\infty} \frac{e^{i(2m-1)t}}{(2m-1)^2}$$

3.

$$f(t) = 1 + \frac{i}{\pi} \sum_{\substack{n = -\infty \\ n \neq 0}}^{\infty} \frac{e^{n\pi i t}}{n}.$$

5.

$$f(t) = \frac{1}{2} - \frac{i}{\pi} \sum_{m=-\infty}^{\infty} \frac{e^{2(2m-1)it}}{2m-1}.$$

Section 2.6

1.

$$y(t) = A\cosh(t) + B\sinh(t) - \frac{1}{2} - \frac{2}{\pi} \sum_{n=1}^{\infty} \frac{\sin[(2n-1)t]}{(2n-1) + (2n-1)^3}$$

3.

$$y(t) = Ae^{2t} + Be^{t} + \frac{1}{4} + \frac{6}{\pi} \sum_{n=1}^{\infty} \frac{\cos[(2n-1)t]}{[2-(2n-1)^{2}]^{2} + 9(2n-1)^{2}}$$

$$+ \frac{2}{\pi} \sum_{n=1}^{\infty} \frac{[2-(2n-1)^{2}]\sin[(2n-1)t]}{(2n-1)\{[2-(2n-1)^{2}]^{2} + 9(2n-1)^{2}\}}$$

5.

$$y_p(t) = \frac{\pi}{8} - \frac{2}{\pi} \sum_{n=-\infty}^{\infty} \frac{e^{i(2n-1)t}}{(2n-1)^2[4-(2n-1)^2]}$$

$$q(t) = \sum_{n=-\infty}^{\infty} \frac{\omega^2 \varphi_n}{(in\omega_0)^2 + 2i\alpha n\omega_0 + \omega^2} e^{in\omega_0 t}$$

Section 2.7

1.
$$x(t) = \frac{3}{2} - \cos(\pi x/2) - \sin(\pi x/2) - \frac{1}{2}\cos(\pi x)$$

Section 3.3

1.
$$\pi e^{-|\omega/a|}/|a|$$

Section 3.4

1.
$$-t/(1+t^2)^2$$
 3. $f(t) = \frac{1}{2}e^{-t}H(t) + \frac{1}{2}e^{t}H(-t)$

5.
$$f(t) = e^{-t}H(t) - e^{-t/2}H(t) + \frac{1}{2}te^{-t/2}H(t)$$

7.
$$f(t) = \frac{i}{2} \operatorname{sgn}(t) e^{-a|t|}, \quad \text{where} \quad \operatorname{sgn}(t) = \begin{cases} 1, & t > 0 \\ -1, & t < 0. \end{cases}$$

9.
$$f(t) = \frac{1}{4a}(1 - a|t|)e^{-a|t|}$$

11.
$$f(t) = \frac{(-1)^{n+1}}{(2n+1)!} t^{2n+1} e^{-at} H(t)$$

13.
$$f(t) = \begin{cases} e^{2t}, & t > 0 \\ e^{-t}, & t < 0. \end{cases}$$

Section 3.6

1.
$$y(t) = [(t-1)e^{-t} + e^{-2t}]H(t)$$

3.
$$y(t) = \begin{cases} \frac{1}{9}e^{-t}, & t > 0\\ \frac{1}{9}e^{2t} - \frac{1}{3}te^{2t}, & t < 0. \end{cases}$$

Section 4.1

1.
$$F(s) = s/(s^2 - a^2)$$
 3. $F(s) = 1/s + 2/s^2 + 2/s^3$

5.
$$F(s) = [1 - e^{-2(s-1)}]/(s-1)$$

7.
$$F(s) = 2/(s^2 + 1) - s/(s^2 + 4) + \cos(3)/s - 1/s^2$$

9.
$$f(t) = e^{-3t}$$
 11. $f(t) = \frac{1}{3}\sin(3t)$

13.
$$f(t) = 2\sin(t) - \frac{15}{2}t^2 + 2e^{-t} - 6\cos(2t)$$

15.
$$sF(s) - f(0) = as/(s^2 + a^2) - 0 = \mathcal{L}[f'(t)]$$

17.
$$F(s) = 1/(2s) - sT^2/[2(s^2T^2 + \pi^2)]$$

Section 4.2

1.
$$f(t) = (t-2)H(t-2) - (t-2)H(t-3)$$

3.
$$y'' + 3y' + 2y = H(t-1)$$
 5. $y'' + 4y' + 4y = tH(t-2)$

7.
$$y'' - 3y' + 2y = e^{-t}H(t-2)$$
 9. $y'' + y = \sin(t)[1 - H(t-\pi)]$

Section 4.3

1.
$$F(s) = 2/(s^2 + 2s + 5)$$

3.
$$F(s) = 1/(s-1)^2 + 3/(s^2 - 2s + 10) + (s-2)/(s^2 - 4s + 29)$$

5.
$$F(s) = 2/(s+1)^3 + 2/(s^2 - 2s + 5) + (s+3)/(s^2 + 6s + 18)$$

7.
$$F(s) = e^6 e^{-3s}/(s-2)$$

9.
$$F(s) = 2e^{-s}/s^3 + 2e^{-s}/s^2 + 3e^{-s}/s + e^{-2s}/s$$

11.
$$F(s) = (1 + e^{-s\pi})/(s^2 + 1)$$
 13. $F(s) = 4(s+3)/(s^2 + 6s + 13)^2$

15.
$$f(t) = \frac{1}{2}t^2e^{-2t} - \frac{1}{3}t^3e^{-2t}$$
 17. $f(t) = e^{-t}\cos(t) + 2e^{-t}\sin(t)$

19.
$$f(t) = e^{-2t} - 2te^{-2t} + \cos(t)e^{-t} + \sin(t)e^{-t}$$

21.
$$f(t) = e^{t-3}H(t-3)$$

23.
$$f(t) = e^{-(t-1)}[\cos(t-1) - \sin(t-1)]H(t-1)$$

25.
$$f(t) = \cos[2(t-1)]H(t-1) + \frac{1}{6}(t-3)^3e^{2(t-3)}H(t-3)$$

27.
$$f(t) = {\cos[2(t-1)] + \frac{1}{2}\sin[2(t-1)]}H(t-1) + \frac{1}{6}(t-3)^3H(t-3)$$

29.
$$f(t) = t[H(t) - H(t-a)]; F(s) = 1/s^2 - e^{-as}/s^2 - ae^{-as}/s$$

31.
$$F(s) = 1/s^2 - e^{-s}/s^2 - e^{-2s}/s$$

33.
$$F(s) = e^{-s}/s^2 - e^{-2s}/s^2 - e^{-3s}/s$$

35.
$$Y(s) = s/(s^2+4) + 3e^{-4s}/[s(s^2+4)]$$

37.
$$Y(s) = e^{-(s-1)}/[(s-1)(s+1)(s+2)]$$

39.
$$Y(s) = \frac{5s}{[(s-1)(s-2)]} + \frac{e^{-s}}{[s^3(s-1)(s-2)]} + \frac{2e^{-s}}{[s^2(s-1)(s-2)]} + \frac{e^{-s}}{[s(s-1)(s-2)]} + \frac{e^{-s}}{[s(s-1)(s-2)]}$$

41.
$$Y(s) = 1/[s^2(s+2)(s+1)] + ae^{-as}/[(s+1)^2(s+2)] - e^{-as}/[s^2(s+1)(s+2)] - e^{-as}/[s(s+1)(s+2)]$$

43.
$$\lim_{s\to\infty} sF(s) = \lim_{s\to\infty} s^2/(s^2 + a^2) = 1 = f(0)$$
.

45.
$$\lim_{s\to\infty} sF(s) = \lim_{s\to\infty} 3s/(s^2 - 2s + 10) = 0 = f(0)$$
.

51. No

Section 4.4

1.
$$F(s) = \frac{1}{s^2 + 1} \coth\left(\frac{s\pi}{2}\right)$$
 3. $F(s) = \frac{1 - (1 + as)e^{-as}}{s^2(1 - e^{-2as})}$

Section 4.5

1.
$$f(t) = e^{-t} - e^{-2t}$$

3.
$$f(t) = \frac{5}{4}e^{-t} - \frac{6}{5}e^{-2t} - \frac{1}{20}e^{3t}$$

5.
$$f(t) = e^{-2t} \cos\left(t + \frac{3\pi}{2}\right)$$

7.
$$f(t) = 2.3584 \cos(4t + 0.5586)$$

9.
$$f(t) = \frac{1}{2} + \frac{\sqrt{2}}{2} \cos\left(2t + \frac{5\pi}{4}\right)$$

Section 4.6

$$\mathcal{L}(t) = \frac{1}{s^2} = \mathcal{L}(1)\mathcal{L}(1)$$

3.
$$\mathcal{L}(e^{t} - 1) = \frac{1}{s - 1} - \frac{1}{s} = \frac{1}{s(s - 1)} = \mathcal{L}(1)\mathcal{L}(e^{t})$$

5.
$$\mathcal{L}[t - \sin(t)] = \frac{1}{s^2} - \frac{1}{s^2 + 1} = \frac{1}{s^2(s^2 + 1)} = \mathcal{L}(t)\mathcal{L}[\sin(t)]$$

$$\mathcal{L}\left\{\frac{t^2}{a} - \frac{2}{a^3}[1 - \cos(at)]\right\} = \frac{2}{s^3}\left(\frac{a}{s^2 + a^2}\right) = \mathcal{L}(t^2)\mathcal{L}[\sin(at)]$$

9.

$$H(t-b) * H(t-a) = \int_a^t H(t-b-x) \, dx = -\int_{t-b-a}^{-b} H(\eta) \, d\eta,$$

if t > a and $\eta = t - b - x$.

11.

$$f(t) = e^t - t - 1$$

13. Assuming that a, b > 0,

$$\int_0^t \delta(t-x-a)\delta(x-b) \, dx = \delta(t-b-a)$$

Section 4.7

1.
$$f(t) = 1 + 2t$$

3.
$$f(t) = t + \frac{1}{2}t^2$$

5.
$$f(t) = t^3 + \frac{1}{20}t^5$$

7.
$$f(t) = t^2 - \frac{1}{2}t^4$$

9.
$$f(t) = 5e^{2t} - 4e^t - 2te^t$$

11.
$$f(t) = (1-t)^2 e^{-t}$$

13.
$$f(t) = 4 + \frac{5}{2}t^2 + \frac{1}{24}t^4$$

15.
$$x(t) = 2A\sqrt{t}/(\pi C) - Bt/(2C)$$

17.

$$f(t) = \frac{\alpha}{\beta^2} \left(e^{\beta^2 t} - 1 + \frac{2\beta\sqrt{t}}{\sqrt{\pi}} - \frac{2e^{\beta^2 t}}{\sqrt{\pi}} \int_0^{\beta\sqrt{t}} e^{-u^2} du \right)$$

Section 4.8

1.
$$y(t) = \frac{5}{4}e^{2t} - \frac{1}{4} + \frac{1}{2}t$$

3.
$$y(t) = e^{3t} - e^{2t}$$

5.
$$y(t) = -\frac{3}{4}e^{-3t} + \frac{7}{4}e^{-t} + \frac{1}{2}te^{-t}$$

5.
$$y(t) = -\frac{3}{4}e^{-3t} + \frac{7}{4}e^{-t} + \frac{1}{2}te^{-t}$$
 7. $y(t) = \frac{3}{4}e^{-t} + \frac{1}{8}e^{t} - \frac{7}{8}e^{-3t}$

9.
$$y(t) = (t-1)H(t-1)$$

11.
$$y(t) = e^{2t} - e^t + \left[\frac{1}{2} + \frac{1}{2}e^{2(t-1)} - e^{t-1}\right]H(t-1)$$

13.
$$y(t) = \left[1 - e^{-2(t-2)} - 2(t-2)e^{-2(t-2)}\right]H(t-2)$$

15.
$$y(t) = \left[\frac{1}{3}e^{2(t-2)} - \frac{1}{2}e^{t-2} + \frac{1}{6}e^{-(t-2)}\right]H(t-2)$$

17.
$$y(t) = 1 - \cos(t) - [1 - \cos(t - T)]H(t - T)$$

19.
$$y(t) = e^{-t} - \frac{1}{4}e^{-2t} - \frac{3}{4} + \frac{1}{2}t$$
$$- \left[e^{-(t-a)} - \frac{1}{4}e^{-2(t-a)} - \frac{3}{4} + \frac{1}{2}(t-a) \right] H(t-a)$$
$$+ a \left[\frac{1}{2}e^{-2(t-a)} + (t-a)e^{-(t-a)} - \frac{1}{2} \right] H(t-a).$$

21.
$$y(t) = te^t + 3(t-2)e^{t-2}H(t-2)$$

23.
$$y(t) = 3 \left[e^{-2(t-2)} - e^{-3(t-2)} \right] H(t-2) + 4 \left[e^{-3(t-5)} - e^{-2(t-5)} \right] H(t-5)$$

25.
$$x(t) = 2e^{t/2} - 2 - t$$
; $y(t) = e^{t/2} - 1 - t$

27.
$$x(t) = \frac{1}{2}e^{-t} + \frac{3}{2}e^{-3t}; y(t) = e^{-t} - 1$$

Section 4.9

1.
$$G(s) = 1/(s+k)$$
 $g(t) = e^{-kt}$ $a(t) = (1 - e^{-kt})/k$
3. $G(s) = 1/(s^2 + 4s + 3)$ $g(t) = \frac{1}{2}(e^{-t} - e^{-3t})$ $a(t) = \frac{1}{6}e^{-3t} - \frac{1}{2}e^{-t} + \frac{1}{3}$
5. $G(s) = 1/[(s-2)(s-1)]$ $g(t) = e^{2t} - e^t$ $a(t) = \frac{1}{2} + \frac{1}{2}e^{2t} - e^t$
7. $G(s) = 1/(s^2 - 9)$ $g(t) = \frac{1}{6}(e^{3t} - e^{-3t})$ $a(t) = \frac{1}{18}(e^{3t} + e^{-3t} - 2)$
9. $G(s) = 1/[s(s-1)]$ $g(t) = e^t - 1$

 $a(t) = e^t - t - 1$

Section 4.10

1.
$$f(t) = (2-t)e^{-2t} - 2e^{-3t}$$

3.
$$f(t) = (\frac{1}{4}t^2 - \frac{1}{4}t + \frac{1}{8})e^{2t} - \frac{1}{8}$$

5.
$$f(t) = \left[\frac{1}{2}(t-1) - \frac{1}{4} + \frac{1}{4}e^{-2(t-1)}\right]H(t-1)$$

7.

$$f(t) = \frac{e^{-bt}}{\cosh(ab)} - 8ab \sum_{n=1}^{\infty} (-1)^n \frac{\sin[(2n-1)\pi t/(2a)]}{4a^2b^2 + (2n-1)^2\pi^2} + 4\sum_{n=1}^{\infty} (-1)^n \frac{(2n-1)\pi\cos[(2n-1)\pi t/(2a)]}{4a^2b^2 + (2n-1)^2\pi^2}.$$

Section 5.1

1.
$$F(z) = 2z/(2z-1)$$
 if $|z| > 1/2$.

3.
$$F(z) = (z^6 - 1)/(z^6 - z^5)$$
 if $|z| > 0$.

5.
$$F(z) = (a^2 + a - z)/[z(z - a)]$$
 if $|z| > a$.

Section 5.2

1.
$$F(z) = zTe^{aT}/(ze^{aT}-1)^2$$
 3. $F(z) = z(z+a)/(z-a)^3$

5.
$$F(z) = \frac{[z - \cos(1)]}{\{z[z^2 - 2z\cos(1) + 1]\}}$$

7.
$$F(z) = z[z\sin(\theta) + \sin(\omega_0 T - \theta)]/[z^2 - 2z\cos(\omega_0 T) + 1]$$

9.
$$F(z) = z/(z+1)$$
 11. $f_n * g_n = n+1$ 13. $f_n * g_n = 2^n/n!$

Section 5.3

1.
$$f_0 = 0.007143$$
, $f_1 = 0.08503$, $f_2 = 0.1626$, $f_3 = 0.2328$

3.
$$f_0 = 0.09836$$
, $f_1 = 0.3345$, $f_2 = 0.6099$, $f_3 = 0.7935$

5.
$$f_n = 8 - 8\left(\frac{1}{2}\right)^n - 6n\left(\frac{1}{2}\right)^n$$
 7. $f_n = (1 - \alpha^{n+1})/(1 - \alpha)$

9.
$$f_n = \left(\frac{1}{2}\right)^{n-10} H_{n-10} + \left(\frac{1}{2}\right)^{n-11} H_{n-11}$$

11.
$$f_n = \frac{1}{9}(6n-4)(-1)^n + \frac{4}{9}(\frac{1}{2})^n$$
 13. $f_n = a^n/(n!)$

Section 5.4

1.
$$y_n = 1 + \frac{1}{6}n(n-1)(2n-1)$$
 3. $y_n = \frac{1}{2}n(n-1)$

5.
$$y_n = \frac{1}{6} [5^n - (-1)^n]$$
 7. $y_n = (2n-1) (\frac{1}{2})^n + (-\frac{1}{2})^n$

9.
$$y_n = 2^n - n - 1$$
. 11. $x_n = 2 + (-1)^n$; $y_n = 1 + (-1)^n$

13.
$$x_n = 1 - 2(-6)^n$$
; $y_n = -7(-6)^n$

Section 5.5

1. marginally stable

3. unstable

Section 6.1

1.
$$\lambda_n = (2n-1)^2 \pi^2/(4L^2)$$
 with $y_n(x) = \cos[(2n-1)\pi x/(2L)]$

3.
$$\lambda_0 = -1$$
, $y_0(x) = e^{-x}$ and $\lambda_n = n^2$, $y_n(x) = \sin(nx) - n\cos(nx)$

5.
$$\lambda_n = -n^4 \pi^4 / L^4$$
, $y_n(x) = \sin(n\pi x/L)$

7.
$$\lambda_n = k_n^2$$
, $y_n(x) = \sin(k_n x)$ with $k_n = -\tan(k_n)$

9.
$$\lambda_0 = -m_0^2$$
, $y_0(x) = \sinh(m_0 x) - m_0 \cosh(m_0 x)$ with $\coth(m_0 \pi) = m_0$ and $\lambda_n = k_n^2$, $y_n(x) = \sin(k_n x) - k_n \cos(k_n x)$ with $k_n = -\cot(k_n \pi)$

11.

(a)
$$\lambda_n = n^2 \pi^2$$
, $y_n(x) = \sin[n\pi \ln(x)]$

(b)
$$\lambda_n = (2n-1)^2 \pi^2 / 4$$
, $y_n(x) = \sin[(2n-1)\pi \ln(x)/2]$

(c)
$$\lambda_0 = 0$$
, $y_0(x) = 1$; $\lambda_n = n^2 \pi^2$, $y_n(x) = \cos[n\pi \ln(x)]$

13.
$$\lambda_n = n^2 + 1$$
, $y_n(x) = x^{-1} \sin[n \ln(x)]$

Section 6.3

$$f(x) = \frac{2}{\pi} \sum_{n=1}^{\infty} \frac{(-1)^{n+1}}{n} \sin\left(\frac{n\pi x}{L}\right)$$

3.
$$f(x) = \frac{8L}{\pi^2} \sum_{n=1}^{\infty} \frac{(-1)^{n+1}}{(2n-1)^2} \sin\left[\frac{(2n-1)\pi x}{2L}\right]$$

Section 6.4

1.

$$f(x) = \frac{1}{4}P_0(x) + \frac{1}{2}P_1(x) + \frac{5}{16}P_2(x) + \cdots$$

3.

$$f(x) = \frac{1}{2}P_0(x) + \frac{5}{8}P_2(x) - \frac{3}{16}P_4(x) + \cdots$$

5.

$$f(x) = \frac{3}{2}P_1(x) - \frac{7}{8}P_3(x) + \frac{11}{16}P_5(x) + \cdots$$

Section 7.3

1.

$$u(x,t) = \frac{4L}{c\pi^2} \sum_{m=1}^{\infty} \frac{1}{(2m-1)^2} \sin\left[\frac{(2m-1)\pi x}{L}\right] \sin\left[\frac{(2m-1)\pi ct}{L}\right]$$

3.

$$u(x,t) = \frac{9h}{\pi^2} \sum_{n=1}^{\infty} \frac{1}{n^2} \sin\left(\frac{2n\pi}{3}\right) \sin\left(\frac{n\pi x}{L}\right) \cos\left(\frac{n\pi ct}{L}\right)$$

5.

$$\begin{split} u(x,t) &= \sin\left(\frac{\pi x}{L}\right) \sin\left(\frac{\pi ct}{L}\right) \\ &+ \frac{4aL}{\pi^2 c} \sum_{n=1}^{\infty} \frac{(-1)^{n+1}}{(2n-1)^2} \sin\left[\frac{(2n-1)\pi}{4}\right] \sin\left[\frac{(2n-1)\pi x}{L}\right] \\ &\times \sin\left[\frac{(2n-1)\pi ct}{L}\right] \end{split}$$

7.

$$u(x,t) = \frac{4L}{\pi^2} \sum_{n=1}^{\infty} \frac{(-1)^{n+1}}{(2n-1)^2} \sin\left[\frac{(2n-1)\pi x}{L}\right] \cos\left[\frac{(2n-1)\pi ct}{L}\right]$$

$$u(x,t) = \frac{8L}{\pi^2} e^{-ht} \sum_{n=1}^{\infty} \frac{(-1)^{n+1}}{(2n-1)^2} \sin\left[\frac{(2n-1)\pi x}{2L}\right] \left\{\cos\left[t\sqrt{\lambda_n c^2 - h^2}\right] + h\sin\left[t\sqrt{\lambda_n c^2 - h^2}\right] / \sqrt{\lambda_n c^2 - h^2}\right\},$$

where $\lambda_n = (2n-1)^2 \pi^2 / 4L^2$.

Section 7.4

1. $u(x,t) = \sin(2x)\cos(2ct) + \cos(x)\sin(ct)/c$

3.
$$u(x,t) = \frac{1 + x^2 + c^2 t^2}{(1 + x^2 + c^2 t^2)^2 + 4x^2 c^2 t^2} + \frac{e^x \sinh(ct)}{c}$$

5.
$$u(x,t) = \cos\left(\frac{\pi x}{2}\right)\cos\left(\frac{\pi ct}{2}\right) + \frac{\sinh(ax)\sinh(act)}{ac}$$

Section 7.5

9.

1.
$$u(x,t) = \frac{4}{\pi^2} \sum_{m=1}^{\infty} \frac{\sin[(2m-1)\pi x] \sin[(2m-1)\pi t]}{(2m-1)^2}$$

3.
$$u(x,t) = \sin(\pi x)\cos(\pi t) - \sin(\pi x)\sin(\pi t)/\pi$$

5.
$$u(x,t) = xt - te^{-x} + \sinh(t)e^{-x} + \left[1 - e^{-(t-x)} + t - x - \sinh(t-x)\right]H(t-x)$$

7.
$$u(x,t) = \frac{gx}{\omega^2} - \frac{2g\omega^2}{L} \sum_{n=1}^{\infty} \frac{\sin(\lambda_n x)\cos(\lambda_n t)}{\lambda_n^2(\omega^4 + \omega^2/L + \lambda_n^2)\sin(\lambda_n L)},$$

where λ_n is the *n*th root of $\lambda = \omega^2 \cot(\lambda L)$.

 $u(x,t) = E - \frac{4E}{\pi} \sum_{n=1}^{\infty} \frac{1}{2n-1} \sin \left[\frac{(2n-1)\pi x}{2\ell} \right] \cos \left[\frac{(2n-1)c\pi t}{2\ell} \right]$

or

$$u(x,t) = E \sum_{n=0}^{\infty} (-1)^n H\left(t - \frac{x + 2n\ell}{c}\right) + E \sum_{n=0}^{\infty} (-1)^n H\left\{t - \frac{[(2n+2)\ell - x]}{c}\right\}$$

11.

$$p(x,t) = p_0 - \frac{4\rho u_0 c}{\pi} \sum_{n=1}^{\infty} \frac{(-1)^n}{2n-1} \sin\left[\frac{(2n-1)\pi x}{2L}\right] \sin\left[\frac{(2n-1)c\pi t}{2L}\right]$$

13.

$$u(x,t) = \frac{gt^2}{2} - \frac{gL^2}{6c^2} - \frac{2gL^2}{c^2\pi^2} \sum_{n=1}^{\infty} \frac{(-1)^n}{n^2} \cos\left(\frac{n\pi x}{L}\right) \cos\left(\frac{n\pi ct}{L}\right)$$

Section 8.3

1.

$$u(x,t) = \frac{4A}{\pi} \sum_{m=1}^{\infty} \frac{\sin[(2m-1)x]}{2m-1} e^{-a^2(2m-1)^2t}$$

3.

$$u(x,t) = -2\sum_{n=1}^{\infty} \frac{(-1)^n}{n} \sin(nx)e^{-a^2n^2t}$$

5.

$$u(x,t) = \frac{4}{\pi} \sum_{m=1}^{\infty} \frac{(-1)^{m+1}}{(2m-1)^2} \sin[(2m-1)x] e^{-a^2(2m-1)^2 t}$$

7.

$$u(x,t) = \frac{\pi}{2} - \frac{4}{\pi} \sum_{m=1}^{\infty} \frac{\cos[(2m-1)x]}{(2m-1)^2} e^{-a^2(2m-1)^2t}$$

$$u(x,t) = \frac{\pi}{2} - \frac{4}{\pi} \sum_{n=1}^{\infty} \frac{\cos[(2n-1)x]}{(2n-1)^2} e^{-a^2(2n-1)^2t}$$

$$u(x,t) = \frac{32}{\pi} \sum_{n=1}^{\infty} \frac{(-1)^n}{(2n-1)^3} \cos\left[\frac{(2n-1)x}{2}\right] e^{-a^2(2n-1)^2t/4}$$

13.

$$u(x,t) = \frac{4}{\pi} \sum_{n=1}^{\infty} \frac{\sin[(2n-1)x/2]}{2n-1} e^{-a^2(2n-1)^2t/4}$$

15.

$$u(x,t) = \sum_{n=1}^{\infty} \left[\frac{4}{2n-1} - \frac{8(-1)^{n+1}}{(2n-1)^2 \pi} \right] \sin \left[\frac{(2n-1)x}{2} \right] e^{-a^2(2n-1)^2 t/4}$$

17.

$$u(x,t) = \frac{T_0 x}{\pi} + \frac{2T_0}{\pi} \sum_{n=1}^{\infty} \frac{1}{n} \sin(nx) e^{-a^2 n^2 t}$$

19.

$$u(x,t) = h_1 + \frac{(h_2 - h_1)x}{L} + \frac{2(h_2 - h_1)}{\pi} \sum_{n=1}^{\infty} \frac{(-1)^n}{n} \sin\left(\frac{n\pi x}{L}\right) \exp\left(-\frac{a^2 n^2 \pi^2}{L^2}t\right)$$

21.

$$u(x,t) = h_0$$

$$-\frac{4h_0}{\pi} \sum_{n=1}^{\infty} \frac{1}{2n-1} \sin\left[\frac{(2n-1)\pi x}{L}\right] \exp\left[-\frac{(2n-1)^2 \pi^2 a^2 t}{L^2}\right]$$

23.

$$u(x,t) = \frac{1}{3} - t - \frac{2}{\pi^2} \sum_{n=1}^{\infty} \frac{(-1)^n}{n^2} \cos(n\pi x) e^{-a^2 n^2 \pi^2 t}$$

$$u(x,t) = \frac{4}{\pi} \sum_{n=1}^{\infty} \frac{(-1)^{n+1}}{(2n-1)^4} \sin\left[(2n-1)x\right] \left[1 - e^{-(2n-1)^2 t}\right]$$

$$u(x,t) = \frac{A_0(L^2 - x^2)}{2\kappa} + \frac{A_0L}{h}$$
$$-\frac{2L^2A_0}{\kappa} \sum_{n=1}^{\infty} \frac{\sin(\beta_n)}{\beta_n^4[1 + \kappa \sin^2(\kappa)/hL]} \cos\left(\frac{\beta_n x}{L}\right) \exp\left(-\frac{a^2\beta_n^2 t}{L^2}\right),$$

where β_n is the *n*th root of $\beta \tan(\beta) = \kappa/hL$.

29.

$$u(r,t) = \frac{2}{\pi r} \sum_{n=1}^{\infty} \frac{(-1)^{n+1}}{n} \sin(n\pi r) e^{-a^2 n^2 \pi^2 t}$$

31.

$$u(r,t) = \frac{G}{4\rho\nu}(b^2 - r^2) - \frac{2Gb^2}{\rho\nu} \sum_{n=1}^{\infty} \frac{J_0(k_n r/b)}{k_n^3 J_1(k_n)} \exp\left(-\frac{\nu k_n^2}{b^2}t\right),$$

where k_n is the *n*th root of $J_0(k) = 0$.

Section 8.4

1.

$$u(x,t) = T_0 \left(1 - e^{-a^2 t} \right)$$

3.

$$u(x,t) = x + \frac{2}{\pi} \sum_{n=1}^{\infty} \frac{(-1)^n}{n} \sin(n\pi x) e^{-n^2 \pi^2 t}$$

5.

$$u(x,t) = \frac{x(1-x)}{2} - \frac{4}{\pi^3} \sum_{m=1}^{\infty} \frac{\sin[(2m-1)\pi x]}{(2m-1)^3} e^{-(2m-1)^2\pi^2 t}$$

7.

$$u(x,t) = x \operatorname{erfc}\left(\frac{x}{2\sqrt{t}}\right) - 2\sqrt{\frac{t}{\pi}} \exp\left(-\frac{x^2}{4t}\right)$$

$$u(x,t) = \frac{u_0}{2}e^{-\delta x}\operatorname{erfc}\left(\frac{x}{2a\sqrt{t}} + \frac{a(1-\delta)\sqrt{t}}{2}\right) + \frac{u_0}{2}e^{-x}\operatorname{erfc}\left(\frac{x}{2a\sqrt{t}} - \frac{a(1-\delta)\sqrt{t}}{2}\right)$$

$$\begin{split} u(x,t) &= \frac{t(L-x)}{L} + \frac{Px(x-L)}{2a^2} - \frac{x(x-L)(x-2L)}{6a^2L} \\ &- \frac{2PL^2}{a^2\pi^3} \sum_{n=1}^{\infty} \frac{(-1)^n}{n^3} \sin\left(\frac{n\pi x}{L}\right) \exp\left(-\frac{a^2n^2\pi^2t}{L^2}\right) \\ &+ \frac{2(P+1)L^2}{a^2\pi^3} \sum_{n=1}^{\infty} \frac{1}{n^3} \sin\left(\frac{n\pi x}{L}\right) \exp\left(-\frac{a^2n^2\pi^2t}{L^2}\right). \end{split}$$

13.

$$u(r,t) = \frac{r^2}{2} + 3t - \frac{3}{10} - \frac{2}{r} \sum_{n=1}^{\infty} \frac{\sin(\lambda_n r)}{\lambda_n^2 \sin(\lambda_n)} e^{-\lambda_n^2 t},$$

where $tan(\lambda_n) = \lambda_n$.

15.

$$y(t) = \frac{4\mu A\omega^2}{mL} \sum_{n=1}^{\infty} \frac{\lambda_n e^{\lambda_n t}}{\lambda_n^4 - (\frac{2\mu}{mL})(1 + \frac{2\mu L}{m\nu})\lambda_n^3 + 2\omega^2 \lambda_n^2 + \frac{6\omega^2 \mu}{mL}\lambda_n + \omega^4},$$

where λ_n is the *n*th root of $\lambda^2 + 2\mu\lambda^{3/2} \coth(L\sqrt{\lambda/\nu})/(m\sqrt{\nu}) + \omega^2 = 0$.

17.

$$u(x,t) = 1 - 2e^{Vx/2 - V^2 t/4} \times \sum_{n=1}^{\infty} \frac{\lambda_n \{ (V/2) \sin[\lambda_n (1-x)] + \lambda_n \cos[\lambda_n (1-x)] \} e^{-\lambda_n^2 t}}{(\lambda_n^2 + V^2/4) [\lambda_n \sin(\lambda_n) - (1+V/2) \cos(\lambda_n)]},$$

where λ_n is the *n*th root of $\lambda \cot(\lambda) = -V/2$.

19.

$$u(r,t) = \frac{a^2 - r^2}{4} - 2a^2 \sum_{r=1}^{\infty} \frac{J_0(k_n r/a)}{k_n^3 J_1(k_n)} e^{-k_n^2 t/a^2},$$

where k_n is the *n*th root of $J_0(k) = 0$.

Section 8.5

$$u(x,t) = \frac{1}{2} \mathrm{erf}\left(\frac{b-x}{\sqrt{4a^2t}}\right) + \frac{1}{2} \mathrm{erf}\left(\frac{b+x}{\sqrt{4a^2t}}\right)$$

$$u(x,t) = \frac{1}{2}T_0 \mathrm{erf}\left(\frac{b-x}{\sqrt{4a^2t}}\right) + \frac{1}{2}T_0 \mathrm{erf}\left(\frac{x}{\sqrt{4a^2t}}\right).$$

Section 8.6

1.

$$u(x,t) = \frac{4a^2\pi}{L^2} \sum_{m=1}^{\infty} (2m-1) \sin\left[\frac{(2m-1)\pi x}{L}\right] e^{-a^2(2m-1)^2\pi^2 t/L^2} \times \int_0^t f(\tau) e^{a^2(2m-1)^2\pi^2\tau/L^2} d\tau$$

3.

$$u(x,t) = \frac{2}{\sqrt{\pi}} \int_{x/\sqrt{4\nu t}}^{\infty} V\left(t - \frac{x^2}{4\nu\eta^2}\right) e^{-\eta^2} d\eta$$

Section 9.3

1.

$$u(x,y) = \frac{4}{\pi} \sum_{m=1}^{\infty} \frac{\sinh[(2m-1)\pi(a-x)/b] \sin[(2m-1)\pi y/b]}{(2m-1)\sinh[(2m-1)\pi a/b]}.$$

3.

$$u(x,y) = -\frac{2a}{\pi} \sum_{n=1}^{\infty} \frac{\sinh(n\pi y/a)\sin(n\pi x/a)}{n \sinh(n\pi b/a)}$$

5.

$$u(x,y) = \frac{4}{\pi} \sum_{n=1}^{\infty} (-1)^{n+1} \frac{\sinh[(2n-1)\pi y/2a] \cos[(2n-1)\pi x/2a]}{(2n-1)\sinh[(2n-1)\pi b/2a]}$$

7.

$$u(x,y)=1$$

$$u(x,y) = 1 - \frac{4}{\pi} \sum_{m=1}^{\infty} \frac{\cosh[(2m-1)\pi y/a] \sin[(2m-1)\pi x/a]}{(2m-1)\cosh[(2m-1)\pi b/a]}$$

$$u(x,y)=1$$

13.

$$u(x,y) = T_0 + \Delta T \cos(2\pi x/\lambda)e^{-2\pi y/\lambda}$$

15.

$$u(r,z) = 2a \sum_{n=1}^{\infty} \frac{\sinh(k_n z/a) J_0(k_n r/a)}{k_n^2 \cosh(k_n L/a) J_1(k_n)},$$

where k_n is the *n*th root of $J_0(k) = 0$.

17.

$$u(r,z) = \frac{2}{b^2 - a^2} \sum_{n=1}^{\infty} \frac{[bJ_1(k_n b) - aJ_1(k_n a)]J_0(k_n r) \cosh(k_n z)}{k_n \cosh(k_n d)J_0^2(k_n)},$$

where k_n is the nth root of $J_1(k) = 0$.

19.

$$u(r,z) = -\frac{2}{\pi} \sum_{n=1}^{\infty} \frac{(-1)^n I_1(n\pi r) \sin(n\pi z)}{n I_1(n\pi a)}$$

21.

$$u(r,z) = 2B \sum_{n=1}^{\infty} \frac{\exp[z(1-\sqrt{1+4k_n^2})/2]J_0(k_nr)}{(k_n^2+B^2)J_0(k_n)},$$

where k_n is the nth root of $k J_1(k) = B J_0(k)$.

23.

$$u(r,\theta) = 50 \sum_{m=1}^{\infty} \left[P_{2m-2}(0) - P_{2m}(0) \right] \left(\frac{r}{a} \right)^{2m-1} P_{2m-1}[\cos(\theta)]$$

25. T_0

Section 9.4

$$u(x,y) = \frac{1}{\pi} \left[\tan^{-1} \left(\frac{1-x}{y} \right) + \tan^{-1} \left(\frac{x}{y} \right) \right]$$

$$u(x,y) = \frac{T_0}{\pi} \left[\frac{\pi}{2} - \tan^{-1} \left(\frac{x}{y} \right) \right]$$

5.

$$\begin{split} u(x,y) &= \frac{T_0}{\pi} \left[\tan^{-1} \left(\frac{1-x}{y} \right) + \tan^{-1} \left(\frac{1+x}{y} \right) \right] \\ &+ \frac{T_1 - T_0}{2\pi} y \ln \left[\frac{(x-1)^2 + y^2}{x^2 + y^2} \right] \\ &+ \frac{T_1 - T_0}{\pi} x \left[\tan^{-1} \left(\frac{1-x}{y} \right) + \tan^{-1} \left(\frac{x}{y} \right) \right] \end{split}$$

Section 9.5

1.

$$u(x,y) = \frac{64 R}{\pi^4 T} \sum_{n=1}^{\infty} \sum_{m=1}^{\infty} \frac{(-1)^{n+1} (-1)^{m+1}}{(2n-1)(2m-1)} \times \frac{\cos[(2n-1)\pi x/2a] \cos[(2m-1)\pi y/b]}{(2n-1)(2m-1)[(2n-1)^2/a^2 + (2m-1)^2/b^2]}$$

Section 9.6

1.

$$u(x,y) = \frac{4}{\pi} \sum_{m=1}^{\infty} \frac{1}{2m-1} \exp\left[-\frac{(2m-1)\pi x}{a}\right] \sin\left[\frac{(2m-1)\pi y}{a}\right]$$

Section 10.1

$$1. \mathbf{a} \times \mathbf{b} = -3\mathbf{i} + 19\mathbf{j} + 10\mathbf{k}$$

$$3. \mathbf{a} \times \mathbf{b} = \mathbf{i} - 8\mathbf{j} + 7\mathbf{k}$$

$$5. \mathbf{a} \times \mathbf{b} = -3\mathbf{i} - 2\mathbf{j} - 5\mathbf{k}$$

$$\mathbf{a} \times (\mathbf{b} \times \mathbf{c}) + \mathbf{b} \times (\mathbf{c} \times \mathbf{a}) + \mathbf{c} \times (\mathbf{a} \times \mathbf{b}) = (\mathbf{a} \cdot \mathbf{c})\mathbf{b} - (\mathbf{a} \cdot \mathbf{b})\mathbf{c} + (\mathbf{b} \cdot \mathbf{a})\mathbf{c}$$
$$- (\mathbf{b} \cdot \mathbf{c})\mathbf{a} + (\mathbf{c} \cdot \mathbf{b})\mathbf{a} - (\mathbf{c} \cdot \mathbf{a})\mathbf{b}$$
$$= 0$$

$$\nabla f = y \cos(yz)\mathbf{i} + [x \cos(yz) - xyz \sin(yz)]\mathbf{j} - xy^2 \sin(yz)\mathbf{k}$$

11.
$$\nabla f = 2xy^2(2z+1)^2\mathbf{i} + 2x^2y(2z+1)^2\mathbf{j} + 4x^2y^2(2z+1)\mathbf{k}$$

- 13. Plane parallel to the xy plane at height of z=3, $\mathbf{n}=\mathbf{k}$
- 15. Paraboloid,

$$\mathbf{n} = -\frac{2x}{\sqrt{1+4x^2+4y^2}}\mathbf{i} - \frac{2y}{\sqrt{1+4x^2+4y^2}}\mathbf{j} + \frac{1}{\sqrt{1+4x^2+4y^2}}\mathbf{k}$$

17. A plane,
$${\bf n} = {\bf j}/\sqrt{2} - {\bf k}/\sqrt{2}$$

19. A parabola of infinite extent along the y-axis, $\mathbf{n} = -2x\mathbf{i}/\sqrt{1+4x^2} + \mathbf{k}/\sqrt{1+4x^2}$

21.
$$y = 2/(x+1)$$
; $z = \exp[(y-1)/y]$

23.
$$y = x$$
; $z^2 = y/(3y - 2)$

Section 10.2

$$abla \cdot \mathbf{F} = 2xz + z^2$$

$$abla \times \mathbf{F} = (2xy - 2yz)\mathbf{i} + (x^2 - y^2)\mathbf{j}$$

$$abla (\nabla \cdot \mathbf{F}) = 2z\mathbf{i} + (2x + 2z)\mathbf{k}$$

3.
$$\nabla \cdot \mathbf{F} = 2(x - y) - xe^{-xy} + xe^{2y}$$

$$\nabla \times \mathbf{F} = 2xze^{2y}\mathbf{i} - ze^{2y}\mathbf{j} + \left[2(x - y) - ye^{-xy}\right]\mathbf{k}$$

$$\nabla(\nabla \cdot \mathbf{F}) = \left(2 - e^{-xy} + xye^{-xy} + e^{2y}\right)\mathbf{i} + \left(x^2e^{-xy} + 2xe^{2y} - 2\right)\mathbf{j}$$

5.
$$\nabla \cdot \mathbf{F} = 0$$

$$\nabla \times \mathbf{F} = -x^2 \mathbf{i} + (5y - 9x^2) \mathbf{j} + (2xz - 5z) \mathbf{k}$$

$$\nabla (\nabla \cdot \mathbf{F}) = \mathbf{0}$$

$$\nabla \cdot \mathbf{F} = e^{-y} + z^2 - 3e^{-z}$$

$$\nabla \times \mathbf{F} = -2yz\mathbf{i} + xe^{-y}\mathbf{k}$$

$$\nabla(\nabla \cdot \mathbf{F}) = -e^{-y}\mathbf{j} + (2z + 3e^{-z})\mathbf{k}$$

9.

$$\nabla \cdot \mathbf{F} = yz + x^3ze^z + xye^z$$

$$\nabla \times \mathbf{F} = (xe^z - x^3ye^z - x^3yze^z)\mathbf{i} + (xy - ye^z)\mathbf{j} + (3x^2yze^z - xz)\mathbf{k}$$

$$\nabla(\nabla \cdot \mathbf{F}) = (3x^2ze^z + ye^z)\mathbf{i} + (z + xe^z)\mathbf{j} + (y + x^3e^z + x^3ze^z + xye^z)\mathbf{k}$$

11.

$$\nabla \cdot \mathbf{F} = y^2 + xz^2 - xy\sin(z)$$

$$\nabla \times \mathbf{F} = [x\cos(z) - 2xyz]\mathbf{i} - y\cos(z)\mathbf{j} + (yz^2 - 2xy)\mathbf{k}$$

$$\nabla(\nabla \cdot \mathbf{F}) = [z^2 - y\sin(z)]\mathbf{i} + [2y - x\sin(z)]\mathbf{j} + [2xz - xy\cos(z)]\mathbf{k}$$

13.

$$\nabla \cdot \mathbf{F} = y^2 + xz - xy\sin(z)$$

$$\nabla \times \mathbf{F} = [x\cos(z) - xy]\mathbf{i} - y\cos(z)\mathbf{j} + (yz - 2xy)\mathbf{k}$$

$$\nabla(\nabla \cdot \mathbf{F}) = [z - y\sin(z)]\mathbf{i} + [2y - x\sin(z)]\mathbf{j} + [x - xy\cos(z)]\mathbf{k}$$

Section 10.3

1.
$$16/7 + 2/(3\pi)$$
 3. $e^2 + 2e^8/3 + e^{64}/2 - 13/6$ 5. -4π
7. 0 9. 2π

Section 10.4

1.
$$\varphi(x, y, z) = x^2y + y^2z + 4z + \text{constant}$$

3.
$$\varphi(x, y, z) = xyz + \text{constant}$$

5.
$$\varphi(x, y, z) = x^2 \sin(y) + xe^{3z} + 4z + \text{constant}$$

7.
$$\varphi(x, y, z) = xe^{2z} + y^3 + \text{constant}$$

9.
$$\varphi(x, y, z) = xy + xz + \text{constant}$$

Section 10.5

1. 1/2

3. 0

5.27/2

7. 5

9. 0

11.40/3

13. 86/3

15. 96π

Section 10.6

1. -5

3. 1

5.0

7.0

9. -16π

11. -2

Section 10.7

- 1. -10
- 3. 2
- $5. \pi$
- 7.45/2

Section 10.8

- 1. 3
- 3. -16
- 5.4π
- 7.5/12

Section 11.1

1.

$$A + B = \begin{pmatrix} 4 & 5 \\ 3 & 4 \end{pmatrix} = B + A$$

3.

$$3A - 2B = \begin{pmatrix} 7 & 10 \\ -1 & 2 \end{pmatrix}, \qquad 3(2A - B) = \begin{pmatrix} 15 & 21 \\ 0 & 6 \end{pmatrix}$$

5.

$$(A+B)^T = \begin{pmatrix} 4 & 3 \\ 5 & 4 \end{pmatrix}, \qquad A^T + B^T = \begin{pmatrix} 4 & 3 \\ 5 & 4 \end{pmatrix}$$

7.

$$AB = \begin{pmatrix} 11 & 11 \\ 5 & 5 \end{pmatrix}, \qquad A^TB = \begin{pmatrix} 5 & 5 \\ 8 & 8 \end{pmatrix}$$

$$BA = \begin{pmatrix} 4 & 6 \\ 8 & 12 \end{pmatrix}, \qquad B^T A = \begin{pmatrix} 5 & 8 \\ 5 & 8 \end{pmatrix}$$

$$BB^T = \begin{pmatrix} 2 & 4 \\ 4 & 8 \end{pmatrix}, \qquad B^T B = \begin{pmatrix} 5 & 5 \\ 5 & 5 \end{pmatrix}$$

$$A^3 + 2A = \begin{pmatrix} 65 & 100 \\ 25 & 40 \end{pmatrix}$$

13. yes
$$\begin{pmatrix} 27 & 11 \\ 2 & 5 \end{pmatrix}$$

15. yes
$$\begin{pmatrix} 11 & 8 \\ 8 & 4 \\ 5 & 3 \end{pmatrix}$$

17. no

$$5(2A) = \begin{pmatrix} 10 & 10 \\ 10 & 20 \\ 30 & 10 \end{pmatrix} = 10A$$

$$(A+B) + C = \begin{pmatrix} 4 & 0 \\ 8 & 2 \end{pmatrix} = A + (B+C)$$

$$A(B+C) = \begin{pmatrix} 9 & -1 \\ 11 & -2 \end{pmatrix} = AB + AC$$

$$\begin{pmatrix} 3 & -1 \\ -5 & 2 \end{pmatrix} \begin{pmatrix} 2 & 1 \\ 5 & 3 \end{pmatrix} = \begin{pmatrix} 1 & 0 \\ 0 & 1 \end{pmatrix}$$

$$\begin{pmatrix} 1 & -2 \\ 3 & 1 \end{pmatrix} \begin{pmatrix} x_1 \\ x_2 \end{pmatrix} = \begin{pmatrix} 5 \\ 1 \end{pmatrix}$$

$$\begin{pmatrix} 0 & 1 & 2 & 3 \\ 3 & 0 & -4 & -4 \\ 1 & 1 & 1 & 1 \\ 2 & -3 & 1 & -3 \end{pmatrix} \begin{pmatrix} x_1 \\ x_2 \\ x_3 \\ x_4 \end{pmatrix} = \begin{pmatrix} 2 \\ 5 \\ -3 \\ 7 \end{pmatrix}$$

Section 11.2

$$5. -24$$

Section 11.3

1.
$$x_1 = \frac{9}{5}$$
, $x_2 = \frac{3}{5}$

3.
$$x_1 = 0$$
, $x_2 = 0$, $x_3 = -2$

Section 11.4

1.
$$x_2 = 2$$
, $x_1 = 1$

3.
$$x_3 = \alpha$$
, $x_2 = -\alpha$, $x_1 = \alpha$

5.
$$x_3 = \alpha$$
, $x_2 = 2\alpha$, $x_1 = -1$

7.
$$x_3 = 2.2, x_2 = 2.6, x_1 = 1$$

9.
$$A^{-1} = \begin{pmatrix} -1/13 & 5/13 \\ 2/13 & 3/13 \end{pmatrix}$$

11.
$$A^{-1} = \begin{pmatrix} 1 & 2 & 5 \\ 0 & -1 & 2 \\ 2 & 4 & 11 \end{pmatrix}$$

Section 11.5

$$\lambda = 4$$
, $\mathbf{x}_0 = \alpha \begin{pmatrix} 2 \\ 1 \end{pmatrix}$; $\lambda = -3$ $\mathbf{x}_0 = \beta \begin{pmatrix} 1 \\ -3 \end{pmatrix}$

3.

$$\lambda = 1$$
 $\mathbf{x}_0 = \alpha \begin{pmatrix} -1 \\ 0 \\ 1 \end{pmatrix} + \beta \begin{pmatrix} 3 \\ 1 \\ 0 \end{pmatrix};$ $\lambda = 0$, $\mathbf{x}_0 = \gamma \begin{pmatrix} 1 \\ 1 \\ 1 \end{pmatrix}$

5.

$$\lambda = 1, \quad \mathbf{x}_0 = \alpha \begin{pmatrix} 1 \\ 0 \\ 0 \end{pmatrix} + \beta \begin{pmatrix} 0 \\ 1 \\ -1 \end{pmatrix}; \qquad \lambda = 2, \quad \mathbf{x}_0 = \gamma \begin{pmatrix} 1 \\ 1 \\ 0 \end{pmatrix}$$

7.

$$\lambda = 0$$
, $\mathbf{x}_0 = \alpha \begin{pmatrix} 1 \\ 1 \\ 1 \end{pmatrix}$; $\lambda = 1$, $\mathbf{x}_0 = \beta \begin{pmatrix} 3 \\ 2 \\ 1 \end{pmatrix}$; $\lambda = 2$, $\mathbf{x}_0 = \gamma \begin{pmatrix} 7 \\ 3 \\ 1 \end{pmatrix}$

Section 11.6

$$\mathbf{x} = c_1 \begin{pmatrix} 1 \\ -1 \end{pmatrix} e^{-t} + c_2 \begin{pmatrix} 1 \\ 1 \end{pmatrix} e^{3t}.$$

$$\mathbf{x} = c_1 \begin{pmatrix} 1 \\ 2 \end{pmatrix} e^{3t} + c_2 \begin{pmatrix} 1 \\ -2 \end{pmatrix} e^{-t}.$$

$$\mathbf{x} = c_1 \begin{pmatrix} 1 \\ -1 \end{pmatrix} e^{t/2} + c_2 \begin{pmatrix} t \\ -1/2 - t \end{pmatrix} e^{t/2}.$$

$$\mathbf{x} = c_1 \begin{pmatrix} 1 \\ -1 \end{pmatrix} e^{2t} + c_2 \begin{pmatrix} -1+t \\ -t \end{pmatrix} e^{2t}.$$

9.

$$\mathbf{x} = c_3 \begin{pmatrix} -3\cos(2t) - 2\sin(2t) \\ \cos(2t) \end{pmatrix} e^t + c_4 \begin{pmatrix} 2\cos(2t) - 3\sin(2t) \\ \sin(2t) \end{pmatrix} e^t$$

11.

$$\mathbf{x} = c_3 \left(\frac{2\cos(t)}{7\cos(t) + \sin(t)} \right) e^{-3t} + c_4 \left(\frac{2\sin(t)}{7\sin(t) - \cos(t)} \right) e^{-3t}$$

13.

$$\mathbf{x} = c_3 \begin{pmatrix} -\cos(2t) + \sin(2t) \\ \cos(2t) \end{pmatrix} e^t + c_4 \begin{pmatrix} -\cos(2t) - \sin(2t) \\ \sin(2t) \end{pmatrix} e^t$$

15.

$$\mathbf{x} = c_1 \begin{pmatrix} -1 \\ 2 \end{pmatrix} e^{3t} + c_2 \begin{pmatrix} -3 \\ 2 \end{pmatrix} e^{-t}$$

17.

$$\mathbf{x} = c_1 \begin{pmatrix} 0 \\ 1 \\ 0 \end{pmatrix} + c_2 \begin{pmatrix} 0 \\ 2 \\ 1 \end{pmatrix} e^t + c_3 \begin{pmatrix} 2 \\ 1 \\ 0 \end{pmatrix} e^{2t}$$

$$\mathbf{x} = c_1 \begin{pmatrix} 3 \\ -2 \\ 12 \end{pmatrix} e^{-t} + c_2 \begin{pmatrix} 1 \\ 0 \\ 2 \end{pmatrix} e^{t} + c_3 \begin{pmatrix} 0 \\ 1 \\ 0 \end{pmatrix} e^{2t}$$

Index

abscissa of convergence, 162 absolute value of a complex number, 2 addition of complex numbers, 2 of matrices, 561 of vectors, 508 aliasing, 103ff amplitude modulation, 128	Bessel, Friedrich Wilhelm, 306 Biot number, 405 boundary conditions Cauchy, 329 Dirichelet, 392 Neumann, 392 Robin, 393 branches of a function, 11 principal, 4 Bromwich contour, 223
spectrum, 61 analytic complex function, 11	Bromwich integral, 223 Bromwich, Thomas J. I'A., 223
derivative of, 11 Archimedes' principle, 556ff argument of a complex number, 2	carrier frequency, 128 Cauchy boundary condition, 329
back substitution, 577 Bessel eq of order n, 305 function of the first kind, 307 function of the second kind, 308 function, modified, 309ff recurrence formulas, 311ff	data, 329 integral formula, 30ff problem, 329 Cauchy, Augustin-Louis, 13 Cauchy-Goursat theorem, 26 Cauchy-Riemann eqs, 14 centered finite differences, 379

characteristic	convolution theorem
functions, 270	for Fourier transform, 150ff
polynomial, 585	for Laplace transform, 195ff
value, 270, 585	for z-transform, 244ff
vector, 585	Coriolis force, 509
characteristics, 350	Cramer's rule, 573
circulation, 523ff	Crank-Nicolson method, 460
closed	cross product, 508
contour integral, 24, 520	curl, 517
surface integral, 527	curve
cofactor, 568	simply closed, 27
column in a matrix, 560	space, 508
column vector, 561	
complementary error	d'Alembert, Jean Le Rond, 351
function, 166	d'Alembert's solution, 350ff
complex	deformation principle, 28
conjugate, 1	degenerate eigenvalue
Fourier coefficients, 85	problem, 273
Fourier integral, 113ff	del operator, 511
Fourier series, 84ff	delta function, 116ff, 172ff
number, 1	de Moivre's theorem, 3
plane, 2	design of film projectors, 190
-valued function, 11ff	determinant, 567ff
variable, 1	diagonal
components of a vector, 507	principal, 560
compound interest, 260ff	difference eq, 231
conformable	differentiation
for addition of matrices, 561	of a Fourier series, 66
for multiplication	diffusivity, 391
of matrices, 561	Dirichlet conditions, 54
conservative field, 525	Dirichlet, Peter G. Lejeune-, 56
consistency in finite differencing	Dirichlet problem, 392
for the heat eq, 459	dispersion, 336
for the wave eq, 381	divergence
consistent system	theorem, 549ff
of linear eqs, 576	of a vector, 516
contour integral, 20ff	division of complex numbers, 2
convergence	dot product, 508
of finite difference solution	double Fourier series, 497
for heat eq, 460	Duhamel's theorem
for wave eq, 383	for the heat eq, 448ff
of a Fourier integral, 116	for ordinary
of Fourier series, 54	differential eqs. 221ff

Index 629

eigenfunctions, 270ff	series on $[-L, L]$, 52ff
orthogonality of, 282	sine series, 60
eigenvalue	Fourier, Joseph, 55
of a matrix, 585ff	Fourier-Bessel
of a Sturm-Liouville	coefficients, 313ff
problem, 270ff	expansion, 312
eigenvalue problem	Fourier-Legendre
for matrices, 585ff	coefficients, 298
for ordinary differential	expansion, 298
eqs, 270ff	Fourier number, 401
singular, 270	Fourier transform, 113ff
eigenvectors, 585ff	basic properties of, 124ff
orthogonality of, 592	convolution for, 150ff
electrical circuit, 209ff	inverse of, 115, 137
element of a matrix, 560	of a constant, 121
elementary row operations, 576	of derivatives, 127
electrostatic potential, 474	of sign function, 122
elliptic partial differential eq, 465	of step function, 123
entire complex function, 11	frequency modulation, 131
equivalent system, 576	frequency response, 155
error function, 166	frequency spectrum, 61, 86, 116
Euler's formula, 3	for a damped harmonic
explicit numerical method	oscillator, 155
for heat eqs, 458	for low frequency filter, 158
for wave eqs, 379	function
exponential order, 162	even extension of, 75
	generalized, 174
filter, 105	multivalued complex, 10
final-value theorem	odd extension of, 75
for Laplace transforms, 179	single-valued complex, 9
for z-transforms, 242	vector-valued, 508ff
finite differences approximation	fundamental of a Fourier series, 52
to derivatives, 378ff	
finite Fourier series, 97	Gauss, Carl Friedrich, 550
first shifting theorem, 175	Gauss' divergence theorem, 549ff
flux lines, 512	Gaussian elimination, 579
folding frequency, 104	Gauss-Seidel iteration, 502
Fourier	generating function

coefficients, 52ff, 286 cosine series, 60

amplitude/phase form, 81ff

series of an even function, 60

series of an odd function, 60

series in

Gauss' divergence theorem, 549ff Gaussian elimination, 579 Gauss-Seidel iteration, 502 generating function for Legendre polynomials, 294ff Gibbs phenomenon, 70ff gradient, 511 Green's function, 155, 217 for a damped harmonic oscillator, 155 Green's function (contd.)
for the Klein-Gordon eq, 376
for low frequency filter, 158
Green's lemma, 536ff
grid point, 378
groundwater flow, 469ff

half-range expansions, 75 harmonic of a Fourier series, 52 harmonic function, 19 conjugate, 19 heat conduction in a rotating satellite, 92ff within a metallic sphere, 481ff heat dissipation in disc brakes, 429ff heat eq for an infinite cylinder, 411 one-dimensional, 391 nonhomogeneous, 391 for a semi-infinite bar, 443 within a solid sphere, 408 Heaviside expansion theorem, 186ff step function, 169ff Heaviside, Oliver, 170 holomorphic complex function, 11 homogeneous system of linear eqs, 582 hydraulic potential, 469 hyperbolic partial differential eq, 325

ideal sampler, 232
imaginary part
of a complex number, 1
impulse function, 116ff, 172ff
impulse response, 217
inconsistent system
of linear eqs, 576
indicial admittance
for heat eq, 451
for ordinary differential eqs, 217

inertia supercharging, 77 initial conditions, 328ff -value problem, 203 initial-boundary value problem, 392 initial-value theorem for Laplace transforms, 179 for z-transforms, 241 inner product, 561 integral eq of convolution type, 199 integrals complex contour, 20 Fourier type, evaluation of, 142 line, 520 real, evaluation of, 46 integration of a Fourier series, 68 inverse discrete Fourier transform, 98 Fourier transform, 137ff Laplace transform, 186ff, 222ff z-transform, 247ff inversion formula for the Fourier transform, 138ff for the Laplace transform, 222ff for the z-transform, 252ff inversion of Fourier transform, 137ff by contour integration, 138 by direct integration, 137 by partial fractions, 137 inversion of Laplace transform in amplitude/phase form, 189ff by contour integration, 222ff by convolution, 197 by partial fractions, 186ff inversion of z-transform by contour integration, 252ff by partial fractions, 250ff by power series, 247ff by recursion, 248ff

irrotational, 517

Index 631

isolated singularities, 16, 37 iterative methods Gauss-Seidel, 502 successive over-relaxation, 504 iterative solution of the radiative transfer eq, 301ff

joint transform method, 376 Jordan curve, 27 Jordan's lemma, 138

Klein-Gordon eq, 336 Green's function for, 376

Lagrange's trignometric identity, 5 Laplace integral 161 Laplace, Pierre Simon, 467 Laplace transform(s), 161ff basic properties of, 175ff convolution for, 195 definition of, 161ff of the delta function, 172 derivative of, 178 of derivatives, 167 integration of, 178 inverse of, 186ff, 222ff of periodic functions, 183 in solving integral eqs, 199 in solving ordinary differential eqs, 203 of the step function, 169ff Schouten-van der Pol theorem for, 230

Laplace's eq

in Cartesian coordinates, 466
in cylindrical coordinates, 468
numerical solution of, 502ff
solution on the half-plane, 492ff
solution by Laplace
transforms, 499ff
solution by separation
of variables, 469ff
in spherical coordinates, 468

Laplace's expansion
in cofactors, 568
Laplacian, 516
Laurent expansion, 37
Lax-Wendroff scheme, 387
Legendre, Adrien-Marie, 290
Legendre polynomial, 292
recurrence formulas, 295ff
Legendre's differential eq, 289
linear dependence of vectors, 585
linearity
of Fourier transform, 124
of Laplace transform, 163

of Laplace transform, 16 of z-transform, 239 line integral, 520ff line spectrum, 86 lines of force, 512 Liouville, Joseph, 272 low frequency filter, 158ff

magnitude of a vector, 508 mapping of complex functions, 10 matrix, 560

amplification, 589
augmented, 576
banded, 565
coefficient, 576
complex, 560
identity, 560
inverse, 563
invertible, 563
method for stability
of a numerical scheme, 589

algebra, 560

nonsingular, 563 real, 560 rectangular, 560 singular, 563 square, 560 symmetric, 560 tridiagonal, 565 unit, 560

upper triangular, 565 zero, 560

matrices	of pole, 38
addition of, 561	orthogonality
equal, 561	of eigenfunctions, 282ff
multiplication of, 561	of eigenvectors, 592
maximum principle, 467	orthonormal eigenfunctions, 284
Maxwell's eqs, 520	overdetermined system
mechanical filter, 194	of linear eqs, 581
meromorphic function, 16	- '
method of partial fractions	parabolic partial
for Fourier transform, 137	differential eq, 389
for Laplace transform, 186ff	Parseval's identity
for z-transform, 250ff	for Fourier series, 69ff
minor, 568	for Fourier transform, 133ff
modified	for z-transform, 256
Bessel function, first kind, 309	partial fraction expansion
Bessel function,	for Fourier transform, 137
second kind, 310	for Laplace transform, 186ff
modulation, 128ff	for z-transform, 250ff
modulus of a complex number, 2	path
multiplication	in complex integrals, 20
of complex numbers, 2	in line integrals, 520
of matrices, 561	path independence
multivalued complex function, 10	in complex integrals, 28
	in line integrals, 526
nabla, 511	phase, 2
Neumann problem, 392	angle in Fourier series, 81ff
Neumann's	spectrum, 116
Bessel function of order n , 308	pivot, 577
Newton's law of cooling, 404	pivotal row, 577
nondivergent, 516	Poisson, Siméon-Denis, 496
norm of a vector, 508, 561	Poisson's
normal modes, 336	eq, 495
normal to a surface, 511	integral formula
not simply connected, 27	for a circular disk, 488
numerical solution	for upper half-plane, 494
of heat eq, 458ff	summation formula, 134
of Laplace's eq, 502ff	polar form
of wave eq, 378ff	of a complex number, 3
Nyquist frequency, 104	pole of order $n, 38$
Nyquist sampling criteria, 103	position vector, 508
	positively oriented curve, 30
one-sided finite differences, 378	potential function, 525ff
order	power content, 69
of a matrix, 560	power spectrum, 134

Index 633

principal branch, 4	in the ω variable, 128
principal diagonal, 560	simple
principle of linear	closed curve, 27
superposition, 332	eigenvalue, 273
	pole, 38
quieting snow tires, 60ff	simple harmonic oscillator, 205
, , , , , , , , , , , , , , , , , , , ,	simply close curve, 27
radiation condition, 329	sinc function, 116
radius of convergence, 34	single-valued complex function, 9
rank of a matrix, 579	singular Sturm-Liouville
real part of a complex number, 1	problem, 270
recurrence relation	singularity
for Bessel functions, 311ff	essential, 37
for Legendre polynomial, 295ff	isolated, 37
regular complex function, 11	pole of order $n, 38$
regular Sturm-Liouville	removable, 37
problem, 270	solenoidal, 516
relaxation methods, 502ff	solution of ordinary differential
residue, 37	eqs by Fourier series, 88ff
residue theorem, 40ff	space curve, 508
resonance, 206	spectral radius, 585
Riemann, G. F. B., 14	spectrum of a matrix, 585
Robin problem, 393	stability of numerical methods
Rodrigues' formula, 293	by Fourier method
root locus method, 158	for heat eq, 459
roots of a complex number, 6ff	for wave eq, 382
row of a matrix, 560	by matrix method
row echelon form, 579	for wave eq, 589
row vector, 561	steady-state heat eq, 466
,	steady-state transfer function, 155
	step function, 169ff
scalar, 507	step response, 217
Schouten-van der Pol theorem	Stokes, Sir George Gabriel, 542
for Laplace transforms, 230	Stokes' theorem, 541
Schwarz's integral formula, 494	streamlines, 512
second shifting theorem, 176	Sturm, Charles, 271
separation of variables	Sturm-Liouville
for heat eq, 393ff	eq, 269
for Laplace's eq, 469ff	problem, 270
for Poisson's eq, 495ff	subtraction
for wave eq, 329ff	of complex numbers, 2
shifting	of matrices, 561
in the s variable, 175	of vectors, 508
in the t variable, 124, 176	successive over-relaxation, 504

superposition integral
for heat eq, 448ff
for ordinary differential eqs, 221
superposition principle, 332
surface conductance, 404
surface integral, 527ff
system of linear
homogeneous eqs, 564
linear differential eqs, 593ff
nonhomogeneous eqs, 564

tangent vector, 508
Taylor expansion, 34
telegraph eq, 339, 358ff
thermal conductivity, 390
threadline eq, 327ff
time shifting, 124, 176
transfer function, 217
transform
Fourier, 113ff
Laplace, 161ff
z-transform, 231ff
transpose of a matrix, 563

underdetermined system of linear eqs, 582 unit normal, 512 step function, 169ff vector, 507

Vandermonde's determinant, 572 vector, 507, 561 vector element of area, 531 vibrating string, 325ff vibrating threadline, 355 Volterra eq of the second kind, 199 volume integral, 549ff

wave eq, 325ff for a circular membrane, 343ff damped, 339ff for an infinite string, 350ff one-dimensional, 327 weight function, 282

zero vector, 507
z-transform, 231ff
basic properties of, 239ff
convolution for, 244
final-value theorem for, 242
initial-value theorem for, 241
inverse of, 247ff
of periodic sequences, 243
of a sequence multiplied by an
exponential sequence, 239
of a shifted sequence, 240
solving of difference eqs, 257ff